NOAA Technical Report NMFS 87

February 1990

Life History Aspects of 19 Rockfish Species (Scorpaenidae: *Sebastes*) from the Southern California Bight

Milton S. Love Pamela Morris Merritt McCrae Robson Collins

U.S. Department of Commerce

1

NOAA TECHNICAL REPORT NMFS

The major responsibilities of the National Marine Fisheries Service (NMFS) are to monitor and assess the abundance and geographic distribution of fishery resources, to understand and predict fluctuations in the quantity and distribution of these resources, and to establish levels for their optimum use. NMFS is also charged with the development and implementation of policies for managing national fishing grounds, development and enforcement of domestic fisheries regulations, surveillance of foreign fishing off United States coastal waters, and the development and enforcement of international fishery agreements and policies. NMFS also assists the fishing industry through marketing service and economic analysis programs, and mortgage insurance and vessel construction subsidies. It collects, analyzes, and publishes statistics on various phases of the industry.

The NOAA Technical Report NMFS series was established in 1983 to replace two subcategories of the Technical Reports series: "Special Scientific Report—Fisheries" and "Circular." The series contains the following types of reports: Scientific investigations that document long-term continuing programs of NMFS; intensive scientific reports on studies of restricted scope; papers on applied fishery problems; technical reports of general interest intended to aid conservation and management; reports that review in considerable detail and at a high technical level certain broad areas of research; and technical papers originating in economics studies and from management investigations. Since this is a formal series, all submitted papers receive peer review and those accepted receive professional editing before publication.

Copies of NOAA Technical Reports NMFS are available free in limited numbers to governmental agencies, both Federal and State. They are also available in exchange for other scientific and technical publications in the marine sciences. Individual copies may be obtained from: U.S. Department of Commerce, National Technical Information Service, 5285 Port Royal Road, Springfield, VA 22161. Although the contents have not been copyrighted and may be reprinted entirely, reference to source is appreciated.

 Widow rockfish: Proceedings of a workshop, Tiburon, California, December 11-12, 1980, by William H. Lenarz and Donald R. Gunderson (editors). January 1987, 57 p.

49. Reproduction, movements, and population dynamics of the southern kingfish, *Menticirrhus americanus*, in the northwestern Gulf of Mexico, by Stephen M. Harding and Mark E. Chittenden, Jr. March 1987, 21 p.

50. Preparation of acetate peels of valves from the ocean quahog, Arctica islandica, for age determinations, by John W. Ropes. March 1987, 5 p.

51. Status, biology, and ecology of fur seals: Proceedings of an international workshop, Cambridge, England, 23-27 April 1984, by John P. Croxall and Roger L. Gentry (editors). June 1987, 212 p.

52. Limited access alternatives for the Pacific groundfish fishery, by Daniel D. Huppert (editor). May 1987, 45 p.

53. Ecology of east Florida sea turtles: Proceedings of the Cape Canaveral, Florida, sea turtle workshop, Miami, Florida, February 26–27, 1985, by Wayne N. Witzell (convener and editor). May 1987, 80 p.

54. Proximate and fatty acid composition of 40 southeastern U.S. finfish species, by Janet A. Gooch, Malcolm B. Hale, Thomas Brown, Jr., James C. Bonnet, Cheryl G. Brand, and Lloyd W. Reiger. June 1987, 23 p.

55. Proximate composition, energy, fatty acid, sodium, and cholesterol content of finfish, shellfish, and their products, by Judith Krzynowek and Jenny Murphy. July 1987, 53 p.

56. Some aspects of the ecology of the leatherback turtle *Dermochelys coriacea* at Laguna Jolova, Costa Rica, by Harold F. Hirth and Larry H. Ogren. July 1987, 14 p.

57. Food habits and dietary variability of pelagic nekton off Oregon and Washington, 1979–1984, by Richard D. Brodeur, Harriet V. Lorz, and William G. Pearcy. July 1987, 32 p.

Stock assessment of the Gulf menhaden, *Brevoortia patronus*, fishery, by Douglas
 S. Vaughan. September 1987, 18 p.

59. Atlantic menhaden, *Brevoortia tyrannus*, purse seine fishery, 1972-84, with a brief discussion of age and size composition of the landings. by Joseph W. Smith, William R. Nicholson, Douglas S. Vaughan, Donnie L. Dudley, and Ethel A. Hall. September 1987, 23 p.

60. Gulf menhaden, *Brevoortia patronus*, purse seine tishery, 1974-85, with a brief discussion of age and size composition of the landings, by Joseph W. Smith, Eldon J. Levi, Douglas S. Vaughan, and Ethen A. Hall. December 1987, 8 p.

61. Manual for starch gel electrophoresis: A method for the detection of genetic variation, by Paul B. Aebersold, Gary A. Winans, David J. Teel, George B Milner, and Fred M. Utter. December 1987, 19 p.

62. Fishery publication index, 1980-85; Technical memoradum index, 1972-85, by Cynthia S. Martin, Shelley E. Arenas, Jacki A. Guffey, and Joni M. Packard. December 1987, 149 p.

63. Stock assessment of the Atlantic menhaden, *Brevoortia tyrannus*, fishery, by Douglas S. Vaughan and Joseph W. Smith. January 1988, 18 p.

64. Illustrated key to penaeoid shrimps of commerce in the Americas, by Isabel Pérez Farfante. April 1988, 32 p.

65. History of whaling in and near North Carolina, by Randall R. Reeves and Edward Mitchell. March 1988, 28 p.

66. Atlas and zoogeography of common fishes in the Bering Sea and northeastern Pacific, by M. James Allen and Gary B. Smith April 1988, 151 p.

67. Index numbers and productivity measurement in multispecies fisheries: An application to the Pacific coast trawl fleet, by Dale Squires. July 1988, 34 p.

68. Annotated bibliography II of the hard clam *Mercenaria mercenaria*, by J.L. McHugh and Marjorie W. Sumner. September 1988, 59 p.

69. Environmental quality and aquaculture systems: Proceedings of the thirteenth U.S.-Japan meeting on aquaculture, Mie, Japan, October 24-25, 1984, edited by Carl J. Sindermann. October 1988, 50 p.

70. New and innovative advances in biology/engineering with potential for use in aquaculture: Proceedings of the fourteenth U.S.-Japan meeting on aquaculture, Woods Hole, Massachusetts, October 16–17, 1985, edited by Albert K. Sparks. November 1988, 69 p.

71. Greenland turbot *Reinhardtius hippoglossoides* of the eastern Bering Sea and Aleutian Islands region, by Miles S. Alton, Richard G. Bakkala, Gary E. Walters, and Peter T. Munro. December 1988, 31 p.

72. Age determination methods for northwest Atlantic species, edited by Judy Penttila and Louise M. Dery. December 1988, 135 p.

73. Marine flora and fauna of the Eastern United States. Mollusca: Cephalopoda, by Michael Vecchione, Clyde F.E. Roper, and Michael J. Sweeney. February 1989, 23 p.

74. Proximate composition and fatty acid and cholesterol content of 22 species of northwest Atlantic finfish, by Judith Krzynowek, Jenny Murphy, Richard S. Maney, and Laurie J. Panunzio. May 1989, 35 p.

75. Codend selection of winter flounder *Pseudopleuronectes americanus*, by David G. Simpson. March 1989, 10 p.

76. Analysis of fish diversion efficiency and survivorship in the fish return system at San Onofre Nuclear Generating Station, by Milton S. Love, Meenu Sandhu. Jeffrey Stein, Kevin T. Herbinson, Robert H. Moore, Michael Mullin, and John S. Stephens, Jr. April 1989, 16 p.

77. Illustrated key to the genera of free-living marine nematodes of the order Enoplida, by Edwin J. Keppner and Armen C. Tarjan. July 1989, 26 p.

78. Survey of fishes and water properties of south San Francisco Bay, California, 1973-82, by Donald E. Pearson. August 1989, 21 p.

79. Species composition, distribution, and relative abundance of fishes in the coastal habitat off the southeastern United States, by Charles A. Wenner and George R. Sedberry. July 1989, 49 p.

80. Laboratory guide to early life history stages of northeast Pacific fishes, by Ann C. Matarese, Arthur W. Kendall, Jr., Deborah M. Blood, and Beverly M. Vinter. October 1989, 651 p.

NOAA Technical Report NMFS 87

Life History Aspects of 19 Rockfish Species (Scorpaenidae: *Sebastes*) from the Southern California Bight

Milton S. Love Pamela Morris Merritt McCrae Robson Collins

February 1990



U.S. DEPARTMENT OF COMMERCE Robert Mosbacher, Secretary National Oceanic and Atmospheric Administration John A. Knauss, Under Secretary for Oceans and Atmosphere National Marine Fisheries Service James Brennan, Assistant Administrator for Fisheries

The National Marine Fisheries Service (NMFS) does not approve, recommend or endorse any proprietary product or proprietary material mentioned in this publication. No reference shall be made to NMFS, or to this publication furnished by NMFS, in any advertising or sales promotion which would indicate or imply that NMFS approves, recommends or endorses any proprietary product or proprietary material mentioned herein, or which has as its purpose an intent to cause directly or indirectly the advertised product to be used or purchased because of this NMFS publication.

٠

CONTENTS _____

Abstract 1

Introduction 1

Methods 1 Description of the Study Area 1 Collection Procedures 3 General Information on the Species 3 Depth Distribution 4 Age Determination 4 Maturation and Reproduction 5

Results 6 Depth Distribution 6 Shallow 6 Deep 6

Age and Growth 10 Length-Weight Relationships 16 Condition Factor 16 Maturation and Reproduction 16 Multiple Broods 16 Gonadosomatic Indices 24 Spawning Seasons 24 Length at 50% Maturity 24 Fecundity 30

Summary 36

Acknowledgments 36

Citations 36

Life History Aspects of 19 Rockfish Species (Scorpaenidae: *Sebastes*) from the Southern California Bight

MILTON S. LOVE*

VANTUNA Research Group Occidental College Moore Laboratory of Zoology Los Angeles, California 90041

PAMELA MORRIS

Chambers Group, Inc. 2933 B Pullman Street Santa Ana, California 92705

MERRITT McCRAE

Sea Landing Sportfishing Santa Barbara Harbor Santa Barbara, California 93109

ROBSON COLLINS

California Department of Fish and Game 1416 9th Street Sacramento, California 95814

ABSTRACT

The authors investigated various life history aspects of 19 rockfish species (Sebastes chlorostictus, S. constellatus, S. dalli, S. elongatus, S. ensifer, S. entomelas, S. flavidus, S. goodei, S. hopkinsi, S. levis, S. melanostomus, S. miniatus, S. ovalis, S. paucispinis, S. rosaceus, S. rosenblatti, S. rufus, S. saxicola, S. semicinctus) from the southern California Bight. These aspects included depth distribution, age-length relationships (of 7 species), length-weight relationships, size at first maturity, spawning season, and fecundity. Growth rates of female S. elongatus, S. hopkinsi, S. ovalis, S. saxicola, and S. semicinctus were higher than male conspecifics. Multiple spawning per season was found in 12 species. Generally, most species spawned between late winter and early summer, though there was some spawning within the genus throughout the year. Spawning season duration ranged from 2 (S. flavidus) to 10 months (S. paucispinis). Spawning seasons tended to start earlier in the year and be of longer duration in the southern California Bight, compared to published data on central California conspecifics. Males matured at a smaller length in 7 of the 17 species studied. Maximum fecundities ranged from 18,000 (S. dalli) to about 2,680,000 (S. levis).

Introduction -

At least 63 species of rockfishes (Scorpaenidae: *Sebastes*) inhabit waters of the northeast Pacific, from the Gulf of Alaska to California (Robins et al. 1980). Members of this remarkably speciose genus are found from the intertidal zone to at least 768 m, over virtually every bottom type and throughout much of the water column.

Since their first description in the midnineteenth century, northeastern Pacific rockfishes have been a source of interest to ichthyologists and fishery biologists. Most of the early research on this group was taxonomic and systematic. Species descriptions and group revisions predominated until Matsubara (1943) and Phillips (1957) brought some order to the taxonomic chaos.

Fifty-five rockfish species have been reported from the southern California Bight and perhaps 40 are common in at least part of this region. Many species are important in the sport and commercial catch (Table 1). This paper details aspects of the life histories of 19 rockfish species (Table 2) from the southern California Bight, including characteristics of their age-length and length-weight relationships, size at first maturity, spawning season, and fecundity. Sixteen of the species investigated are important sport and/or commercial fishes. A few, such as the dwarf species *S. dalli* and *S. semicinctus*, are rarely taken in fisheries, yet are very abundant in the Bight and are commonly captured in scientific survey trawl collections.

Phillips' study (1964) was one of the first efforts focussing on the biology of northeastern Pacific Sebastes. Since its publication, considerable effort has gone into Sebastes life history research, though little work had been done on the biology of many of the 19 species reported here. In particular, very little rockfish biological research has been conducted in the southern California Bight (prominent exceptions being Moser 1967a,b; MacGregor 1970; Chen 1971; Love and Ebeling 1978; Love 1980, 1981; MacGregor 1983), despite the abundance of many rockfish species and their importance to fisheries (about \$3.5 million to southern California commercial fishermen).

Methods _____

Description of the Study Area

All fishes were taken from within the southern California Bight (Fig. 1). The Bight is a 360-km long arch extending from the Mexican Border (lat. 32°32'N; long. 117°07'W) to Pt. Conception (34°25'N; 120°29'W), which has complex and shifting current patterns, abetted by eight islands and numerous submarine ridges, canyons, and basins (Reid et al. 1958, Neushul et al.1967; Kolpack 1971; Seapy and Littler 1980; Love et al. 1985). At Pt. Conception, as the land swings eastward, the cold California Current flows to the

^{*}Present address: Marine Science Institute, University of California, Santa Barbara, CA 93206.

Table 1.

Rockfish species found in the Southern California Bight (SCB), with notations on their abundance and sport and commercial importance (based on Limbaugh 1955; Carlisle 1969; Turner et al. 1969; Chen 1971; Miller Lea 1972; Feder et al. 1974; Eschmeyer et al. 1983; Love et al. 1985; Lissner and Dorsey 1986; Cross 1987; Love et al. 1987; Sunada^a and Love's observations).

| Species found within the | Common in at least part | In | portance | Species found within the | Common in at least part | In | portance |
|-----------------------------------|-------------------------|-------|------------|------------------------------------|-------------------------|-------|-----------|
| Southern California Bight | of SCB | Sport | Commercial | Southern California Bight | of SCB | Sport | Commercia |
| aleutianus-rougheye rockfish | | | | macdonaldi-Mexican rockfish | | | |
| alutus-Pacific ocean perch | | | | melanops—black rockfish | | | |
| atrovirens-kelp rockfish | x | х | | melanosema-semaphore rockfish | | | |
| auriculatus-brown rockfish | х | х | | melanostomus-blackgill rockfish | x | | х |
| aurora—aurora rockfish | х | | x | miniatus-vermillion rockfish | х | х | х |
| babcocki-redbanded rockfish | | | | mystinus-blue rockfish | x | х | |
| brevispinis—silvergray rockfish | | | | nebulosus-China rockfish | | | |
| carnatus-gopher rockfish | х | x | | nigrocinctus-tiger rockfish | | | |
| caurinus-copper rockfish | х | х | х | ovalis-speckled rockfish | х | х | x |
| chlorostictus-greenspotted | | | | paucispinis-bocaccio | х | х | х |
| rockfish | x | х | x | phillipsi-chameleon rockfish | х | | х |
| chrysomelas—black-and-yellow | | | | pinniger-canary rockfish | x | | х |
| rockfish | х | х | | proriger-redstripe rockfish | | | |
| constellatus-starry rockfish | х | х | х | rastrelliger-grass rockfish | x | х | |
| crameri-darkblotched rockfish | | | | rosaceus—rosy rockfish | х | x | |
| dalli—calico rockfish | х | | | rosenblatti-greenblotched rockfish | х | x | х |
| diploproa—splitnose rockfish | х | | х | ruberrimus—yelloweye rockfish | х | х | х |
| elongatus-greenstriped rockfish | х | x | х | rubrivinctus-flag rockfish | х | х | х |
| ensifer-swordspine rockfish | x | х | | rufinanus-dwarf-red rockfish | | | |
| entomelas-widow rockfish | х | x | х | <i>rufus</i> —bank rockfish | х | х | х |
| eos—pink rockfish | | | | saxicolastripetail rockfish | х | | |
| flavidus-yellowtail rockfish | х | х | x | semicinctus-halfbanded rockfish | x | | |
| gilli-bronzespotted rockfish | x | x | x | serranoides-olive rockfish | х | x | х |
| goodeichilipepper | х | х | x | serriceps-treefish rockfish | х | х | |
| helvomaculatus-rosethorn rockfish | x | | х | simulator-pinkrose rockfish | х | | |
| hopkinsi-squarespot rockfish | х | х | | umbrosus-honeycomb rockfish | х | х | |
| jordani-shortbelly rockfish | х | | | wilsoni-pygmy rockfish | | | |
| lentiginosus—freckled rockfish | х | | | zacentrus-sharpchin rockfish | | | |
| levis—cowcod | x | х | х | • | | | |

"J. Sunada, Calif. Dep. Fish Game, 330 Golden Shore, Suite 50, Long Beach, CA 90802.

| Maximum | length, peak abu | ndance depth, and | | le 2. ata association of th | ie 19 rockfish sp | ecies discussed in t | his paper. |
|---------------|------------------------|----------------------------|-----------------------|--------------------------------|------------------------|----------------------------|-----------------------|
| Species | Maximum length (cm) | Adult depth preference (m) | Substrata association | Species | Maximum length (cm) | Adult depth preference (m) | Substrata association |
| chlorostictus | 50 | 90-179 | Benthic | melanostomus | 61 | 440-520 | Transitiona |
| constellatus | 46 | 90-149 | Benthic | miniatus | 76 | 150-239+ | Transitiona |
| dalli | 20 | 60-89 | Benthic | ovalis | 56 | 90-149 | Midwater |
| elongatus | 38 | 150-239+ | Transitional | paucispinis | 91 | 210-239+ | Midwater |
| ensifer | 25 | 180-239+ | Benthic | rosaceus | 28 | 60-119 | Benthic |
| entomelas | 53 | 150-239+ | Midwater | rosenblatti | 48 | 210-239+ | Benthic |
| flavidus | 66 | 120-149 | Midwater | rufus | 51 | 210-239+ | Midwater |
| , goodei | 56 | 180-239+ | Midwater | saxicola | 30 | 180-239+ | Midwater |
| hopkinsi | 29 | 60-119 | Midwater | semicinctus | 25 | 120-149 | Midwater |
| levis | 94 | 180-239+ | Transitional | | | | |

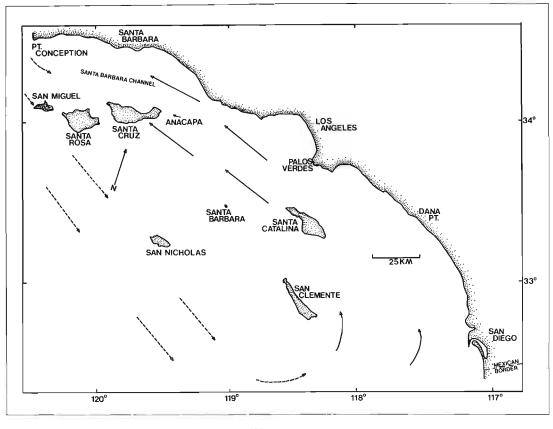


Figure 1. The southern California Bight, site of the present study. Included are warm and cold currents bathing the Bight (from Cowen 1985).

southeast. Typically, it bathes the westernmost northern Channel Islands (San Miguel and Santa Rosa) and some spills into the Santa Barbara Channel, slowly warming as it travels. Much of the California Current continues to flow southeastward, past San Nicolas Island, and is eventually entrained in a warm counter-clockwise eddy (Southern California Eddy) within the southern California Bight. Waters influenced by this eddy, such as most along the mainland, and around Santa Catalina, San Clemente, Santa Barbara, Anacapa, and Santa Cruz Islands, are warmer than offshore waters of the California Current.

Because of these temperature differences, the Bight forms an ecotone between two faunal provinces, a warm-temperate Californian Province to the south and a cold-temperate Oregonian Province in the northern part (Seapy and Littler 1980). This melding of provinces can be readily seen over a short distance along the Northern Channel Islands, where warm-temperate species predominate in the eastern part of the chain and cooler-water forms characterize the more westerly islands (Seapy and Littler 1980; Love et al. 1985).

Collection Procedures

Rockfishes for age, weight, and reproduction studies were

collected in a variety of ways, between June 1980 and February 1987. Almost all specimens of the dwarf species *Sebastes semicinctus* and *S. dalli* (as well as small *S. elongatus*, *S. hopkinsi*, *S. rosenblatti*, and *S. saxicola*) were collected by 7.6 m otter trawl (the body having a $3\frac{1}{2}$ cm stretch mesh, the cod-end inner liner having a 1 cm stretch mesh), between Dana Pt. and Santa Barbara, California. All other specimens were collected by hook and line from throughout the Bight, or were sampled from commercial catches, primarily in the northern half of the Bight. We made an effort to collect as wide a size range, over as long a time period as we could. For each fish sampled, the sex and total length (cm) were determined and otoliths of appropriate species obtained. Most fish were weighed (g), though in commercial samples this was not always possible.

General Information on the Species

We were interested in establishing what, if any, relationships existed between life history aspects (such as length-weight relations, fecundity, and spawning season) and aspects of species' biology (such as maximum size, habitat depth, and degree of substrata association). We used Eschmeyer et al. (1983) for information on maximum fish size and our own data (this paper) for depth preferences. We categorized each species as benthic, midwater, or transitional (found from near or on the sea floor to at least several m above), based on our observations of *in situ* photographs and films (Sources: Cross¹ and Parr²) and on the depth above the substrata at which the species are usually taken by hook and line and nets. Table 2 lists maximum length, peak abundance depth, and substrata association category for each species.

Depth Distribution

The rugged substrata over which most of these species live have made it difficult to characterize their depth characteristics. The relatively deep water inhabited has ruled out direct diver observation and the rough terrain makes trawling studies inaccurate. To distinguish the depth characteristics preferences of 15 of the 19 species, we utilized the California Department of Fish and Game commercial passenger fishing vessel creel census (conducted from April 1975 to December 1978). In that study (in which Love participated), a sampler was randomly assigned to a hook and line sportfishing vessel operating within the southern California Bight. All fish caught by passengers (whether retained or returned to the water) were identified and measured (TL). Also noted were the number of anglers aboard the vessels, hours fished, and location and depth of fishing effort (see Love et al. 1985 for a more complete description of this study).

We stratified the catch data for 15 species by depth (30 m to 269 m intervals) using all data from throughout the Bight and measured each species' abundance by catch per unit effort, defined as number of fish taken per angler hours (where angler hours = number of anglers \times number of hours fished). Fishes were assumed to be on or near the bottom and depth was ascertained from an on-board echo sounder.

Small juvenile rockfishes were not well sampled, as their small mouths prevented their capture in proportion to their numbers. While mouth size increases rapidly in most of these species, removing some of this bias, three dwarf species (*Sebastes dalli, S. saxicola*, and *S. semicinctus*) were rarely taken by hook and line. As all three are abundant over soft substrata, we utilized trawl data to delineate capture depths of smaller *S. saxicola* and *S. semicinctus*, and hook and line data for larger individuals. Only trawl data were used for *S. dalli*. Data were collected between 1976 and 1986 throughout the southern California Bight, in waters from 6 to 270 m deep, using an 8.6 m trawl.

Age Determination

We determined age-length relationships for seven species (Sebastes constellatus, S. elongatus, S. hopkinsi, S. ovalis,

S. rosenblatti, S. saxicola, and S. semicinctus). Six species had not been previously aged, while the growth rate of the other (S. saxicola) had been examined only from northern California specimens.

We used sagittae for our analysis. These were removed from each specimen, cleaned and stored in coin envelopes. Because we experienced difficulties in reading broken and burned otoliths, we read otolith cross sections of five species (S. constellatus, S. elongatus, S. ovalis, S. rosenblatti, S. saxicola). Otoliths from these species were placed on wood blocks and embedded in clear epoxy (Ciba 825 and Ciba 6010 resin). Each block with its otolith was placed on a Buehler Isomet low-speed saw and an 0.05-cm wafer was cut from it, using two diamond-edge blades separated by a stainless steel shim. Before reading, the wafers were slightly burned over an alcohol lamp. The wafers were then placed in a water-filled, black-bottomed watch glass and examined under a dissecting microscope. All wafers were read twice, about 7 months apart, by Love. When readings did not agree, the otoliths were read again. The value of two coincident readings was accepted as the best estimate of age.

Two small species (S. hopkinsi and S. semicinctus) were aged from observations of whole otolith surfaces. Beamish (1979) showed that surface ageing of older Pacific ocean perch, S. alutus, gave spuriously low counts, as older fishes produced annuli that grew toward the center of the otolith bands not visible on sagittae surfaces. We compared surface and section ages in these species and found excellent agreement in fish of all lengths.

There are also no published accounts of *S. rufus* and *S. melanostomus* growth rates. We examined these species using whole, sectioned, and broken-burned sagittae and found it very difficult to separate annuli from numerous confound-ing checks. Because of this, we did not continue ageing these species.

Many fish species lay down annually an opaque and a translucent zone in the otoliths. There is evidence that seasonal variations in calcium deposition are responsible for this zonation. By calculating the percentage of fish with opaque margins occurring on sagittae taken during each month of the year, we attempted to validate that sagittae bands were formed annually for the seven species. It was reasonable to assume that band deposition was seasonal if the bands were present during one part of the year. We found this technique worked well for fish to about 6 years of age, at which point the rings became too narrow for accurate assessment. Five species showed seasonal deposition of opaque rings (Fig. 2), though these patterns may be difficult to see in S. constellatus and S. semicinctus. In no month for which we have data, was ring deposition in S. constellatus greater than 75%. We saw opaque margins in some fish from November through April (with no data in December). From May to October no opaque deposition occurred. Opaque rings were found throughout most of the year in S. semicinctus, though less than 50% had them in December and none showed them in

¹J. Cross, Southern California Coastal Water Research Project, 646 West Pacific Coast Highway, Long Beach, CA 90806.

²T. Parr, Kinnetics Labs Inc., 5225 Avenida Encinas, Suite H, Carlsbad. CA 92008.

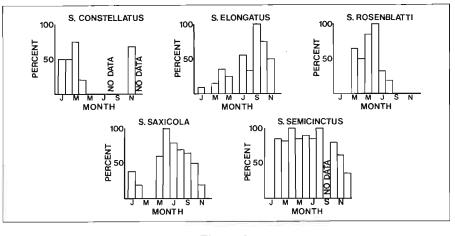


Figure 2. Seasonal deposition of opaque rings in otoliths of five Sebastes species from the southern California Bight.

January. These rings were particularly wide, indicating that opaque rings were laid down for most of the year. As opaque rings are associated with periods of rapid growth, it may be that this dwarf species exhibits considerable growth throughout most of the year. Two species, *S. hopkinsi* and *S. ovalis*, were not examined, as too few young fish were available.

Maturation and Reproduction

We estimated length at first maturity by classifying gonads as immature or mature, based on criteria given in Westrheim (1975), Gunderson (1977), and Love and Westphal (1981). As noted in Love and Westphal for olive rockfish (Sebastes serranoides), it was difficult to distinguish between prereproductive and mature resting-stage females during each species' nonreproductive season, because females exhibit small, light orange or pinkish ovaries at both stages. Owing to this possible confusion in the analysis, we did not use females captured during the nonreproductive period. Age at first maturity was determined for the seven species aged. A gonadosomatic index [(gonad weight/(total body weight) \times 100] was computed from frozen specimens to quantify changes in gonad size with season. Gonad conditions (immature, vitellogenesis, fertilized, eyed, spawned, and resting-Wyllie Echeverria 1987) were determined for all females.

We computed condition factor as

$$100 \times \frac{(W - GW)}{L^3} \tag{1}$$

where W = body weight (g), GW = gonad weight (g), and L = total length (cm), of mature rockfish. Condition factor was computed using body weight with gonad weight sub-

tracted, so as to minimize the effects of seasonal changes in gonad size. We compared these values between seasons (reproductive and nonreproductive) within sexes and between sexes, using the Mann-Whitney U-Test (Sokal and Rohlf 1969).

We determined egg production of all species in our study, counting subsamples of unfertilized eggs, referable to gonad stage 3 in Wyllie Echeverria (1987). Because most of these species are batch spawners, we used several methods to insure that all fish from which ovaries were taken had not spawned that season. First, we tried to use only those females taken early in the reproductive season before eyed larvae were observed in ovaries (but also late enough in the season so that eggs would be large and easily counted). We also used only those fish with orange (or in *S. entomelas*, with white) ovaries, without any larvae present. After the first spawning of the year, the ovaries of batch spawners take on a reddish tone and usually contain residual unspawned larvae.

Eggs were excised from the ovarian membrane and placed in Gilson's solution (equal parts concentrated glacial acetic acid, chloroform, and 60% ethanol) for about 2 momths and shaken periodically to loosen them from ovarian tissue. Before counting, the ovaries were repeatedly washed and the egg masses broken up to remove remaining connective tissue. The resulting eggs were weighed; the subsamples were removed and also weighed. Eggs in each subsample were counted and the mean number per weight calculated for each subsample. Egg production was estimated by the calculation

$$F = \frac{TW \times SN}{SW}$$
(2)

where F = fecundity, TW = total weight of gonads, SN = mean subsample egg number, and SW = subsample weight.

Results and Discussion.

Depth Distribution

With the exception of S. dalli, S. hopkinsi, and S. melanostomus, all species we examined were caught in all depths sampled. However, the species tended to be most abundant over specific depth ranges and there was very broad overlap in abundance among species. We characterized these peak abundance depth patterns as either shallow (60–149 m) or deep (150-239 + m).

Species are listed by depth preferences, from shallowest to deepest as indicated in Figure 3.

Shallow

Sebastes dalli—Calico rockfish were most abundant in 61–89 m. We saw little relationship between fish length and depth, though largest fish were taken in deepest water.

Sebastes hopkinsi—Squarespot rockfish abundance peaked in 60–119 m. Smaller fishes were found in the shallower parts of the species' depth range. Our observations from occasional scuba and trawl samples indicated that this species recruits in 30 m or more of water. This species was always found above the substrata, over high relief.

Sebastes constellatus—The starry rockfish was another species limited to hard, usually high relief. The species was most abundant in 60–149 m, though it remained fairly common down to the 269 m sampling limit. Smaller fishes (primarily juveniles) were found between 30 and 89 m.

Sebastes semicinctus—In both trawl and hook and line samples, halfbanded rockfish were most abundant in about 90–149 m. In hook and line samples, fish were taken down to 210–239 m. There was no apparent difference in the length-depth relationship. This conforms to our observations from trawls that recruitment and the subsequent juvenile period occur at depths preferred by adults. This species forms large, motile midwater aggregations (as much as 30 m thick), over both soft and hard substrata—most commonly on bank edges.

Sebastes chlorostictus—The greenspotted rockfish was most commonly taken in 90-209 m. Small fish (primarily juveniles) were taken between 30 and 89 m. We captured all of this species over high relief.

Sebastes flavidus—Yellowtail rockfish were most commonly taken in 60–149 m. Juveniles were taken in the 30– 129 m interval, while adults were first encountered in 120 m. Catches of these midwater dwellers were limited to rocky reefs and oil platforms.

Sebastes rosaceus—Rosy rockfish, a small, benthic, hard substrate dweller, was most abundant in 60–119 m. Though small juveniles are rarely taken by trawl or hook and line, we occasionally observed young-of-the-year captured between 30 and 59 m.

Sebastes ovalis—The speckled rockfish is a midwater aggregating species, limited to waters over high relief reefs.

It was most abundant between 90 and 149 m. Most juveniles were taken in 30–89 m, occasionally down to 119 m. We found occasional adults in waters as shallow as 80 m.

Deep

Sebastes entomelas—The widow rockfish was abundant from 90 to at least 239 m. Juveniles were taken from 30 to 149 m, most commonly in 60–119 m. In the southern California Bight, juveniles and adults form large midwater aggregations, usually associated with high relief, but occasionally occurring over hard or even soft flat substrata. At times, juveniles are particularly abundant around the oil platforms off Santa Barbara.

Sebastes elongatus—Greenspotted rockfish were most abundant in the deepest parts of the depths sampled, starting in 60 m. This species was found associated with high and low relief, over both hard and soft substrata. Though juveniles were taken in all depth intervals, our trawling studies indicate that recruitment occurs in the shallower depths, primarily 30–89 m.

Sebastes ensifer—The swordspine rockfish is a bottomoriented species, inhabiting high relief or hard flat substrata. It was most abundant at the deepest depths sampled. Smaller individuals were usually found in shallower waters, though adults inhabit even the shallowest parts of the species' range.

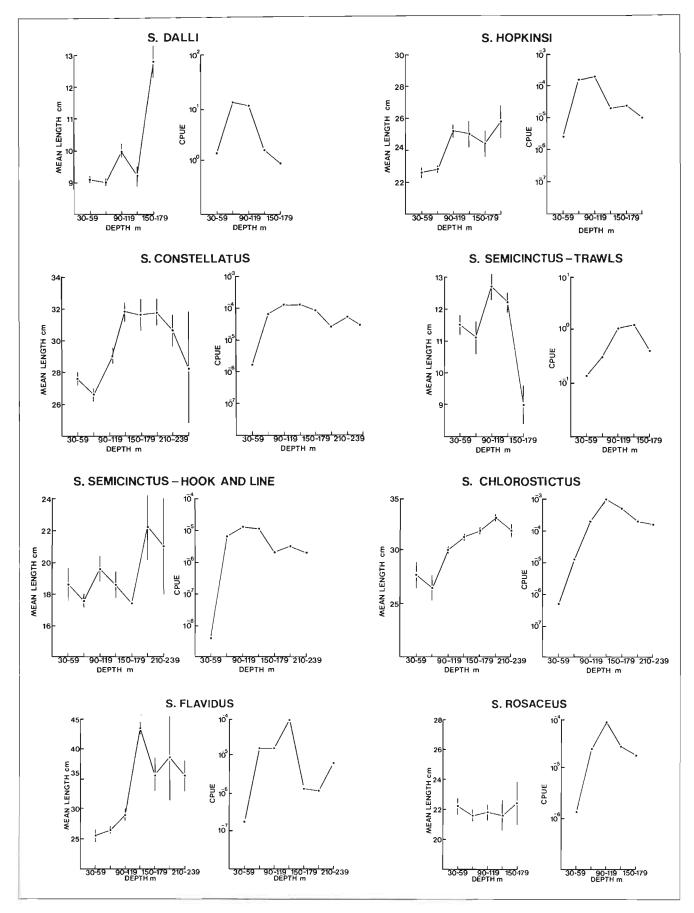
Sebastes goodei—The chilipepper is a relatively deep dwelling midwater aggregating species, which in our survey was abundant from about 150-239 + m. We found it primarily over high relief and along dropoffs, but also occasionally over flat, hard substrata. Juveniles occurred in the shallowest part of the species depth range, primarily at 30-50 m, but a few were also taken in 60-89 m. We took a rare adult in water as shallow as 40 m, though they were more abundant below 60 m.

Sebastes levis—The cow rockfish is a solitary or occasionally aggregating species, usually restricted to near or slightly above the substrata, over high relief. Though *S. levis* were found over a wide depth range, they were most abundant in the deepest sampling depths. Juveniles were found from 30 to 149 m, depths where adults were rarely taken. Adults were abundant in 150 m and deeper.

Sebastes miniatus—Vermilion rockfish are usually found aggregating near or slightly above the bottom, often over high relief. In the southern California Bight, it was most abundant from 60 to at least 239 m, with two apparent peaks at 90–149 and 210-239 + m. Fishes from 90 to 149 m were primarily juveniles and small adults, while large adults made

Figure 3.

Depth distribution of 18 Sebastes species from the southern California Bight, based on sampling techniques described under Depth Preference in Methods Section. The species are listed by characteristic depth shallowest to deepest. Not figured is S. melanostomus, which was poorly sampled.



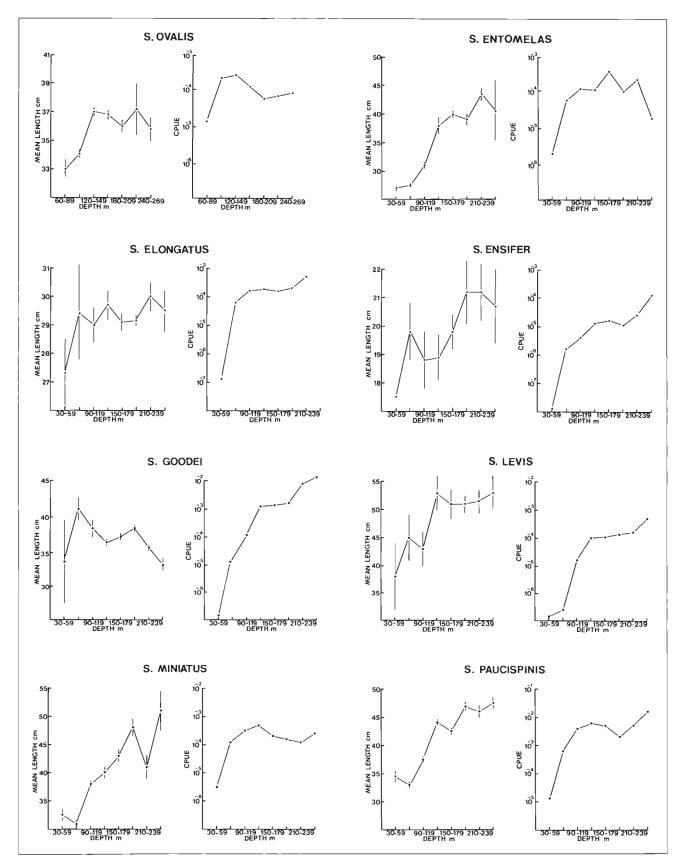


Figure 3.—Continued.

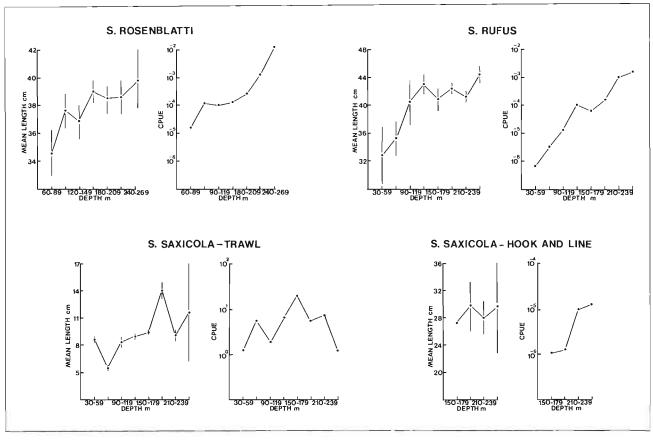


Figure 3.—Continued.

up the catch from the deeper intervals. We found newly settled *S. miniatus* recruiting in waters between 5 and 30 m.

Sebastes paucispinis—The bocaccio is a wide-ranging species, found from near bottom to as much as 50 m above the substrata, over a variety of substrata. The species was commonly taken from 90 to 239 + m, with fish size generally increasing with depth. Juveniles comprised most of the catch in 30–120 m and were occasionally taken to about 200 m. Adults were rare in waters less than 80 m. However, in the past we have noted mature *S. paucispinis* in depths as shallow as 20 m, where the water is unusually cold (as around San Miguel Island and at the head of Redondo Canyon). Juveniles recruit in the southern California Bight in 10–30 m.

Sebastes rosenblatti—The greenblotched rockfish is a substrate-oriented species, whose adults are found over hard bottom of either high or low relief. They were most commonly taken in the deeper parts of our sampling depths. Juveniles were rarely taken by hook and line. However, they were taken in our trawls in 70–120 m. As our trawls sample soft substrata, it appears juveniles are found on either hard or soft bottoms.

Sebastes rufus—The bank rockfish is a midwater, aggregating species, found over high relief, or on bank edges. It is primarily a deep-water species, and is rare in waters less than 180 m. Juveniles are rarely taken in the sportfishery, but observations of commercial catches indicate juveniles occupy the shallower part of the species' range.

Sebastes saxicola—We present both sportfishing and trawl data for stripetail rockfish, as hook and line did not capture small fishes and large adults tended to avoid our trawls.

This is a small, motile midwater species, found over a variety of substrata. Juveniles and small adults were most abundant between 120 and 179 m. Larger adults were most abundant in the deepest part of the sportfishing sampling depths.

Sebastes melanostomus—We have no sportfishing or trawl data on blackgill rockfish, as it inhabits water deeper than that usually fished by sportfishing vessels and its preferred rocky habitat makes trawls unusable. However, based on commercial catches, it appears that adult *S. melanostomus* are taken in waters as shallow as 280 m, peaking in about 440–520 m. We took a few juveniles in 200 m.

Our results are similar to the limited data available from other southern California Bight studies. Lissner and Dorsey (1986) reported on submersible observations of *S. constellatus, S. hopkinsi*, and *S. rosaceus* abundance off the Cortes-Tanner Ridge and found almost identical abundance patterns. Chen's (1971) data on bathymetric distribution of S. constellatus, S. rosaceus, S. ensifer, S. chlorostictus, and S. rosenblatti depth distributions were similar to ours, as were southern California trawl catch data on S. dalli, S. saxicola, and S. semicinctus (Mearns et al. 1980).

For most of the rockfishes reported here, juveniles were generally found in waters shallower than adult depths. Though our hook and line data tended to exclude many juveniles, the pattern of younger fishes in shallower waters was true in almost all species. This was particularly true of the large, relatively motile, midwater forms, such as *Sebastes* entomelas, S. flavidus, S. paucispinis, and S. rufus. However, even fishes we believe to be relatively sedentary, such as S. chlorostictus and S. constellatus, exhibited similar patterns. Perhaps the juvenile stages of these benthic species are more likely to move about (into deeper waters) than adults. This trend did not occur in all species. In a minority (i.e., S. goodei, S. rosaceus, S. semicinctus, and perhaps S. elongatus and S. ensifer) juveniles were commonly taken at the same depths as adults.

As we have noted in an earlier paper (Love et al. 1985), some rockfish species exhibit "isothermic submergence" (Briggs 1974) in the southern California Bight, seeking deeper, cooler waters in the warmer parts of their ranges. Love et al. found that even within the relatively compact Northern Channel Island chain, five species (*S. caurinus*, *S. miniatus*, *S. mystinus*, *S. paucispinis*, and *S. serranoides*) were more abundant in shallower water about the colder western islands. Moreover, mean lengths of these rockfishes increased in the shallow waters of the western islands because only eurythermic³ juveniles tolerated the warm inshore waters of the eastern part of the chain.

Isothermic submergence also occurs along the mainland. In a study at Diablo Canyon, about 75 km north of Pt. Conception, Burge and Schultz (1973) found adult *S. miniatus* in 7 m and juvenile *S. entomelas*, *S. goodei*, and *S. paucispinis* in 8–20 m, shallower than these fishes occur in the southern California Bight. This pattern is even more apparent from Oregon northwards because mature *S. entomelas*, *S. flavidus*, and *S. paucispinis* are abundant in shallower waters (Carlson and Haight 1972; Carlson and Barr 1977; Rosenthal et al. 1982; Nagtegaal 1983).

Within the southern California Bight, there are interspecific differences in species abundances. Based on our observations, southern, warmer-water dwelling species, such as *S. lentiginosus*, *S. simulator*, and *S. umbrosus*, become less abundant or do not occur in the northern part of the Bight. Northern, cold-water species such as *S. caurinus*, *S. flavidus*, and *S. ruberrimus*, reverse the pattern.

Southerly limits may be closely linked to water temperature. While southern species could, in theory, seek warmer conditions in very shallow northern waters (inshore of usual depths), other constraints, such as behavior, body coloration and pattern etc. might prevent them from competing with inshore species. On the other hand, in the southern California Bight, water temperatures suitable for northern species do exist well within the species' depth range. Instead, these waters tend to be occupied by species equally abundant throughout California. Thus, the decline in abundances of northerly species seen in the central and southern Bight might more likely be caused by recruitment limitation due to variable transport of larvae in water currents (Love and Larson 1978; Cowen 1985). It is also possible that conditions for adults may be favorable, while those for recruiting juveniles are not.

Rockfish recruitment fluctuates in the shallow waters (3–25 m) of the Bight (Stephens et al. 1984). During the 1960's and early 1970's, two cold-preferring species, the blue rockfish (*S. mystinus*) and the olive rockfish (*S. serranoides*), were important constituents of the nearshore fauna of King Harbor and Palos Verdes, in the center of the Bight. Recruitment declined in the mid and late 1970's, ceasing in the early 1980's. This occurred with a general weakening of the California Current and a strengthening of warm water flow from Mexico.

Age and Growth

Lengths at ages were estimated by direct observation of otolith annuli and by using the von Bertalanffy growth model:

$$L_{t} = L_{\infty} [1 - \exp - k(t - t_{0})], \qquad (3)$$

where L_t = length at time t;

 L_{∞} = theoretical maximum length;

k = slope of curve expressing the rate of approach to L; and

 t_0 = theoretical age at which $L_t = 0$

were fitted to observed age-length data (Tomlinson and Abramson 1961).

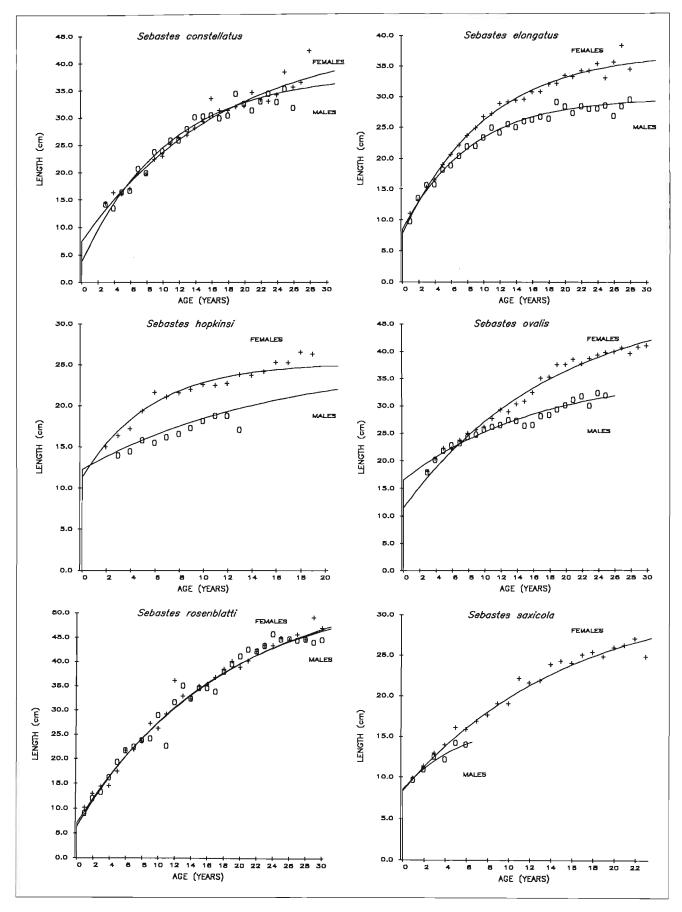
Von Bertalanffy growth curves are shown for S. constellatus, S. elongatus, S. hopkinsi, S. ovalis, S. rosenblatti, S. saxicola, and S. semicinctus (Fig. 4). Parameters of these curves are listed for these species, by sex, in Table 3. Also figured are mean lengths at age for each species.

Five of seven species showed differences in growth rate between sexes. In male and female *S. elongatus*, *S. hopkinsi*, *S. saxicola*, and *S. semicinctus*, growth rates were similar

Figure 4.

Von Bertalanffy growth curves of female and male Sebastes constellatus, S. elongatus, S. hopkinsi, S. ovalis, S. rosenblatti, S. saxatilis, and S. semicinctus taken from the southern California Bight. Also included are mean lengths at age computed from direct observations of otolith annuli.

³We believe juvenile rockfishes of these species are eurythermic rather than stenothermic to warm water, because they are found over a wide temperature range in southern and central California waters.



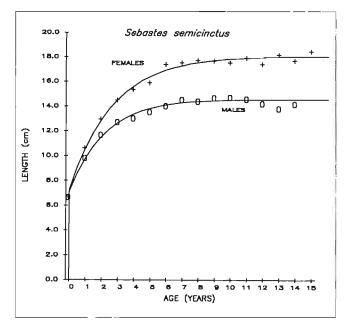


Figure 4.—Continued.

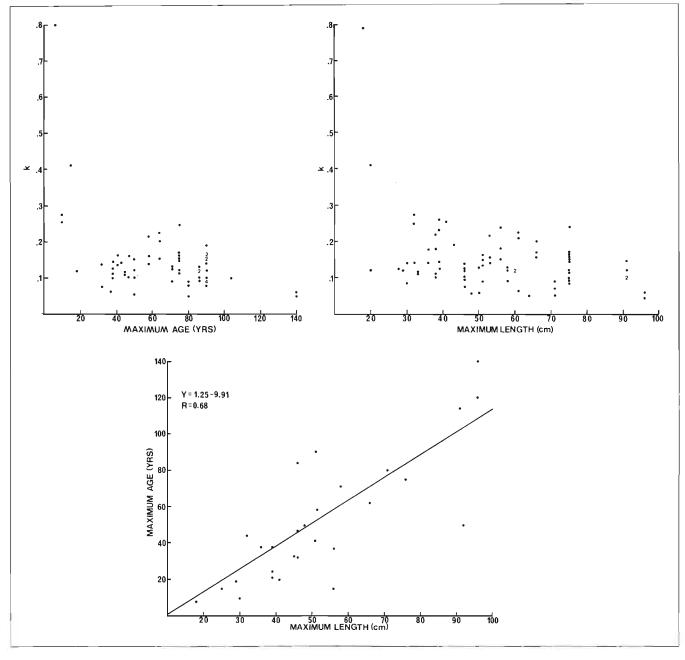
during the early years, with females later outgrowing males, reaching a larger maximum size. We caught very few male *S. saxicola* older than 6 years and the few we did take were comparatively old (28 years for a 17.0 cm individual). Juvenile *S. ovalis* males appeared to grow more quickly than females, with females outstripping males after maturation. However, relatively few juvenile *S. ovalis* were captured and this phenomenon may be a sampling artifact.

Maximum ages found for each species and sex are listed in Table 3. Oldest fishes were *S. rosenblatti*, with both males and females aged to 50 years. Dwarf species (*S. hopkinsi* and *S. semicinctus*) exhibited the shortest life spans. We plotted maximum observed lengths against maximum recorded age for all *Sebastes* species of the northeast Pacific for which ages had been assigned (data from Moulton 1975, Lenarz 1987; Bennett et al. 1982; Chilton and Beamish 1982; O'Connell and Funk 1986; present paper, Fig. 5). Though it is unlikely that maximum ages have been determined for some species and there is a tendency for rockfishes to be longer lived in the north, we believe there is sufficient data to show a trend within the genus, in which life span is positively correlated with maximum size.

The term k, the rate at which a species reaches maximum length, varied between species and sex. In general, males exhibited higher k's (reached maximum size more rapidly) than females. Overall, Sebastes semicinctus values were highest, and S. rosenblatti and S. ovalis lowest. Among northeast Pacific Sebastes, it appears that several of the smallest and shortest-lived species exhibited the highest k's (Fig. 5; data and references listed in Table 4), while the largest, longest-lived species had very low ones. However, there was no pattern to the species in between these extremes. Beverton and Holt (1960), comparing a broad range of taxons, discussed a widespread pattern among fish, in which maximum length (L) is inversely correlated with k. While this may be true for very small and very large species within the genus Sebastes, it does not seem to hold for the majority of rockfishes.

In general, *Sebastes* grow more slowly than species of most other taxa. Beverton and Holt, surveying growth data from

| Species | Sex | L_{∞} | SE | k | SE | <i>t</i> ₀ | SE | Max. obs. age (yr) |
|--------------|--------|--------------|-------|-------|-------|-----------------------|-------|-----------------------|
| constellatus | male | 38.06 | 1.68 | 0.094 | 0.014 | -1.065 | 0.712 | 32 |
| | female | 45.00 | 2.87 | 0.087 | 0.009 | -3.107 | 0.822 | 28 |
| elongatus | male | 29.65 | 0.55 | 0.121 | 0.009 | -2.732 | 0.334 | 37 |
| | female | 37.26 | 0.66 | 0.098 | 0.006 | -2.360 | 0.288 | 28 |
| hopkinsi | male | 24.71 | 10.77 | 0.063 | 0.082 | -10.329 | 8.655 | 13 |
| | female | 25.25 | 0.43 | 0.176 | 0.021 | -3.358 | 0.708 | 19 |
| ovalis | male | 35.86 | 2.60 | 0.060 | 0.018 | -10.247 | 3.160 | 30 |
| | female | 49.99 | 2.08 | 0.053 | 0.007 | -4.936 | 1.031 | 37 |
| rosenblatti | male | 56.11 | 1.77 | 0.058 | 0.004 | -2.103 | 0.230 | 50 |
| | female | 57.99 | 2.58 | 0.053 | 0.006 | -2.468 | 0.429 | 50 |
| saxicola | male | 17.38 | 5.81 | 0.186 | 0.194 | -3.782 | 2.526 | 28 |
| | female | 33.05 | 1.68 | 0.064 | 0.007 | -4.634 | 0.433 | 38 |
| semicinctus | male | 14.62 | 0.15 | 0.452 | 0.037 | -1.458 | 0.182 | 14 |
| | female | 18.14 | 0.22 | 0.370 | 0.030 | -1.368 | 0.176 | 15 |





The relationship of the von Bertalanffy factor k, describing the rate to asymmetric growth against maximum age and maximum length of Sebastes species from the northeast Pacific. (Data from references listed in Table 5.) Also figured is the relationship of maximum age to mean length of Sebastes species from the northeast Pacific.

species in 23 fish families, found that most had k values between 0.3 and 1.0. By comparison, most rockfish have k's between 0.1 and 0.3. Some, such as *S. aleutianus* (0.048) have values among the lowest recorded for any fish species. On the other hand, the growth rate of *S. emphaeus* is in the higher range found in fishes, in keeping with the widespread phenomenon that small species quickly reach maximum lengths. Growth rates of *S. elongatus* and *S. saxicola* have been examined previously—*S. elongatus* off British Columbia (Westrheim and Harling 1975) and *S. saxicola* off central and northern California (Phillips 1964). In Figure 6, we compare our growth data with theirs. Male *S. elongatus* from California appeared to grow faster, while females grew more slowly. However, the species as a whole seem to show similar growth rates between the two areas. *Sebastes saxicola*

| Table 4. |
|---|
| Maximum length, von Bertalanffy k values by sex and mean k for rockfishes of the northeast Pacific. |

| | Maximum length | | | Mean | | | Maximum length | | | Mean | |
|---------------|----------------|-------------|----------------|-----------------------------|--|-------------------------|-------------------|--------|-------------------------|-----------------------------|--|
| Species | (cm) | Sex | k | k | Source | Species | (cm) | Sex | k | k | Source |
| aleutianus | 96 | M F | 0.066 0.059 | 0.063 | Westrheim and Harling 1975 | entomelas- continued | | M F | 0.150 0.165 | 0.158 | Lenarz 1987 |
| | | M F | 0.053 0.043 | 0.048 | Nelson and Quinn 1981 | flavidus | 66 | | | | Phillips 1964 Moulton 1977 |
| alutus | 51 | M F | 0.097 0.078 | 0.088 | Archibald et al. 1981 | | | M F | 0.153 0.157 | 0.155 | Archibald 1981 |
| | | M F | 0.172 0.132 | 0.150 | Archibald et al. 1981 | | | | 0.247 0.157 | 0.202 | Lea et al. ^a |
| atrovirens | 42 | M F | 0.255 0.255 | 0.255 | Lea et al. ^a | goodei | 56 | М | 0.300 | 0.182 ^b | Phillips 1964 Wilkins 1980 |
| babcocki | 64 | M F | 0.062 0.047 | 0.055 | Westrheim and Harling 1975 | helvomaculatus | 30 | F M | 0.180 0.092 | 0.240 | Westrheim and Harling |
| brevispinis | 71 | M F | 0.088 0.068 | 0.078 | Archibald et al. 1981 | hopkinsi | 29 | | 0.079 0.060 | 0.085 | 1975 Present paper |
| | | M F | 0.101 | 0.085 | Archibald et al. 1981 | • | 32 | | 0.180 | 0.120 | |
| | | г М | 0.069 | 0.051 | Archibald et al. 1981 | jordani | 32 | М | 0.298 | 0.275 | Phillips 1964 Lenarz 1980 |
| | | F | 0.042 | 0.051 | | | <i>.</i> | F | 0.211 | | |
| carnalus | 39 | M F | 0.275 0.253 | 0.264 | Lea et al. ^a | maliger | 61 60 | | | | Moulton 1977 Moulton 1977 |
| caurinus | 57 | M | 0.193 | 0.183 ^b | Moulton 1981 Lea et al. ^a | melanops | 60 | M F | 0.230 0.180 | 0.121 | Six and Horton 1977 |
| | | F | 0.166 | 0.180 | | | | Μ | 0.137 | 0.125 | Lea et al." |
| chlorostictus | 50 | | | 0.058^{b} | Chen 1971 | | | F | 0.113 | | |
| | | M F | 0.136 | 0.134 | Lea et al. ^a | miniatus | 76 | М | 0.204 | 0.098 ⁶ 0.178 | Phillips 1964 Lea et al. ^a |
| chrysomelas | 39 | M F | 0.241 0.213 | 0.227 | Lea et al. ^a | nebulosus | 43 | F M | 0.152 | 0.190 | Lea et al. ^a |
| constellatus | 46 | M F | 0.094 0.087 | 0.090 | Present paper | ovalis | 56 | F M | 0.188 0.060 | 0.057 | Present paper |
| | | M F | 0.121 0.152 | 0.137 | Lea et al. ^a | paucispinis | 91 | F | 0.053 | | Phillips 1964 |
| crameri | 76 | • | 0.102 | 0.160* | Phillips 1964 | puucispinis | 71 | М | 0.120 | | Westrheim and Harling |
| | | M F | 0.120 0.094 | 0.107 | Westrheim and Harling 1975 | | | F M | 0.088 0.130 | 0.100 | 1975 Wilkins 1980 |
| dalli | 25 | | | | Chen 1971 | | | F | 0.110 | | |
| diploproa | 46 | | 0.140 | | Phillips 1964 Westrheim and Harling | pinniger | 76 | M F | 0.189 | | Phillips 1964 Six and Horton 1977 |
| | | F M F | 0.100 | 0.104 | 1980 Boehlert and Kappenmann 1980 | | | М | 0.140 0.160 0.150 | 0.165 | Westrheim and Harlin 1975 |
| | | r M F | 0.129 | 0.127 | Boehlert and | | | M F | 0.178 0.118 | 0 149 | Boehlert and Kappenmann 1980 |
| | | М | 0.105 | 0.095 | Kappenmann 1980 Boehlert and | | | | 0114 | 0.1/2 | Archibald et al. 1981 |
| elongatus | 38 | F M | 0.084 | 0.099 | Kappenmann 1980 Westrheim and Harling | | | | | 0.116 | Archibald et al. 1981 |
| | | F M | 0.120 | 0.110 | 1975 Present paper | | | М | 0.093 0.261 0.230 | 0.246 | Lea et al. ^a |
| emphaeus | 18 | F | 0.100 | | Moulton 1977 | polyspinis | 38 | 1 | 0.230 | | Westrheim and Tsyuki |
| ensifer | 30 | | | | Chen 1971 | | | M | 0.210 | | 1971 Wastrhaim and Harlin |
| entomelas | 53 | | 0.130 0.150 | 0.215 ^b 0.140 | Phillips 1964 Westrheim and Harling 1975 | | | | 0.210 0.230 | 0.220 | Westrheim and Harling 1975 |

| Species | Maximum length (cm) | Sex | k | Mean k | Source | Species | Maximum length (cm) | Sex | k | Mean k | Source |
|--------------|---------------------------|--------|----------------|--------------------|--------------------------------|-------------|---------------------------|--------|----------------|--------------------|-------------------------|
| · | | | | | | ruberrimus | 91 | | | | |
| proriger | 51 | м F | 0.120 | 0.135 | Westrheim and Harling 1975 | ruberrimus | 91 | F | 0.089 | 0.102 | Lea et al. ^a |
| | | Μ | 0.178 | 0 163 | Archibald et al. 1981 | saxicola | 39 | | | 0.147 ^b | Phillips 1964 |
| rastrelliger | 56 | | | | | | | M F | 0.190 0.060 | 0.125 | Present paper |
| | | | | | Lea et al. ^{<i>a</i>} | semicinctus | 25 | Μ | 0.450 | 0 4 1 0 | Present paper |
| reedi | 58 | Μ | 0.082 | 0.092 | Westrheim and Harling 1975 | | | | | | |
| | | | | | | serranoides | 61 | M | 0.270 | 0.225 | Love 1981 |
| | | M E | 0.125 | 0.125 | Archibald et al. 1981 | | | | | | |
| | | | | | | | | F | 0.167 | 0.214 | Lea et al. ^a |
| | | F | 0.133 | 0.133 | Archibald et al. 1981 | umbrosus | 27 | | | | |
| rosaceus | 36 | | | 0.174 ^b | Westrheim and Harling | | 27 | F | 0.137 | 0.123 | |
| | | | | | 1975 | variegatus | 32 | М | 0.200 | 0.140 | Westrheim and Harlin |
| | | M | 0.156 0.124 | 0.140 | Lea et al. ^a | | | F | 0.160 | 0.140 | 1975 |
| 11.11 | 40 | | | | Descent genera | zacentrus | 33 | Μ | 0.160 | 0.110 | Westrheim and Harlin |
| rosenblatti | 48 | M F | 0.060 0.050 | 0.55 | Present paper | | | | | | 1975 |
| | | 1 | 0.050 | | | | | M F | 0.100 | 0.134 | Archibald et al. 1981 |

^aLea, R., R. McAllister and D. VenTresca. Biological aspects of nearshore fishes of the genus Sebastes with notes on ecologically related species. Calif. Fish Game, Fish Bull. In prep.

^bData from both sexes combined in original paper.

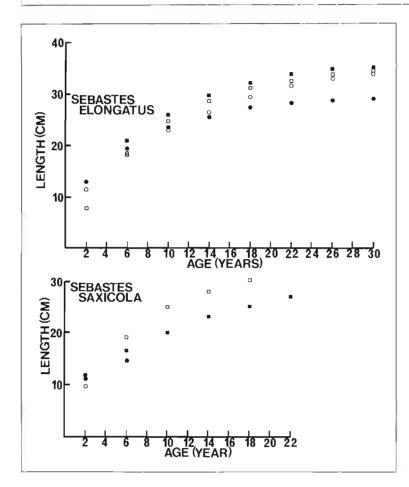


Figure 6.

A comparison of von Bertalanffy growth curves between Sebastes elongatus from the southern California Bight and British Columbia (from Westrheim and Harling 1975) and S. saxicola from the southern California Bight and centralnorthern California (Phillips 1964). For S. elongatus, $\bullet =$ males and $\blacksquare =$ females from the southern California Bight; $\bigcirc =$ males and $\blacksquare =$ females from British Columbia. For S. saxicola, $\bullet =$ males and $\blacksquare =$ females from the southern California Bight and $\square =$ both sexes combined from centralnorthern California. grew faster off northern and central California, than off the southern California Bight.

It is probable that these studies are not strictly comparable. Phillips aged fishes with scales, and therefore may have underestimated age (particularly in older fish) and hence have overestimated size at age (Lenarz 1987). However, differences in *S. saxicola* growth rates appear early in this species' life and it is unlikely that these differences are due to age underestimation of young fish. Though Westrheim and Harling used otoliths, they did not use sectioned or broken pieces. Thus, their age data, from larger, older individuals, are underestimated. However, the growth asymptote occurred at an age where underestimation is less likely to occur.

Thus, of the six Sebastes species for which data are available and where comparisons have been made (S. elongatus and S. saxicola, plus S. diploproa and S. pinniger—Boehlert and Kappenmann 1980; S. serranoides—Love 1980; S. entomelas—Lenarz 1987), three (S. diploproa, S. saxicola, and S. serranoides) exhibit geographic variations in growth rates (though S. entomelas, based on unpublished observations, may also show variability between Morro Bay and California north of Morro Bay⁴).

Length-Weight Relationships

For all species, the relationship between total length and weight fits the relationship $W = aL^b$, where W = weight (g), L = total length (cm), and a and b are constants, with values determined by using log₁₀ transformations and by fitting the values to a straight line by least squares (Fig. 7). For almost all species the relationship between length and weight was identical between sexes. The exceptions were *Sebastes flavidus*, *S. ovalis*, *S. paucispinis*, *S. saxicola*, and *S. semicinctus*, where females were heavier than males (Table 5). To test whether this difference was caused by seasonal and/or gender-related factors, we subtracted gonad weight from body weight, generated the length-weight relationship for each sex, and tested these between sexes. Again, differences between sexes existed (Table 5).

We compared the calculated weights at 25 cm for 17 species (two did not grow to this length). In general, benthic rockfishes were heavier at length than were transitional or midwater species (Fig. 8). Most benthic species were thicker and deeper-bodied than midwater ones. One midwater species (*S. flavidus*) was quite heavy at 25 cm (250 g), compared to other midwater species. Similarly, the somewhat elongate, benthic *S. ensifer* (185 g) was much lighter than its sibling species (also benthic), *S. rosaceus* (281 g).

There does not appear to be geographic variability in the length-weight relationships of at least some species (S. entomelas, S. flavidus, S. goodei, S. paucispinis, and S. saxicola) based on the limited data available (Phillips 1964; Moulton 1977).

Condition Factor

We grouped data for each species, by sex, into two seasons to examine changes in condition factor. Guillemot et al. (1985), reporting on offshore rockfishes from central California, noted differences in fat storage between two periods, December-May and June-November. As we subtracted gonad weight from body weight in our condition factor analyses, it is probable that differences in condition factor primarily reflected changes in fat storage in our fishes. For this reason, we used these two periods in our analyses.

Males of 11 species and females of 13 showed significant differences in condition factor between the two periods (Table 6). Grouping all data by sex for each species, we found sexual differences in four species. In these species, two males and two females were more robust.

Guillemot et al. (1985) suggested that the fat cycling in the rockfishes they studied was linked to upwelling-derived seasonal variation in food availability. While we found no single factor which might predict the patterns seen (such as habitat, maximum size, etc.), seasonality did occur in almost all of the active, midwater species. Thus, it is possible that the variations we observed also reflected differences in food availability between upwelling and nonupwelling seasons. However, some species which may not depend on upwelling for increased food (such as the benthic feeding *S. chlorostictus*) also exhibited seasonality.

Maturation and Reproduction

Multiple Broods

Multiple broods, in which a female spawns two or more times per season, were found in 12 species: Sebastes chlorostictus, S. constellatus, S. elongatus, S. ensifer, S. goodei, S. hopkinsi, S. levis, S. ovalis, S. paucispinis, S. rosaceus, S. rosenblatti, and S. rufus. We classified individuals as multiple brooders if the ovaries contained both eyed larvae and either fertilized or unfertilized eggs in large numbers. We were careful to exclude either females with a few eyed larvae retained from a previous spawning season or newly spent females containing retained larvae. Seven species (S. dalli, S. entomelas, S. flavidus, S. melanostomus, S. miniatus, S. saxicola, and S. semicinctus) produced only one brood per year. In the former group of species, multiple brooding was very common. In fact, we noted the phenomenon in all S. paucispinis over 55 cm, examined at the beginning of the spawning season. The smaller mature females of all species of multiple brooders were most likely to be single brooders. It appears that, among the multiple brooders, two broods a year was the norm. However, large S. levis and S. paucispinis may produce as many as three broods.

⁴W. Lenarz, National Marine Fisheries Service, Tiburon Laboratory, 3150 Paradise Dr., Tiburon, CA 94920, pers. commun.

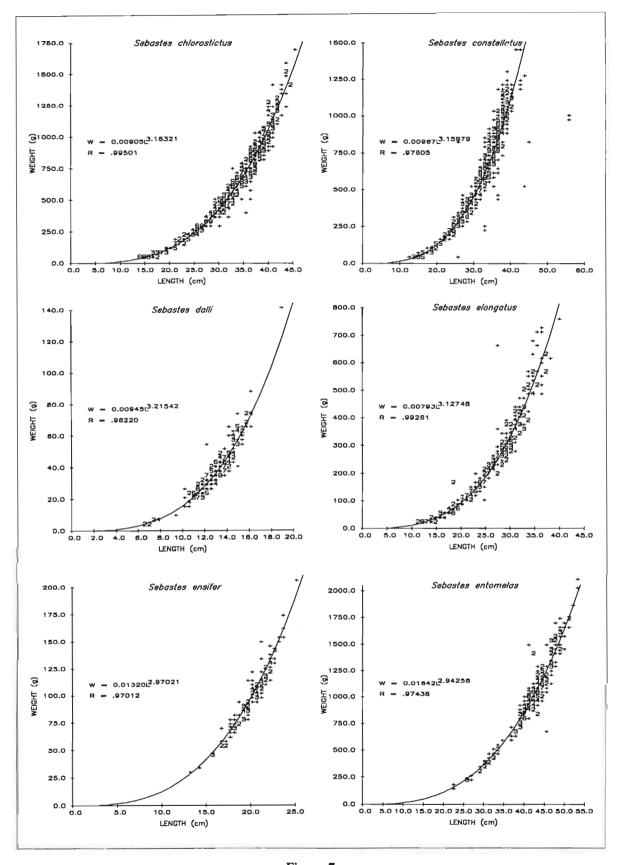


Figure 7. Length-weight relationships of 19 Sebastes species from the southern California Bight. Sexes are combined unless shown to be statistically different (see Table 6).

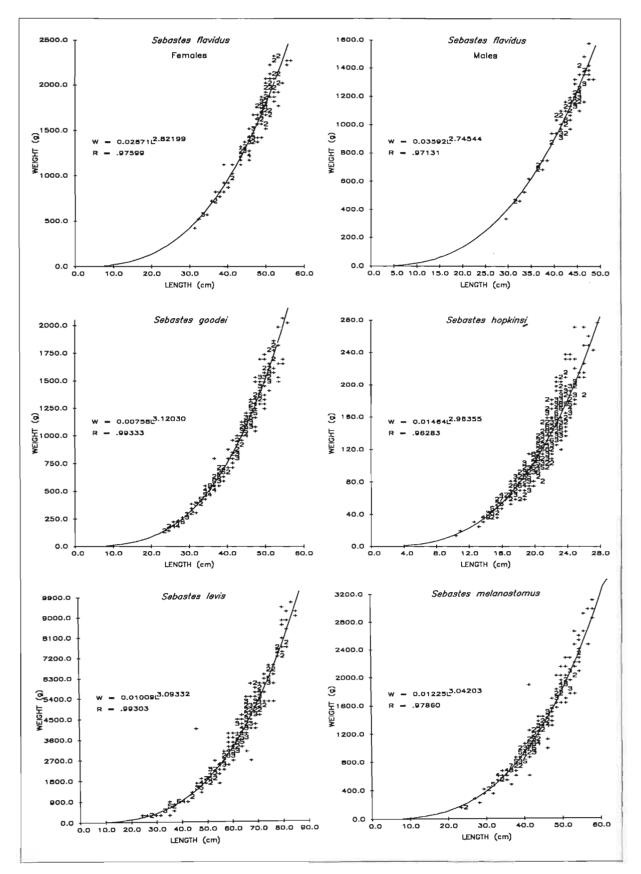


Figure 7.—*Continued*.

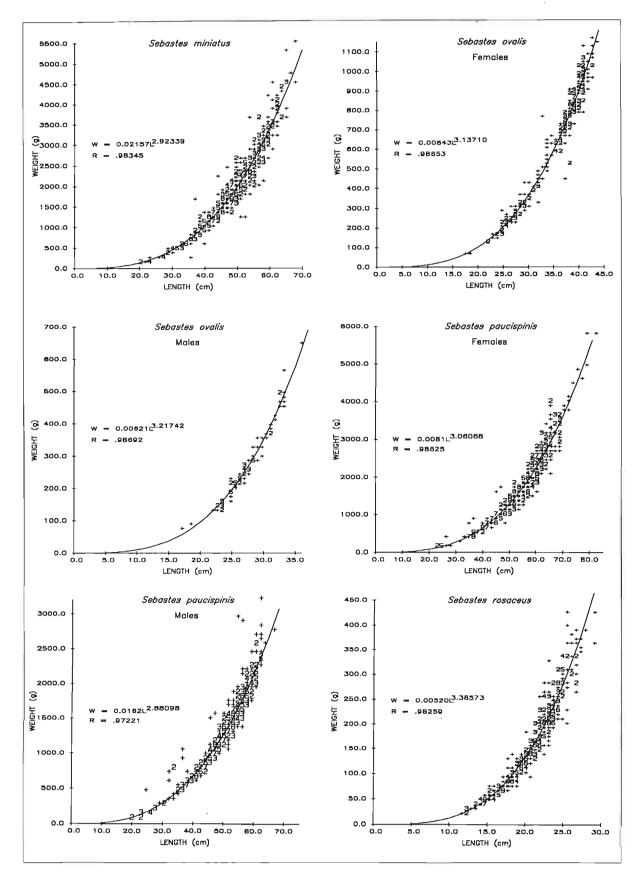


Figure 7.—Continued.

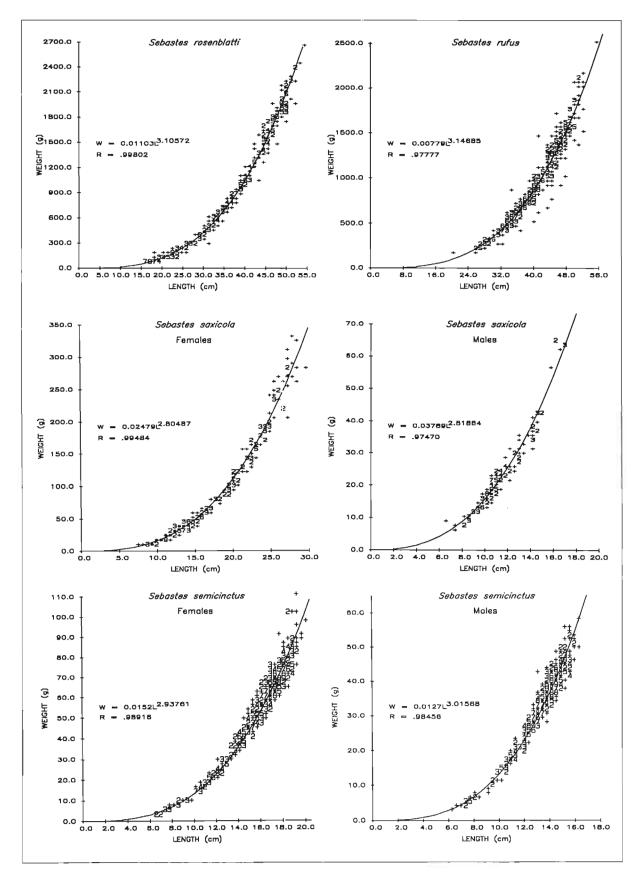


Figure 7.—Continued.

| • | | Table 5. gth-weight data tt male-female | | - |
|-------------|--------|---|-------|---------------------|
| | | NOVA onads) | | NOVA subtracted) |
| Species | F | Р | F | Р |
| flavidus | 19.70 | < 0.0001 | 10.6 | < 0.001 |
| ovalis | 5.13 | < 0.006 | 180.0 | < 0.00001 |
| paucispinis | 17.89 | < 0.00004 | 18.8 | < 0.00003 |
| saxicola | 11.00 | < 0.00002 | 93.0 | < 0.00001 |
| semicinctus | 182.80 | < 0.0001 | 14.1 | < 0.0002 |

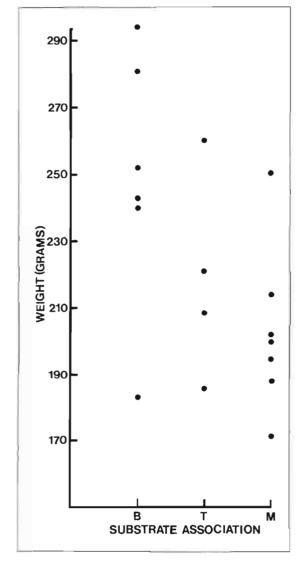


Figure 8.

Weights at 25 cm of 17 rockfish species. Not included are the dwarf species S. hopkinsi and S. semicinctus. Fishes figured by degree of substrate orientation, B = benthic, T = transitional, M = midwater.

| Condition facto California Bight | . Signifi | | sh specie ferences | | |
|-------------------------------------|-----------|--------------|-----------------------|-------|----------|
| Species | N | K | SD | 1 | Р |
| chlorostictus | | | | | |
| Males | | | | | |
| DecMay | 82 | 1.58 | 0.10 | -3.26 | 0.0017* |
| June-Nov. | 104 | 1.63 | 0.11 | | |
| Females | 0.0 | | 0.14 | 2.10 | 0.002(* |
| DecMay | 80 | 1.54 | 0.14 | -3.12 | 0.0026* |
| June-Nov. | 88 | 1.60 | 0.11 | | |
| All Seasons Males | 186 | 1.61 | 0.10 | 2.83 | 0.0052* |
| Females | 168 | 1.57 | 0.10 | 2.83 | 0.0032* |
| constellatus | 108 | 1.57 | 0.15 | | |
| Males | | | | | |
| DecMay | 87 | 1.63 | 0.13 | -1.63 | 0.1010 |
| June-Nov. | 70 | 1.66 | 0.17 | 1.05 | 00.0 |
| Females | /0 | 1.00 | 0.17 | | |
| DecMay | 110 | 1.65 | 0.14 | 0.72 | 0.4774 |
| June-Nov. | 55 | 1.63 | 0.21 | | |
| All Seasons | | | | | |
| Males | 157 | 1.64 | 0.15 | 0.20 | 0.8242 |
| Females | 165 | 1.64 | 0.16 | | |
| dalli | | | | | |
| Males | | | | | |
| DecMay | 81 | 1.55 | 0.15 | -4.28 | 0.0001* |
| June-Nov. | 153 | 1.64 | 0.14 | | |
| Females | | | | | |
| DecMay | 150 | 1.54 | 0.16 | -5.26 | <0.0001* |
| June-Nov. | 171 | 1.66 | 0.19 | | |
| All Seasons | | | | | |
| Males | 234 | 1.61 | 0.15 | 0.31 | 0.7532 |
| Females | 321 | 1.61 | 0.18 | | |
| elongatus | | | | | |
| Males | 50 | | 0.10 | 2.00 | 0.0400* |
| DecMay | 52 | 1.14 | 0.10 | -2.00 | 0.0489* |
| June-Nov. Females | 50 | 1.22 | 0.30 | | |
| | 105 | 1.17 | 0.12 | 1 56 | 0 1160 |
| DecMay June-Nov. | 105 | 1.17 1.20 | 0.12 | -1.56 | 0.1160 |
| All Seasons | 134 | 1.20 | 0.19 | | |
| Males | 102 | 1.18 | 0.22 | -0.16 | 0.8490 |
| Females | 239 | 1.18 | 0.22 | 0.10 | 0.0470 |
| ensifer | ~~ / | | 5.12 | | |
| Males | | | | | |
| DecMay | 16 | 1.15 | 0.11 | -1.97 | 0.0553 |
| June-Nov. | 17 | 1.22 | 0.12 | | |
| Females | | | | | |
| DecMay | 19 | 1.19 | 0.09 | 0.09 | 0.8910 |
| June-Nov. | 63 | 1.19 | 0.10 | | |
| All Seasons | | | | | |
| Males | 33 | 1.19 | 0.21 | -0.07 | 0.9021 |
| Females | 82 | 1.19 | 0.20 | | |
| entomelas | | | | | |
| Males | | | | | |
| DecMay | 22 | 1.27 | 0.11 | -2.39 | 0.0174* |
| June-Nov. | 111 | 1.33 | 0.13 | | |
| Females | | | | | |
| DecMay | 70 | 1.24 | 0.10 | -6.65 | <0.001* |
| June-Nov. | 85 | 1.36 | 0.12 | | |

| | | | | | Table 6 | Continued. | | | | | |
|-----------------|------|------|------|-------|----------|-----------------|----------|------|------|--------|----------|
| Species | N | K | SD | t | P | Species | N | K | SD | t | Р |
| entomelas-conti | nued | | | | | miniatus-contin | ued | | | | |
| All Seasons | | | | | | All Seasons | | | | | |
| Males | 133 | 1.32 | 0.12 | 1.09 | 0.2781 | Males | 304 | 1.61 | 0.18 | 1.19 | 0.2327 |
| Females | 155 | 1.31 | 0.12 | | | Females | 333 | 1.59 | 0.20 | | |
| flavidus | | | | | | ovalis | | | | | |
| Males | | | | | | Males | | | | | |
| DecMay | 55 | 1.37 | 0.12 | -2.64 | 0.0094* | DecMay | 46 | 1.28 | 0.14 | -0.561 | 0.5829 |
| June-Nov. | 52 | 1.41 | 0.10 | | | June-Nov. | 52 | 1.29 | 0.13 | | |
| Females | | | | | | Females | | | | | |
| DecMay | 76 | 1.37 | 0.17 | -1.31 | 0.1883 | DecMay | 139 | 1.33 | 0.10 | -3.69 | 0.0005 |
| June-Nov. | 89 | 1.41 | 0.25 | | | June-Nov. | 192 | 1.38 | 0.12 | | |
| All Seasons | | | | | | All Seasons | | | | | |
| Males | 107 | 1.39 | 0.20 | -0.04 | 0.9238 | Males | 98 | 1.29 | 0.11 | -6.00 | < 0.0001 |
| Females | 165 | 1.39 | 0.21 | | | Females | 331 | 1.36 | 0.11 | | |
| goodei | | | | | | paucispinis | | | | | |
| Males | | | | | | Males | | | | | |
| DecMay | 24 | 1.11 | 0.24 | -2.23 | 0.0268* | DecMay | 195 | 0.98 | 0.11 | -4.04 | 0.0002 |
| June-Nov. | 68 | 1.18 | 0.13 | | | June-Nov. | 189 | 1.04 | 0.18 | | |
| Females | | | | | | Females | | | | | |
| DecMay | 54 | 1.14 | 0.11 | -5.09 | <0.0001* | DecMay | 310 | 0.98 | 0.10 | -5.42 | <0.0001 |
| June-Nov. | 165 | 1.19 | 0.10 | | | June-Nov. | 317 | 1.03 | 0.11 | | |
| All Seasons | | | | | | All Seasons | | | | | |
| Males | 92 | 1.16 | 0.14 | -1.44 | 0.1471 | Males | 384 | 1.01 | 0.15 | -0.835 | 0.4087 |
| Females | 219 | 1.18 | 0.21 | | | Females | 627 | 1.00 | 0.10 | | |
| hopkinsi | | | | | | rosaceus | | | | | |
| Males | | | | | | Males | | | | | |
| DecMay | 36 | 1.33 | 0.10 | -0.31 | 0.7552 | DecMay | 129 | 1.62 | 0.13 | 2.00 | 0.0445 |
| June-Nov. | 40 | 1.33 | 0.11 | | | June-Nov. | 59 | 1.58 | 0.14 | | |
| Females | | | | | | Females | | | | | |
| DecMay | 228 | 1.32 | 0.17 | 3.54 | 0.0008* | DecMay | 124 | 1.61 | 0.14 | -0.61 | 0.5521 |
| June-Nov. | 164 | 1.26 | 0.19 | | | June-Nov. | 69 | 1.62 | 0 16 | | |
| All Seasons | | | | | | All Seasons | | | | | |
| Males | 76 | 1.32 | 0.10 | 1.49 | 0.1337 | Males | 188 | 1.61 | 0.14 | -0.58 | 0.5699 |
| Females | 392 | 1.30 | 0.18 | | | Females | 193 | 1.61 | 0.15 | | |
| levis | | | | | | rosenblatti | | | | | |
| Males | | | | | | Males | | | | | |
| DecMay | 87 | 1.46 | 0.15 | -1.60 | 0.1081 | DecMay | 83 | 1.59 | 0.15 | -1.27 | 0.2016 |
| June-Nov. | 99 | 1.52 | 0.29 | | 011001 | June-Nov. | 71 | 1.62 | 0.16 | 1.27 | 0.2010 |
| Females | | | 0.27 | | | Females | | 1.02 | 0.10 | | |
| DecMay | 76 | 1.44 | 0.11 | -1.76 | 0.0758 | DecMay | 93 | 1.59 | 0.10 | -4.78 | < 0.0001 |
| June-Nov. | 118 | 1.47 | 0.14 | | | June-Nov. | 97 | 1.64 | 0.11 | | |
| All Seasons | | | | | | All Seasons | | | | | |
| Males | 186 | 1.49 | 0.23 | 1.74 | 0.0784 | Males | 154 | 1.60 | 0.13 | -1.44 | 0.1483 |
| Females | 194 | 1.46 | 0.13 | | | Females | 190 | 1.62 | 0.11 | | |
| melanostomus | | | | | | rufus | | | | | |
| Males | | | | | | Males | | | | | |
| DecMay | 75 | 1.42 | 0.14 | -1.32 | 0.1854 | DecMay | 80 | 1.32 | 0.11 | -3.12 | 0.0025 |
| June-Nov. | 63 | 1.40 | 0.12 | | | June-Nov. | 107 | 1.37 | 0.12 | | |
| Females | | | | | | Females | | | | | |
| DecMay | 83 | 1.44 | 0.12 | 0.37 | 0.7145 | DecMay | 115 | 1.33 | 0.13 | -2.53 | 0.0116 |
| June-Nov. | 37 | 1.45 | 0.22 | | | June-Nov. | 121 | 1.37 | 0.12 | | 0.0110 |
| All Seasons | 5. | | | | | All Seasons | | | | | |
| Males | 138 | 1.41 | 0.11 | -1.86 | 0.0754 | Males | 187 | 1.35 | 0.12 | -0.19 | 0.8290 |
| Females | 120 | 1.44 | 0.16 | 1.00 | 0.0701 | Females | 236 | 1.35 | 0.12 | 0.17 | 0.0490 |
| miniatus | 120 | 1.44 | 0.10 | | | saxicola | 230 | 1.55 | 0.12 | | |
| Males | | | | | | Males | | | | | |
| DecMay | 167 | 1.61 | 0.19 | 0.69 | 0.5004 | DecMay | 26 | 1.48 | 0.14 | -2.10 | 0.0362 |
| June-Nov. | 137 | 1.60 | 0.19 | 0.09 | 0.3004 | June-Nov. | 20 68 | 1.48 | 0.14 | 2.10 | 0.0302 |
| | 137 | 1.00 | 0.17 | | | Females | 08 | 1.33 | 0.14 | | |
| Females | 101 | 1 57 | 0.22 | 3 30 | 0.0210* | | 109 | 1.22 | 0.14 | 7.04 | 20.0001 |
| DecMay | 191 | 1.57 | 0.22 | -2.28 | 0.0219* | DecMay | 108 | 1.33 | 0.14 | -7.94 | < 0.0001 |
| June-Nov. | 142 | 1.62 | 0.15 | | | June-Nov. | 194 | 1.47 | 0.16 | | |

| Species | N | K | SD | t | Р |
|------------------|-----|------|------|--------|-----------|
| saxicola-continu | led | | _ | | |
| All Seasons | | | | | |
| Males | 134 | 1.36 | 0.15 | -8.19 | <0.0001* |
| Females | 262 | 1.50 | 0.15 | | |
| semicinctus | | | | | |
| Males | | | | | |
| DecMay | 408 | 1.30 | 0.10 | -7.88 | 0.0001* |
| June-Nov. | 171 | 1.37 | 0.10 | | |
| Females | | | | | |
| DecMay | 390 | 1.20 | 0.11 | -12.83 | < 0.0001* |
| June-Nov. | 173 | 1.31 | 0.11 | | |
| All Seasons | | | | | |
| Males | 579 | 1.32 | 0.10 | 13.86 | <0.0001* |
| Females | 563 | 1.23 | 0.10 | | |

It is difficult to see any pattern in the occurrence of multiple broods within the genus *Sebastes*. There was little phylogenetic correlation (Table 7). For instance, while all members of the subgenus *Sebastomus* (*S. chlorostictus*, *S. rosaceus*, etc.) were multiple brooders, other species groups (such as *S. dalli*, *S. elongatus*, *S. saxicola*, *S. semicinctus*; and *S. entomelas*, *S. flavidus*, *S. hopkinsi*, *S. ovalis*, *S. rufus*) included both single and multiple brooders.

Species maximum length did not seem to be a good predictor of multiple brooding. Though some large species, such as *S. levis* and *S. paucispinis* were multiple brooders, others (*S. melanostomus*, *S. miniatus*) were not. Conversely, though the dwarf species *S. hopkinsi* was a multiple brooder, *S. dalli* and *S. semicinctus* were not. Similarly, there was no obvious relationship with preferred depth, northern and southern affinities, or food habits.

Thus, the phenomenon of multiple brooding in northeast Pacific rockfishes is quite intriguing. Both Moser (1967a) and MacGregor (1970), reporting on research from southern California, noted multiple spawning in many of the same species (*Sebastes chlorostictus*, *S. constellatus*, *S. goodei*, *S. levis*, *S. ovalis*, *S. paucispinis*, *S. rosaceus*, and *S. rosenblatti*). Conversely, Wylie Echeverria (1987), working on most of these species off central California, found only one individual (an *S. paucispinis*) with more than one brood. Further north, Leaman⁵ found no multiple brooding in British Columbia rockfishes.

What might account for this discrepancy? A genetic component might be involved. Rockfish larvae are pelagic and the pelagic environment in the southern California Bight may be less predictable from year to year than that to the north (Boehlert and Kappenman 1980). There may have been selec-

| Table 7. Occurrence of multiple brooding in Sebaste spp. off southern California. Listed by tax onomic order (Barsukov 1981). | | | | | | |
|---|-------------------|--|--|--|--|--|
| Species | Multiple brooding | | | | | |
| melanostomus | no | | | | | |
| miniatus | no | | | | | |
| levis | yes | | | | | |
| rosaceus | yes | | | | | |
| ensifer | yes | | | | | |
| constellatus | yes | | | | | |
| rosenblatti | yes | | | | | |
| chlorostictus | yes | | | | | |
| goodei | yes | | | | | |
| paucispinis | yes | | | | | |
| ovalis | yes | | | | | |
| rufus | yes | | | | | |
| hopkinsi | yes | | | | | |
| entomelas | no | | | | | |
| flavidus | no | | | | | |
| elongatus | yes | | | | | |
| semicinctus | no | | | | | |
| dalli | по | | | | | |
| saxicola | no | | | | | |

tion for females which extend their spawning season through multiple brooding—thereby increasing the chances of larvae encountering optimal conditions.

However, this scenario seems unlikely for at least some species. For instance, tagging studies of *S. paucispinis* (Hartmann 1987) indicate that this species may travel extensively, from southern to central California. If this phenomenon were genetically programmed, we would expect to see some nominal amount of multiple brooding in *S. paucispinis* off central California. However, as noted before, this is an extremely rare occurrence. Moreover, we saw no evidence (in the form of discrete ova size classes) of additional egg production during the course of a spawning season. We believe all eggs to be spawned during a season are produced at the beginning of that season.

Hence, we believe a more reasonable hypothesis is that multiple brooding in offshore rockfishes in the southern California Bight is primarily a response to an environmental factor, most likely food availability before or during egg development.

Offshore rockfish prey primarily on such planktonic prey as euphausids and pelagic tunicates as well as small fishes (e.g., juvenile rockfishes and hake, anchovies and lanternfish) and squid. Guillemot et al. (1985) discuss the possibility that relative to southern California, there is more food available in central California over a shorter time period, during the intense summer upwelling. In southern California, though prey

⁵B. Leaman, Department of Fisheries and Oceans, Biological Sciences Branch, Biological Station, Nanaimo, British Columbia V9R 5K6, Canada, pers. commun.

may not reach the peak abundances of further north, they may remain available for longer periods. If this is the case, then southern California rockfish may not find enough food during egg development to bring all eggs up to maturation simultaneously. Rather, they must continue feeding on less abundant, but still available prey, in order to bring up a second brood.

In an ongoing study, we have found no evidence of multiple brooding in the inshore rockfishes (*Sebastes atrovirens*, *S. carnatus*, *S. chrysomelas*, and *S. rastrelliger*) of the southern California Bight, fishes living in water less than about 30 m. These species feed primarily on substrate-oriented invertebrates, prey not as susceptible to seasonal availability as the more patchy, more upwelling-linked prey of deeper water species. This reinforces the possibility that multiple brooding is a response to insufficient food during egg maturation.

Gonadosomatic Indices

Gonadosomatic indices (Fig. 9) were computed for all species. Peak gonad weights as percentages of body weights varied with season among species, paralleling insemination and parturition months. Maximum GSI's for females ranged from 25.54 (Sebastes rosenblatti) to 8.23 (S. flavidus) and minimums from 2.92 (S. levis) to 0.02 (S. chlorostictus) percent. Maximum male GSI's were less, ranging from 7.27 (S. paucispinis) to 0.60 (S. ensifer), with minimums from 0.18 (S. semicinctus) to 0.01 (many species) percent (Table 8). The length of time between peak testes and ovaries GSI's varied between species, from 2 to 6 months. Resting phases, where gonads were at their smallest, ranged from 3 to 7 months for both females and males. We found no relationship between any of these and such factors as species relationships, maximum sizes, adult depth preferences, and degree of substrate associations.

Spawning Seasons

Spawning seasons (months of larval extrusion) varied widely among the 19 species. In general, most species spawned in late winter and early spring, though there was some spawning throughout the year (Table 9, Fig. 10). Fewest species (3) exhibited eyed larvae in August. Peak spawning months (defined as those in which the highest percentage of females carried eyed larvae) were also in late winter and spring (Fig. 10). No spawning peaks occurred in any species between June and October. Spawning season duration (Fig. 11) ranged from 2 (*Sebastes flavidus*) to 10 months (*S. paucispinis*). Within a species, larger females tended to begin spawning earlier in the season (e.g., *S. flavidus*, Table 10).

There were no apparent relationships between optimum habitat depth, maximum length, and midwater or benthic affinity (severally) and spawning season, length of spawning period, and peak spawning month. However, peak spawning periods do seem to be similar among closely-related species (Table 9). In particular, species in the *Sebastomus* subgenera (chlorostictus, constellatus, ensifer, rosaceus, and rosenblatti) seem quite distinct, with most of their spawning occurring later in the year than almost any other group.

Comparing our data to Wyllie Echeverria (1987), we noted substantial differences in the onset and close of spawning seasons, spawning season length, and peak spawning periods between rockfishes in southern and central/northern California (Fig. 11). In almost all species (12 of 15), fishes in the southern California Bight had longer seasons (1 to 7 additional months) than did those in central/northern California, associated with multiple spawning in the south. Two species (*Sebastes entomelas* and *S. flavidus*) exhibited longer seasons off central/northern California, while *S. rufus* showed no difference.

Fishes tended to begin spawning earlier in the southern California Bight (12 of 15 species) with onset of parturition coinciding between areas in three species. In no case did the more northerly fishes begin to spawn earlier. Peak spawning months also tended to be earlier in the southern California Bight (9 of 15 species).

Males of most rockfish species also exhibited peak spermatogenesis earlier off southern California. Utilizing the peak months of male gonosomatic indices (Fig. 9) to indicate peak spermatogenesis, we compared our data with those of Wyllie Echeverria (Table 11). Of the 13 species in common, 12 had earlier spermatogenesis peaks off southern California, while one (*S. levis*) peaked at either the same month or one month later.

Though the longer seasons in the southern California Bight may be due in part to multiple brooding, this cannot be the full explanation, as the single-brooding *S. melanostomus* and *S. miniatus* also exhibited considerably longer seasons off southern California.

Earlier spawning of southern California Bight rockfish may be due to earlier availability of upwelling-derived prey. Upwelling peaks off southern Baja California in February-March, reaching a maximum off Oregon during August-September. The timing of spawning and recruitment of at least one major rockfish prey, the euphausid *Euphausia pacifica*, develops along the same northerly path (Brinton 1976). If the abundance of other prey, such as small fishes feeding on recruiting zooplanktors, also increases with upwelling, food necessary for egg development may become available to southern California rockfishes earlier in the year, leading to earlier egg maturation.

Length at 50% Maturity

To ascertain length at 50% maturity, we graphed the percentage of mature fish against length and noted the 50% length (tabulated in Table 12). We found between-sex differences in length at 50% maturity in seven (*Sebastes constellatus*, *S. flavidus*, *S. goodei*, *S. miniatus*, *S. paucispinis*, *S. rufus*, and *S. entomelas*) of the 17 species examined (Table 13). In all cases where differences existed, males matured at a smaller

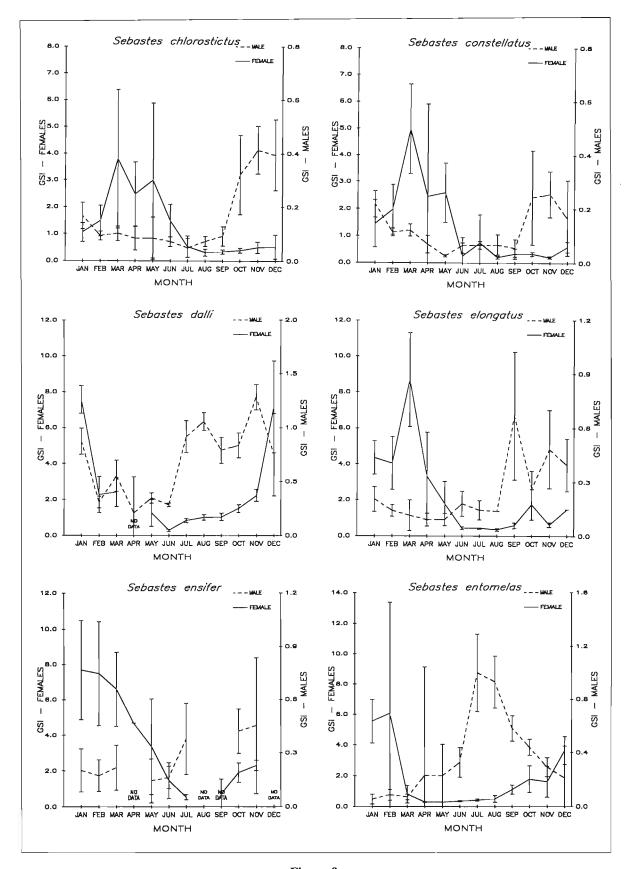


Figure 9. Seasonal changes in the gonadosomatic indices (GSI = gonad weight as a percentage of total body weight) of female and male *Sebastes* from the southern California Bight.

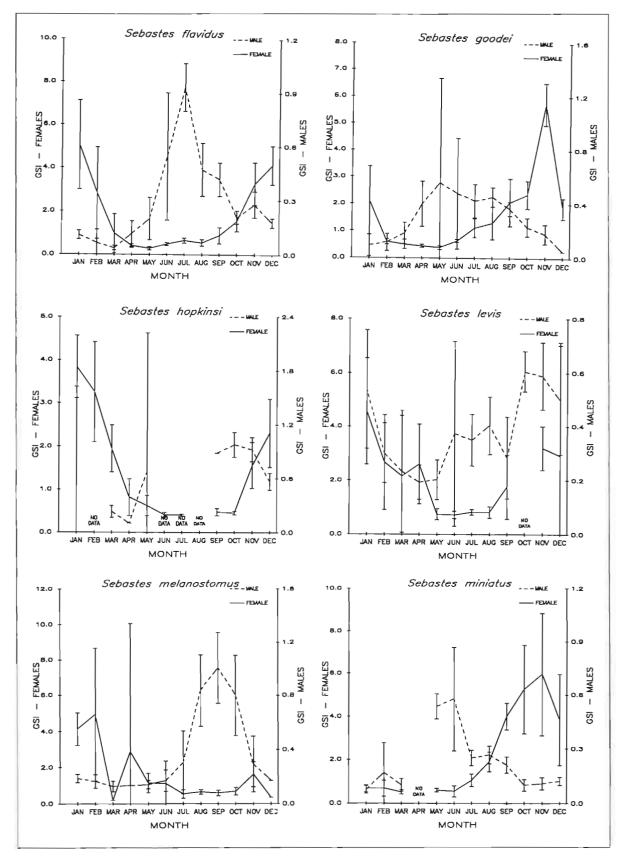


Figure 9.—Continued

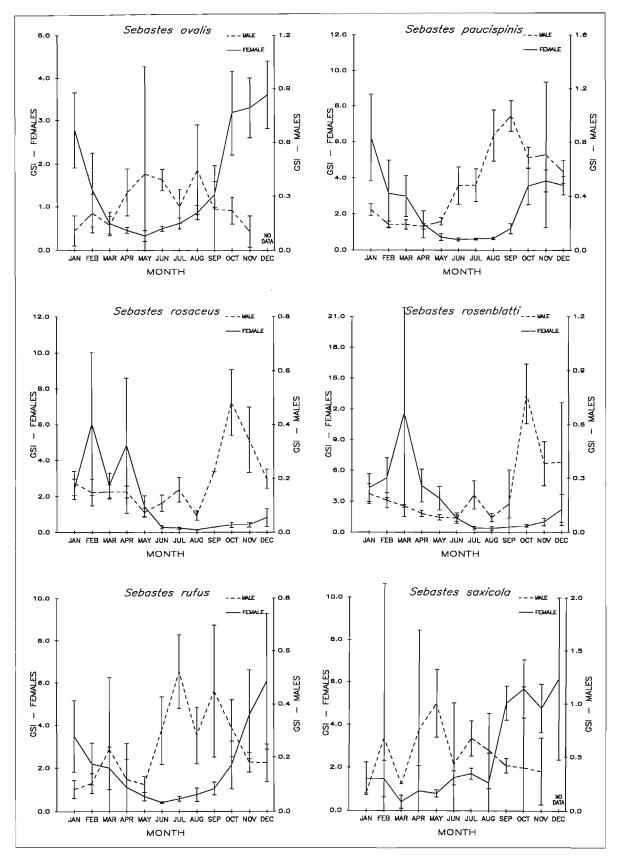


Figure 9.—*Continued*

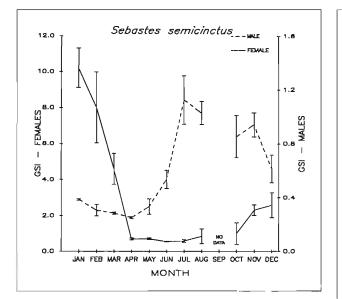


Figure 9.—Continued.

| Table 9. |
|---|
| spawning month(s) for <i>Sebastes</i> from the southern ornia Bight collected 1980–1987. Listed by taxonomic |
| order (Barsukov 1981). |

| Species | Nov. | Dec. | Jan. | Feb. | Mar. | Apr. | May |
|---------------|------|------|------|------|------|------|-----|
| melanostomus | | | | x | | | |
| miniatus | x | | | | | | |
| levis | | | х | | | | |
| rosaceus | | | | | | | x |
| ensifer | | | | | х | | |
| constellatus | | | | | | | х |
| rosenblatti | | | | | | х | |
| chlorostictus | | | | | | х | |
| goodei | | х | x | | | | |
| paucispinus | | | х | | | | |
| ovalis | | | x | х | | | |
| rufus | | | х | | | | |
| hopkinsi | | | х | х | | | |
| entomelas | | | | х | | | |
| flavidus | | | | х | | | |
| elongatus | | | | | х | | |
| semicinctus | | | | х | | | |
| dalli | | | | х | | | |
| saxicola | | х | | | | | |

Table 8.

Maximum and minimum gonadosomatic indices of 19 rockfish species from southern California. The left data set under each sex refers to those months when there were developing gonads, the right set to the postreproductive period.

| postreproductive period. | | | | | | | | | | |
|--------------------------|------------------------|----------------------|-------------------------|------------------------|--|--|--|--|--|--|
| | Ma | iles | Females | | | | | | | |
| Species | Max. Min. | Max. Min. | Max. Min. | Max. Min. | | | | | | |
| chlorostictus | SeptJune | FebAug. | AugNov. | DecJuly | | | | | | |
| | 0.95 0.01 | 0.29 0.02 | 1.79 0.02 | 10.69 0.02 | | | | | | |
| constellatus | OctMar. | AprSept. | JanJuly | AugDec. | | | | | | |
| | 0.77 0.02 | 0.52 0.01 | 11.29 0.04 | 1.35 0.04 | | | | | | |
| dalli | July-Feb. | MarJune | NovMay | June-Oct. | | | | | | |
| | 2.06 0.21 | 1.03 0.13 | 16.02 0.22 | 3.40 0.20 | | | | | | |
| elongatus | SeptFeb. | MarAug. | DecMay | June–May | | | | | | |
| | 1.15 0.07 | 0.52 0.04 | 22.11 0.15 | 7.33 0.15 | | | | | | |
| ensifer | June-Nov. | DecMay | JanJune | July-Dec. | | | | | | |
| | 0.60 0.12 | 0.39 0.08 | 11.74 0.29 | 3.63 0.21 | | | | | | |
| entomelas | June-Dec. | Jan.–May | Nov.–Mar. | AprOct. | | | | | | |
| | 1.86 0.01 | 0.46 0.04 | 9.99 0.15 | 6.28 0.21 | | | | | | |
| flavidus | June-Dec. | Jan.–May | NovFeb. | MarOct. | | | | | | |
| | 1.38 0.05 | 0.35 0.01 | 8.23 0.18 | 4.57 0.04 | | | | | | |
| goodei | AprDec. | NovMar. | SeptFeb. | MarAug. | | | | | | |
| | 0.74 0.10 | 0.30 0.04 | 11.18 0.39 | 5.35 0.17 | | | | | | |
| hopkinsi | MarMay | SeptDec. | Nov.–Mar. 12.87 0.19 | AprOct. 5.88 0.16 | | | | | | |
| levis | June–Jan. | FebMay | NovApr. | May-Oct. | | | | | | |
| | 1.09 0.02 | 1.09 0.03 | 11.43 0.15 | 3.02 2.92 | | | | | | |
| melanostomus | July-Nov. | DecJune | Jan.–July | July-Dec. | | | | | | |
| | 2.23 0.03 | 0.45 0.02 | 12.52 0.13 | 2.79 0.24 | | | | | | |
| miniatus | May-Sept. | OctApr. | AugDec. | JanJuly | | | | | | |
| | 1.69 0.01 | 0.30 0.02 | 17.82 0.12 | 2.56 0.07 | | | | | | |
| ovalis | AprOct. | NovMar. | SeptMar. | AprAug. | | | | | | |
| | 0.79 0.05 | 0.47 0.04 | 10.38 0.13 | 1.96 0.06 | | | | | | |
| paucispinis | June–Jan. | FebMay | OctApr. | May-Sept. | | | | | | |
| | 7.27 0.02 | 0.79 0.01 | 18.64 0.03 | 10.42 0.03 | | | | | | |
| rosaceus | July-Dec. 1.09 0.03 | JanJune 0.71 0.03 | DecMay 20.19 0.04 | June-Nov. 1.21 0.05 | | | | | | |
| rosenblatti | SeptFeb. | MarAug. | Jan.–June | July-Dec. | | | | | | |
| | 1.23 0.02 | 0.43 0.01 | 25.54 0.07 | 4.67 0.14 | | | | | | |
| rufus | June-De. | JanMay | OctMar. | AprSept. | | | | | | |
| | 1.28 0.01 | 1.12 0.01 | 14.74 0.11 | 4.18 0.14 | | | | | | |
| saxicola | AprOct. | NovMar. | AugDec. | JanJuly | | | | | | |
| | 3.23 0.16 | 1.06 0.16 | 16.73 0.27 | 10.96 0.25 | | | | | | |
| semicinctus | May-Dec. | JanApr. | Nov.–Mar. | AprOct. | | | | | | |
| | 1.82 0.21 | 0.87 0.18 | 24.81 0.11 | 8.13 0.18 | | | | | | |

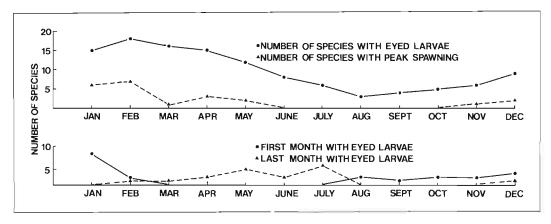


Figure 10. A summary of spawning patterns of 19 Sebastes species from the southern California Bight.

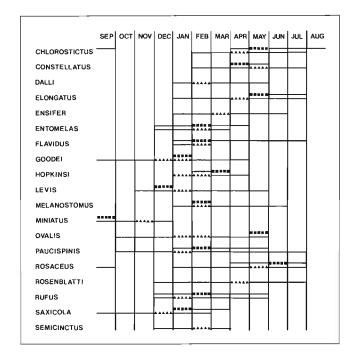


Figure 11.

Spawning months of 19 Sebastes species from the southern California Bight (from present study) and 15 species from central and northern California (Wyllie Echeverria 1987). ▲ represent peak spawning months in the southern California Bight, ■ = peak spawning off central and northern California.

| Table 10. Percentages of female Sebastes flavidus in each gonad state, by total length, during January and February 1980–1987. | | | | | | | |
|--|---------------------|------------|------|---------|---------|--|--|
| Month and total length (cm) | Vitello- genesis | Fertilized | Eyed | Spawned | Resting | | |
| January | | | | | | | |
| 30.6-40.5 | 100 | | | | | | |
| 40.6-50.5 | 81 | 19 | | | | | |
| 50.6-60.5 | | 29 | 43 | 29 | | | |
| February | | | | | | | |
| 30.6-40.5 | | 33 | 67 | | | | |
| 40.6-50.5 | 10 | | 50 | 30 | 10 | | |
| 50.6-60.5 | | | | 29 | 71 | | |

Table 11.

A comparison of the principal months of spermatogenesis of 13 species of male rockfish between southern California (this paper) and central/northern California (Wyllie Echeverria 1987).

| | Months of | | | | |
|---------------|------------|-----------------------------|------------------------|--|--|
| Species | This paper | Wyllie Echeverria (1987) | Month(s) Difference | | |
| chlorostictus | Nov. | Feb. | 3 | | |
| constellatus | Nov. | Dec. | 1 | | |
| entomelas | July | Oct. | 3 | | |
| flavidus | Juły | Sept. | 2 | | |
| goodei | May | Oct. | 5 | | |
| hopkinsi | Oct.? | Dec. | 2? | | |
| levis | Oct. | SeptOct. | 0 (-1) | | |
| melanostomus | Sept. | Nov. | 2 | | |
| miniatus | June | July | 1 | | |
| ovalis | Aug. | Nov. | 3 | | |
| paucispinis | Sept. | Oct. | 1 | | |
| rosaceus | Oct. | May | 7 | | |
| rufus | July | Nov. | 4 | | |

| | Ma | ale total | length | Fen | nale total | length |
|---------------|-----|-----------|--------|-----|------------|--------|
| Species | 1st | 50% | 100% | lst | 50% | 100% |
| chlorostictus | 20 | 22 | 28 | 15 | 22 | 32 |
| constellatus | 18 | 19 | 27 | 21 | 22 | 29 |
| dalli | 7 | 9 | 14 | 9 | 9 | 10 |
| elongatus | 15 | 18 | 26 | 16 | 19 | 25 |
| entomelas | 26 | 32 | 37 | 34 | 35 | 36 |
| flavidus | 31 | 32 | 37 | 33 | 36 | 38 |
| goodei | 27 | 28 | 33 | 28 | 30 | 32 |
| hopkinsi | 13 | 13 | 16 | 14 | 14 | 15 |
| levis | 34 | 44 | 48 | 42 | 43 | 52 |
| melanostomus | 33 | 34 | 38 | 31 | 34 | 38 |
| miniatus | 32 | 35 | 37 | 31 | 37 | 47 |
| ovalis | 23 | 24 | 29 | 24 | 25 | 32 |
| paucispinis | 35 | 35 | 42 | 36 | 36 | 44 |
| rosaceus | 14 | 15 | 19 | 12 | 15 | 18 |
| rosenblatti | 23 | 30 | 32 | 16 | 28 | 34 |

length. Wyllie Echeverria (1987) also reported on maturity and length in rockfishes and also found some between-sex differences in maturation length. Unfortunately, our technique differed from hers and comparisons are inappropriate.

38

16

15

31

9

10

36

10

11

39

17

14

Thus, it appears that some species do show sexual dimorphism in length at 50% maturity. Wyllie Echeverria's results also indicated that difference was most often due to males maturing at a younger age. Using either our data or Wyllie Echeverria's, there appears to be no pattern to this phenomenon related to species habitat, behavior, or maximum size. However, some closely related species do show similar patterns (i.e., *S. goodei–S. paucispinis, S. chlorostictus–S. rosenblatti, S. saxicola–S. semicinctus*).

It is not clear why males of some species mature at an earlier length and/or age. Theories which seem appropriate to other fish families, such as high extrinsic male mortality, slow male growth rates before maturity or sperm competition and sperm storage (Warner and Harlan 1982; Stearns and Koella 1986) do not appear relevant to rockfishes.

Fecundity

rufus

saxicola

semicinctus

28

9

10

31

10

11

The relationships between egg production and body length of 16 Sebastes species are illustrated in Figure 12. Three species—S. ensifer, S. melanostomus, and S. ovalis—were not included in our analyses, as we did not have enough samples, over a representative female size range. Within all species, fecundity increased with increasing length and the relationship between egg number and body length best fit the equation $F = aL^b$. Minimum fecundities (from estimates of individual fish) ranged from 1,245 eggs in S. saxicola to

Table 13.

A between-sex comparison of length at 50% maturity in *Sebastes* taken off southern California (this study) and central/northern California (Wyllie Echeverria 1987). "Male < Female": males mature at a smaller length than females; "Male = Female": no size difference between sexes; "Male > Female": males mature at a longer length than females. Differences between studies are underlined.

| Species | This study | Wyllie Echeverria (1987 | | | |
|---------------|---------------|----------------------------|--|--|--|
| chlorostictus | Male = Female | Male = Female | | | |
| constellatus | Male < Female | Male > Female | | | |
| dalli | Male = Female | a | | | |
| elongatus | Male = Female | Male = Female | | | |
| entomelas | Male < Female | Male = Female | | | |
| flavidus | Male < Female | Male = Female | | | |
| goodei | Male < Female | Male < Female | | | |
| hopkinsi | ь | Male < Female | | | |
| levis | Male = Female | $Male = Female^{c}$ | | | |
| melanostomus | Male = Female | Male < Female | | | |
| miniatus | Male < Female | Male = Female | | | |
| ovalis | Male = Female | Male = Female | | | |
| paucispinis | Male < Female | Male < Female | | | |
| rosaceus | Male = Female | Male = Female | | | |
| rosenblatti | Male = Female | а | | | |
| rufus | Male < Female | Male = Female | | | |
| saxicola | Male = Female | Male = Female | | | |
| semicinctus | Male = Female | а | | | |

^aThis species not reported upon in Wyllie Echeverria. ^bNo immature *S. hopkinsi* males examined in our study. Based on a limited sample size (n = 41).

290,988 in S. paucispinis. Maximum numbers ranged from about 18,000 in S. dalli to about 2,680,000 in S. levis (Table 14).

We wished to ascertain whether, within the genus *Sebastes*, maximum egg production varied with maximum body length of the various species. We compared the species' maximum lengths with our estimated maximum fecundity (Fig. 13). It was apparent that a relationship does exist, again assuming the shape of a power curve.

The shape of these fecundity curves, that is how rapidly egg production increased with increasing body length, varied between species. There was no apparent correlation between the exponent b, a measure of rate increase, and such factors as species' maximum size, body shape, or habitat. There were some phylogenetic relationships (Fig. 14), though even some closely related species pairs (as proposed by Barsukov), such as S. rufus-S. hopkinsi, S. miniatus-S. levis, showed large differences in rates of increase.

We compared our egg production data for S. entomelas, S. flavidus, S. goodei, S. miniatus, S. paucispinis, and S.

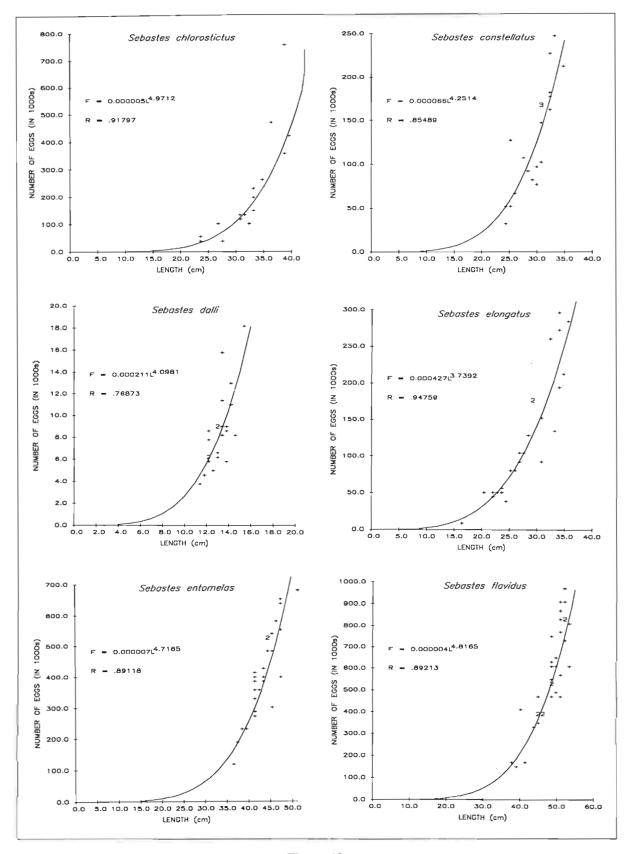


Figure 12. Fecundity patterns of 16 Sebastes species from the southern California Bight. Not included are S. ensifer, S. melanostomus, and S. ovalis with too little data available.

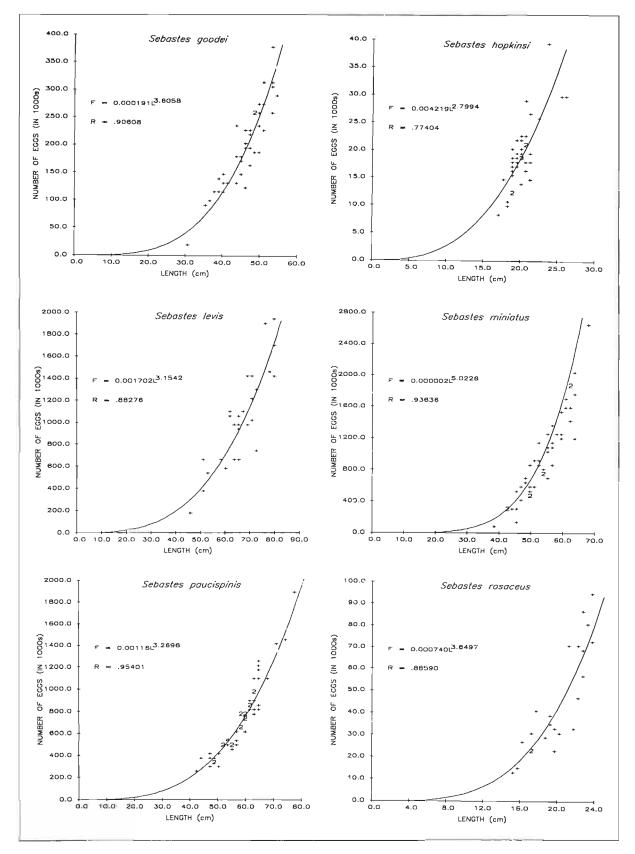


Figure 12.—Continued.

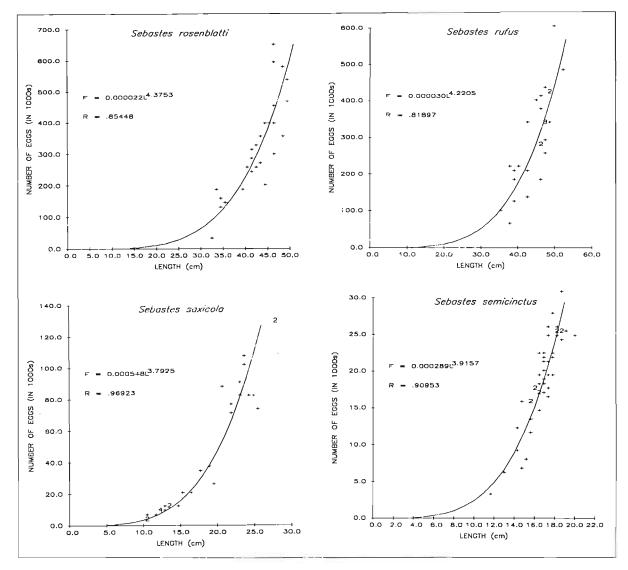


Figure 12.—Continued.

| Table 14. Maximum and minimum numbers of eggs found in 19 species of rockfish from the southern California Bight. Sebastes ensifer, S. melanostomu and S. ovalis were not included in subsequent analyses, because the range of female sizes sampled was limited. | | | | | | | | | | | ostomus, |
|---|----|--------------------|--------|--------------------|--------|--------------|----|-------------------|--------|--------------------|----------|
| Species | N | Egg nos. (min.) | Length | Egg nos. (max.) | Length | Species | N | Egg no. (min.) | Length | Egg nos. (max.) | Length |
| chlorostictus | 16 | 40,961 | 27.6 | 759,040 | 39.0 | melanostomus | 19 | 152,072 | 41.5 | 769,152 | 53.0 |
| constellatus | 21 | 32,674 | 24.0 | 227,573 | 32.6 | miniatus | 45 | 158,915 | 46.0 | 2,683,768 | 68.0 |
| dalli | 23 | 3,878 | 11.6 | 18,006 | 15.5 | ovalis | 26 | 61,217 | 33.1 | 160,320 | 39.3 |
| elongatus | 25 | 10,637 | 16.0 | 295,153 | 34.4 | paucispinis | 52 | 290,988 | 47.5 | 1,908,915 | 78.2 |
| ensifer | 19 | 17,018 | 20.0 | 38,403 | 23.0 | rosaceus | 23 | 12,601 | 15.2 | 95,267 | 23.5 |
| entomelas | 27 | 114,949 | 36.5 | 684,077 | 51.0 | rosenblatti | 26 | 30,600 | 32.5 | 655,050 | 46.7 |
| flavidus | 34 | 143,872 | 38.5 | 972,183 | 52.0 | rufus | 27 | 64,476 | 37.5 | 607,394 | 49.6 |
| goodei | 37 | 18,433 | 30.4 | 380,413 | 53.6 | saxicola | 33 | 1,245 | 9.5 | 131,382 | 28.0 |
| hopkinsi | 39 | 8,686 | 16.9 | 39,394 | 23.8 | semicinctus | 46 | 3,409 | 11.7 | 30,858 | 18.5 |
| levis | 27 | 180,840 | 45.5 | 1,925,004 | 80.0 | | | | | • | |

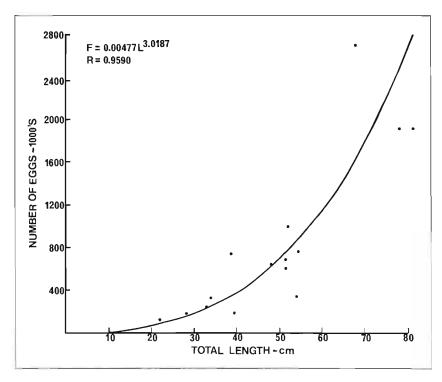


Figure 13. The relationship between maximum egg numbers produced and maximum sizes for 16 Sebastes species from the southern California Bight.

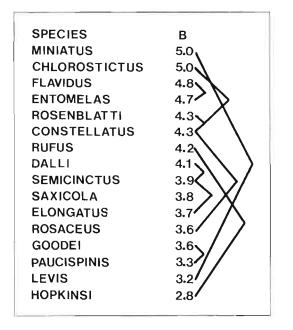


Figure 14.

The relationship between b (in the formula $F = aL^b$ where F = fecundity and L = total length) among 16 Sebastes species. Closely related species pairs, from Barsukov (1981), are linked.

saxicola with results from other studies conducted from central California to Vancouver Island (Fig. 15), first converting the fork lengths of *S. entomelas*, *S. flavidus*, and *S. goodei* reported by Gunderson et al. (1980) and Boehlert et al. (1982) to total lengths, using the conversion factors of Echeverria and Lenarz (1984).

We saw few differences between our data and other studies on *S. flavidus*, *S. miniatus*, and *S. paucispinis*. However, our data implied greater egg production per body length off southern California than off central/northern California for *S. entomelas* (Phillips 1964), *S. goodei* (Gunderson et al. 1980), and *S. saxicola* (Phillips 1964).

These differences may be the result of methodological differences between studies. However, our egg numbers were not consistently higher when compared to other studies. That is, though our *S. entomelas* produced more eggs per body length than did those reported by Phillips, such was not the case for *S. miniatus*. Thus location may also play a role. Some evidence for geographical variation comes from Gunderson et al.'s observation that *S. goodei* from the Pt. Reyes area off California were less fecund than those from around Pt. Arena, about 96 km to the north. Boehlert et al. also noted that the *S. entomelas* off Oregon produced more eggs than those found in Phillips' study off central and northern California. Our results seem to fall in between the data of Gunderson et al. and Phillips for *S. goodei* and those of Boehlert et al. and Phillips for *S. entomelas*.

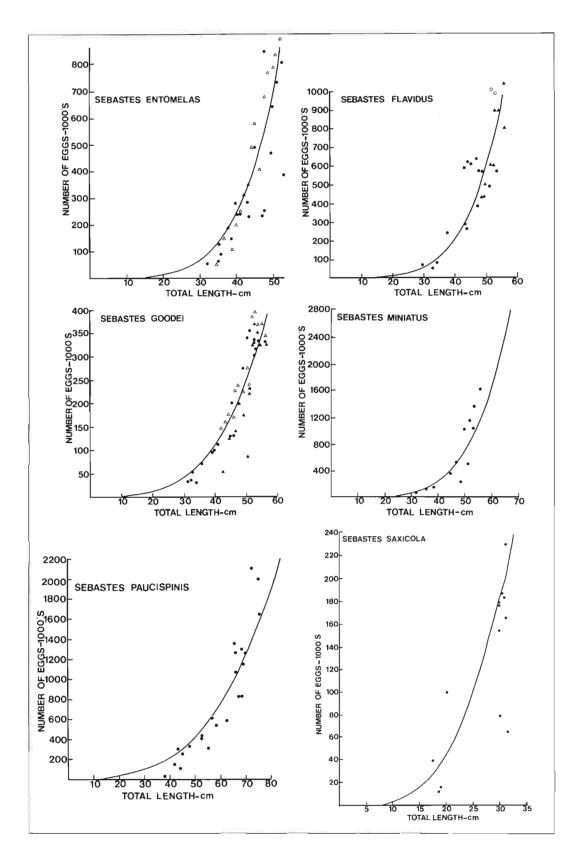


Figure 15. A comparison of the fecundity of six Sebastes species with previous fecundity data. The six Sebastes species and their respective data are 1) S. entomelas: Phillips (1964)central and northern California (•) and Boehlert et al. (1982)—Oregon (\triangle); 2) S. flavidus: Phillips (1964)central and northern California (•), Snytko and Borets (1972)-Oregon-Vancouver (O) and Gunderson et al. (1980)-central California-Oregon (▲); 3) S. goodei: Phillips (1964)-Central and northern California (•), Gunderson et al. (1980)-Pt. Reyes, northern California (**▲**) and Pt. Arena, northern California (△); 4) S. miniatus: Phillips (1964)-central and northern California (•); 5) S. paucispinis: Phillips (1964)-central and northern California (\bullet) ; and 6) S. saxicola: Phillips (1964)central and northern Cali-

fornia (•).

Summary .

Those rockfish studied in the southern California Bight may be grouped by depth preference, a shallower group (most abundant from 60-149 m) and a deeper one (common from 150-239 + m). Juveniles of most species studied were most abundant in waters shallower than preferred adult depths. Scarcity of northern species in suitable southern habitats may be due to recruitment limitations reflecting variability in larval transport or unsuitable environmental parameters (such as temperature) for larvae.

Rockfishes are generally long-lived and slow growing, the exceptions being several dwarf species, which have short life spans and which quickly reach maximum lengths. Similarly, most species are relatively old and large at first maturity. Growth rate comparisons between conspecifics from the southern California Bight and more northerly areas yield mixed results. Of six species compared, three exhibit geographic variation in growth rate, with the northern group growing faster than the southern.

Many species in the southern California Bight are likely to spawn more than once per year (a rare occurrence to the north) and have longer parturition seasons with earlier onsets than do conspecifics to the north. Multiple spawnings per season may be the result of a less intense and temporally concentrated upwelling season in southern California, yielding less prey and preventing females from maturing all eggs simultaneously.

Fecundity varied widely between species, with the largest species producing the most eggs. Summarizing all species, there was a relationship, based on the power curve, between maximum length and maximum eggs produced. Some variation in fecundity was noted between some conspecifics from southern California and central-northern California.

Acknowledgments _

We thank John Stephens for his unstinting support and for the use of the RV VanTuna. The crew of the VanTuna-Mark Kibby, John Boyer, and Rick Lange-were of great help in securing specimens. Michael Wagner, owner of Seafood Specialties, Ventura, California, allowed us many opportunities to sample catches. Jeff Cross provided numerous specimens. Bruce Leaman, Robert Warner, and Eric Schultz provided many insights into fisheries biology and fish reproduction. Al Ebeling, Bruce Leaman, and Bill Lenarz reviewed an early draft of this paper. Peter Garrahan entered the data on computer and additional computer assistance came from Bill Westphal and Andrew Brooks. We also thank Robert McAllister, Dave VenTresca, and Bob Lea for access to their unpublished rockfish paper. Field assistance was provided by Andrew Brooks, Gary Jordan, Heidi Parker, Steve Smith, Laura Taggart, Laura Madjedi, and William Westphal. We thank Sara Warschaw for typing the tables.

Citations .

Archibald, C. P., W. Shaw, and B. M. Leaman.

- **1981.** Growth and mortality estimates of rockfishes (Scorpaenidae) from B.C. coastal waters, 1977–1979. Can. Tech. Rep. Fish. Aquat. Sci. 1048, 57 p.
- Barsukov, V. Z.
 - **1981.** A brief review of the subfamily Sebastinae. J. Ichthyol. 21: 1-26.
- Beamish, R. J.

1979. New information on the longevity of Pacific ocean perch (Sebastes alutus). J. Fish. Res. Board Can. 36:1395-1400.

Bennett, J. T., G. W. Boehlert, and K. K. Turekian.

1982. Confirmation of longevity in Sebastes diploproa (Pisces: Scorpaenidae) from ²¹⁰Pb/²²⁶Ra measurements in otoliths. Mar. Biol. 71:209-215.

Beverton, R. J. H., and S. J. Holt.

1960. A review of the life span and mortality rates of fish in nature and their relation to growth and other physiological characteristics. In G. E. W. Wolstenholme and M. D. Connor (editors), Ciba Foundation Colloquia on Ageing, Vol. 5. The Lifespan of Animals, p. 142–177. Little, Brown and Co., Boston.

Boehlert, G. W., and R. F. Kappenman.

1980. Variation of growth with latitude in two species of rockfish (*Sebastes pinniger* and *S. diploproa*) from the northeast Pacific Ocean. Mar. Ecol. Prog. Ser. 3:1-10.

Boehlert, G. W., W. H. Barss, and P. B. Lamberson.

1982. Fecundity of the widow rockfish, *Sebastes entomelas*, off the coast of Oregon. Fish. Bull., U.S. 80:881-884.

- Briggs, J. C.
- 1974. Marine zoogeography. McGraw Hill Co., New York, 475 p. Brinton, E.
 - **1976.** Population biology of *Euphausia pacifica* off southern California. Fish Bull., U.S. 74:733-762.
- Burge, R. T., and A. S. Schultz.

1973. The marine environment in the vicinity of Diablo Cove with special reference to abalones and bony fishes. Calif. Dep. Fish Game, Mar. Res. Tech. Rep. 19, 433 p.

1969. Results of a six-year trawl study in an area of heavy waste discharge: Santa Monica Bay, California. Calif. Fish Game 55: 26-46.

Carlson, H. R., and L. Barr.

1977. Seasonal changes in spatial distribution and activity of two species of Pacific rockfishes, *Sebastes flavidus* and *S. ciliatus*, in Lynn Canal, southeastern Alaska. Mar. Fish. Rev. 39(3):23-24.

Carlson, H. R., and R. E. Haight.

1972. Evidence for a home site and homing of adult yellowtail rockfish, *Sebastes flavidus*. J. Fish. Res. Board Can. 29:1011-1014.

Chen, L. C.

1971. Systematics, variation, distribution, and biology of the rockfishes of the subgenus Sebastomus (Pisces, Scorpaenidae, Sebastes). Bull. Scripps Inst. Oceanogr. Univ. Calif., San Diego 18, 115 p.

Chilton, D. E., and R. J. Beamish.

1982. Age determination methods for fishes studied by the groundfish program at the Pacific Biological Station. Can. Spec. Publ. Fish. Aquatic Sci. 60, 102 p.

Cowen, R. K.

1985. Large scale pattern of recruitment by the labrid, *Semicossyphus pulcher*: causes and implications. J. Mar. Res. 43:719-742.

Cross, J. N.

1987. Demersal fishes of the upper continental slope off southern California. CalCOFI 28:155-167.

Echeverria, T., and W. H. Lenarz.

1984. Conversions between total, fork, and standard lengths in 35 species of *Sebastes* from California. Fish. Bull., U.S. 82:249–251.

Carlisle, J. G., Jr.

Eschmeyer, W. N., E. S. Herald, and H. Hammann.

- **1983.** A Field Guide to Pacific Coast Fishes of North America. Houghton Mifflin Co., Boston. 336 p.
- Feder, H. M., C. H. Turner, and C. Limbaugh.
 - 1974. Observations of fishes associated with kelpbeds in southern California. Calif. Dep. Fish Game, Fish Bull. 160, 144 p.
- Guillemot, P. J., R. J. Larson, and W. H. Lenarz.
 - **1985.** Seasonal cycles of fat and gonad volume in fish species of northern California rockfish (Scorpaenidae, *Sebastes*). Fish. Bull., U.S. 83:299-312.
- Gunderson, D. R.

1977. Population biology of Pacific ocean perch, *Sebastes alutus*, stocks in the Washington-Queen Charlotte Sound region, and their response to fishery. Fish. Bull., U.S. 75:369-404.

- Gunderson, D. R., P. Callahan, and B. Goiney.
 - **1980.** Maturation and fecundity of four species of *Sebastes*. Mar. Fish. Rev. 42(3-4):74-79.
- Hartmann, A. R.

1987. Movement of scorpionfishes (Scorpaenidae: *Sebastes* and *Scorpaena*) in the southern California Bight. Calif. Fish Game 73:68-79.

Kolpack, R. L.

1971. Oceanography of the Santa Barbara Channel. In R. L. Kolpack (editor), Biological and Oceanographical Survey of the Santa Barbara Channel Oil Spill 1969–1970. II. Physical, Chemical and Geological Studies, p. 90–180. Allan Hancock Found., Univ. S. Calif., Los Angeles.

Lenarz, W. H.

1980. Shortbelly rockfish, *Sebastes jordani*: a large, unfished resource in waters off California. Mar. Fish. Rev. 42(3-4):34-40.

Lenarz, W. H.

Limbaugh, C.

Lissner, A. L., and J. H. Dorsey.

1986. Deep-water biological assemblages of a hard-bottom bank-ridge complex of the southern California continental borderland. Bull. S. Calif. Acad. Sci. 85:87-101.

Love, M. S.

- 1980. Isolation of olive rockfish, *Sebastes serranoides*, populations off southern California. Fish. Bull., U.S. 77:975-983.
- **1981.** Evidence of movements of some deepwater rockfishes (Scorpaenidae: genus *Sebastes*) off southern California. Calif. Fish Game 67:246-249.

Love, M. S., and A. W. Ebeling.

1978. Food and habitat of three switch-feeding fishes in the kelp forests off Santa Barbara, California. Fish. Bull., U.S. 76:257-271.

Love, M. S. and R. Larson.

1978. Geographic variation in the occurrence of tympanic spines and possible genetic differentiation in the kelp rockfish (*Sebastes atrovirens*). Copeia 1978:53–59.

Love, M. S. and W. Westphal.

- 1981. Growth, reproduction, and food habits of olive rockfish, Sebastes serranoides, off central California. Fish. Bull., U.S. 79:533-545.
- Love, M. S., W. Westphal, and R. A. Collins.

1985. Distributional patterns of fishes captured aboard commercial passenger fishing vessels along the northern Channel Islands, California. Fish. Bull., U.S. 83:243-251.

Love, M. S., B. Axell, P. Morris, R. Collins, and A. Brooks.

1987. Life history and fishery of the California scorpionfish, *Scorpaena guttata*, within the southern California Bight. Fish. Bull., U.S. 85:99-116.

MacGregor, J. S.

- 1970. Fecundity, multiple spawning, and description of gonads in Sebastodes. U.S. Fish Wildl., Spec. Sci. Rep. Fish. 596, 12 p.
 1983. Identification of Pacific rockfish (Sebastes) species by isoelec
 - tric focusing. J. Assoc. Off. Anal. Chem. 66:974-980.

Matsubara, K.

1943. Studies on the scorpaenid fishes of Japan. Trans. Sijenkagaku Kenkyusyo, 486 p.

Mearns, A. J., M. J. Allen, M. D. Moore, and M. J. Sherwood.

1980. Distribution, abundance, and recruitment of soft-bottom rockfishes (Scorpaenidae: *Sebastes*) on the southern California mainland shelf. Calif. Coop. Oceanic Fish. Invest. Rep. 21: 180-190.

Miller, D. J., and R. N. Lea.

1972. Guide to the coastal marine fishes of California. Calif. Dep. Fish Game, Fish Bull. 157, 235 p.

Moser, H. G.

- **1967a.** Reproduction and development of *Sebastodes paucispinis* and comparison with other rockfishes of southern California. Copeia 1967:773–797.
- **1967b.** Seasonal histological changes in gonads of *Sebastodes paucispinis* Ayres, an ovoviviparous teleost (Family Scorpaenidae). J. Morph. 123:329-353.

Moulton, L.

- 1975. Life history observations of the Puget Sound rockfish, *Sebastes emphaeus* (Starks 1911). J. Fish. Res. Board Can. 31:1438-1442.
- 1977. An ecological analysis of fishes inhabiting the rocky nearshore regions of northern Puget Sound, Washington. Ph.D. Thesis, Univ. Wash., Seattle, 181 p.

Nagtegaal, D. A.

- 1983. Identification and description of assemblages of some commercially important rockfishes (*Sebastes* spp.) off British Columbia. Can. Dep. Fish. Oceans, Can. Tech. Rep. Fish. Aquat. Sci. 1183, 82 p.
- Nelson, B., and T. J. Quinn.
 - 1987. Population parameters for rougheye rockfish (*Sebastes aleutianus*). Proc. Int. Rockfish Symp., Oct. 1986, Anchorage, AK, p. 209-228.
- Neushul, M., W. D. Clarke, and D. W. Brown.
 - **1967.** Subtidal plant and animal communities of the southern California Islands. *In* R. N. Philbrick (editor), Proc. of the Symposium on the Biology of the California Islands, p. 37-55. Santa Barbara Botanic Gardens, Santa Barbara.

O'Connell, V. M. and F. C. Funk.

- **1986.** Age and growth of yelloweye rockfish (*Sebastes ruberrimus*) landed in southeastern Alaska. Proc. Int. Rockfish Symp., Oct. 1986, Anchorage, Alaska, p. 171-185.
- Phillips, J. B.

1957. A review of the rockfishes of California. Calif. Dep. Fish Game, Fish Bull. 104, 80 p.

- 1964. Life history studies in ten species of rockfishes (genus Sebastodes). Calif. Dep. Fish Game, Fish Bull. 126, 70 p.
- Reid, J. L., Jr., G. I. Roden, and J. G. Wyllie. 1958. Studies on the California Current system. Calif. Coop. Oceanic Fish. Invest. Rep. 5:27-56.
- Robins, C. R., R. M. Dailey, C. E. Bond, J. R. Brooker, E. A. Lachner, R. N. Lea, and W. B. Scott.
 - 1980. A list of Common and Scientific Names from the United States and Canada. 4th ed. Am. Fish. Soc., Spec. Publ. 12, 174 p.
- Rosenthal, R. J., L. Haldorson, L. J. Field, V. Moran-O'Connell, M. G. Lariviere, J. Underwood, and M. C. Murphy.

1982. Inshore and shallow offshore bottomfish resources in the southeastern Gulf of Alaska. Alaska Fish Game, 166 p.

Seapy, R. R., and M. M. Littler.

1980. Biogeography of rocky intertidal macroinvertebrates of the southern California Islands. In D. M. Power (editor), The Califor-

^{1987.} Ageing and growth of widow rockfish. *In* W. H. Lenarz and D. R. Gunderson (editors), Widow Rockfish, p. 31-35. U.S. Dep. Commer., NOAA Tech. Rep. NMFS 48, 57 p.

^{1955.} Fish life in the kelp beds and the effects of kelp harvesting. Univ. Calif. Inst. Mar. Res. Rep. 55-9, 158 p.

nia Islands: Proc. Multidisciplinary Symp., p. 307-324. Santa Barbara Museum Natural History, 768 p.

Six, L. D., and H. F. Horton.

- 1977. Analysis of age determination methods for yellowtail rockfish, canary rockfish, and black rockfish off Oregon. Fish. Bull., U.S. 75:405-414.
- Snytko, V. A., and L. A. Borets.
 - **1972.** Some data on fecundity of ocean perch in the Vancouver-Oregon region. [Transl. ser. 2502.] Fish. Res. Board Can.
- Sokal, R. R., and F. J. Rohlf.

1969. Biometry. W. H. Freeman, San Francisco, 776 p.

Stearns, S. C., and J. C. Koella.

1986. The evolution of phenotypic plasticity in life-history traits: predictions of reaction norms for age and size at maturity. Evolution 40:893-913.

Stephens, J. S., Jr., P. A. Morris, K. Zerba, and M. Love.

1984. Factors affecting fish diversity on a temperate reef: the fish assemblages of Palos Verdes Point, 1974-81. Env. Biol. Fish 11:259-275.

Tomlinson, P. K., and N. J. Abramson.

1961. Fitting a von Bertalanffy growth curve by least squares. Calif. Fish Game, Fish Bull. 116, 69 p.

Turner, C. H., E. E. Ebert, and R. R. Given.

1969. Man-made reef ecology. Calif. Dep. Fish Game, Fish Bull. 146.

Warner, R. R., and R. K. Harlan.

- **1982.** Sperm competition and sperm storage as determinants of sexual dimorphism in the dwarf surfperch, *Micrometrus minimus*. Evolution 36:44-55.
- Westrheim, S. J.
 - 1975. Reproduction, maturation, and identification of larvae of some *Sebastes* (Scorpaenidae) species in the northeast Pacific Ocean. J. Fish. Res. Board Can. 32:2399-2411.

Westrheim, S. J., and W. R. Harling.

1975. Age-length relationship for 26 scorpaenids in the northeast Pacific Ocean. Fish. Mar. Serv., Res. Dev. Dir. Tech. Rep. 565, 12 p.

Wilkins, M. E.

1980. Size composition, age composition, and growth of chilipepper, *Sebastes paucispinis*, from the 1977 rockfish survey. Mar. Fish. Rev. 42(3-4):48-53.

Wyllie Echeverria, T.

1987. Thirty-four species of California rockfishes: maturity and seasonality of reproduction. Fish. Bull., U.S. 85:229-240.