
# Marine Flora and Fauna of the Eastern United States Mollusca: Cephalopoda

Michael Vecchione, Clyde F.E. Roper, and Michael J. Sweeney



#### NOAA TECHNICAL REPORT NMFS .

The major responsibilities of the National Marine Fisheries Service (NMFS) are to monitor and assess the abundance and geographic distribution of fishery resources, to understand and predict fluctuations in the quantity and distribution of these resources, and to establish levels for their optimum use. NMFS is also charged with the development and implementation of policies for managing national fishing grounds, development and enforcement of domestic fisheries regulations, surveillance of foreign fishing off United States coastal waters, and the development and enforcement of international fishery agreements and policies. NMFS also assists the fishing industry through marketing service and economic analysis programs, and mortgage insurance and vessel construction subsidies. It collects, analyzes, and publishes statistics on various phases of the industry.

The NOAA Technical Report NMFS series was established in 1983 to replace two subcategories of the Technical Reports series: "Special Scientific Report—Fisheries" and "Circular." The series contains the following types of reports: Scientific investigations that document long-term continuing programs of NMFS; intensive scientific reports on studies of restricted scope; papers on applied fishery problems; technical reports of general interest intended to aid conservation and management; reports that review in considerable detail and at a high technical level certain broad areas of research; and technical papers originating in economics studies and from management investigations. Since this is a formal series, all submitted papers receive peer review and those accepted receive professional editing before publication.

Copies of NOAA Technical Reports NMFS are available free in limited numbers to governmental agencies, both Federal and State. They are also available in exchange for other scientific and technical publications in the marine sciences. Individual copies may be obtained from: U.S. Department of Commerce, National Technical Information Service, 5285 Port Royal Road, Springfield, VA 22161. Although the contents have not been copyrighted and may be reprinted entirely, reference to source is appreciated.

34. Additions to a revision of the shark genus *Carcharhinus*: Synonymy of *Aprionodon* and *Hypoprion*, and description of a new species of *Carcharhinus* (Carcharhinidae), by J. A. F. Garrick. November 1985, 26 p.

35. Synoptic review of the literature on the Southern oyster drill *Thais haemastoma floridana*, by Philip A. Butler. November 1985, 9 p.

36. An egg production method for estimating spawning biomass of pelagic fish: Application to the northern anchovy, *Engraulis mordax*, by Reuben Lasker (editor). December 1985, 99 p.

37. A histopathologic evaluation of gross lesions excised from commercially important North Atlantic marine fishes, by Robert A. Murchelano, Linda Despres-Patanjo, and John Ziskowski. March 1986, 14 p.

38. Fishery atlas of the northwestern Hawaiian Islands, by Richard N. Uchida and James H. Uchiyama (editors). September 1986, 142 p.

39. Survey of fish protective facilities at water withdrawal sites on the Snake and Columbia Rivers, by George A. Swan, Tommy G. Withrow, and Donn L. Park. April 1986, 34 p.

40. Potential impact of ocean thermal energy conversion (OTEC) on fisheries, by Edward P. Myers, Donald E. Hoss, Walter M. Matsumoto, David S. Peters, Michael P. Seki, Richard N. Uchida, John D. Ditmars, and Robert A. Paddock. June 1986, 33 p.

41. A stationary visual census technique for quantitatively assessing community structure of coral reef fishes, by James A. Bohnsack and Scott P. Bannerot. July 1986, 15 p.

42. Effects of temperature on the biology of the northern shrimp, *Pandalus borealis*, in the Gulf of Maine, by Spencer Apollonio, David K. Stevenson, and Earl E. Dunton, Jr. September 1986, 22 p.

43. Environment and resources of seamounts in the North Pacific, by Richard N. Uchida, Sigeiti Hayasi, and George W. Boehlert (editors). September 1986, 105 p.

44. Synopsis of biological data on the porgies, *Calamus arctifrons* and *C. proridens* (Pisces: Sparidae), by George H. Darcy. September 1986, 19 p.

45. Meristic variation in *Sebastes* (Scorpaenidae), with an analysis of character association and bilateral pattern and their significance in species separation, by Lochai Chen. September 1986, 17 p.

46. Distribution and relative abundance of pelagic nonsalmonid nekton off Oregon and Washington 1979-84, by Richard D. Brodeur and William G. Pearcy. December 1986, 85 p.

47. Reproduction, maturation, and seed production of cultured species: Proceedings of the twelfth U.S.-Japan meeting on aquaculture, Baton Rouge, Louisiana, October 25-29, 1983, by Carl J. Sindermann (editor). February 1987, 73 p.

48. Widow rockfish: Proceedings of a workshop, Tiburon, California, December 11-12, 1980, by William H. Lenarz and Donald R. Gunderson (editors). January 1987, 57 p.

49. Reproduction, movements, and population dynamics of the southern kingfish, *Menticirrhus americanus*, in the northwestern Gulf of Mexico, by Stephen M. Harding and Mark E. Chittenden, Jr. March 1987, 21 p. 50. Preparation of acetate peels of valves from the ocean quahog, *Arctica islandica*, for age determinations, by John W. Ropes. March 1987, 5 p.

51. Status, biology, and ecology of fur seals. Proceedings of an international workshop, Cambridge, England, 23-27 April 1984, by John P. Croxall and Roger L. Gentry (editors). June 1987, 212 p.

52. Limited access alternatives for the Pacific groundfish fishery, by Daniel D. Huppert (editor). May 1987, 45 p.

53. Ecology of east Florida sea turtles: Proceedings of the Cape Canaveral, Florida, sea turtle workshop, Miami, Florida, February 26-27, 1985, by Wayne N. Witzell (convener and editor). May 1987, 80 p.

54. Proximate and fatty acid composition of 40 southeastern U.S. finfish species, by Janet A. Gooch, Malcolm B. Hale, Thomas Brown, Jr., James C. Bonnet, Cheryl G. Brand, and Lloyd W. Reiger. June 1987, 23 p.

55. Proximate composition, energy, fatty acid, sodium, and cholesterol content of finfish, shellfish, and their products, by Judith Krzynowek and Jenny Murphy. July 1987, 53 p.

56. Some aspects of the ecology of the leatherback turtle *Dermochelys coriacea* at Laguna Jolova, Costa Rica, by Harold F. Hirth and Larry H. Ogren. July 1987, 14 p.

57. Food habits and dietary variability of pelagic nekton off Oregon and Washington, 1979-1984, by Richard D. Brodeur, Harriet V. Lorz, and William G. Pearcy. July 1987, 32 p.

58. Stock assessment of the Gulf of Menhaden, *Brevoortia patronus*, fishery, by Douglas S. Vaughan. September 1987, 18 p.

59. Atlantic Menhaden, *Brevoortia tyrannus*, purse seine fishery, 1972-84, with a brief discussion of age and size composition of the landings, by Joseph W. Smith, William R. Nicholson, Douglas S. Vaughan, Donnie L. Dudley, and Ethel A. Hall. September 1987, 23 p.

60. Gulf Menhaden, *Brevoortia patronus*, purse seine fishery, 1974-85, with a brief discussion of age and size composition of the landings, by Joseph W. Smith, Eldon J. Levi, Douglas S. Vaughan, and Ethen A. Hall. December 1987, 8 p.

61. Manual for starch gel electrophoresis: A method for the detection of genetic variation, by Paul B. Aebersold, Gary A. Winans, David J. Teel, George B. Milner, and Fred M. Utter. December 1987, 19 p.

62. Fishery publication index, 1980-85; Technical memoradum index, 1972-85, by Cynthia S. Martin, Shelley E. Arenas, Jacki A. Guffey, and Joni M. Packard. December 1987, 149 p.

63. Stock assessment of the Atlantic Menhaden, *Brevoortia tyrannus*, fishery, by Douglas S. Vaughan and Joseph W. Smith. January 1988, 18 p.

64. Illustrated key to penaeoid shrimps of commerce in the Americas, by Isabel Perez Farfante. April 1988, 32 p.

65. History of whaling in and near North Carolina, by Randall R. Reeves and Edward Mitchell. March 1988, 28 p.

66. Atlas and zoogeography of common fishes in the Bering Sea and Northeastern Pacific, by M. James Allen and Gary B. Smith. April 1988, 151 p.

NOAA Technical Report NMFS 73

# Marine Flora and Fauna of the Eastern United States Mollusca: Cephalopoda

Michael Vecchione Clyde F.E. Roper Michael J. Sweeney

February 1989

U.S. DEPARTMENT OF COMMERCE Robert Mosbacher, Secretary National Oceanic and Atmospheric Administration William E. Evans, Under Secretary for Oceans and Atmosphere National Marine Fisheries Service James Brennan, Assistant Administrator for Fisheries

#### Foreword

This NOAA Technical Report NMFS is part of the subseries "Marine Flora and Fauna of the Eastern United States" (formerly "Marine Flora and Fauna of the Northeastern United States"), which consists of original, illustrated, modern manuals on the identification, classification, and general biology of the estuarine and coastal marine plants and animals of the eastern United States. The manuals are published at irregular intervals on as many taxa of the region as there are specialists available to collaborate in their preparation. These manuals are intended for use by students, biologists, biological oceanographers, informed laymen, and others wishing to identify coastal organisms for this region. They can often serve as guides to additional information about species or groups.

The manuals are an outgrowth of the widely used "Keys to Marine Invertebrates of the Woods Hole Region," edited by R.I. Smith, and produced in 1964 under the auspices of the Systematics Ecology Program, Marine Biological Laboratory, Woods Hole, Massachusetts. Geographic coverage of the "Marine Flora and Fauna of the Eastern United States" is planned to include organisms from the headwaters of estuaries seaward to approximately the 200-m depth on the continental shelf from Maine to Florida, but can vary somewhat with each major taxon and the interests of collaborators. Whenever possible, representative specimens dealt with in the manuals are deposited in the reference collections of major museums.

The "Marine Flora and Fauna of the Eastern United States" is being prepared in collaboration with systematic specialists in the United States and abroad. Each manual is based primarily on recent and ongoing revisionary systematic research and a fresh examination of the plants and animals. Each manual, treating a separate major taxon, includes an introduction, illustrated glossary, uniform originally illustrated keys, annotated checklist (with information, when available, on distribution, habitat, life history, and related biology), references to the major literature of the group, and a systematic index.

Manuals are available from the National Technical Information Service, United States Department of Commerce, 5285 Port Royal Road, Springfield, VA 22161, either as a paper copy or microfiche, for a charge. Manuals are not copyrighted, and so can be photocopied from the NOAA Technical Report NMFS Circulars and Reports available in most major libraries and listed on p. 23 of this manual.

> The National Marine Fisherics Service (NMFS) does not approve, recommend or endorse any proprietary product or proprietary material mentioned in this publication. No reference shall be made to NMFS, or to this publication furnished by NMFS, in any advertising or sales promotion which would indicate or imply that NMFS approves, recommends or endorses any proprietary product or proprietary material mentioned herein, or which has as its purpose an intent to cause directly or indirectly the advertised product to be used or purchased because of this NMFS publication.

# Contents \_\_\_\_\_

Introduction 1

Glossary 2

Key to neritic cephalopods of the northeastern United States 7

Annotated systematic list 16

Some recently published comprehensive works on cephalopods 20

Citations 20

Systematic index 21

Acknowledgments 21

Coordinating Editor's comments 22

List of published manuals in the Marine Flora and Fauna series 23

# Marine Flora and Fauna of the Eastern United States Mollusca: Cephalopoda

#### MICHAEL VECCHIONE

National Marine Fisheries Service, NOAA Systematics Laboratory National Museum of Natural History Washington, DC 20560

#### CLYDE F.E. ROPER MICHAEL J. SWEENEY

Department of Invertebrate Zoology—Mollusks National Museum of Natural History Smithsonian Institution Washington, DC 20560

#### Abstract

The cephalopods found in neritic waters of the northeastern United States include myopsid and oegopsid squids, sepiolid squids, and octopods. A key with diagnostic illustrations is provided to aid in identification of the eleven species common in the neritic waters between Cape Hatteras and Nova Scotia; included also is information on two oceanic species that occur over the continental shelf in this area and that can be confused with similar-looking neritic species. Other sections comprise a glossary of taxonomic characters used for identification of these species, an annotated systematic checklist, and checklists of the 89 other oceanic species and 18 Carolinian and subtropical neritic species that might occur occasionally off the northeastern United States. 'A pile of fresh squid lay on the deck, and the larger cod thinks very well of a little shiny piece of squid tentacle at the tip of a clam-baited hook. Next day they caught many fish, and met the ''Carrie Pittman,'' to whom they shouted their luck, and she wanted to trade—seven cod for one fair-sized squid; but Disko would not agree at the price, and the ''Carrie'' dropped sullenly to leeward and anchored half a mile away, in hope of striking on to some for herself.'

> Rudyard Kipling Captains Courageous

### Introduction \_

Cephalopods are very important, both to the marine ecosystem and to humans. They can be abundant predators that are large, active, and voracious; conversely, they are important as prey for many marine mammals, birds, and fishes, including economically important species. Substantial squid fisheries have existed in North America almost exclusively to provide bait for other fisheries. Cephalopods also are important as food for people in many parts of the world. Furthermore, they are important in biomedical research; much of what is known about neurophysiology results from experiments with the giant axon of squids, a contributing factor in the founding of the Marine Biological Laboratory at Woods Hole, Massachussetts.

The classification of recent taxa of the molluscan Class Cephalopoda (see Voss 1977) includes the squids (Order Teuthoidea), the octopods (Order Octopoda), and the cuttlefishes and sepiolid or bobtailed squids (Order Sepioidea), as well as the bizarre vampire squid in the monotypic Order Vampyromorpha and the chambered nautilus in the separate subclass Nautiloidea. Teuthoid squids are further distinguished based on whether their eyes are covered by a transparent cornea (Suborder Myopsida) or are exposed (Suborder Oegopsida). The fauna of the northeastern United States lacks nautiloids and true cuttlefishes but does include myopsid and oegopsid squids, octopods, and sepiolid squids; the vampyromorph Vampyroteuthis infernalis occurs in this geographic area but is limited to the deep waters of the bathypelagic realm.

Although the cephalopods of the northeastern United States have not been reviewed since the works of Verrill (1880, 1881), considerable collecting has been done in this region. Many species of cephalopods have been collected off the northeastern United States and can be divided into two ecological groups:

 Species of the neritic zone with life histories restricted to obligate relationships with the comparatively shallow waters of the continental shelf (some of these species can also be found on the continental slope); and

 oceanic species found primarily in open oceanic waters away from the shelf and slope (some of these species can also be found in shelf and slope waters).

We discuss here the cephalopod species commonly found in neritic waters of the northeastern United States. This work is based largely upon extensive collections of cephalopods deposited throughout the last century in the National Museum of Natural History (NMNH). These collections are a result of efforts by fishermen, individual researchers, institutional research programs, and government agencies. The old U.S. Commission of Fish and Fisheries and its descendents, the Bureau of Commercial Fisheries and, finally, the National Marine Fisheries Service (NMFS) have conducted comprehensive trawling along the northeastern United States for groundfish surveys, and cephalopods from these surveys have been deposited at the National Museum. The area of coverage for this paper extends from Cape Hatteras to Nova Scotia. The scope of this presentation does not include the many oceanic species of squids and octopods normally found in deep waters beyond the continental slope, although any of these species could move inshore to the slope or shelf under conditions such as impingement of a Gulf-Stream eddy onto the shelf. Examination of the NMNH collections demonstrates, however, that a few oceanic species are sufficiently common in neritic waters and similar enough to neritic species to cause confusion. Therefore, two of these oceanic species are included in the key, but this is not intended to be a comprehensive guide to all oceanic species that can be transported into neritic waters by Gulf-Stream eddies or other mechanisms. Cephalopod morphology changes substantially during growth. Some species hatch as planktonic "paralarvae" (Young and Harman 1988), and the greatest morphological changes occur during the transition between the paralarval and juvenile phases of the life cycle. Paralarval morphology and ecology have not been determined for many species (Okutani 1987, Vecchione 1987). Thus, the key is designed for identification of adults and advanced juveniles but does not apply to paralarvae and early juveniles.

#### Glossary

This glossary is derived from a more complete illustrated listing of taxonomic characters presented by Roper et al. (1984). Interested readers also should consult Roper and Voss (1983).

- **Anal flaps** Pair of fleshy palps that arise at the sides of the anus in teuthoid and sepioid squids (Fig. 1).
- Anterior Toward the head end or toward the arm tips.
- **Carpal knobs** Small rounded protuberances on the carpus of the tentacular club to which carpal suckers from the opposite club adhere during the locking-together of the clubs.
- **Carpus** Proximal zone of the tentacular club which often has small suckers and/or knobs (Fig. 2).
- **Cartilaginous tubercles** Semi-rigid to rigid structures in the skin of certain squids; can be overlapping and scale-like, or simple to multifaceted knobs or papillae.
- **Cirri** Fleshy erectile protuberances of the skin, usually elongate and finger-like (Fig. 3).
- **Corneal membrane** Thin, transparent skin that covers the eyes of myopsid and sepioid squids and octopods (Fig. 2).
- **Dactylus** Distal, terminal zone of the tentacular club, often characterized by comparatively small suckers (Fig. 2).
- **Dorsal** Uppermost surface, opposite the ventral surface where the funnel is located.
- **Fin angle** Angle between the longitudinal axis of the mantle and the posterior border of one fin (Fig. 4).
- **Fins** Pair of muscular flaps that arise along the dorsolateral surface of the mantle, usually in its posterior half (Fig. 2).
- **Foveola** Transverse membranous fold of skin that forms a pocket in the funnel groove of some oegopsid squids (Fig. 5).
- **Funnel** Ventral tube through which water is expelled from the mantle cavity (Fig. 2).
- Funnel organ Glandular structures on the internal dorsal and ventral surfaces of the funnel (Fig. 6).
- **Gladius** Feather- or rod-shaped chitinous supporting structure in the dorsal mantle of squids (Fig. 7).
- **Hectocotylus** One or more arms in males of some cephalopod species, modified for transferring spermatophores to the female; modifications can involve the suckers, sucker stalks, protective membranes, and/or trabeculae (Fig. 8).
- Hooks Chitinous claw-like structures derived from the suckers on the arms and/or tentacles of some oegopsid squids (Fig. 2).

- Light organ Simple or complex structure that produces bioluminescence (also termed photophore).
- Ligula Spatulate, or spoon-shaped, terminal structure of the hectocotylus of octopods (Fig. 9).
- Mantle Tubular or sac-like muscular body of cephalopods (Fig. 2).
- Mantle length Standard measure of size, is abbreviated ML (Fig. 10).
- **Posterior** Toward the closed end of the mantle, away from the head and arms.
- **Rachis** Thickened central axis that usually extends the entire length of the gladius. The free rachis is the portion that does not support vanes (Fig. 7).
- Side pockets Structures formed by small membranous folds of integument lateral to the foveola in the funnel groove of some oegopsids (Fig. 5).
- Suckers Muscular suction-cups on the arms and tentacles and occasionally on the the membrane around the mouth. Suckers of squids are mounted on thin muscular stalks and include chitinous rings with teeth (Fig. 11).
- **Tentacles** Elongate pair of appendages located between the ventral and ventrolateral arms (Arms III and IV) of squids and cuttlefishes (Fig. 2); with a proximal stalk usually devoid of suckers or hooks, and with a distal club armed with suckers and occasionally hooks.
- **Tentacular club** Terminal, usually expanded, portion of tentacle, armed with suckers or, in some groups, with suckers and/or hooks (Fig. 11).
- **Trabeculae** Muscular rods that support the protective membranes on the arms and tentacular clubs; occasionally the membranes are reduced and trabeculae are elongated so they project beyond the edge of the membrane as papillae (Fig. 8).
- Vane Thin lateral expansion of the gladius that arises from the rachis (Fig. 7).
- Ventral Lower surface of the animal; side on which the funnel is located.
- Water pores Small orifices in the integument at the bases of some arms on some pelagic octopods (Fig. 12).
- **Web** Membrane that extends between the arms of many octopods and sepiolid squids (Fig. 13).

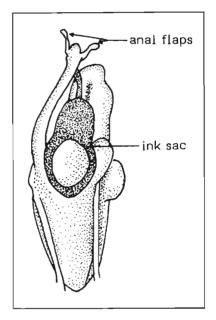


Figure 1 Ventral aspect of a squid visceral mass (schematic).

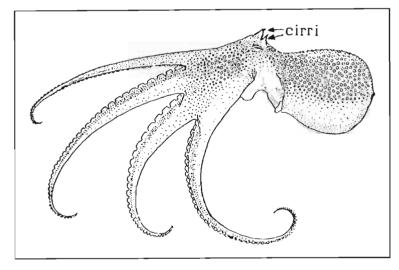
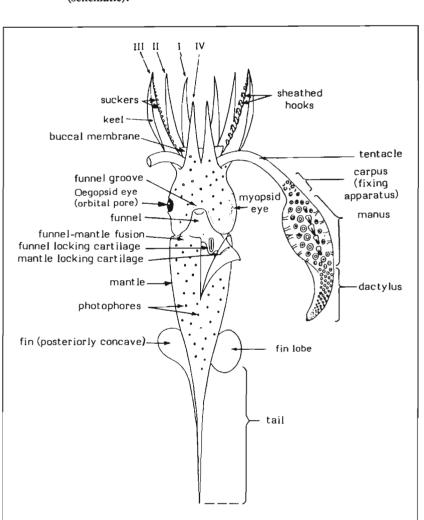


Figure 3 Lateral aspect of an octopod.



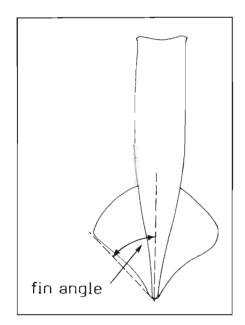


Figure 4 Measurement of fin angle.

Figure 2 Composite diagram illustrating basic squid features, ventral aspect.

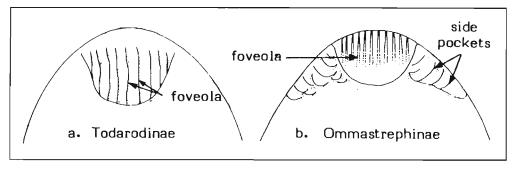


Figure 5 Funnel grooves of some Ommastrephidae.

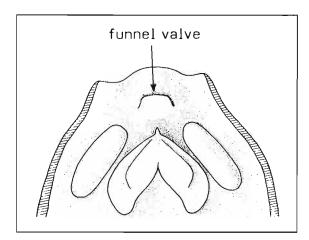


Figure 6 Interior of funnel, opened to show funnel organ.

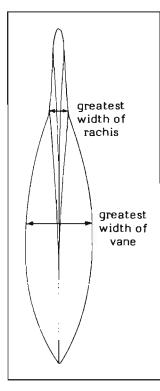


Figure 7 Gladius, showing measurement of rachis and vane.

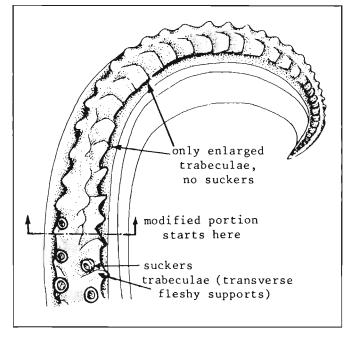


Figure 8 Hectocotylized arm of a squid.

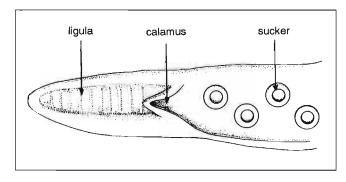


Figure 9 Hectocotylized arm of an octopod.

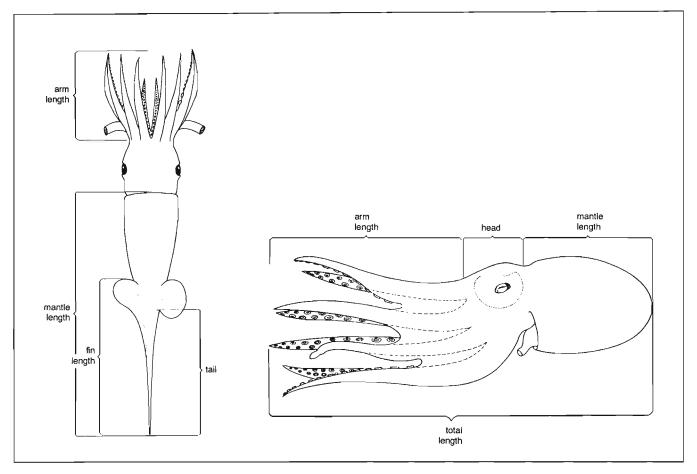


Figure 10 Some standard measurements on cephalopods. Squid (left); octopod (right).

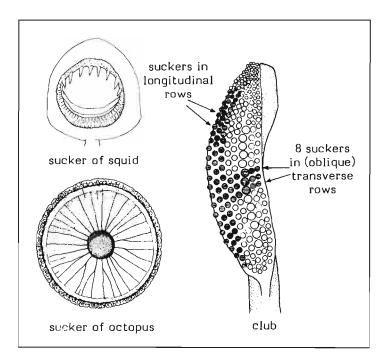


Figure 11 Suckers and configuration of suckers (schematic) on tentacular club.

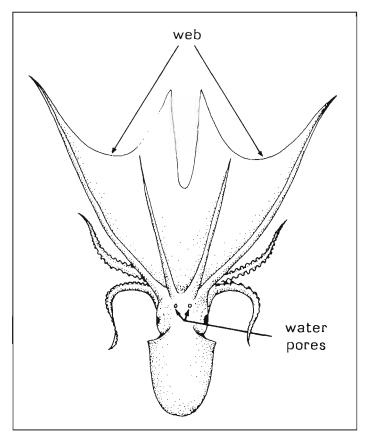


Figure 12 The pelagic octopod *Tremoctopus*.

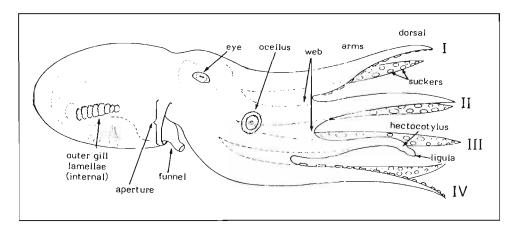
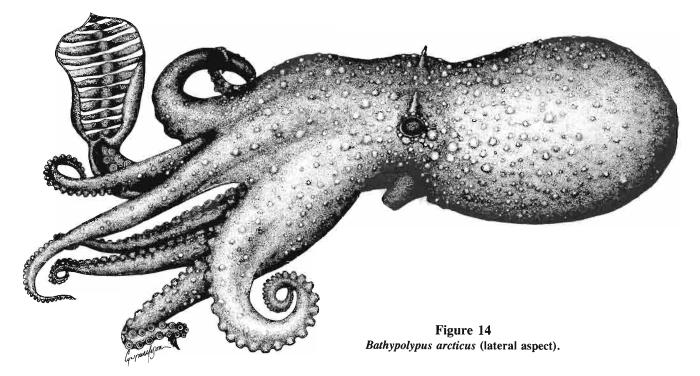


Figure 13 Schematic lateral aspect of octopod features.

## Key to neritic cephalopods of the northeastern United States \_

- 1 Suckers with narrow stalks and with chitinous rings that might be modified into hooks; usually ten circumoral appendages comprised of eight arms and two tentacles (tentacles, however, can be lost during development)—squids and sepioids .....4



3(2) Ink sac present; arms moderately long; suckers large; cirri above eyes small or absent; ligula of hectocotylized right arm III of males very small ...... Octopus vulgaris (Fig. 15)

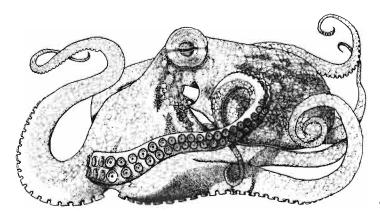


Figure 15 Octopus vulgaris (lateral aspect).

4(1) Any of the following characters present: suckers modified into hooks; numerous conspicuous light organs on surface of mantle, head, arms, or tentacles; tissues gelatinous; mantle surface with cartilaginous tubercles ......oceanic squids

4(1)	None of the characters listed above	. 5
5(4)	Fins extend to posterior tip of mantle, joined or nearly joined posteriorly	.9
5(4)	Fins do not extend to posterior tip of mantle, broadly separate posteriorly	. 6

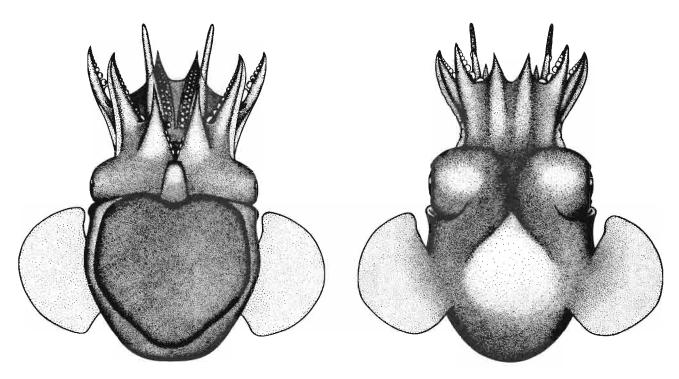


Figure 16 Stoloteuthis leucoptera. Ventral aspect (left); dorsal aspect (right).

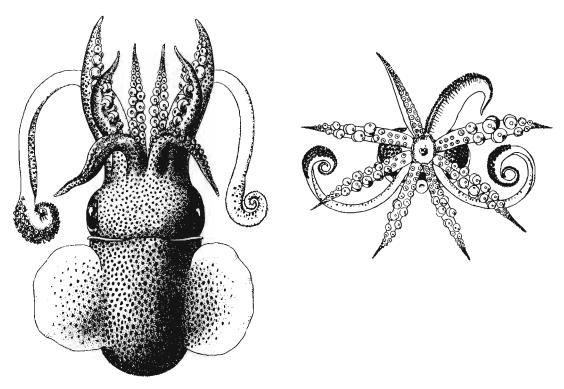


Figure 17 Semirossia tenera. Dorsal aspect (left); oral aspect of male (right).

7(6)	No light organs on ink sac
8(7)	Dorsal pad of funnel organ short, without posterior extensions; anal flaps large, with expanded blades (Fig.18 left)

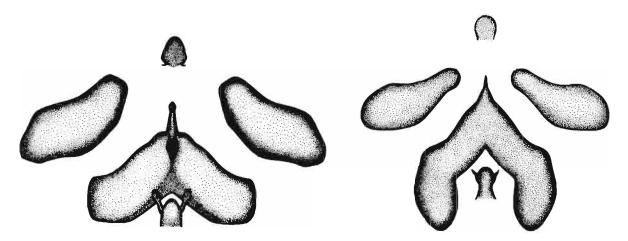
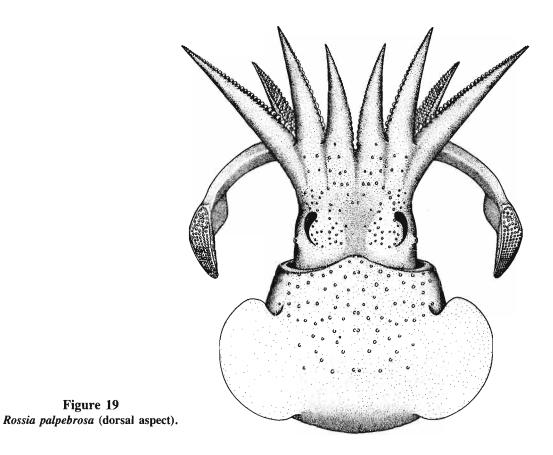


Figure 18 Anal palps, funnel organs, and funnel valves. Rossia palpebrosa (left); Rossia megaptera (right).



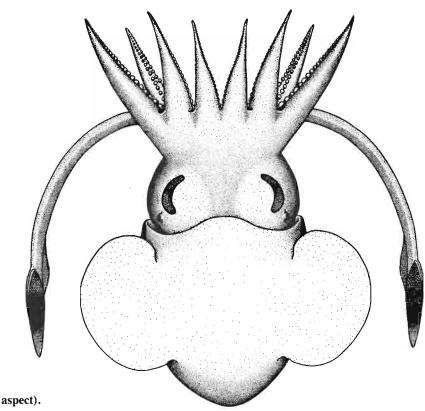


Figure 20 Rossia megaptera (dorsal aspect).

9(5)	Eye covered by a cornea
9(5)	Eye without a cornea
10(9)	Fins in adults wider than long

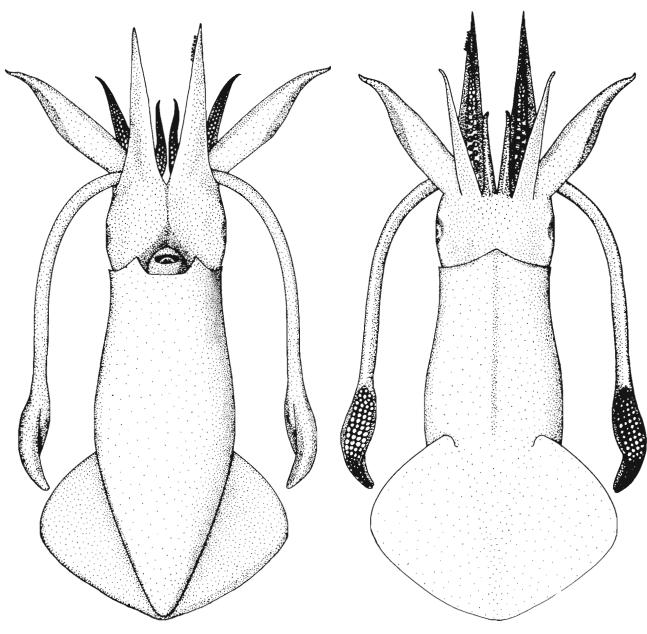
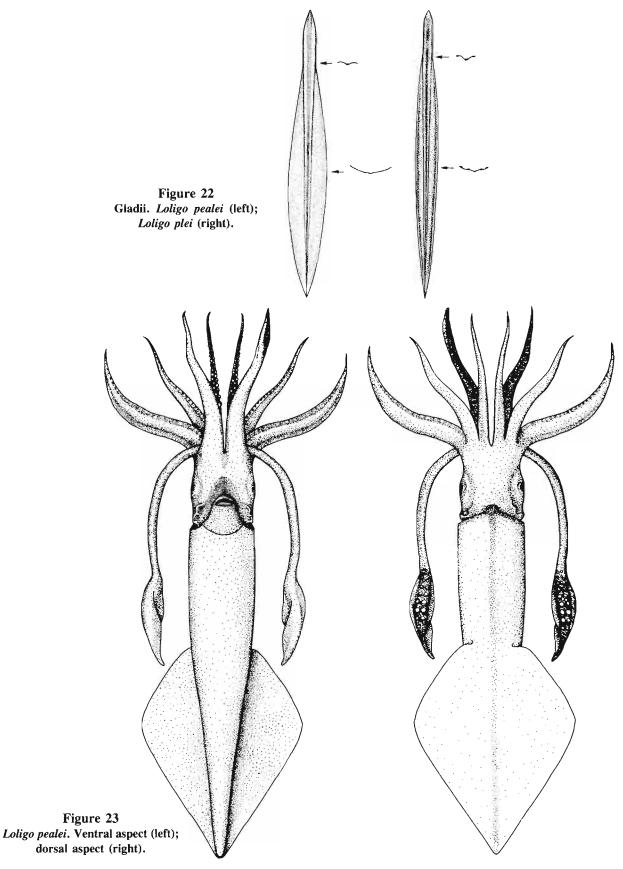
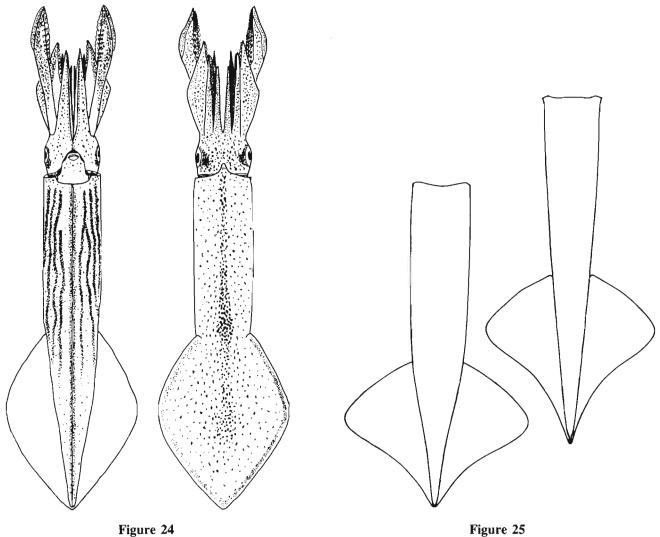


Figure 21 Lolliguncula brevis. Ventral aspect (left); dorsal aspect (right).





11(10) Ratio of greatest width of gladius vane to greatest width of gladius free rachis is 1.5-2.4; lateral margin of gladius vane usually thickened; modified suckers in hectocotylized left ventral arm of males extend to arm tip ...... Loligo plei (Fig. 24)



Loligo plei. Ventral aspect (left); dorsal aspect (right).

Comparison of ventral aspects of mantle and fin outline. Illex illecebrosus (left); I. oxygonius (right).

12(9)	Dactylus of tentacular club with eight longitudinal rows of small suckers; funnel groove smooth, without foveola or side pockets	13
12(9)	Dactylus of tentacular club with four longitudinal rows of small suckers; funnel groove with foveola and side pockets	(4

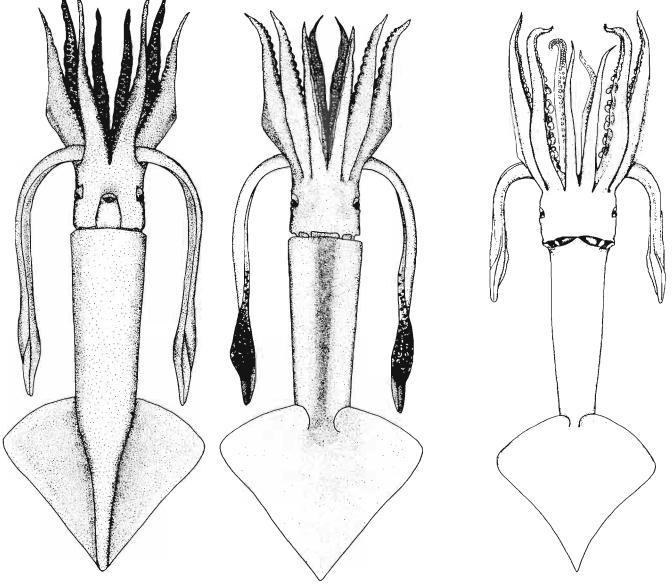


Figure 26 Illex illecebrosus. Ventral aspect (left); dorsal aspect (right).

Figure 27 Illex oxygonius (dorsal aspect).

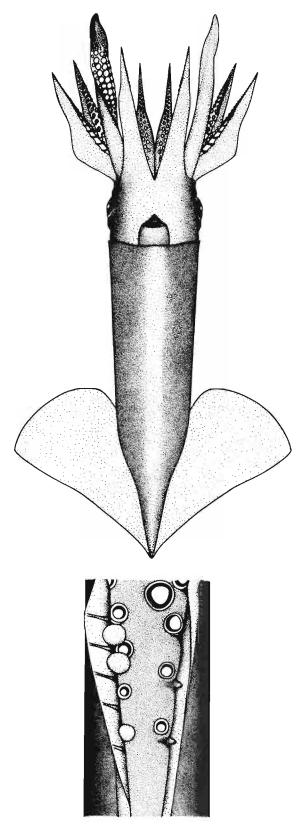


Figure 28 Ommastrephes pteropus. Ventral aspect (top); carpal region of tentacular club (bottom).

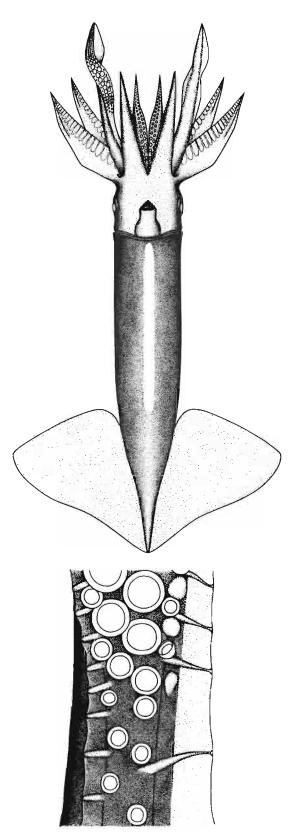


Figure 29 Ommastrephes bartrami. Ventral aspect (top); carpal region of tentacular club (bottom).

The generic status of at least some species in each family of cephalopods discussed here is currently unsettled. Species-level systematics also might change in the Octopodidae, Sepiolidae, and Ommastrephidae from this area when thorough revisions have been completed. A review of the published literature and an examination of the collections of the National Museum of Natural History reveal that, in addition to the eleven species of neritic cephalopods we list from the northeastern United States, 91 oceanic species might occasionally be transported into these waters, and 18 other neritic species that generally are confined to Carolinian or subtropical waters might stray north of Cape Hatteras under unusual ocean-ographic circumstances.

#### 1 Neritic species \_

#### **Order Sepioidea**

#### FAMILY SEPIOLIDAE

Bobtailed squids are small benthic animals more closely related to the cuttlefishes than to the true teuthoid squids. Species-level systematics are confused, and the entire family, with many species around the world, is in need of revision.

- *Rossia megaptera* Verrill 1881, Fig. 20. This little-known species occurs from New York to Greenland on the outer shelf and slope at depths of 125-1500 m, with a maximum size of about 40 mm ML.
- *Rossia palpebrosa* Owen 1834, Fig. 19. An Arctic-Boreal species known from Greenland and the Canadian Arctic to South Carolina in the western Atlantic and from Spitzbergen to the North Sea in the eastern Atlantic. In the NMFS Groundfish-Survey collections, it is scattered along the outer shelf at depths of 88-175 m. Grows to about 45 mm ML. *Rossia glauposis* Loven 1846 and *R. sublaevis* Verrill 1878 probably are junior synomyms (Nesis 1987).
- Semirossia tenera (Verrill 1880), Fig. 17. Common on sand and mud bottoms on the central shelf at depths of 85-135 m, S. tenera is known to occur from the Gulf of Maine to the Gulf of Mexico and Caribbean Sea. Also reported from Surinam and French Guiana (Okutani 1983). Attains a size of about 50 mm ML. This is the only species of Semirossia from the northeastern United States, but its relationships with several other nominal species in the southern part of its range are confusing.
- Stoloteuthis leucoptera (Verrill 1878), Fig. 16. This beautiful little cephalopod has seldom been reported since Verrill's description. Apparently, however, it is not rare, as several hundred specimens are included in the NMFS Groundfish-Survey collections. *Stoloteuthis leucoptera* seems to be relatively common on the outer shelf and slope of the Gulf of Maine at depths of 175-340 m, and is found as far south as the Straits of Florida. This species, which reaches 25 mm ML, can be distinguished easily from all other neritic sepiolids in the Atlantic by the ventral shield-like structure of the mantle.

#### **Order Teuthoidea**

#### FAMILY LOLIGINIDAE

The systematics of the Loliginidae currently are in turmoil. In a little more than a decade, at least four different generic-level classifications have been proposed for species that include those we refer to as *Loligo* (Cohen 1976; Natsukari 1984; G.L. Voss, Univ. Miami, pers. commun., 1984; Brakoniecki 1986). We retain this generic designation for both species as a matter of continuity until such problems are resolved.

Although L. pealei and L. plei are distinct species, they are very similar and often are difficult to separate. Cohen (1976) examined 50 taxonomic characters and concluded that L. pealei and L. plei overlap in all but two: the structure of the hectocotylus and the ratio of vane width to rachis width in the gladius. Five other characters were found that, although overlapping, differed significantly between the two species. Furthermore, the two species are most similar in geographical areas where they are sympatric.

Loligo pealei Lesueur 1821, Fig. 23. A very abundant species in the waters off the northeastern United States, *L. pealei* is the target of important commercial fisheries. Also the primary source of giant axons for neurological research in this region.

Loligo pealei occurs over the continental shelf and upper slope from the surface to about 400 m depth. It is found throughout the western North Atlantic from Newfoundland to Brazil, but apparently not around the islands of the Caribbean Sea (Cohen 1976). Vecchione (1981) described the early life history of *L. pealei*, and Summers (1983) reviewed the many published studies of its biology and ecology. Attains a maximum size of 500 mm ML.

- Loligo plei Blainville 1823, Fig. 24. Loligo plei tends to be limited to warmer waters than L. pealei. Where the two species are sympatric, L. pealei is usually found in deeper water than L. plei, although considerable overlap occurs. The maximum depth reported for L. plei is 370 m. Loligo plei is rare north of Cape Hatteras but has been collected as far north as the New York Bight. Its range extends south at least to southern Brazil and includes the islands of Bermuda, the Bahamas, and the Caribbean Sea, where it is sympatric with two other species currently assigned to the genus Loligo. Reported to reach a size of at least 350 mm ML.
- Lolliguncula brevis (Blainville 1823), Fig. 21. A species that is noteworthy for its euryhalinity, *L. brevis* is common in coastal waters from Delaware Bay south to Brazil and is the only species of cephalopod frequently caught in estuaries. Throughout its range, it is found in waters less than 20 m deep. Haefner (1964) compared the morphometrics of *L. brevis*, which attains a relatively small size of 120 mm ML, with the larger-growing *L. pealei* from the Middle Atlantic Bight; Vecchione (1982) described the development of *L. brevis*.

#### Order Teuthoidea (continued)

#### FAMILY OMMASTREPHIDAE

The family Ommastrephidae is currently under revision by several authors; numerous questions need to be resolved on a worldwide basis at both the generic and the species levels. Most members of the family are oceanic, but a few genera, including *Illex*, are strongly associated with the continental shelf and slope (although occasionally they are found far offshore). This is the only family included in the key whose species spawn pelagically.

- Illex illecebrosus (Lesueur 1821), Fig. 26. This very abundant species is important in commercial fisheries. Its depth range extends from the surface to probably about 1000 m. A seasonal migration transports *I. illecebrosus* from the Gulf Stream right up to the shoreline. Geographical range includes the western Atlantic from the Straits of Florida to Greenland and Iceland and extends eastward to the British Isles; however, the eastern Atlantic populations may represent a separate species, *I. coindetii*, or subspecies. *Illex illecebrosus* grows to 350 mm ML. O'Dor (1983) reviewed the life history of *I. illecebrosus*, and its larval development and ecology have been discussed by Roper and Lu (1979), Vecchione (1979), and Vecchione and Roper (1986).
- Illex oxygonius Roper, Lu, and Mangold 1969, Fig. 27. Except for mature adult males, *I. oxygonius* is very difficult to distinguish from *I. illecebrosus*, especially where the two species are sympatric. *Illex oxygonius*, however, has been found only as far north as Delaware and appears to be rare north of Cape Hatteras. It has been reported only as far south as Key West, Florida, although this could simply be an artifact of the difficulty in distinguishing *I. oxygonius* from *I. illecebrosus* and *I. coindetii. Illex oxygonius* has been reported from waters with bottom depths of 50-550 m and attains a size of 230 mm ML. Its distribution was summarized by Roper et al. (1984).

#### **Order Octopoda**

### FAMILY OCTOPODIDAE

Octopod morphology is quite variable, making the taxonomy difficult. Morphometric indices, such as relative lengths of the arms, are often used in describing species but can be very misleading in any particular specimen because of the octopod's ability to extend or contract arms independently. Furthermore, artifacts of preservation can exacerbate this problem. Similarly, skin texture and color patterns can be of use in distinguishing among species, but, because these characters are related to different behavioral patterns and also can change dramatically during fixation and preservation, they also can be misleading. The generic-level systematics of the family are currently under revision.

We recommend that a series of specimens be obtained, including (if possible) mature adults of both sexes. For example, adult males of *Octopus vulgaris* and *Bathypolypus arcticus* are easily distinguished based on the hectocotylus. Once the adult males of these species have been compared, it will be easier to identify the less easily distinguished juveniles without having to dissect them to determine if the internal ink sac is present. Differences in ovarian egg size are consistent and useful for identification of adult females. The eggs of *O. vulgaris* are 3 mm or less in length whereas those of *B. arcticus* are about 13 mm long.

- Octopus vulgaris Cuvier 1797, Fig. 15. Although this species occurs primarily south of Cape Hatteras, it is distributed as far north as Connecticut. The NMFS Groundfish-Survey collections from the Middle Atlantic Bight include several large specimens. As currently defined, this species has been reported from shallow (intertidal to 200-m depth) temperate and tropical waters of both the eastern and western North and South Atlantic Oceans, the Mediterranean Sea, Red Sea, Indian Ocean, and western Pacific Ocean. Possibly, though, this broad range might actually represent a complex of several similar, though currently unrecognized, species (Roper 1985). Octopus vulgaris has been reported to reach a size of 400 mm ML. The life cycle was reviewed by Mangold (1983).
- Bathypolypus arcticus (Prosch 1849), Fig. 14. The most abundant neritic octopod in the waters of the northeastern United States. It is a cold-water species that also is found in the deep water of the continental slope as far south as the Straits of Florida. A species with considerable morphological variation, it has been reported from eastern Canada, Greenland, Iceland, the North Sea, and Spitzbergen. It is usually caught in trawls on mud bottoms at depths of 14 to 1000 m, and attains a maximum size of about 100 mm ML. O'Dor and Macalaster (1983) reviewed the life history of *B. arcticus*.

## 2 Oceanic species \_\_\_\_\_

Both of these species are common in epipelagic and mesopelagic waters of the Gulf Stream. They are transported onto the continental shelf of the northeastern United States by Gulf-Stream eddies.

#### **Order Teuthoidea**

#### FAMILY OMMASTREPHIDAE

- **Ommastrephes bartrami** (Lesueur 1821), Fig. 29. Found in midlatitude waters of the North and South Atlantic, Pacific, and Indian Oceans. It is absent from equatorial waters as well as from waters with temperatures of less than 10°C. In oceanic waters, *O. bartrami* occurs at the surface at night to about 1500 m depth.
- **Ommastrephes pteropus** (Steenstrup 1855), Fig. 28. A Pan-Atlantic species of tropical and warm-temperate waters, *O. pteropus* is found where surface waters are warmer than 22°C. It is known to migrate vertically between the surface and deep waters and has been reported at depths down to 1500 m. Nesis (1987) has proposed that this species be assigned to the genus *Sthenoteuthis*.

#### 3 Other oceanic species -

Species that might be found in the waters off northeastern United States and that have been recorded in oceanic waters north of  $26^{\circ}$ N and west of  $60^{\circ}$ W.

**Order Sepioidea** 

#### FAMILY SPIRULIDAE

Spirula spirula (Linnaeus 1758)

#### FAMILY SEPIOLIDAE

Heteroteuthis dispar (Ruppell 1844) Nectoteuthis pourtalesi Verrill 1883

**Order Teuthoidea** 

#### FAMILY LYCOTEUTHIDAE

Lycoteuthis diadema (Chun 1900) Selenoteuthis scintillans Voss 1958 Lampadioteuthis megaleia Berry 1916

#### FAMILY ENOPLOTEUTHIDAE

Abralia veranyi (Ruppell 1844) Abralia redfieldi Voss 1955 Abralia grimpei Voss 1958 Abraliopsis hoylei (Pfeffer 1884) Abraliopsis pfefferi Joubin 1896 Pyroteuthis margaritifera (Ruppell 1844) Pterygioteuthis giardi Fischer 1895 Pterygioteuthis gemmata Chun 1908 Enoploteuthis anapsis Roper 1964 Enoploteuthis leptura (Leach 1817) Ancistrocheirus lesueuri (d'Orbigny 1839) Thelidioteuthis alessandrini (Verany 1851) (probably = A. lesueuri)

#### FAMILY OCTOPOTEUTHIDAE

Octopoteuthis megaptera (Verrill 1885) Octopoteuthis danae Joubin 1931 Taningia danae Joubin 1931

#### FAMILY ONYCHOTEUTHIDAE

Onychoteuthis banksii (Leach 1817) Onykia carribaea Lesueur 1821 Ancistroteuthis lichtensteini (d'Orbigny 1839)

#### FAMILY CYCLOTEUTHIDAE

Cycloteuthis sirventi Joubin 1919 Discoteuthis discus Young and Roper 1969 Discoteuthis laciniosa Young and Roper 1969

#### FAMILY GONATIDAE

Gonatus fabricii (Lichtenstein 1818) Gonatus steenstrupi Kristensen 1981

#### FAMILY LEPIDOTEUTHIDAE

Lepidoteuthis grimaldi Joubin 1895 Pholidoteuthis adami Voss 1956 Tetronychoteuthis dussumieri (d'Orbigny 1839) Tetronychoteuthis massyae Pfeffer 1912

#### FAMILY HISTIOTEUTHIDAE

Histioteuthis bonnelli (Ferussac 1835) Histioteuthis celetaria (Voss 1960) Histioteuthis corona (Voss and Voss 1962) Histioteuthis dofleini (Pfeffer 1912) Histioteuthis elongata (Voss and Voss 1962) Histioteuthis meleagroteuthis (Chun 1910) Histioteuthis reversa (Verrill 1880)

#### FAMILY NEOTEUTHIDAE

Neoteuthis thielei Naef 1921

### FAMILY BATHYTEUTHIDAE

Bathyteuthis abyssicola Hoyle 1885

#### FAMILY CTENOPTERYGIDAE

Ctenopteryx sicula (Verany 1851)

#### FAMILY BRACHIOTEUTHIDAE

Brachioteuthis beanii Verrill 1881 Brachioteuthis riisei (Steenstrup 1882)

#### FAMILY ARCHITEUTHIDAE

Architeuthis princeps Verrill 1875 (as well as other poorly defined species of Architeuthis)

#### FAMILY OMMASTREPHIDAE

Illex coindetii (Verany 1837) Todarodes sagittatus (Lamarck 1799) Ommastrephes caroli Furtado 1887 (may = O. bartrami) Ornithoteuthis antillarum Adam 1957 Hyaloteuthis pelagica (Bosc 1802)

#### Order Teuthoidea (continued)

#### FAMILY THYSANOTEUTHIDAE

Thysanoteuthis rhombus Troschel 1857

#### FAMILY CHIROTEUTHIDAE

Chiroteuthis veranyi (Ferussac 1835)

#### FAMILY MASTIGOTEUTHIDAE

Mastigoteuthis grimaldii (Joubin 1895) Mastigoteuthis hjorti Chun 1913 Mastigoteuthis magna Joubin 1913

#### FAMILY GRIMALDITEUTHIDAE

Grimalditeuthis bomplandii (Veranyi 1837)

#### FAMILY JOUBINITEUTHIDAE

Joubiniteuthis portieri (Joubin 1916)

#### FAMILY CRANCHIIDAE

Cranchia scabra Leach 1817 Liocranchia reinhardti (Steenstrup 1856) Leachia cyclura Lesueur 1821 Leachia atlantica (Degner 1925) Egea inermis Joubin 1933 Helicocranchia pfefferi Massy 1907 Galiteuthis armata Joubin 1898 Bathothauma lyromma Chun 1906 Sandalops melancholicus Chun 1906 Taonius pavo (Lesueur 1821) Megalocranchia abyssicola (Goodrich 1896) Megalocranchia oceanica (Voss 1960) Megalocranchia speculator Chun 1906 Teuthowenia megalops (Prosch 1849)

**Order Vampyromorpha** 

#### FAMILY VAMPYROTEUTHIDAE

Vampyroteuthis infernalis Chun 1903

**Order Octopoda** 

#### FAMILY CIRROTEUTHIDAE

Cirroteuthis muelleri Eschricht 1838 Cirrothauma murrayi Chun 1911

#### FAMILY STAUROTEUTHIDAE

Stauroteuthis syrtensis Verrill 1879 Grimpoteuthis grimaldii (Joubin 1903) Grimpoteuthis megaptera (Verrill 1885) Grimpoteuthis umbellata (Fischer 1883)

#### FAMILY OPISTHOTEUTHIDAE

Opisthoteuthis agassizii Verrill 1883

#### FAMILY BOLITAENIDAE

Eledonella pygmaea Verrill 1884 Japetella diaphana Hoyle 1885

#### FAMILY VITRELEDONELLIDAE

Vitreledonella richardi Joubin 1918

#### FAMILY OCTOPODIDAE

Benthoctopus piscatorum (Verrill 1879)

#### FAMILY TREMOCTOPODIDAE

Tremoctopus violaceus Delle Chiaje 1830

#### **FAMILY OCYTHOIDAE**

Ocythoe tuberculata Rafinesque 1814

### FAMILY ARGONAUTIDAE

Argonauta argo Linnaeus 1758 Argonauta hians Lightfoot 1786

#### FAMILY ALLOPOSIDAE

Alloposis mollis Verrill 1880

# 4 Carolinian and subtropical neritic species \_\_\_\_\_

These might occasionally occur north of Cape Hatteras.

#### **Order Sepioidea**

#### FAMILY SEPIOLIDAE

Semirossia equalis (Voss 1950) Rossia bullisi Voss 1956 Rossia antillensis Voss 1955 Rossia tortugaensis Voss 1956

#### **Order Teuthoidea**

### FAMILY PICKFORDIATEUTHIDAE

Pickfordiateuthis pulchella Voss 1953

#### FAMILY LOLIGINIDAE

Loligo ocula Cohen 1976 Loligo roperi Cohen 1976 Sepioteuthis sepioidea (Blainville 1823)

#### **Order Octopoda**

#### FAMILY OCTOPODIDAE

Octopus hummelincki Adam 1936 Octopus joubini Robson 1929 Octopus briareus Robson 1929 Octopus burryi Voss 1950 Octopus macropus Risso 1826 Octopus defilippi Verany 1851 Danoctopus schmidti Joubin 1933 Scaeurgus unicirrhus (d'Orbigny 1840) Pteroctopus tetracirrhus (Delle Chiaje 1830) Tetracheledone spinicirrhus Voss 1955

# Some recently published comprehensive works on cephalopods \_\_\_\_\_

## Boyle, P.R. (editor)

- 1983 Cephalopod life cycles. Vol. I, Species accounts. Acad. Press, London, 475 p.
- 1987 Cephalopod life cycles. Vol. II, Comparative reviews. Acad. Press, London, 441 p.
- Hanlon, R.T. (editor)

**1988** Life history, systematics and zoogeography of cephalopods in honor of S. Stillman Berry. Malacologia 29(1), 307 p.

Nesis, K.N.

1987 Cephalopods of the world; squids, cuttlefishes, octopuses and allies. [Engl. transl.] T.F.H. Publ., Neptune City, NJ, 351 p.

Nixon, M., and J.B. Messenger (editors)

1977 The biology of cephalopods. Symp. Zool. Soc. Lond. 38, 615 p. Roper, C.F.E., C.C. Lu, and F.G. Hochberg (editors)

1983 Biology and resource potential of cephalopods. Mem. Natl. Mus. Vic. 44, 311 p.

Roper, C.F.E., M.J. Sweeney, and C.E. Nauen

1984 FAO species catalogue. Vol. 3, Cephalopods of the world. FAO Fish. Synop. (125)3, 277 p.

#### Citations \_

#### Brakoniecki, T.F.

1986 A generic revision of the family Loliginidae (Cephalopoda: Myopsida) based primarily on the comparative morphology of the hectocotylus. Diss., Univ. Miami, Coral Gables, FL 33124, 163 p.

Cohen, A.C.

**1976** The systematics and distribution of *Loligo* (Cephalopoda, Myopsida) in the western North Atlantic, with descriptions of two new species. Malacologia 15(2):299-367.

Haefner, P.

**1964** Morphometry of the common Atlantic squid, *Loligo pealei*, and the brief squid, *Loliguncula brevis*, in Delaware Bay. Chesapeake Sci. 5:138-144.

Mangold, K.

1983 Octopus vulgaris. In Boyle, P.R. (ed.), Cephalopod life cycles. Vol. I, Species accounts, p. 335-364. Acad. Press, London.

Natsukari, Y.

1984 Taxonomical and morphological studies on the loliginid squids - IV. Two new genera of the family Loliginidae. Venus 43(3):229-239.

Nesis, K.N.

1987 Cephalopods of the world; squids, cuttlefishes, octopuses and allies. [Engl. transl.] T.F.H. Publ., Neptune City, NJ, 351 p.

O'Dor, R.K.

1983 Illex illecebrosus. In Boyle, P.R. (ed.), Cephalopod life cycles. Vol. I, Species accounts, p 175-199. Acad. Press, London.

O'Dor, R.K., and E.G. MacAlaster

1983 Bathypolypus arcticus. In Boyle, P.R. (ed.), Cephalopod life cycles. Vol. I, Species accounts, p. 401-410. Acad. Press, London.

Okutani, T.

1983 Mollusks. In Takeda, M., and T. Okutani, Crustaceans and mollusks trawled off Suriname and French Guiana. Jpn. Mar. Fish. Resour. Res. Cent., Fokyo, 354 p.

**1987** Juvenile morphology. *In* Boyle, P.R. (ed.), Cephalopod life cycles. Vol. II, Comparative reviews, p. 33-44. Acad. Press, London.

Roper, C.F.E.

1985 Is there a squid in your future: perspectives for new research. Am. Malacol. Bull., spec. ed. 1:93-100.

Roper, C.F.E., and C.C. Lu

1979 Rhynchoteuthion larvae of ommastrephid squids of the western North Atlantic, with the first description of larvae and juveniles of *Illex illecebrosus*. Proc. Biol. Soc. Wash. 91(4):1039-1059.

Roper, C.F.E., M.J. Sweeney, and C.E. Nauen

1984 FAO species catalogue. Vol. 3. Cephalopods of the world. FAO Fish. Synop. (125)3, 277 p.

Roper, C.F.E., and G.L. Voss

1983 Guidelines for taxonomic descriptions of cephalopod species. Mem. Natl. Mus. Vic. 44:49-63. Summers, W.C.

1983 Loligo pealei. In Boyle, P.R. (ed.), Cephalopod life cycles. Vol. I, Species accounts, p. 115-142. Acad. Press, London.

#### Toll, R.B.

1982 The comparative morphology of the gladius in the Order Teuthoidea (Mollusca: Cephalopoda) in relation to systematics and phylogeny. Diss., Univ. Miami, Coral Gables, FL 33124, 390 p.

#### Vecchione, M.

- 1979 Larval development of *Illex* Steenstrup, 1880, in the northwestern Atlantic, with comments on *Illex* larval distribution. Proc. Biol. Soc. Wash. 91(4): 1060-1075.
- 1981 Aspects of the early life history of *Loligo pealei* (Cephalopoda; Myopsida). J. Shellfish. Res. 1(2):171-180.
- 1982 Morphology and development of planktonic Lolliguncula brevis (Cephalopoda: Myopsida). Proc. Biol. Soc. Wash. 95(3):601-608.
- 1987 Juvenile ecology. In Boyle, P.R. (ed.), Cephalopod life cycles. Vol. II, Comparative reviews, p. 61-84. Acad. Press, London.

#### Vecchione, M., and C.F.E. Roper

1986 Occurrence of larval Illex illecebrosus and other young cephalopods in the Slope Water/Gulf Stream interface. Proc. Biol. Soc. Wash. 99(4):703-708. Verrill, A.E.

- 1880 The cephalopods of the north-east coast of America. Part I. The gigantic squids (*Architeuthis*) and their allies; with observations on similar large species from foreign localities. Trans. Conn. Acad. Sci. 5(5):177-257.
- 1881 The cephalopods of the north-east coast of America. Part II. The smaller cephalopods, including the ''squids'' and the octopi, with allied forms. Trans. Conn. Acad. Sci. 5(6):259-446.

Voss, G.L.

1977 Classification of Recent cephalopods. In Nixon, M., and J.B. Messenger (eds.), The biology of cephalopods, p. 575-579. Symp. Zool. Soc. Lond. 38, 615 p.

Young, R.E., and R.F. Harman

1988 "Larvae", "paralarva" and "subadult" in cephalopod terminology. Malacologia 29(1):201-207.

#### Systematic index \_

Note This is an index to the species included in the key and discussed in the text, but does not include the extralimital species listed on p. 18-20.

```
Bathypolypus arcticus 7
Illex
  illecebrosus 13, 14
  oxygonius 13, 14
Loliginidae 16
Loligo
 pealei 12
 plei 13
Lolliguncula brevis 11
Octopodidae 17
Octopus vulgaris 7
Ommastrephes
 bartrami 14, 15
 pteropus 14, 15
Ommastrephidae 17
Rossia
 megaptera 9, 10
 palpebrosa 9, 10
Semirossia tenera 9
Sepiolidae 16
Stoloteuthis leucoptera 8
```

#### Acknowledgments \_

Preparation of this manual was supported in part by a grant from the National Science Foundation to the Editorial Board of the "Marine Flora and Fauna of the Eastern United States."

The present manual has benefited from the artistic talents of Alan D. Hart (Figs. 16, 18-20, 25, 28, and 29), Cynthia Mason (Fig. 14), Keiko H. Moore (Fig. 22, which was redrawn from Toll 1982), and Ann Davis (Figs. 21, 23, and 26). Thanks are expressed to Walter Fischer for allowing the use of Figures 1-13 and 27, which were previously published by Roper et al. (1984); and to Wolfgang Sterrer for allowing the use of Figure 15. Figure 17 was originally published in Verrill (1881), and Figure 24 came from an unpublished thesis by Edward T. LaRoe. Donald D. Flescher has kindly sent many specimens from the NMFS Groundfish Survey over the past decade. Reviews of the manuscript of this manual by Bruce B. Collette, John B. Pearce, Warren F. Rathjen, Ronald B. Toll, and Richard E. Young are appreciated.

Preparation of manuals in the "Marine Flora and Fauna of the Eastern United States" subseries is coordinated by the following Board:

#### **Coordinating Editor**

Melbourne R. Carriker, College of Marine Studies, University of Delaware, Lewes, DE 19958.

#### **Editorial Advisers**

- A. Ralph Cavaliere, Department of Biology, Gettysburg College, Gettysburg, PA 17325.
- Arthur G. Humes, Boston University Marine Program, Marine Biological Laboratory, Woods Hole, MA 02543.
- David L. Pawson, Department of Invertebrate Zoology, National Museum of Natural History, Smithsonian Institution, Washington, D.C. 20560.
- Kenneth P. Sebens, Marine Science and Maritime Studies Center, Northeastern University, East Point, Nahant, MA 01908.
- Ruth D. Turner, Museum of Comparative Zoology, Harvard University, Cambridge, MA 02138.
- Robert T. Wilce, Department of Botany, University of Massachusetts, Amherst, MA 01002.

In addition to establishing the format for the "Marine Flora and Fauna of the Eastern United States," the Board invites systematists to collaborate in the preparation of manuals, reviews manuscripts, and advises the Scientific Editor of the National Marine Fisheries Service.

We regret to report that one of the original Editorial Advisers is no longer with us: Marie B. Abbott passed away in 1987. We would like to express our deep thanks to Marie for her enthusiasm and support during the formative stages of the "Marine Flora and Fauna of the Northeastern United States" and for her many subsequent editorial contributions.

We are pleased to report that a new systematist, Dr. Kenneth P. Sebens, has joined the Board of Editorial Advisers, and we look forward with much pleasure to his participation in the work of the Board.

#### Coordinating Editor's comments .

Publication of the "Marine Flora and Fauna of the Eastern United States" is most timely in view of the growing universal emphasis on work in the marine environment and the critical need for precise and complete identification of organisms related to this work. It is essential, if at all possible, that organisms be identified accurately to species. Accurate scientific names of plants and animals unlock the great quantities of biological information stored in libraries, obviate duplication of research already done, and often make possible prediction of attributes of organisms that have been inadequately studied.

Michael Vecchione went to sea as a cabin boy on a three-masted schooner in Maine at the age of 16. He completed undergraduate studies in biology at the University of Miami in 1972, and then spent four and a half years in the United States Army. He has been working on cephalopods since his graduate studies on planktonic molluscs during 1976-79 at the Virginia Institute of Marine Science, School of Marine Science, College of William and Mary. After receiving the Ph.D. degree, he worked briefly for the U.S. Fish and Wildlife Service before accepting a faculty position at McNeese State University. There he studied cephalopods, zooplankton, and ichthyoplankton in addition to teaching during 1981-86. In 1986

he moved to his present position as Cephalopod Biologist at the National Marine Fisheries Service Systematics Laboratory at the National Museum of Natural History.

Clyde F.E. Roper's interest in marine biology developed while he was a commercial lobster fisherman in New Hampshire during summers through high school and undergraduate school at Transylvania College, Lexington, Kentucky. Lured to work as a research assistant in the summer following his first year of graduate school at the University of Miami's Institute of Marine Sciences (now Rosenstiel School of Marine and Atmospheric Science), Roper was captivated by cephalopods. He completed the M.S. and Ph.D. degrees at Miami, working primarily on oceanic and deep-sea squids. Roper has continued research on the systematics, biology, and behavior of cephalopods of the world at the Smithsonian Institution's National Museum of Natural History where he has been a Curator of Molluscs since 1966.

Michael J. Sweeney has worked at the National Museum of Natural History since 1968. His research interests are oceanic cephalopods and collections management. Restoration of antique automobiles occupies his spare time.

Published manuals					
Marine Flora and Fauna of the Northeastern United States	NOAA Tech Rep. NMFS Circular no.	NTIS no.			
Annelida: Oligochaeta Cook, David G., and Ralph O. Brinkhurst	374	COM 73 50670			
Protozoa: Ciliophora Borror, Arthur C.	378	73 50888			
Higher Plants of the Marine Fringe Moul, Edwin T.	384	74 50019			
Pycnogonida McCloskey, Lawrence R.	386	74 50014			
Crustacea: Stomatopoda Manning, Raymond B.	387	74 50487			
Crustacea: Decapoda Williams, Austin B.	389	74 51194			
Tardigrada Pollock, Leland W.	394	PB 257 987			
Cnidaria: Scyphozoa Larson, Ronald J.	397	261 839			
Higher Fungi: Ascomycetes, Deuteromycetes, and Basidiomycetes Cavaliere, A.R.	398	268 036			
Copepoda: Harpacticoida Coull, Bruce C.	399	268 714			
Sipuncula Cutler, Edward B.	403	273 062			
Echinodermata: Holothuroidea Pawson, David L.	405	274 999			
Copepoda: Lernaeopodidae and Sphyriidae Ho, Ju-Shey	406	280 040			
Copepoda: Cyclopoids Parasitic on Fishes Ho, Ju-Shey	409	281 969			
Crustacea: Branchiura Cressey, Roger F.	413	222 923			
Protozoa: Sarcodina: Amoebae Bovee, Eugene C., and Thomas K. Sawyer	419	285 538			
Crustacea: Cumacea Watling, Les	423	296 460			
Arthropoda: Cirripedia Zullo, Victor A.	425	297 676			
Cnidaria: Scleractinia Cairns, Stephen D.	438	124 520			
Protozoa: Sarcodina: Benthic Foraminifera Todd, Ruth, and Doris Low	439	225 053			
Turbellaria: Acoela and Nemertodermatida Bush, Louise F.	440	219 387			
Lichens (Ascomycetes) of the Intertidal Region Taylor, Ronald M.	446	124 735			
	NOAA Tech Rep. NMFS no.				
Echinodermata: Echinoidea Serafy, D. Keith, and F. Julian Fell	33	PC A03/MF A01			
Marine Flora and Fauna of the Eastern United States					
Cephalopoda Vecchione, Michael, Clyde F.E. Roper, and Michael J. Sweeney	73				