# The Economic Contribution of Marine Angler Expenditures in the United States, 2006

**Brad Gentner and Scott Steinback** 



U.S. Department of Commerce National Oceanic and Atmospheric Administration National Marine Fisheries Service

NOAA Technical Memorandum NMFS-F/SPO-94 November 2008

# The Economic Contribution of Marine Angler Expenditures in the United States, 2006

Brad Gentner Gentner Consulting Group 9007 Eton Road Silver Spring, MD 20901 brad@gentnergroup.com

Scott Steinback Northeast Fisheries Science Center, NMFS Social Sciences Branch 166 Water Street Woods Hole, MA 02543-1026 scott.steinback@noaa.gov

#### NOAA Technical Memorandum NMFS-F/SPO-94 November 2008



U.S. Department of Commerce Carlos M. Gutiérrez, Secretary

National Oceanic and Atmospheric Administration William J. Brennan, Acting Under Secretary for Oceans and Atmosphere

National Marine Fisheries Service James W. Balsiger, Acting Assistant Administrator for Fisheries

### **Suggested citation:**

Gentner, Brad, and Scott Steinback. 2008. The Economic Contribution of Marine Angler Expenditures in the United States, 2006. U.S. Dep. Commerce, NOAA Tech. Memo. NMFS-F/SPO-94, 301 p.

# A copy of this report may be obtained from:

Scott Steinback Northeast Fisheries Science Center, NMFS Social Sciences Branch 166 Water St. Woods Hole, MA 02543-1026 scott.steinback@noaa.gov

#### Or online at:

http://spo.nmfs.noaa.gov/tm/

# **CONTENTS**

| LIST OF TABLES  | iv |
|---|----|
| ABSTRACT  |    |
| INTRODUCTION  |    |
| DATA COLLECTION INSTRUMENTS                                       |    |
| The MRIP  |    |
| Mail Survey   |    |
| METHODS   |    |
| Angler Expenditures   |    |
| Effort and Participation  |    |
| Effort  |    |
| Participation   |    |
| Economic Impacts  |    |
| RESULTS   |    |
| Northeast Region  |    |
| Expenditures  |    |
| Economic Impacts  |    |
| Southeast Region  |    |
| Expenditures  |    |
| Economic Impacts  |    |
| Pacific Coast Region  |    |
| Expenditures  |    |
| Economic Impacts  |    |
| Hawaii  |    |
| Expenditures  |    |
| Economic Impacts  |    |
| U.S.  |    |
| Expenditures  |    |
| Economic Impacts  |    |
| Statistical Tests   |    |
| Non-Response  |    |
| Survey Mode Differences   |    |
| DISCUSSION  |    |
| REFERENCES  |    |
| APPENDIX I  |    |
| MRIP ECONOMIC INTERCEPT SURVEY                                    |    |
| APPENDIX II   |    |
| MRIP MAIL FOLLOW-UP SURVEY  |    |
| APPENDIX III  |    |
| LICENSE FRAME MAIL SURVEY   |    |
| NORTHEAST REGION TABLES   |    |
| SOUTHEAST REGION TABLES   |    |
| PACIFIC REGION TABLES   |    |
| HAWAII TABLES   |    |
| UNITED STATES TABLES  |    |
| VIIII VIII VIII LO II IULIO II I |    |

# LIST OF TABLES

| Table 1. Intercept and Mail Survey Completion Statistics   | 59   |
|--|------|
| Table 2. Angler Effort in Thousands of Trips by State and Resident Status, 2006  | 60   |
| Table 3. Angler Participation in Thousands of Anglers, 2006  | 61   |
| Table 4. Recreational Expenditure Sectoring Scheme for IMPLAN  | 62   |
| Table 5. Non-Response Bias Test Results  | 63   |
| Table 6. Results of Survey Mode Tests  | 64   |
| Table 7. Mean Expenditures by Mode and Resident Status in Connecticut in 2006  | 66   |
| Table 8. Total Marine Recreational Fishing Expenditures in Connecticut by Resident Status in 2006 (in thousands of dollars)  | 67   |
| Table 9. Total Economic Impacts Generated in Connecticut from Marine Recreational Fishing Expenditures by Resident Status in 2006 (in thousands of dollars except employment is total jobs)                |      |
| Table 10. Total Sales/Output Generated in Connecticut from Marine Recreational Fishing in 2006 (in thousands of dollars)   | . 69 |
| Table 11. Total Value-Added Generated in Connecticut from Marine Recreational Fishing in 2006 (in thousands of dollars)  | . 70 |
| Table 12. Total Income Generated in Connecticut from Marine Recreational Fishing in 2006 (in thousands of dollars)   | . 71 |
| Table 13. Total Employment Generated in Connecticut from Marine Recreational Fishing in 2006 (employment is total jobs, expenditures are in thousands of dollars)  | . 72 |
| Table 14. Total Economic Impacts Generated in Connecticut from Marine Recreational Fishing Trip Expenditures by Resident Status and Mode in 2006 (in thousands of dollars except employment is total jobs) | . 73 |
| Table 15. Federal and State Tax Impacts Generated in Connecticut from Marine Recreational Fishing in 2006 (in thousands of dollars)  | . 74 |
| Table 16. Mean Expenditures by Mode and Resident Status in Delaware in 2006  | . 75 |
| Table 17. Total Marine Recreational Fishing Expenditures in Delaware by Resident Status in 2006 (in thousands of dollars)  | . 76 |
| Table 18. Total Economic Impacts Generated in Delaware from Marine Recreational Fishing Expenditures by Resident Status in 2006 (in thousands of dollars except employment is total jobs)                  | . 77 |
| Table 19. Total Sales/Output Generated in Delaware from Marine Recreational Fishing in 2006 (in thousands of dollars)  | . 78 |
| Table 20. Total Value-Added Generated in Delaware from Marine Recreational Fishing in 2006 (in thousands of dollars)   | . 79 |

| Table 21. Total Income Generated in Delaware from Marine Recreational Fishing in 2006 (in thousands of dollars)   | 80 |
|---|----|
| Table 22. Total Employment Generated in Delaware from Marine Recreational Fishing in 2006 (employment is total jobs, expenditures are in thousands of dollars)  | 81 |
| Table 23. Total Economic Impacts Generated in Delaware from Marine Recreational Fishing Trip Expenditures by Resident Status and Mode in 2006 (in thousands of dollars except employment is total jobs) | 82 |
| Table 24. Federal and State Tax Impacts Generated in Delaware from Marine Recreational Fishing in 2006 (in thousands of dollars)  | 83 |
| Table 25. Mean Expenditures by Mode and Resident Status in Maine in 2006  | 84 |
| Table 26. Total Marine Recreational Fishing Expenditures in Maine by Resident Status in 2006 (in thousands of dollars)  | 85 |
| Table 27. Total Economic Impacts Generated in Maine from Marine Recreational Fishing Expenditures by Resident Status in 2006 (in thousands of dollars except employment is total jobs)                  | 86 |
| Table 28. Total Sales/Output Generated in Maine from Marine Recreational Fishing in 2006 (in thousands of dollars)  | 87 |
| Table 29. Total Value-Added Generated in Maine from Marine Recreational Fishing in 2006 (in thousands of dollars)   | 88 |
| Table 30. Total Income Generated in Maine from Marine Recreational Fishing in 2006 (in thousands of dollars)  | 89 |
| Table 31. Total Employment Generated in Maine from Marine Recreational Fishing in 2006 (employment is total jobs, expenditures are in thousands of dollars)   | 90 |
| Table 32. Total Economic Impacts Generated in Maine from Marine Recreational Fishing Trip Expenditures by Resident Status and Mode in 2006 (in thousands of dollars except employment is total jobs)    | 91 |
| Table 33. Federal and State Tax Impacts Generated in Maine from Marine Recreational Fishing in 2006 (in thousands of dollars)   | 92 |
| Table 34. Mean Expenditures by Mode and Resident Status in Maryland in 2006   | 93 |
| Table 35. Total Marine Recreational Fishing Expenditures in Maryland by Resident Status in 2006 (in thousands of dollars)   | 94 |
| Table 36. Total Economic Impacts Generated in Maryland from Marine Recreational Fishing Expenditures by Resident Status in 2006 (in thousands of dollars except employment is total jobs)               | 95 |
| Table 37. Total Sales/Output Generated in Maryland from Marine Recreational Fishing in 2006 (in thousands of dollars)   | 96 |
| Table 38. Total Value-Added Generated in Maryland from Marine Recreational Fishing in 2006 (in thousands of dollars)  | 97 |

| Table 39. Total Income Generated in Maryland from Marine Recreational Fishing in 2006 (in thousands of dollars)  | . 98 |
|--|------|
| Table 40. Total Employment Generated in Maryland from Marine Recreational Fishing in 2006 (employment is total jobs, expenditures are in thousands of dollars)   | . 99 |
| Table 41. Total Economic Impacts Generated in Maryland from Marine Recreational Fishing Trip Expenditures by Resident Status and Mode in 2006 (in thousands of dollars except employment is total jobs)      | 100  |
| Table 42. Federal and State Tax Impacts Generated in Maryland from Marine Recreational Fishing in 2006 (in thousands of dollars)   | 101  |
| Table 43. Mean Expenditures by Mode and Resident Status in Massachusetts in 2006   | 102  |
| Table 44. Total Marine Recreational Fishing Expenditures in Massachusetts by Resident Status in 2006 (in thousands of dollars)   | 103  |
| Table 45. Total Economic Impacts Generated in Massachusetts from Marine Recreational Fishing Expenditures by Resident Status in 2006 (in thousands of dollars except employment is total jobs)               | 104  |
| Table 46. Total Sales/Output Generated in Massachusetts from Marine Recreational Fishing in 2006 (in thousands of dollars)   | 105  |
| Table 47. Total Value-Added Generated in Massachusetts from Marine Recreational Fishing in 2006 (in thousands of dollars)  | 106  |
| Table 48. Total Income Generated in Massachusetts from Marine Recreational Fishing in 2006 (in thousands of dollars)   | 107  |
| Table 49. Total Employment Generated in Massachusetts from Marine Recreational Fishing in 2006 (employment is total jobs, expenditures are in thousands of dollars)  | 108  |
| Table 50. Total Economic Impacts Generated in Massachusetts from Marine Recreational Fishing Trip Expenditures by Resident Status and Mode in 2006 (in thousands of dollars except employment is total jobs) | 109  |
| Table 51. Federal and State Tax Impacts Generated in Massachusetts from Marine Recreational Fishing in 2006 (in thousands of dollars)  | 110  |
| Table 52. Mean Expenditures by Mode and Resident Status in New Hampshire in 2006   | 111  |
| Table 53. Total Marine Recreational Fishing Expenditures in New Hampshire by Resident Status in 2006 (in thousands of dollars)   | 112  |
| Table 54. Total Economic Impacts Generated in New Hampshire from Marine Recreational Fishing Expenditures by Resident Status in 2006 (in thousands of dollars except employment is total jobs)               | 113  |
| Table 55. Total Sales/Output Generated in New Hampshire from Marine Recreational Fishing in 2006 (in thousands of dollars)   | 114  |
| Table 56. Total Value-Added Generated in New Hampshire from Marine Recreational Fishing in 2006 (in thousands of dollars)  | 115  |

| Table 57. Total Income Generated in New Hampshire from Marine Recreational Fishing in 2006 (in thousands of dollars)   | 116 |
|--|-----|
| Table 58. Total Employment Generated in New Hampshire from Marine Recreational Fishing in 2006 (employment is total jobs, expenditures are in thousands of dollars)  | 117 |
| Table 59. Total Economic Impacts Generated in New Hampshire from Marine Recreational Fishing Trip Expenditures by Resident Status and Mode in 2006 (in thousands of dollars except employment is total jobs) | 118 |
| Table 60. Federal and State Tax Impacts Generated in New Hampshire from Marine Recreational Fishing in 2006 (in thousands of dollars)  | 119 |
| Table 61. Mean Expenditures by Mode and Resident Status in New Jersey in 2006  | 120 |
| Table 62. Total Marine Recreational Fishing Expenditures in New Jersey by Resident Status in 2006 (in thousands of dollars)  | 121 |
| Table 63. Total Economic Impacts Generated in New Jersey from Marine Recreational Fishing Expenditures by Resident Status in 2006 (in thousands of dollars except employment is total jobs)                  | 122 |
| Table 64. Total Sales/Output Generated in New Jersey from Marine Recreational Fishing in 2006 (in thousands of dollars)  | 123 |
| Table 65. Total Value-Added Generated in New Jersey from Marine Recreational Fishing in 2006 (in thousands of dollars)   | 124 |
| Table 66. Total Income Generated in New Jersey from Marine Recreational Fishing in 2006 (in thousands of dollars)  | 125 |
| Table 67. Total Employment Generated in New Jersey from Marine Recreational Fishing in 2006 (employment is total jobs, expenditures are in thousands of dollars)   | 126 |
| Table 68. Total Economic Impacts Generated in New Jersey from Marine Recreational Fishing Trip Expenditures by Resident Status and Mode in 2006 (in thousands of dollars except employment is total jobs)    | 127 |
| Table 69. Federal and State Tax Impacts Generated in New Jersey from Marine Recreational Fishing in 2006 (in thousands of dollars)   | 128 |
| Table 70. Mean Expenditures by Mode and Resident Status in New York in 2006  | 129 |
| Table 71. Total Marine Recreational Fishing Expenditures in New York by Resident Status in 2006 (in thousands of dollars)  | 130 |
| Table 72. Total Economic Impacts Generated in New York from Marine Recreational Fishing Expenditures by Resident Status in 2006 (in thousands of dollars except employment is total jobs)                    | 131 |
| Table 73. Total Sales/Output Generated in New York from Marine Recreational Fishing in 2006 (in thousands of dollars)  | 132 |
| Table 74. Total Value-Added Generated in New York from Marine Recreational Fishing in 2006 (in thousands of dollars)   | 133 |

| Table 75. Total Income Generated in New York from Marine Recreational Fishing in 2006 (in thousands of dollars)   |
|---|
| Table 76. Total Employment Generated in New York from Marine Recreational Fishing in 2006 (employment is total jobs, expenditures are in thousands of dollars)  |
| Table 77. Total Economic Impacts Generated in New York from Marine Recreational Fishing Trip Expenditures by Resident Status and Mode in 2006 (in thousands of dollars except employment is total jobs)     |
| Table 78. Federal and State Tax Impacts Generated in New York from Marine Recreational Fishing in 2006 (in thousands of dollars)  |
| Table 79. Mean Expenditures by Mode and Resident Status in Rhode Island in 2006   |
| Table 80. Total Marine Recreational Fishing Expenditures in Rhode Island by Resident Status in 2006 (in thousands of dollars)   |
| Table 81. Total Economic Impacts Generated in Rhode Island from Marine Recreational Fishing Expenditures by Resident Status in 2006 (in thousands of dollars except employment is total jobs)               |
| Table 82. Total Sales/Output Generated in Rhode Island from Marine Recreational Fishing in 2006 (in thousands of dollars)   |
| Table 83. Total Value-Added Generated in Rhode Island from Marine Recreational Fishing in 2006 (in thousands of dollars)  |
| Table 84. Total Income Generated in Rhode Island from Marine Recreational Fishing in 2006 (in thousands of dollars)   |
| Table 85. Total Employment Generated in Rhode Island from Marine Recreational Fishing in 2006 (employment is total jobs, expenditures are in thousands of dollars)  |
| Table 86. Total Economic Impacts Generated in Rhode Island from Marine Recreational Fishing Trip Expenditures by Resident Status and Mode in 2006 (in thousands of dollars except employment is total jobs) |
| Table 87. Federal and State Tax Impacts Generated in Rhode Island from Marine Recreational Fishing in 2006 (in thousands of dollars)  |
| Table 88. Mean Expenditures by Mode and Resident Status in Virginia in 2006   |
| Table 89. Total Marine Recreational Fishing Expenditures in Virginia by Resident Status in 2006 (in thousands of dollars)   |
| Table 90. Total Economic Impacts Generated in Virginia from Marine Recreational Fishing Expenditures by Resident Status in 2006 (in thousands of dollars except employment is total jobs)                   |
| Table 91. Total Sales/Output Generated in Virginia from Marine Recreational Fishing in 2006 (in thousands of dollars)   |
| Table 92. Total Value-Added Generated in Virginia from Marine Recreational Fishing in 2006 (in thousands of dollars)  |

| Table 93. Total Income Generated in Virginia from Marine Recreational Fishing in 2006 (in thousands of dollars)   | 152 |
|---|-----|
| Table 94. Total Employment Generated in Virginia from Marine Recreational Fishing in 2006 (employment is total jobs, expenditures are in thousands of dollars)  | 153 |
| Table 95. Total Economic Impacts Generated in Virginia from Marine Recreational Fishing Trip Expenditures by Resident Status and Mode in 2006 (in thousands of dollars except employment is total jobs) | 154 |
| Table 96. Federal and State Tax Impacts Generated in Virginia from Marine Recreational Fishing in 2006 (in thousands of dollars)  | 155 |
| Table 97. Mean Expenditures by Mode and Resident Status in Alabama in 2006  | 157 |
| Table 98. Total Marine Recreational Fishing Expenditures in Alabama by Resident Status in 2006 (in thousands of dollars)  | 158 |
| Table 99. Total Economic Impacts Generated in Alabama from Marine Recreational Fishing Expenditures by Resident Status in 2006 (in thousands of dollars except employment is total jobs)                | 159 |
| Table 100. Total Sales/Output Generated in Alabama from Marine Recreational Fishing in 2006 (in thousands of dollars)   | 160 |
| Table 101. Total Value-Added Generated in Alabama from Marine Recreational Fishing in 2006 (in thousands of dollars)  | 161 |
| Table 102. Total Income Generated in Alabama from Marine Recreational Fishing in 2006 (in thousands of dollars)   | 162 |
| Table 103. Total Employment Generated in Alabama from Marine Recreational Fishing in 2006 (employment is total jobs, expenditures are in thousands of dollars)  | 163 |
| Table 104. Total Economic Impacts Generated in Alabama from Marine Recreational Fishing Trip Expenditures by Resident Status and Mode in 2006 (in thousands of dollars except employment is total jobs) | 164 |
| Table 105. Federal and State Tax Impacts Generated in Alabama from Marine Recreational Fishing in 2006 (in thousands of dollars)  | 165 |
| Table 106. Mean Expenditures by Mode and Resident Status in East Florida in 2006  | 166 |
| Table 107. Total Marine Recreational Fishing Expenditures in East Florida by Resident Status in 2006 (in thousands of dollars)  | 167 |
| Table 108. Total Economic Impacts Generated in East Florida from Marine Recreational Fishing Expenditures by Resident Status in 2006 (in thousands of dollars except employment is total jobs)          |     |
| Table 109. Total Sales/Output Generated in East Florida from Marine Recreational Fishing in 2006 (in thousands of dollars)  | 169 |
| Table 110. Total Value-Added Generated in East Florida from Marine Recreational Fishing in 2006 (in thousands of dollars)   | 170 |

| Table 111. Total Income Generated in East Florida from Marine Recreational Fishing in 2006 (in thousands of dollars)   | 171 |
|--|-----|
| Table 112. Total Employment Generated in East Florida from Marine Recreational Fishing in 2006 (employment is total jobs, expenditures are in thousands of dollars)  | 172 |
| Table 113. Total Economic Impacts Generated in East Florida from Marine Recreational Fishing Trip Expenditures by Resident Status and Mode in 2006 (in thousands of dollars except employment is total jobs) | 173 |
| Table 114. Federal and State Tax Impacts Generated in East Florida from Marine Recreational Fishing in 2006 (in thousands of dollars)  | 174 |
| Table 115. Mean Expenditures by Mode and Resident Status in West Florida in 2006   | 175 |
| Table 116. Total Marine Recreational Fishing Expenditures in West Florida by Resident Status in 2006 (in thousands of dollars)   | 176 |
| Table 117. Total Economic Impacts Generated in West Florida from Marine Recreational Fishing Expenditures by Resident Status in 2006 (in thousands of dollars except employment is total jobs)               |     |
| Table 118. Total Sales/Output Generated in West Florida from Marine Recreational Fishing in 2006 (in thousands of dollars)   | 178 |
| Table 119. Total Value-Added Generated in West Florida from Marine Recreational Fishing in 2006 (in thousands of dollars)  | 179 |
| Table 120. Total Income Generated in West Florida from Marine Recreational Fishing in 2006 (in thousands of dollars)   | 180 |
| Table 121. Total Employment Generated in West Florida from Marine Recreational Fishing in 2006 (employment is total jobs, expenditures are in thousands of dollars)  | 181 |
| Table 122. Total Economic Impacts Generated in West Florida from Marine Recreational Fishing Trip Expenditures by Resident Status and Mode in 2006 (in thousands of dollars except employment is total jobs) | 182 |
| Table 123. Federal and State Tax Impacts Generated in West Florida from Marine Recreational Fishing in 2006 (in thousands of dollars)  | 183 |
| Table 124. Total Marine Recreational Fishing Expenditures in Florida by Resident Status in 2006 (in thousands of dollars)  | 184 |
| Table 125. Total Economic Impacts Generated in Florida from Marine Recreational Fishing Expenditures by Resident Status in 2006 (in thousands of dollars except employment is total jobs)                    | 185 |
| Table 126. Total Sales/Output Generated in Florida from Marine Recreational Fishing in 2006 (in thousands of dollars)  | 186 |
| Table 127. Total Value-Added Generated in Florida from Marine Recreational Fishing in 2006 (in thousands of dollars)   | 187 |
| Table 128. Total Income Generated in Florida from Marine Recreational Fishing in 2006 (in thousands of dollars)  | 188 |

| Table 129. Total Employment Generated in Florida from Marine Recreational Fishing in 2006 (employment is total jobs, expenditures are in thousands of dollars)  | . 189 |
|---|-------|
| Table 130. Total Economic Impacts Generated in Florida from Marine Recreational Fishing Trip Expenditures by Resident Status and Mode in 2006 (in thousands of dollars except employment is total jobs) | . 190 |
| Table 131. Federal and State Tax Impacts Generated in Florida from Marine Recreational Fishing in 2006 (in thousands of dollars)  | . 191 |
| Table 132. Mean Expenditures by Mode and Resident Status in Georgia in 2006   | . 192 |
| Table 133. Total Marine Recreational Fishing Expenditures in Georgia by Resident Status in 2006 (in thousands of dollars)   | . 193 |
| Table 134. Total Economic Impacts Generated in Georgia from Marine Recreational Fishing Expenditures by Resident Status in 2006 (in thousands of dollars except employment is total jobs)               | . 194 |
| Table 135. Total Sales/Output Generated in Georgia from Marine Recreational Fishing in 2006 (in thousands of dollars)   | . 195 |
| Table 136. Total Value-Added Generated in Georgia from Marine Recreational Fishing in 2006 (in thousands of dollars)  | . 196 |
| Table 137. Total Income Generated in Georgia from Marine Recreational Fishing in 2006 (in thousands of dollars)   | . 197 |
| Table 138. Total Employment Generated in Georgia from Marine Recreational Fishing in 2006 (employment is total jobs, expenditures are in thousands of dollars)  | . 198 |
| Table 139. Total Economic Impacts Generated in Georgia from Marine Recreational Fishing Trip Expenditures by Resident Status and Mode in 2006 (in thousands of dollars except employment is total jobs) | . 199 |
| Table 140. Federal and State Tax Impacts Generated in Georgia from Marine Recreational Fishing in 2006 (in thousands of dollars)  | . 200 |
| Table 141. Mean Expenditures by Mode and Resident Status in Louisiana in 2006   | . 201 |
| Table 142. Total Marine Recreational Fishing Expenditures in Louisiana by Resident Status in 2006 (in thousands of dollars)   | . 202 |
| Table 143. Total Economic Impacts Generated in Louisiana from Marine Recreational Fishing Expenditures by Resident Status in 2006 (in thousands of dollars except employment is total jobs)             | . 203 |
| Table 144. Total Sales/Output Generated in Louisiana from Marine Recreational Fishing in 2006 (in thousands of dollars)   | . 204 |
| Table 145. Total Value-Added Generated in Louisiana from Marine Recreational Fishing in 2006 (in thousands of dollars)  | . 205 |
| Table 146. Total Income Generated in Louisiana from Marine Recreational Fishing in 2006 (in thousands of dollars)   | . 206 |

| Table 147. Total Employment Generated in Louisiana from Marine Recreational Fishing in 2006 (employment is total jobs, expenditures are in thousands of dollars)  | 207 |
|---|-----|
| Table 148. Total Economic Impacts Generated in Louisiana from Marine Recreational Fishing Trip Expenditures by Resident Status and Mode in 2006 (in thousands of dollars except employment is total jobs)   | 208 |
| Table 149. Federal and State Tax Impacts Generated in Louisiana from Marine Recreational Fishing in 2006 (in thousands of dollars)  | 209 |
| Table 150. Mean Expenditures by Mode and Resident Status in Mississippi in 2006   | 210 |
| Table 151. Total Marine Recreational Fishing Expenditures in Mississippi by Resident Status in 2006 (in thousands of dollars)   | 211 |
| Table 152. Total Economic Impacts Generated in Mississippi from Marine Recreational Fishing Expenditures by Resident Status in 2006 (in thousands of dollars except employment is total jobs)               |     |
| Table 153. Total Sales/Output Generated in Mississippi from Marine Recreational Fishing in 2006 (in thousands of dollars)   | 213 |
| Table 154. Total Value-Added Generated in Mississippi from Marine Recreational Fishing in 2006 (in thousands of dollars)  | 214 |
| Table 155. Total income Generated in Mississippi from Marine Recreational Fishing in 2006 (in thousands of dollars)   | 215 |
| Table 156. Total Employment Generated in Mississippi from Marine Recreational Fishing in 2006 (employment is total jobs, expenditures are in thousands of dollars)  | 216 |
| Table 157. Total Economic Impacts Generated in Mississippi from Marine Recreational Fishing Trip Expenditures by Resident Status and Mode in 2006 (in thousands of dollars except employment is total jobs) | 217 |
| Table 158. Federal and State Tax Impacts Generated in Mississippi from Marine Recreational Fishing in 2006 (in thousands of dollars)  | 218 |
| Table 159. Mean Expenditures by Mode and Resident Status in North Carolina in 2006  | 219 |
| Table 160. Total Marine Recreational Fishing Expenditures in North Carolina by Resident Status in 2006 (in thousands of dollars)  | 220 |
| Table 161. Total Economic Impacts Generated in North Carolina from Marine Recreational Fishing Expenditures by Resident Status in 2006 (in thousands of dollars except employment is total jobs)            |     |
| Table 162. Total Sales/Output Generated in North Carolina from Marine Recreational Fishing in 2006 (in thousands of dollars)  | 222 |
| Table 163. Total Value-Added Generated in North Carolina from Marine Recreational Fishing in 2006 (in thousands of dollars)   | 223 |
| Table 164. Total Income Generated in North Carolina from Marine Recreational Fishing in 2006 (in thousands of dollars)  | 224 |

| Table 165. Total Employment Generated in North Carolina from Marine Recreational Fishing in 2006 (employment is total jobs, expenditures are in thousands of dollars)  | 225 |
|--|-----|
| Table 166. Total Economic Impacts Generated in North Carolina from Marine Recreational Fishing Trip Expenditures by Resident Status and Mode in 2006 (in thousands of dollars except employment is total jobs) | 226 |
| Table 167. Federal and State Tax Impacts Generated in North Carolina from Marine Recreational Fishing in 2006 (in thousands of dollars)  | 227 |
| Table 168. Mean Expenditures by Mode and Resident Status in South Carolina in 2006   | 228 |
| Table 169. Total Marine Recreational Fishing Expenditures in South Carolina by Resident Status in 2006 (in thousands of dollars)   | 229 |
| Table 170. Total Economic Impacts Generated in South Carolina from Marine Recreational Fishing Expenditures by Resident Status in 2006 (in thousands of dollars except employment is total jobs)               |     |
| Table 171. Total Sales/Output Generated in South Carolina from Marine Recreational Fishing in 2006 (in thousands of dollars)   | 231 |
| Table 172. Total Value-Added Generated in South Carolina from Marine Recreational Fishing in 2006 (in thousands of dollars)  | 232 |
| Table 173. Total Income Generated in South Carolina from Marine Recreational Fishing in 2006 (in thousands of dollars)   | 233 |
| Table 174. Total Employment Generated in South Carolina from Marine Recreational Fishing in 2006 (employment is total jobs, expenditures are in thousands of dollars)  | 234 |
| Table 175. Total Economic Impacts Generated in South Carolina from Marine Recreational Fishing Trip Expenditures by Resident Status and Mode in 2006 (in thousands of dollars except employment is total jobs) | 235 |
| Table 176. Federal and Sate Tax Impacts Generated in South Carolina from Marine Recreational Fishing in 2006 (in thousands of dollars)   | 236 |
| Table 177. Mean Expenditures by Mode and Resident Status in Texas in 2006  | 237 |
| Table 178. Total Marine Recreational Fishing Expenditures in Texas by Resident Status in 2006 (in thousands of dollars)  | 238 |
| Table 179. Total Economic Impacts Generated in Texas from Marine Recreational Fishing Expenditures by Resident Status in 2006 (in thousands of dollars except employment is total jobs)                        | 239 |
| Table 180. Total Sales/Output Generated in Texas from Marine Recreational Fishing in 2006 (in thousands of dollars)  | 240 |
| Table 181. Total Value-Added Generated in Texas from Marine Recreational Fishing in 2006 (in thousands of dollars)   | 241 |
| Table 182. Total Income Generated in Texas from Marine Recreational Fishing in 2006 (in thousands of dollars)  | 242 |

| Table 183. Total Employment Generated in Texas from Marine Recreational Fishing in 2006 (employment is total jobs, expenditures are in thousands of dollars)   | 243   |
|--|-------|
| Table 184. Total Economic Impacts Generated in Texas from Marine Recreational Fishing Trip Expenditures by Resident Status and Mode in 2006 (in thousands of dollars except employment is total jobs)  | . 244 |
| Table 185. Federal and State Tax Impacts Generated in Texas from Marine Recreational Fishing in 2006 (in thousands of dollars)   | . 245 |
| Table 186. Mean Expenditures by Mode and Resident Status in Alaska in 2006   | 247   |
| Table 187. Total Marine Recreational Fishing Expenditures in Alaska by Resident Status in 2006 (in thousands of dollars)   | . 248 |
| Table 188. Total Economic Impacts Generated in Alaska from Marine Recreational Fishing Expenditures by Resident Status in 2006 (in thousands of dollars except employment is total jobs)               | . 249 |
| Table 189. Total Sales/Output Generated in Alaska from Marine Recreational Fishing in 2006 (in thousands of dollars)   | . 250 |
| Table 190. Total Value-Added Generated in Alaska from Marine Recreational Fishing in 2006 (in thousands of dollars)  | . 251 |
| Table 191. Total Income Generated in Alaska from Marine Recreational Fishing in 2006 (in thousands of dollars)   | . 252 |
| Table 192. Total Employment Generated in Alaska from Marine Recreational Fishing in 2006 (employment is total jobs, expenditures are in thousands of dollars)  | 253   |
| Table 193. Total Economic Impacts Generated in Alaska from Marine Recreational Fishing Trip Expenditures by Resident Status and Mode in 2006 (in thousands of dollars except employment is total jobs) | . 254 |
| Table 194. Federal and State Tax Impacts Generated in Alaska from Marine Recreational Fishing in 2006 (in thousands of dollars)  | 255   |
| Table 195. Mean Expenditures by Mode and Resident Status in California in 2006   | 256   |
| Table 196. Total Marine Recreational Fishing Expenditures in California by Resident Status in 2006 (in thousands of dollars)   | 257   |
| Table 197. Total Economic Impacts Generated in California from Marine Recreational Fishing Expenditures by Resident Status in 2006 (in thousands of dollars except employment is total jobs)           | . 258 |
| Table 198. Total Sales/Output Generated in California from Marine Recreational Fishing in 2006 (in thousands of dollars)   | . 259 |
| Table 199. Total Value-Added Generated in California from Marine Recreational Fishing in 2006 (in thousands of dollars)  | . 260 |
| Table 200. Total Income Generated in California from Marine Recreational Fishing in 2006 (in thousands of dollars)   | . 261 |

| Table 201. Total Employment Generated in California from Marine Recreational Fishing in 2006 (employment is total jobs, expenditures are inn thousands of dollars)   | 262 |
|--|-----|
| Table 202. Total Economic Impacts Generated in California from Marine Recreational Fishing Trip Expenditures by Resident Status and Mode in 2006 (in thousands of dollars except employment is total jobs) | 263 |
| Table 203. Federal and State Tax Impacts Generated in California from Marine Recreational Fishing in 2006 (in thousands of dollars)  | 264 |
| Table 204. Mean Expenditures by Mode and Resident Status in Oregon in 2006   | 265 |
| Table 205. Total Marine Recreational Fishing Expenditures in Oregon by Resident Status in 2006 (in thousands of dollars)   | 266 |
| Table 206. Total Economic Impacts Generated in Oregon from Marine Recreational Fishing Expenditures by Resident Status in 2006 (in thousands of dollars except employment is total jobs)                   | 267 |
| Table 207. Total Sales/Output Generated in Oregon from Marine Recreational Fishing in 2006 (in thousands of dollars)   | 268 |
| Table 208. Total Value-Added Generated in Oregon from Marine Recreational Fishing in 2006 (in thousands of dollars)  | 269 |
| Table 209. Total Income Generated in Oregon from Marine Recreational Fishing in 2006 (in thousands of dollars)   | 270 |
| Table 210. Total Employment Generated in Oregon from Marine Recreational Fishing in 2006 (employment is total jobs, expenditures are in thousands of dollars)  | 271 |
| Table 211. Total Economic Impacts Generated in Oregon from Marine Recreational Fishing Trip Expenditures by Resident Status and Mode in 2006 (in thousands of dollars except employment is total jobs)     | 272 |
| Table 212. Federal and State Tax Impacts Generated in Oregon from Marine Recreational Fishing in 2006 (in thousands of dollars)  | 273 |
| Table 213. Mean Expenditures by Mode and Resident Status in Washington in 2006   | 274 |
| Table 214. Total Marine Recreational Fishing Expenditures in Washington by Resident Status in 2006 (in thousands of dollars)   | 275 |
| Table 215. Total Economic Impacts Generated in Washington from Marine Recreational Fishing Expenditures by Resident Status in 2006 (in thousands of dollars except employment is total jobs)               | 276 |
| Table 216. Total Sales/Output Generated in Washington from Marine Recreational Fishing in 2006 (in thousands of dollars)   | 277 |
| Table 217. Total Value-Added Generated in Washington from Marine Recreational Fishing in 2006 (in thousands of dollars)  | 278 |
| Table 218. Total Income Generated in Washington from Marine Recreational Fishing in 2006 (in thousands of dollars)   | 279 |

| Table 219. Total Employment Generated in Washington from Marine Recreational Fishing in 2006 (employment is total jobs, expenditures are in thousands of dollars)  | 280 |
|--|-----|
| Table 220. Total Economic Impacts Generated in Washington from Marine Recreational Fishing Trip Expenditures by Resident Status and Mode in 2006 (in thousands of dollars except employment is total jobs) | 281 |
| Table 221. Federal and State Tax Impacts Generated in Washington from Marine Recreational Fishing in 2006 (in thousands of dollars)  | 282 |
| Table 222. Mean Expenditures by Mode and Resident Status in Hawaii in 2006   | 284 |
| Table 223. Total Marine Recreational Fishing Expenditures in Hawaii by Resident Status in 2006 (in thousands of dollars)   | 285 |
| Table 224. Total Economic Impacts Generated in Hawaii from Marine Recreational Fishing Expenditures by Resident Status in 2006 (in thousands of dollars except employment is total jobs)                   | 286 |
| Table 225. Total Sales/Output Generated in Hawaii from Marine Recreational Fishing in 2006 (in thousands of dollars)   | 287 |
| Table 226. Total Value-Added Generated in Hawaii from Marine Recreational Fishing in 2006 (in thousands of dollars)  | 288 |
| Table 227. Total Income Generated in Hawaii from Marine Recreational Fishing in 2006 (in thousands of dollars)   | 289 |
| Table 228. Total Employment Generated in Hawaii from Marine Recreational Fishing in 2006 (employment is total jobs, expenditures are in thousands of dollars)  | 290 |
| Table 229. Total Economic Impacts Generated in Hawaii from Marine Recreational Fishing Trip Expenditures by Resident Status and Mode in 2006 (in thousands of dollars except employment is total jobs)     | 291 |
| Table 230. Federal and State Tax Impacts Generated in Hawaii from Marine Recreational Fishing in 2006 (in thousands of dollars)  | 292 |
| Table 231. Total Marine Recreational Fishing Expenditures in the U.S. in 2006 (in thousands of dollars)  | 294 |
| Table 232. Total Economic Impacts Generated in the U.S. from Marine Recreational Fishing Expenditures in 2006 (in thousands of dollars except employment is total jobs)                                    | 295 |
| Table 233. Total Sales/Output Generated in the U.S. from Marine Recreational Fishing in 2006 (in thousands of dollars)   | 296 |
| Table 234. Total Value-Added Generated in the U.S. from Marine Recreational Fishing in 2006 (in thousands of dollars)  | 297 |
| Table 235. Total Income Generated in the U.S. from Marine Recreational Fishing in 2006 (in thousands of dollars)   | 298 |
| Table 236. Total Employment Generated in the U.S. from Marine Recreational Fishing in 2006 (employment is total jobs, expenditures are in thousands of dollars)  | 299 |

| Table 237. Total Economic Impacts Generated in the U.S. from Marine Recreational        |       |
|---|-------|
| Fishing Trip Expenditures by Mode in 2006 (in thousands of dollars except employment    |       |
| is total jobs)  | . 300 |
| Table 238. Federal and State Tax Impacts Generated in the U.S. from Marine Recreational |       |
| Fishing in 2006 (in thousands of dollars)   | . 301 |

#### **ABSTRACT**

Marine recreational fishing is a popular outdoor leisure activity nationwide when measured by number of participants. The National Marine Fisheries Service estimates that 24.7 million saltwater anglers fished 127.2 million days in the coastal states of the U.S. in 2006. In this report, we quantify the level of fishing expenditures for these anglers within each coastal state and the U.S. as a whole. At the U.S. level, we estimate that saltwater anglers spent an estimated \$5.8 billion on trip-based expenditures (e.g., ice, bait, and fuel) and another \$25.6 billion on fishing equipment and durable goods (e.g., fishing rods, fishing tackle, and boats) in 2006. In the second exercise carried out for this study we conduct a regional input-output assessment to examine how those expenditures circulated through each state's economy as well as the economy of the entire U.S. We show that as angler expenditures filtered through the U.S. economy, they contributed an estimated \$82.3 billion in total sales, \$39.1 billion in value-added (i.e., contribution to gross domestic product), \$24.0 billion in income, and supported nearly 534 thousand jobs in the U.S.

#### INTRODUCTION

The National Marine Fisheries Service (NMFS) has been collecting marine recreational catch, effort, and participation data since 1979 in an effort to assess the influence of recreational fishing on fish stocks. With the passing of the Magnuson-Stevenson Fishery Conservation and Management Act (MSFCMA) in 1996, Congress additionally mandated the analysis of the economic impacts on fishing participants and coastal communities of management policies. In response, NMFS began to conduct a series of marine angler expenditure surveys in the coastal regions of the U.S. in 1998. The first surveys were administered in the Northeast Region in 1998, in the Southeast Region in 1999, and in the Pacific Region in 2000. The purpose of the survey efforts was to provide data to quantify recreational fishing expenditures and the economic impacts (i.e., effects) of the expenditures in each region and the U.S. as a whole. A separate publication for each region (Steinback and Gentner, 2001; Gentner, Price, and Steinback, 2001a; Gentner, Price, and Steinback, 2001b) summarized the survey results and provided state-level estimates of expenditures by marine recreational fishermen. In a fourth publication (Steinback, Gentner, and Castle, 2004), the data from the first three reports were used to assess the total economic impacts of anglers' saltwater expenditures within each of the regions and the U.S. overall.

The angler expenditure and impact estimates shown in those four reports provides policy analysts with information to assess the economic effects of recreational fishing activities to communities and fishery dependent and independent businesses. Angler expenditures and the economic impacts generated from the expenditures changes over time, however. As recreational fishing becomes increasingly regulated in the U.S. it essential that state and federal regulators have access to the most recent expenditure data available. In this report we show the results of the second endeavor by NMFS to collect and quantify marine recreational fishing expenditures and the economic impacts generated from angler expenditures. For this second round of marine angler expenditure surveys, data were collected from anglers fishing in all of the coastal states in the Nation in 2006. The results shown here provide updated estimates of angler expenditures and economic impacts for every coastal state in the Nation and the U.S. overall. At the U.S. level, we

estimate that saltwater anglers spent an estimated \$5.8 billion on trip-based expenditures (e.g., ice, bait, and fuel) and another \$25.6 billion on fishing equipment and durable goods (e.g., fishing rods, fishing tackle, and boats) in 2006. We also show that as these angler expenditures filtered through the U.S. economy, they generated an estimated \$82.3 billion in total sales, \$39.1 billion in value-added (i.e., contribution to gross domestic product), \$24.0 billion in income, and supported nearly 534 thousand jobs.

The report begins with a description of the survey sampling design and the completion statistics. The methods used to estimate mean angler expenditures, total angler expenditures, and economic impacts are shown next and then the expenditure and impact results are presented in four separate regional sections: the Northeast, Southeast, Pacific Coast, and Hawaii. Results for the entire U.S. are shown in a separate section. A number of statistical tests were conducted to examine the potential effects of non-response bias and survey mode differences and these findings are also discussed. The last section places the study results in context relative to the expenditure and impact estimates previously collected by NMFS and to angler expenditure estimates produced by the U.S. Fish and Wildlife Service (USFWS) in 2006. The last section also provides some concluding remarks regarding model assumptions and limitations.

#### DATA COLLECTION INSTRUMENTS

Across the U.S. there currently is no complete and consistent frame of saltwater anglers as some coastal states do not require a saltwater license. Therefore, this survey effort utilized a number of sampling frames. The Marine Recreational Information Program (MRIP) conducts an intercept creel survey in the state of Hawaii and in all of the states on the East and Gulf Coasts, excluding Texas. The MRIP survey platform represents the best, most consistent sample frame for saltwater anglers in states covered by the MRIP. Within the MRIP coverage area, an add-on to the intercept survey was used to collect expenditures resulting from the intercepted trip and to gather a frame for mailing a follow-up survey regarding annual durable expenditures. However, there are coverage gaps in the MRIP for collecting national level data as the entire West Coast, Texas, and Alaska are not covered. In those states, license frames were utilized to contact anglers via a mail survey regarding both trip and durable good purchases.

#### The MRIP

The MRIP consists of two independent and complementary surveys. These two surveys are stratified to provide independent estimates of catch, effort, and participation across states, fishing modes, and two month waves through each year. The fishing modes used for this stratification are: shore mode, private or rental boat mode, and party or charter boat mode. This method of stratification has proven useful for developing estimates annually or seasonally and it allows individual regions to easily add sample within strata to increase the precision of the estimates.

The first survey is an intercept survey of marine anglers at fishing access sites. This survey attempts to obtain a random sample of all marine recreational fishing trips. The MRIP maintains a list of over 6,000 sites in a master site list, which is continuously updated. Each of these sites is

ranked by an index of relative fishing pressure by mode, month, and weekday or weekend designation. For a given date, interviewers are assigned to a specific site and to a specific mode of fishing. Interviewers are also given two adjacent, alternate sites if a minimum number of interviews cannot be obtained at the original site assignment. Sampling for private/rental and party/charter modes is conducted after the angler's fishing day has been completed. Sampling for the shore mode may be conducted when at least two-thirds of the fishing for the day has been completed and the angler then estimates total trip effort.

The intercept sampling implies a three-stage-sampling framework. In stage one, a given site/day is randomly selected with probability of assignment proportional to the fishing pressure index of the site for that specific day Cochran (1977). The second stage involves the selection of angling parties, boatloads, groups, or individuals, at the assigned site. Finally, stage three involves possible sub-sampling among the angling parties selected in stage two. Selection of parties (stage 2) and sub-sampling among parties (stage 3) is assumed random with equal probabilities. This allows the use of self-weighting estimators to obtain mean catch-per-trip estimates for each species across all strata.

This intercept survey is a creel survey primarily used to estimate mean catch-per-trip by species. Data elements collected during the base part of the intercept survey include state, county, and zip code of residence, hours fished, primary area fished, target species, gear used, and days fished in the last two and 12 months. The creel portion of the survey collects length and weight of all fish species retained by the angler and the species and disposition of all catch not retained by the angler.

For a given stratum, estimates of mean catch-per-trip multiplied by an estimate of the total number of trips (effort) equals the total catch for that stratum. The effort estimates are obtained through the second part of this survey process; the telephone survey of coastal households. Residential households are sampled randomly using the random digit dialing technique as described by Groves et al. (1988). All anglers in the contacted household are identified, and each is asked about their fishing activity for the previous two-month period. Multiple attempts are made to contact identified anglers. This survey is used to estimate effort by coastal residents living in households with telephones. Ratios from the intercept survey are used to correct these effort estimates to account for non-coastal residents and coastal residents who do not have telephones, as those groups are not covered in the household sampling frame. Data elements collected for this survey include the number of trips in the last two months and the number of trips in the last 12 months. For trips in the last two months, trip dates, mode, time of return, and state of access are also collected.

In NMFS' previous angler expenditure data collection efforts an intercept add-on survey was used to collect a few basic demographic characteristics and a respondent telephone number. The telephone number was then used to contact the angler to collect trip and durable expenditure information via a telephone follow-up survey. To increase sample sizes for the trip expenditure data, the trip-level questions were moved to the intercept add-on survey. This change in methodology reduced standard errors, increasing the precision of the trip expenditure estimates.

The economic intercept survey (Appendix 1) obtained overnight trip information, from those on overnight trips, including number of days away from residence, number of days spent fishing, lodging expenses, and the purpose of the trip. All anglers were asked travel costs, days of fishing in last two months, fishing ability, boat ownership, and trip supply expenditures (bait, ice, refreshments, boat fees, etc.).

Interviewers attempted to collect trip expenditure data from every participant in the creel portion of the survey. In the states where the MRIP survey was conducted, a total of 110,719 economic add-ons were attempted and 99,755 contained at least a home zip code allowing the calculation of travel distance and private transportation expenditures (Table 1). Overall, 68,632 respondents (62.0%) completed the trip expenditure portion of the MRIP economic intercept survey and 20,679 of those respondents (30.1%) supplied a mailing address. Intercept survey participants supplying a mailing address were then sent a mail survey to obtain durable expenditure information.

#### **Mail Survey**

The MRIP mail follow-up survey was dedicated to the collection of durable expenditures, socioeconomic, and demographic data (Appendix 2). Expenditure data categories included semi-durable goods (tackle, rods, reels, line, etc.), durable goods (motor boats and accessories, non-motorized boats, boating electronics, mooring, boat storage, boat insurance and vehicles or homes) and angling accessories and multi-purpose items (magazines, club dues, saltwater angling specific clothing and camping gear). Also, the expenditure survey collected a set of socioeconomic and demographic variables.

The switch to a mail survey in 2006 eliminated a number of concerns associated with collecting durable expenditure data over the telephone, as was done in the first round of angler expenditure surveys conducted by NMFS. These concerns included recall of detailed durable expenditures during a short telephone survey, the growing prevalence of cell phone only households, and falling response rates for telephone surveys in general. To compare how this change in methodology may have affected the results, both mail and telephone surveys were administered in the state of Florida. Results of the side-by-side comparisons are reported below.

The mail survey followed a four contact methodology outlined in Dillman (2000) for MRIP intercepted anglers, Hawaii Commercial Marine License (CML) holders, and Texas saltwater license holders. The mailing sequence for these anglers included a pre-notification letter, a survey and cover letter, a reminder postcard, and a final survey and cover letter mailing. Hawaii CML holders were sampled because a CML can be purchased by recreational fishermen so that catch can be sold. Also, while the MRIP is conducted in Hawaii, the survey samples at lower sampling rates than on the mainland, and due to the nature of shore access on many of the islands, shore mode anglers can be difficult to contact. To augment the sample in Hawaii, the CML data base was utilized as well as voluntary angler sign-ups through tackle shops and various fishery events attended by NMFS personnel.

Mail survey questions in Hawaii were designed so that anglers holding permits that allow fish sales could be post stratified as commercial fishermen, expense fishermen, or recreational fishermen based on their survey responses. These questions included whether or not catch was ever sold or whether the fishermen chartered their boat for paying customers. A recreational fisherman was defined as a fisherman that had not sold any fish nor chartered their boat during the previous 12 months. Additional questions were asked regarding the percentage of income earned from the sale of fish or vessel charters and this data was used to separate commercial from expense fishermen. Generally, this post stratification followed Hamilton and Huffman's (1997) work with the Hawaiian small boat fleet. Only fishermen that did not sell fish nor conducted any charters in the previous year are included in the expenditure estimates.

A modification to Dillman's (2000) four contact methodology was required for saltwater license holders in California, Oregon, Washington, and Alaska. Anglers in these states purchase a combined saltwater/freshwater fishing license so a fifth contact was necessary to exclude anglers that only fished in fresh water. In California, names and addresses for the mailing were collected via the California's Recreational Fisheries Survey (CRFS) existing telephone survey of licensed anglers. Details of their surveying methodology are available on the Pacific States Marine Fisheries Commission web site (PSMFC 2008). In all license frame states, the sampling was conducted on a wave basis to correspond to the intercept survey and in an effort to capture seasonality in trip expenditures.

Additional sample augmentation was required in California as well. Saltwater anglers are exempt from licensure when fishing from a man made structure such as a pier or a jetty and a significant amount of fishing effort takes place on the state's jetties and piers. As such, they would never be contacted through the CRFS. Additionally, for-hire anglers are contacted infrequently during the CRFS telephone survey, prompting the CRFS to conduct intercept interviews in both the manmade shore and for-hire modes. As a result, the intercept portion of the CRFS was used to collect additional sample for the mail survey by collecting the names and addresses of participants intercepted in the shore and for-hire fishing modes.

In Oregon, Washington, and Alaska a brief telephone screening survey was conducted. State license files were used for the dialing. Phone numbers were validated and missing phone numbers found using a private phone number look-up service. A maximum of ten attempts were made to contact anglers. If license holders took a saltwater fishing trip in the previous 12 months in the state of licensure, the respondent was deemed eligible to participate in the mail survey and mailing address details were verified.

In California, the actual sampling protocol was controlled by the Pacific States Marine Fisheries Commission (PSMFC, 2008). In all other license frame states, sample was randomly drawn, stratified by resident status, every two months from the most recent version of the entire license database without replacement. These samples were drawn proportionally to effort occurring during the same period for the previous year or the latest year that effort was estimated for the state. The target sampling intensity was 10% of the licensed saltwater anglers, but because sampling targets were formulated using the previous year's license frame and because Oregon, Washington, and Alaska required a prescreening survey, actual sampling rates varied from that

target. Final wave sampling in all license frame states, besides California, was delayed until each state could provide their final and complete sample frame from 2006.

Survey versions were personalized based on the state of intercept or licensure, including framing of state specific questions and graphics. Otherwise, questions were identical for every intercept state. The license frame state versions were different from the intercept version only in that the trip expenditure questions were added to the mail survey in the license frame states (Appendix 3). In the license frame states, the trip expenditures were anchored to the most recent saltwater trip taken. All information collected through the MRIP intercept survey was collected in the license frame surveys in order to have similar data on the referent trip.

In total, 41,669 mail surveys were sent to anglers across the U.S. (Table 1). Approximately 9.0% of the surveys (3,758) were returned undeliverable, but almost 40% were completed and returned (16,317 surveys). Response rates were fairly consistent across states and generally favorable. One notable exception was Texas. In Texas, all licenses that allowed saltwater fishing were sampled. This included a large number of combination license holders (31.2%) that buy licenses that allow saltwater fishing along with freshwater fishing and/or hunting. A recent survey by Texas Parks and Wildlife Department indicates that only 55.1% of Super Combo and 43.5% of Senior Super Combo license holders actually fish in saltwater (Leitz, 2007). It is likely that any Texas combination license holder that did not fish in saltwater would not return the survey, explaining the low response rate in that state. To further explore potential non-response bias, a telephone survey of 10% of all non-respondents was conducted and the results are detailed below.

#### **METHODS**

#### **Angler Expenditures**

The surveys obtained information on total expenditures made during the trip that might involve multiple days and multiple participants. Therefore, information about party size and trip duration was collected so that trip expenditures could be estimated as per person, per day expenditures.

Data for all intercepted survey participants and all mail survey participants contained the home zip code of the participant. Round trip travel distance between the participant's home zip code and the actual latitude and longitude of the intercept site or the county of their most recent trip, in the case of license frame states, was calculated. The American Automobile Association's 2006 average variable cost of operating a vehicle (\$0.145/mile) was used to convert distance to private transportation expenditures. While all surveys asked the respondent to supply private transportation costs, missing values in the data set were replaced with the calculated value.

Respondents to expenditure surveys conducted through the mail often leave questions unanswered if no spending occurred for the item(s) of interest. This makes it difficult to determine whether the actual response should have been zero or the respondent skipped-over that portion of the survey. To avoid making assumptions about a respondent's intentions, screening questions were added to the survey for every grouping of expenditure categories. If a respondent answered the screening question in the affirmative for a particular group of expenditure items

(i.e., fishing tackle or gear), all subsequent missing responses for each of the individual expense items within that group were coded as zeros. For respondents that provided negative responses to the screening questions, all subsequent missing responses were coded as missing data.

All expenditure groupings included an "other" category allowing an open-ended response for expenditure type and amount. These verbatim responses were then re-coded an added into the appropriate expenditure categories.

Because all durable goods can be used for multiple activities, each expenditure grouping, or in some cases individual categories, included a question about the percent of time the goods purchased in the grouping or category were used for saltwater fishing. The percentage given was used to reduce the expenditure amount used for estimation. In the first round of expenditure surveys that NMFS conducted, respondents were instructed to provide expenditures only for those categories in which the goods purchased were used primarily for saltwater fishing. In order to stay consistent with this notion of primacy, if a respondent said the item was used less than 50% of the time for saltwater fishing, the expenditure amount was re-coded as a zero.

Intercept surveys designed to collect a random sample of trips, as in the MRIP, generally incur an avidity bias as more avid anglers have a higher likelihood of being sampled. If this avidity bias is present in the data it would not effect the estimation of anglers' daily trip expenditures since the intercept selection probability employed by the MRIP is uniform across fishing trips. However, the avidity bias could effect the fishing equipment and durable expenditure estimates to the extent they are correlated with avidity. The last round of expenditure studies conducted by NMFS (Steinback and Gentner 2001; Gentner et al 2001; Gentner et al 2001a) used the MRIP intercept survey approach to sample anglers and a positive relationship between avidity and expenditures was found and corrected for with a weight developed by Thomson (1991). For this study, we did not test for this bias, but assumed that it exists for the fishing equipment and durable good expenditures since our sample of anglers originated from the MRIP intercept survey. The same weight developed by Thomson (1991) was used to correct for the avidity bias.

In addition to the avidity bias weight, another weight was developed in both the MRIP and license frame states to account for differences between expected and actual fishing effort in 2006. In the MRIP states, intercept sampling is based on quotas developed using expected fishing effort during a two-month sampling period (i.e., wave). Expected fishing effort is simply the effort estimate for the same two-month wave in the previous year. To ensure that the trip-level expenditure estimates are based upon the actual effort distributions that occurred in 2006, each expenditure data point in a particular stratum (i.e., state, mode, wave, residency status) was weighted by the proportion of total estimated effort in 2006 occurring in that stratum. The next section provides a narrative of the effort and participation estimates used in this study.

In all license frame states, a similar weight was used because sampling levels were based on quotas developed using expected license sales during the sampling period. Expected license sales by sampling period were predicted from 2005 license sales rates. Since both trip and durable good expenditures were collected from mail surveys sent to license holders, all expenditure data points were weighted by the number of anglers sampled in a stratum divided by the total saltwater license sales that occurred in that stratum in 2006.

Outliers were removed from the data set by strata (resident status and state of intercept/licensure) by expenditure category. The decision rule for outliers allowed strata with low variances to remain intact while strata with high variances had outliers removed. Initial weighted mean estimates for all expenditures categories were generated using the Proc Surveymeans procedure in SAS (SAS 2000) and any strata/category combination with a proportion of standard error (PSE) greater than 20% had the upper 1% of its distribution truncated.

Statistical tests were conducted to examine the potential effects of non-response bias and survey mode differences. Firstly, to examine potential differences between non-respondents and respondents, 10% of the mail survey non-respondents were re-contacted by telephone and asked about their demographic characteristics and their expenditures on fishing gear, fishing tackle, and fishing rods and reels. Secondly, the follow-up expenditure survey was conducted using a mail survey this time instead of a telephone survey, primarily to enhance the ability of the respondent to look up and provide an accounting of detailed annual expenditures. To test the impact of this decision, half of the anglers surveyed in Florida were mailed a follow-up expenditure survey and half were contacted by telephone using the same survey instrument. Results of these tests are shown below.

For policy purposes, only those expenditures that generate economic activity matter. Angler purchases of used goods from private parties do not generate any economic activity and are considered transfer payments from one household to another. Respondents were asked if expenditures on boats, vehicles, and second homes were made new or used, from dealers or private parties, or were financed. If a boat, vehicle, or home was purchased new the entire purchase price was used for estimation. If any of these items were purchased used from a private party and not financed, the expenditure was not included. If the purchase was financed, regardless of whether used or new, financed charges were assumed to be 2% of the loan principal. To calculate the loan principal and the 2006 interest payment to the banking sector, microdata from the Consumer Expenditure Survey (CES) were used to calculate the average loan term, the average principal balance, and the average interest rate (CES 2006). Amortization equations were used to develop the additional categories for each respondent purchasing a financed vehicle, boat, or second home. Additionally, for second homes, the average U.S. property tax was obtained from the National Association of Homebuilders (NAHB 2007). Real estate commissions from home purchases were assumed to be 6%.

#### **Effort and Participation**

Total trip expenditures were developed by multiplying mean trip expenditures by category by total annual effort in each stratum (state, mode, two-month period, and residency status), and total durable expenditures were developed by multiplying mean durable good expenditures by category by total annual participation in each stratum (state, two-month period, and residency status). The MRIP generates effort and participation estimates at the stratum-level so those estimates were used in the calculations for all East Coast and Gulf Coast states, excluding Texas where the MRIP survey is not conducted (Table's 2 and 3). For Texas, all three West Coast states, Hawaii, and Alaska, estimates of angler effort and participation are typically not produced

at the stratum level so it was necessary to adjust the available data obtained from those states for this study. These adjustments are delineated below.

#### **Effort**

For Texas, survey data were used to estimate effort because the state of Texas does not produce annual effort estimates for all modes. The survey asked respondents to provide the number of trips taken in the last two months in each fishing mode and asked for the number of trips taken in the state of licensure in the previous year. The harmonic mean of 12-month avidity over the last year was calculated for Texas respondents by resident status. Harmonic means were expanded by the number of resident and non resident participants. Effort by mode in Texas was estimated by taking the weighted mean proportion of effort in each mode from the mail survey. The Texas effort estimates were vetted by the Texas Parks and Wildlife Department.

For the West Coast states, PSMFC estimates were used in this analysis (PSMFC 2008). However, the PSMFC estimates that were provided were not stratified by resident status so the data were adjusted so that we could distinguish between resident and non-resident effort. In California, the effort estimates were post-stratified by the weighted mean of avidity from residents and non-residents intercepted during the CRFS intercept survey. In Oregon and Washington, the resident/non-resident effort was post-stratified by the proportion of resident/non-resident license holders. This may be problematic as it assumes the trip taking profile of a resident is the same as that of a non-resident. However, no other data was available to make this stratification.

In Alaska, Alaska Department of Fish and Game effort estimates were used for this analysis (Jennings, 2008). MRIP effort estimates were utilized for the private boat and shore modes in Hawaii, and the for-hire effort estimates were obtained from the NMFS Pacific Islands Regional Office (Harman, 2007) since the MRIP does not provide estimates of effort for the for-hire mode in Hawaii.

#### **Participation**

Although the MRIP participation estimates were used when available, the MRIP non-resident participation estimates are not additive across states as it is impossible to know from MRIP data if a non-resident participant in one coastal state is resident or non-resident participant in another coastal state. Because of the inability to assess double counting in non-resident participation in each state, only resident participation was used to expand the means to the U.S. total expenditure estimate. This restriction likely results in an underestimate of U.S. participation and durable expenditures. For all license frames, participation estimates are considered lower bound estimates as each state has exemptions for various fishing types.

Texas has the following license exemptions: under 17 years of age; born before September 1, 1930; mentally disabled and participating in recreational fishing as part of a medically approved therapy supervised by hospital personnel; mentally retarded person under the direct supervision of a licensed angler; and veterans. Participation in Texas was estimated as the sum of saltwater

licenses sold plus a proportion of combination licenses sold. Texas recently completed a survey of combination license holders and found that 55.1% of regular combo and 43.5% of senior combination license holders fished in saltwater. These proportions were used to reduce the number of saltwater participants across these categories. It was also assumed that these percentages also held for the resident and non-resident all-water and lifetime license holders.

Estimating participation in California was a real challenge. The only exemption in their license laws is for anglers fishing from man-made structures, but it is a large exemption. For licensed anglers in California, participation was simply estimated as the sum of resident and non-resident licenses sold. For unlicensed man-made mode anglers in California, participation was estimated by taking state total effort estimates in the man-made stratum and applying the harmonic mean of 12-month avidity in strata from the intercept survey. The actual field questionnaire asked each intercepted angler about 12-month avidity in the district of California where the angler was intercepted. Therefore this estimation strategy assumes that the intercepted angler fished only within the district where they were intercepted. This in district question was new to the 2006 man-made intercept form. In previous years, 12-month avidity was asked at the statewide level and a comparison of the harmonic mean showed that there was very little change in the mean avidity pre- and post questionnaire change. These participation estimates were vetted by the state of California (Ryan 2007).

Oregon's license frame does not separate fresh and saltwater anglers and contains the following exemptions: 14 and younger; Oregon landowners fishing from their own property; and fishing within three miles of shore between Cape Falcon, Oregon and Leadbetter Point, Washington either an Oregon or Washington license is valid. As a result, the estimates of participation presented here are considered lower bound estimates. Participation was estimated by taking the proportion of residents and non-residents reporting saltwater fishing activity during the last 12 months during the screener survey conducted as described above. Averaged across all six two-month waves, 75.5% of Oregon license holders had participated in saltwater fishing in the previous 12 months, but only 5.8% of all license holders were willing to participate in the mail survey.

Washington's license frame does not separate fresh and saltwater anglers and contains the following exemptions: 14 and younger; and fishing within three miles of shore between Cape Falcon, Oregon and Leadbetter Point, Washington either an Oregon or Washington license is valid. Therefore, the estimates of participation presented here are again considered lower bound estimates. Participation was estimated by taking the proportion of residents and non-residents reporting saltwater fishing activity during the last 12 months during the screener survey conducted as described above. Averaged across all six two-month waves 84.0% of Washington license holders had participated in saltwater fishing in the previous 12 months, but only 15.0% of all license holders were willing to participate in the mail survey.

Finally, Alaskan participation was provided by the Alaska Department of Fish and Game (Jennings 2007). While Alaska provided saltwater participation estimates, a screener was still necessary to contact saltwater anglers. Averaged across all six two-month waves 93.5% of Alaska license holders had participated in saltwater fishing in the previous 12 months, but only 2.42% of all license holders were willing to participate in the mail survey.

For the remainder of this report, U.S. total participation (15.5 million) includes only resident participants to avoid potential double counting of non-resident participants. As a result, the U.S. total used here likely underestimates total participation in 2006. The actual number of saltwater fishing participants in 2006 in the U.S. is estimated to range between 15.5 million anglers (the summation of all state resident participants) and 24.7 million anglers (the summation of all state resident participates).

#### **Economic Impacts**

In addition to quantifying angler expenditures within each coastal state and the U.S. as a whole, the second exercise carried out for this study was a regional input-output assessment that examined how those expenditures circulated through each state's economy as well as the economy of the entire U.S. The economic contribution or impact of saltwater sportfishing extends well beyond simply measuring angler expenditures. Angler expenditures provide considerable income and employment in a wide range of manufacturing, transportation, and service sectors. The effects of these expenditures can be classified as: (1) direct, (2) indirect, or (3) induced. Direct effects occur when anglers spend money at retail and service oriented fishing businesses. Indirect effects occur when retail and service sectors purchase fishing supplies from wholesale trade businesses and manufacturers, and pay operating expenditures. These secondary industries, in turn, purchase additional supplies and this cycle of industry to industry purchasing continues until all indirect effects are derived from outside the region of interest (Steinback, Gentner, and Castle 2004). Payments for goods and services produced outside of the study area (i.e., outside state lines) are excluded because these effects impact businesses located in other regions. Induced effects occur when employees in the direct and indirect sectors make purchases from retailers and service establishments in the normal course of household consumption. The summation of the direct, indirect, and induced multiplier effects represent the total economic contributions or impacts generated from saltwater sportfishing expenditures to the overall regional economy. In this study, we provide total impact estimates for sales, value-added, income, employment, and taxes for each coastal state in the U.S. including aggregate estimates for the entire U.S.

Input-output modeling is an approach used to describe the structure and interactions of businesses in a regional economy. Input-output models are capable of tracking quantities and purchasing locations of expenditures by anglers, support businesses, and employees in both direct and indirectly affected industries. For a comprehensive description of the strengths and weaknesses of the input-output modeling technique see Miller and Blair (1985).

In the analyses presented here, a ready-made regional input-output system called IMPLAN Pro (Minnesota IMPLAN Group, Inc. 1997) was employed to estimate the economic contribution of marine recreational fishing to each coastal state in the US. The IMPLAN Pro system is a widely used, nationally recognized tool, providing detailed purchasing information for 509 industrial sectors.

State-level multiplier effects attributed to anglers' expenditures were estimated by multiplying the total value of each of the individual expense items (see Table 4 for list of items) that is spent within a particular state by the corresponding IMPLAN-generated multiplier. The IMPLAN Pro multipliers measure the total state-level sales, income, value-added, and employment change in each economic sector caused by a \$1 change in output in any particular sector. Therefore, the product of the expenditure values that are spent within a particular state with their matching IMPLAN-generated multiplier provides an estimate of the contribution of each particular expenditure item to the state economy.

Angler expenditures were allocated to IMPLAN sectors based on the sectoring scheme shown in Table 4. Expenditure categories that included more than one IMPLAN sector were not aggregated to avoid the biases associated with aggregating. Instead, the expenditure in the category was distributed to individual IMPLAN sectors based on the proportion of final demand in each sector in each state. While the survey asked for total grocery expenditures, the typical grocery or convenience store purchase includes a wide range of products. To allocate generic grocery expenditures to more accurately reflect the mix of products purchased, the Personal Consumption Expenditure (PCE) activity data base for grocery store purchases contained in IMPLAN was used. PCE activity data bases are created by the Bureau of Economic Analysis and represent national average expenditure patterns.

In IMPLAN, margins are used to convert the retail-level prices paid by anglers into appropriate producer values. Margins ensure that correct values are assigned to products as they move from producers, to wholesalers, through the transportation sectors, and finally on to retail establishments. Regional purchase coefficients (RPCs) reflect the proportion of a retail item that is manufactured within the state or region. RPCs were applied to the retail expenditure estimates to insure that imported goods were not included in the impact estimates.

The resident status stratification is carried through to the impact analysis. Spending by residents on marine recreational fishing generally affects the amount of money available to be spent on other leisure-related activities within a state. A decrease in resident angler expenditures may shift disposable income to other leisure sectors resulting in little overall net change to sales, value-added, income, employment, and taxes within a state. However, even though the overall net change may approach zero, resident angling expenditures support jobs that might not otherwise exist. On the other hand, non-resident angling expenditures contribute to an overall net increase in economic impacts. To address these differences, separate input-output models were constructed for residents and non-residents. Multipliers in the non-resident model are estimated using the base state data in IMPLAN. To avoid double counting of resident expenditures, a separate model was constructed and the total value of resident expenditures was removed from the final demand in each state before the multipliers were generated.

State-level impacts were estimated for sales, value-added, income, employment, and taxes. Sales reflect total dollar sales generated from expenditures by anglers in each state. Value-added represents the contribution recreational angling makes to gross domestic product. Income represents wages, salaries, benefits, and proprietary income generated from angler expenditures. Employment includes both full-time and part-time workers and is expressed as total jobs. Finally, taxes denote the income received by federal and state/local governments.

#### **RESULTS**

Anglers' expenditures and the economic impacts of those expenditures on each coastal state's economy are discussed in four separate regional sections: the Northeast, Southeast, Pacific Coast, and Hawaii. A fifth section shows the expenditure and impact results for the entire U.S. In each regional section, expenditures and impacts are shown by state and aggregate impacts across regions are provided in the U.S. section. Nine tables of results are shown for each state. The first table shows mean expenditures and standard errors by mode and resident status. The second table shows total expenditures by mode and resident status, as well as 95% confidence intervals for the expenditure estimates. The third table summarizes the total economic impacts attributable to recreational fishing by resident status displaying the direct, indirect, and induced impacts on sales, value-added, income, and employment for resident and non-resident anglers. Tables four through seven in each state separately detail the impacts on sales, value-added, income, and employment respectively by individual expenditure category. The eighth table displays the total economic impacts generated from saltwater fishing trip expenditures by fishing mode and resident status. This table excludes the impacts of fishing equipment purchases and other durable items that could be used for multiple trips since these could not be linked to a particular mode of fishing. The final table for each state shows the estimated revenue received by federal and state/local governments from angler purchases. The tax revenue estimates are based on data available in IMPLAN's social accounting matrix, which tracks monetary flows between industries and institutions such as households, government, investment, and trade. The rows of the table depict the types of tax payments and the institutions that receive them, while the columns represent the different institutions making each type of tax payment. Employee compensation, enterprise, and indirect business taxes are paid by businesses, while taxes on proprietary income and household expenditures are paid by individuals.

#### **Northeast Region**

#### **Expenditures**

Daily mean trip expenditures were generally higher for non-residents than residents in all of the coastal states in the Northeast (1<sup>st</sup> Table for each state). Non-resident anglers tended to travel further and were more inclined to take overnight fishing trips, requiring the use of lodging facilities. Resident anglers in New Hampshire fishing aboard for-hire boats and resident anglers in Connecticut, New Hampshire, and New York fishing from private or rental boats were the only groups of resident anglers to incur higher mean trip expenditures than their non-resident counterparts. The highest single mean trip expense for resident anglers in all of the Northeast coastal states was charter fees. The highest mean trip expense for non-residents was also charter fees in every state except in Maryland and Massachusetts where mean lodging fees exceeded all other trip expenditures.

In contrast to daily trip expenditures, resident anglers in every state but one (Maine) spent considerably more on fishing equipment and durable items in 2006, per angler, than out-of-state

anglers. The largest difference in durable expenditures across the two groups of anglers was for boat related purchases. Residents tended to spend significantly more, per angler, on boat purchases, boat accessories, and boat storage in all of the Northeast states except in Maine. Non-resident anglers fishing in Maine were estimated to spend more for boats and boating related items in Maine, on average, than residents of Maine.

Total resident expenditures on trip-related items exceeded the amount spent by non-residents in 6 of the 10 Northeast coastal states (CT, MD, NH, NJ, NY, and VA), even though mean daily expenses in those states were generally higher for non-residents (2<sup>nd</sup> Table for each state). This occurred because residents of those six states fished many more days than non-residents in 2006. Resident anglers in the remaining four Northeast states (DE, ME, MA, and RI) also fished more days than non-residents, but mean daily resident expenditures were considerably lower so total non-resident trip expenditures exceeded resident expenditures in those states.

In terms of total expenditures on fishing equipment and durable goods in 2006, resident anglers spent more than non-residents in 8 of the 10 Northeast coastal states. Non-residents fishing in Maine and Rhode Island spent more, in total, than their resident counterparts due mainly to higher boating and fishing vehicle expenditures in those states.

Across all of the Northeast coastal states, anglers fishing in New Jersey, Maryland, Virginia, Massachusetts, and New York exhibited the highest total expenditures in 2006 (i.e., the sum of trip, fishing equipment, and durable good purchases). Anglers fishing in these states spent between \$769 million and \$1.4 billion on marine recreational fishing in 2006. Total resident expenditures exceeded the amount spent by non-residents in all of the Northeast states except in Maine and Rhode Island.

#### **Economic Impacts**

Overall, the highest sales, value-added, income, and employment impacts were generated by angler expenditures in New Jersey (Table 63). The \$1.4 billion spent on retail good and services by anglers in New Jersey in 2006 generated \$1.6 billion in total sales within the state, \$830 million in value-added, \$523 million in income, and supported 9,814 jobs. New Jersey was followed by Maryland, New York, Massachusetts, and Virginia in generating sales, value-added, income, and employment.

A substantial portion of the items purchased by anglers, however, was imported into each state. As a result, many of the angler dollars spent in each coastal state impacted the economies of other states and countries. The amount lost to other regions can be calculated from the difference between the total expenditures and the direct sales impacts in the third and fourth table for each state. For instance, of the \$1.4 billion spent by anglers on all goods and services in New Jersey, only \$951 million (68%) directly affected the New Jersey economy (Table 63); \$441.5 million in goods and services were imported into the state in response to angler demands. Thus, on average, about 32 cents of every dollar spent by anglers in New Jersey leaves the state. This is the lowest level of import requirements for any Northeast coastal state. Across all Northeast coastal states,

the level of import requirements ranged from a low of 32 cents for every angler dollar spent in New Jersey to a high of 45 cents in Virginia.

Resident impacts were higher than those of non-residents in all of the Northeast coastal states except in Maine, Rhode Island, and Delaware. In Maine and Rhode Island, expenditures by non-residents generated the highest sales, value-added, income, and employment impacts (Tables 27 and 81). In Delaware, resident expenditures generated the highest sales, value-added, and income impacts, but non-resident expenditures generated about 40 more jobs than resident expenditures (Table 18). This is mostly due to the nature of non-resident expenditures in Delaware. Non-resident anglers in Delaware spent a substantial amount of money at restaurants, for groceries, charter fees, and for overnight lodging at hotels. The businesses that support these expenditures are highly labor intensive which translates into considerable employment impacts within the state of Delaware.

The most important expense categories in terms of generating impacts varied considerably by state (4<sup>th</sup>, 5<sup>th</sup>, 6<sup>th</sup>, and 7<sup>th</sup> tables shown for each state). The highest sales impacts were generated by purchases of used vehicles (CT), new vehicles (DE), lodging fees (ME and MA), new homes (MD), rods and reels (NH and RI), boat storage fees (NJ and NY), and new boats (VA). The highest value-added impacts were generated by the same expenditure categories in all of the Northeast states, except in New Hampshire and Rhode Island, where charter fees and private transportation costs produced more value-added effects. Additionally, the same expenditure categories that generated the highest sales impacts in each Northeast coastal state also created the highest income impacts in each state, except in New York, where second home maintenance costs produced the greatest income impacts. Lastly, in terms of total state-level employment generated from angler purchases, the most important expense categories were used vehicles (CT), food from restaurants (DE and RI), lodging fees (ME and MA), new homes (MD), charter fees (NH), rods and reels (NJ), second home maintenance (NY), and new boats (VA).

The impacts created by anglers fishing from private boats and from the shore were higher than those produced by party/charter boat fishing in all of the coastal states except New Hampshire (8<sup>th</sup> table shown for each state). In Maine, Maryland, Massachusetts and Rhode Island, shore mode impacts were higher than the private/rental boat mode. The sales, income, value-added, and employment impacts created by party/charter boat fishing and private/rental boat fishing were the highest in New Jersey, while the impacts generated from shore fishing were the highest in Massachusetts. Overall, angler trip expenditures in New Jersey generated more sales, income, value-added, and employment impacts than any other coastal state.

Federal taxes generated by angler purchases ranged from \$5 million in New Hampshire to \$141 million in New Jersey (9<sup>th</sup> table shown for each state). Revenue received by state/local governments varied from \$3 million in New Hampshire to a high of \$100 million in New Jersey. In total, angler expenditures in New Jersey generated the highest tax revenues of all the coastal states (\$242 million).

#### **Southeast Region**

#### **Expenditures**

Daily mean trip expenditures were generally higher for non-residents than residents in all of the Southeast coastal states (1<sup>st</sup> table shown for each state). Non-resident anglers tended to travel further and were more inclined to take overnight fishing trips, requiring the use of lodging facilities. Resident anglers in Georgia fishing aboard for-hire boats, resident anglers in Georgia and Mississippi fishing from private/rental boats, and resident anglers in Louisiana fishing from shore were the only groups of resident anglers to incur higher mean trip expenditures than their non-resident counterparts. The highest single mean trip expense for resident anglers in all of the Southeast coastal states was charter fees. The highest mean trip expense for non-residents was also charter fees in every state except in South Carolina and Georgia where mean lodging fees and private transportation costs, respectively, exceeded all other trip expenditures.

In contrast to average daily trip expenditures, resident anglers in every state spent considerably more on fishing equipment and durable items in 2006, per angler, than out-of-state anglers. The largest difference in durable expenditures across the two groups of anglers was generally for boat-related purchases. Residents tended to spend significantly more, per angler, on boat purchases, boat accessories, and boat storage in all of the Southeast states.

Total resident expenditures on trip-related items exceeded the amount spent by non-residents in 4 of the 8 Southeast coastal states (GA, LA, MS, and TX), even though mean daily expenses in those states were generally higher for non-residents (2<sup>nd</sup> table shown for each state). This occurred because residents of those four states fished many more days than non-residents in 2006. Resident anglers in the remaining four Southeast states (AL, FL, NC, and SC) also fished more days than non-residents, but mean daily resident expenditures were considerably lower so total non-resident trip expenditures exceeded resident expenditures in those states. In terms of total expenditures for fishing equipment and durable goods in 2006, resident anglers spent more than non-residents in all of the Southeast coastal states.

Across all of the Southeast coastal states, anglers fishing in Florida, Texas, Louisiana, and North Carolina exhibited the highest total expenditures in 2006 (i.e., the sum of trip, fishing equipment, and durable good purchases). Anglers fishing in those states spent between \$2.0 billion and \$16.7 billion on marine recreational fishing in 2006. Total resident expenditures exceeded the amount spent by non-residents in all of the Southeast states.

#### **Economic Impacts**

Overall, the highest sales, value-added, income, and employment impacts were generated by angler expenditures in Florida (Table 125). The \$16.7 billion spent on retail good and services by anglers in Florida in 2006 generated \$14.2 billion in total sales that remained within the state, \$7.6 billion in value-added, \$2.1 billion in income, and supported 55,643 jobs. Florida was

followed by Texas, North Carolina, and Louisiana in generating sales, value-added, income, and employment.

A substantial portion of the items purchased by anglers, however, was imported into each state. As a result, many of the angler dollars spent in each coastal state impacted the economies of other states and countries. The amount lost to other regions can be calculated from the difference between the total expenditures and the direct sales impacts in the third and fourth table for each state. For instance, of the \$3.2 billion spent by anglers on all goods and services in Texas, about \$2.3 billion (72%) directly affected the Texas economy (Table 179); \$887.4 million in goods and services were imported into the state in response to angler demands. Thus, on average, about 28 cents of every dollar spent by anglers in Texas leaves the state. This is the lowest level of import requirements for any Southeast coastal state. Across all Southeast coastal states, the level of import requirements ranged from a low of 28 cents for every angler dollar spent in Texas to a high of 52 cents in Florida.

Resident impacts were higher than those of non-residents in all of the Southeast coastal states except in North Carolina (3<sup>rd</sup> table shown for each state). In North Carolina, expenditures by non-residents generated the highest sales, value-added, income, and employment impacts even though resident expenditures were approximately \$66.4 million higher than non-residents (Table 161). This is because non-resident anglers in North Carolina spent considerably more than residents at service-oriented businesses within the state, such as restaurants, supermarkets, convenience stores, hotels, and for-hire fishing boats. Service-oriented businesses tend to generate higher economic impacts within a region than commodity-level purchases (i.e., fishing tackle purchases) because the entire demand for the services is supplied by local businesses. Whereas, commodity-level purchases usually require some level of imports to meet consumer demand. For instance, in North Carolina, of the \$86.4 million spent by anglers on fishing tackle in 2006, only about \$46.9 million was supplied by manufacturers within the state (Table 161). Approximately \$39.5 (46%) million was imported into the state to meet angler demands.

The most important expense categories in terms of generating impacts varied somewhat by state (4<sup>th</sup>, 5<sup>th</sup>, 6<sup>th</sup>, and 7<sup>th</sup> tables shown for each state). The highest sales impacts were generated by purchases of new boats (AL, FL, LA, and SC), boat storage (GA), vehicle maintenance (MS), and new homes (NC and TX). The highest value-added impacts were generated by the same expenditure categories in all of the Southeast states, except in Georgia and North Carolina, where new boat purchases and lodging costs produced more value-added effects. Additionally, the same expenditure categories that generated the highest sales impacts in each Southeast coastal state also created the highest income impacts in each state, except in Georgia, where new boat purchases produced the greatest income impacts. Lastly, in terms of total state-level employment generated from angler purchases, the most important expense categories were new boats (AL, FL, GA, LA, and SC), vehicle maintenance (MS), lodging fees (NC), and new homes (TX).

The impacts created by anglers fishing from private boats and from the shore were higher than those produced by party/charter boat fishing in all of the coastal states (8<sup>th</sup> table shown for each state). In South Carolina, North Carolina, and Alabama shore mode impacts were higher than private/rental boat mode. The sales, income, and employment impacts created by party/charter boat fishing and private/rental boat fishing were the highest in Florida, while the impacts

generated from shore fishing were the highest in North Carolina. Overall, angler trip expenditures in Florida generated more sales, income, and employment impacts than any other coastal state.

Federal taxes generated by angler purchases ranged from \$15 million in Georgia to \$1.2 billion in Florida (9<sup>th</sup> table shown for each state). Revenue received by state/local governments varied from \$11 million in Georgia to a high of \$867 million in Florida. In total, angler expenditures in Florida generated the highest tax revenues of all the coastal states (\$2.1 billion).

### **Pacific Coast Region**

### **Expenditures**

Daily mean trip expenditures were generally higher for non-residents than residents in the Pacific coastal states (1<sup>st</sup> table shown for each state). Non-resident anglers tended to have higher travel expenses and were more inclined to take overnight fishing trips, requiring the use of lodging facilities. However, resident anglers in California fishing from private/rental boats, resident anglers in Washington fishing aboard party/charter boats, and shore anglers residing in California and Oregon incurred higher mean trip expenditures than their non-resident counterparts. The highest single mean trip expense for resident anglers in all of the Pacific coastal states was charter fees. The highest mean trip expense for non-residents fishing in the Pacific states was also charter fees.

In terms of average expenditures on fishing equipment and durable items in 2006, non-residents spent more per angler in California and Oregon, and residents of Washington and Alaska spent considerably more on average than their non-resident counterparts. In California, maintenance costs for second homes was the primary driver behind higher average non-resident expenditures, and in Oregon the difference was mainly due to higher average expenditures for new vehicles purchased for fishing. In Washington and Alaska, where average resident expenditures were a great deal larger than non-resident outlays, the largest differences in average expenditures across the two groups of anglers was for new boats and vehicles.

Total resident expenditures on trip-related items exceeded the amount spent by non-residents in 3 of the 4 Pacific coastal states (CA, OR, and WA), even though mean daily expenses were generally higher for non-residents in those states, except in California (2<sup>nd</sup> Table for each state). This occurred because residents of those three states fished many more days than non-residents in 2006. In Alaska, non-resident anglers fished nearly as many days as resident anglers in 2006, and since their mean daily expenditures were so much higher total non-resident trip expenditures exceeded resident expenditures in Alaska.

In terms of total expenditures on fishing equipment and durable goods in 2006, resident anglers spent more than non-residents in all of the Pacific coastal states even though average expenditures, per angler, were higher for non-residents in California and Oregon. This occurred because resident participation was higher than non-resident participation in California and Oregon in 2006.

Across all of the Pacific coastal states, anglers fishing in California exhibited the highest total expenditures in 2006 (i.e., the sum of trip, fishing equipment, and durable good purchases). Anglers fishing in California spent an estimated \$3.0 billion on marine recreational fishing in 2006 (Table 196). Total resident expenditures exceeded the amount spent by non-residents in all of the Pacific coastal states except in Alaska.

### **Economic Impacts**

Overall, the highest sales, value-added, income, and employment impacts were generated by angler expenditures in California (Table 197). The \$3.0 billion spent on retail good and services by anglers in California in 2006 generated \$3.7 billion in total sales within the state, \$1.9 billion in value-added, \$1.3 billion in income, and supported 23,454 jobs. California was followed by Washington, Alaska, and Oregon in generating sales, value-added, income, and employment.

A substantial portion of the items purchased by anglers, however, was imported into each state. As a result, many of the angler dollars spent in each coastal state impacted the economies of other states and countries. The amount lost to other regions can be calculated from the difference between the total expenditures and the direct sales impacts in the third and fourth table for each state. For instance, of the \$3.0 billion spent by anglers on all goods and services in California, only \$2.0 billion (67%) directly affected the California economy (Table 197); \$1.0 billion in goods and services were imported into the state in response to angler demands. Thus, on average, about 33 cents of every dollar spent by anglers in California leaves the state. This is the lowest level of import requirements for any Pacific coastal state. Across all Pacific coastal states, the level of import requirements ranged from a low of 33 cents for every angler dollar spent in California to a high of 51 cents in Washington.

Resident impacts were higher than those of non-residents in all of the Pacific coastal states except in Alaska (3<sup>rd</sup> table shown for each state). In Alaska, expenditures by non-residents generated the highest sales, value-added, income, and employment impacts (Table 188).

The most important expense categories in terms of generating impacts varied across each state (4<sup>th</sup>, 5<sup>th</sup>, 6<sup>th</sup>, and 7<sup>th</sup> tables shown for each state). The highest sales impacts were generated from charter fees (AK), rods and reels (CA), new vehicles (OR), and new boats (WA). The highest value-added impacts were generated by the same expenditure categories in Alaska and Washington. In California, boat insurance generated the highest value-added impacts, and in Oregon license fees produced the single highest value-added impacts. The highest income impacts were generated by license fees (AK and OR), rods and reels (CA), and new boats (WA). Lastly, in terms of total state-level employment generated from angler purchases, the most important expense categories were charter fees (AK), rods and reels (CA), license fees (OR), and new boats (WA).

The impacts created by anglers fishing from party/charter boats were higher than those produced by anglers fishing from the shore or from private/rental boats in Alaska and California (Tables 193 and 202). Private/rental boat fishing generated more impacts in Oregon than the other two

modes of fishing and, in Washington, anglers fishing from the shore generated the highest level of impacts (Tables 211 and 220). The sales, income, value-added, and employment impacts created by party/charter boat fishing were the highest in Alaska, while the sales, value-added, and income impacts from private/rental boat fishing were the highest in California. Anglers fishing from private/rental boats in Alaska generated more employment than the other three Pacific coastal states. As for shore fishing effects, angler expenditures in California produced the highest sales, value-added, income, and employment impacts in the Pacific. Overall, angler trip expenditures in California generated more sales, income, and value-added impacts than the other coastal states, and the highest employment effects occurred in Alaska.

Federal taxes generated by angler purchases ranged from \$24 million in Oregon to \$317 million in California (9<sup>th</sup> table shown for each state). Revenue received by state/local governments varied from \$17 million in Oregon to a high of \$216 million in California. In total, angler expenditures in California generated the highest tax revenues of all the coastal states (\$534 million).

### Hawaii

### **Expenditures**

Daily mean trip expenditures were much higher for non-residents visiting Hawaii than for residents (Table 222). Non-resident anglers tended to travel further, use more public transportation, and were more inclined to require the use of lodging facilities. The highest single mean trip expense for resident anglers was boat fuel and the highest mean trip expense for non-residents was charter fees. Non-residents also spent a considerable amount on gifts and souvenirs, per angler, in Hawaii.

In contrast to anglers' expenditures in most other coastal states in the U.S., non-residents fishing in Hawaii spent more on fishing equipment and durable items in 2006, per angler, than residents. This is mainly due to higher average non-resident expenditures for license fees, camping equipment, boat accessories, and vehicle maintenance. Residents of Hawaii spent more, on average, for rods and reels, new vehicle purchases, and new home purchases.

Total resident expenditures on trip-related items exceeded the amount spent by non-residents in Hawaii, even though mean daily expenses were considerably higher for non-residents (Table 223). This occurred because residents of Hawaii fished many more days than non-residents in 2006. In terms of total expenditures on fishing equipment and durable goods in 2006, non-resident anglers spent more than residents of Hawaii. The sum of the trip, fishing equipment, and durable good purchases in Hawaii in 2006 equaled \$755.9 million.

### **Economic Impacts**

The \$755.9 million spent on retail good and services by anglers in Hawaii in 2006 generated \$772.8 million in total sales within the state, \$380.6 million in value-added, \$253.6 million in income, and supported 7,023 jobs (Table 224).

A substantial portion of the items purchased by anglers, however, was imported into Hawaii. As a result, many of the angler dollars spent in Hawaii impacted the economies of other states and countries. The amount lost to other regions can be calculated from the difference between the total expenditures and the direct sales impacts in Tables 224 and 225. For example, of the \$755.9 million spent by anglers on all goods and services in Hawaii, only \$475.5 million (63%) directly affected the Hawaii economy; \$280.3 million in goods and services were imported into the state in response to angler demands. Thus, on average, about 37 cents of every dollar spent by anglers in Hawaii leaves the state.

The economic impacts generated by resident and non-resident anglers in Hawaii were similar across the two groups of anglers in 2006. Expenditures by out-of-state anglers generated slightly more value-added, income, and employment in Hawaii than resident anglers in 2006, while resident expenditures generated more sales than non-resident outlays (Table 224).

The most important expense categories in terms of generating impacts were vehicle maintenance and rods and reels (Tables 225-228). The highest sales impacts were generated by purchases of rods and reels, and the highest value-added, income, and employment effects were created from expenditures for vehicle maintenance.

The impacts created by anglers fishing from shore were higher than those produced by party/charter boat fishing or private/rental fishing (Table 229). Lastly, Federal taxes generated by angler purchases amounted to \$56.2 million and the revenue received by state/local governments was \$48.6 million in 2006 (Table 230). In total, angler expenditures in Hawaii generated \$105.0 million in tax revenue in 2006.

### U.S.

### **Expenditures**

U.S. total expenditures, including trip and durable good expenditures were \$31.4 billion in 2006 (Table 231). Trip expenditures accounted for \$5.8 billion and durable good purchases made up \$25.6 billion of that total. The single largest trip expenditure in the U.S. was private transportation expenses at \$1.2 billion (Table 231). The single largest durable equipment expenditure was new boat purchases at \$6.8 billion.

The top five coastal states in terms of total expenditures were: Florida (\$16.7 billion), Texas (\$3.2 billion), California (\$3.0 billion), Louisiana (\$2.9 billion), and North Carolina (\$2.0 billion). As with the U.S. totals, durable good purchases drive the state totals as well. The top five coastal states in terms of durable good expenditures were: Florida (\$15.4 billion), California

(\$2.7 billion), Louisiana (\$2.6 billion), Texas (\$2.3 billion), and North Carolina (\$1.3 billion). The highest total trip expenditures were found in Florida (\$1.3 billion), Texas (\$915 million), North Carolina (\$709 million), New Jersey (\$358 million), and California (\$334 million).

### **Economic Impacts**

Saltwater angler expenditures in the U.S. generated \$82.3 billion in total sales, \$38 billion in value-added, \$24.0 billion in income, and supported 533,813 jobs (Table 232). Durable expenditures generated \$68.7 billion in total sales, \$31 billion in value-added, \$19.9 billion in income, and supported 425,217 jobs (Tables 233-236). Trip expenditures in the U.S. produced \$13.6 billion in total sales, \$7.1 billion in value-added, \$4.1 billion in income, and supported 108,596 jobs. To place the study results in context relative to the total income and employment generated in the U.S. in 2006, marine recreational fishing expenditures accounted for less than 0.5% of the total sales, 0.3% of total employment, 0.3% of total income, and 0.4% of total value-added existing in the nation.

Overall, U.S. fishermen spent over \$31 billion, but only about \$28 million remained in the country (89%); \$3.4 million in goods and services were imported into the U.S. in response to angler demands (Table 232). The most important durable good purchase, in terms of economic impacts generated in the country, was new boats (Tables 233-236). The most important trip impact category was private transportation (i.e., auto fuel). Lodging expenses also generated substantial economic impacts across the country.

Shore mode fishing in the U.S. generated the highest total sales, value-added, income, and employment followed by private/rental boaters and anglers fishing aboard party/charter boats (Table 237). Approximately \$6.0 billion in federal taxes and about \$4.0 billion in total state taxes was generated from saltwater angler expenditures in the U.S. in 2006 (Table 238).

### **Statistical Tests**

### **Non-Response**

To examine statistical differences between respondents and non-respondents, the demographic characteristics, fishing expenditures, and avidity of the mail survey participants were compared to the non-respondents that were successfully re-contacted by telephone. Differences in the continuous variables between respondents and non-respondents were tested using a Wald test in the Proc Surveyreg procedure in SAS (SAS 2000). For categorical variables both the Rao-Scott and Wald chi-squared tests were used in the Proc Surveyfreq procedure in SAS (SAS 2000). These procedures and tests were selected because they can be applied to weighted data, as was used in this study. The null hypothesis for the tests was no difference in means across the treatment variables.

No significant differences in means were found for the three expenditure categories that were compared across respondents and non-respondents (Table 5). The tests were generally

inconclusive across the demographic variables. No significant differences were found for age, ethnicity (under both the Rao-Scott and Wald test), gender (under both tests), and employment (under the Wald test). However, the null hypothesis of no difference in means between respondents and non-respondents was rejected for the variables education, income, and race under both the Rao-Scott and Wald test. The null hypothesis was also rejected for employment when using the Rao-Scott test and for 12-month avidity. It is difficult to draw much insight into these differences for a number of reasons. Language barriers may have limited minority participation in the non-response telephone survey since it was conducted only in English. Results indicate that fewer races besides white were represented among those that completed the non-response telephone survey. Race, education, and income also tend to be correlated so this may have introduced bias into the non-response telephone survey results. Further, in contrast to our expectations, participants in the mail survey had a mean 12-month avidity of 1.92 trips while the non-response telephone survey participants had a mean 12-month avidity of 4.95 trips. We expected that more avid anglers would generally be more likely to respond to the initial mail survey. In the end, because all of the durable expenditure responses that we tested were not statistically different, no additional weighting was undertaken.

### **Survey Mode Differences**

Statistical differences between expenditures and demographics collected through the mail versus those collected over the telephone in Florida were examined using the same Rao-Scott and Wald chi-squared tests described above. Of the 30 expenditure and demographic variables tested, 21 failed to reject the null of no significant difference in means with the results the same regardless of the categorical variable test used (Table 6). The expenditure categories found to be significantly different included: fishing gear (higher on phone), second home insurance (lower on phone), second home repair (lower on phone), vehicle purchase (higher on phone), and binocular purchase (higher on phone). For the demographic variables, 12-month avidity (lower on phone), education (higher on phone), ethnicity (Hispanic sample low on phone), and race (almost no non-white sample on phone) were statistically different.

While the test results showed no significant difference in means for the majority of the expenditure and demographic variables, the results are not definitive. Statistical difference tests perform more accurately with comparable sample sizes. While the mail survey in Florida met with a 53.4% success rate, the telephone survey met with a 5.1% success rate primarily due to bad telephone numbers collected during the intercept phase or initial refusal of the telephone number question during the field portion of the survey. A phone number look-up survey was used but little success was met. Interestingly, respondents were far more likely to supply a working mailing address. The resulting disparate sample sizes may have had an influence on the outcome of the statistical significance tests. The same holds true for the race variable where, as expected, the proportion of non-whites in the telephone sample was considerably lower than that contained in the mail survey sample.

### **DISCUSSION**

Overall, total U.S. expenditures in 2006 have increased 79% compared to the inflation adjusted estimates shown in Steinback, Gentner, and Castle (2004) for the U.S. in 2000. Further comparisons show an inflation adjusted increase in total U.S. trip expenditures of 36% and a 93% increase in total durable expenditures from 2000 to 2006. Although these increases seem inordinately large on the surface, the majority of the differences can be traced to a rise in angler effort and participation in the U.S. during this six year time period. According to MRIP estimates, effort increased 79% from 2000 to 2006 and participation increased 41% during this time period in the U.S. Thus, although total trip expenditures increased by 36%, effort rose by 79%, suggesting that mean expenditures per trip, at the U.S. level, actually declined from 2000 to 2006. Durable expenditures, on the other hand, were up 93% nationwide while participation only increased 41%. However, angler expenditures in Texas, Alaska, and Hawaii were not included in the expenditure estimates provided in Steinback, Gentner, and Castle (2004). If the comparison is made only across states included in both studies, the inflation adjusted increase in durable expenditures was 21%, less than the increase in participation from 2000 to 2006.

Another reason for the increase in total angler expenditures is that spending on durable goods has risen faster than inflation nationwide during this same period. The most recent data from the Bureau of Labor Statistic's Consumer Expenditure Survey (CES) shows expenditures on other transportation, which includes boats, increased 26% from 2000-2006 (CES 2006). Vehicle purchases remained level, but home expenditures rose 36%, mortgage balances increased 42%, and home values were up 98%. The later two statistics imply that homeowners were borrowing money from their homes to spend in the marketplace. Also, according to the National Marine Manufacturer's Association (NMMA) boat sales have increased 31% since 2000 (NMMA 2007). The NMMA estimated that sales of the three most popular fishing boats, outboard boats, sterndrive boats, and inboards increased 39%, 21%, and 5%, respectively, from 2000-2006. Total sales of these boats in 2006 (both new and used) was estimated to be \$19.1 billion, a 4% increase over 2005. Adding canoe and kayak purchases increases this total to \$19.3 billion. Total boat purchases in the U.S. in 2006, including new, used, and canoe and kayak purchases, was estimated to be \$6.9 billion. Purchases of boat accessories were estimated to have doubled in the last nine years, according to the NMMA, and reached \$2.8 billion in 2006. The estimated value of boat accessories purchased by U.S. anglers in this report is \$834 million. Overall, the estimated increase in angler expenditures from 2000-2006 seems to compare favorably with the NMMA findings.

A number of additional durable expenditure categories were added to the survey in 2006 as well. Instead of lumping tackle and other fishing gear into one category as was done in the 2000 survey (\$635 million in 2006 dollars), it was split into two categories for the 2006 survey (\$1.5 billion in combined expenditures). In the 2000 survey there was only one category for boat expenses with a total of \$3.8 billion spent nationwide in 2006 dollars after adjusting for inflation. For the 2006 survey, the boat expense category was separated into boat insurance, maintenance,

\_

<sup>&</sup>lt;sup>1</sup> The 2000 expenditure estimates shown in Steinback, Gentner, and Castle (2004) were adjusted to year 2006 dollars using the Bureau of Labor Statistics Consumer Price Index.

storage, and registration with a total of \$1.4 billion spent by anglers in 2006, far less than the previous estimate. Vehicle maintenance was only included on the Pacific Coast form previously (\$244 million) and this time maintenance and insurance were added to all forms with a total of \$1.3 billion in expenditures. Similarly for second homes, maintenance was only included on the Pacific Coast (\$30 million) in the 2000 survey and both insurance and maintenance were included this time for a total of \$452 million in expenditures. On balance, the 2006 inflation adjusted estimate across all these categories from the previous survey was \$4.7 billion and for the current survey it is \$4.6 billion suggesting the addition of these categories did not bias expenditures upward.

Two other methodological changes are worth noting. First, to produce the expenditure estimates from the 2000 survey, CES data were used to determine the proportion of new versus used boats, cars, and second homes, the proportion of these items purchased from private parties versus businesses, and the proportion of these items that were financed. For the 2006 survey, those questions were asked during the survey and the percentages calculated directly from the survey were higher for new purchases, dealer purchases, and financed purchases than either the CES values used before or the current CES values. This has the effect of increasing mean expenditures over the values that would have been used had this analysis relied on the CES data. Secondly, the 2000 survey asked respondents to only report expenditures on goods "primarily" used for saltwater fishing. This time, anglers were asked the percentage of time each expenditure item was used for saltwater fishing in the last year and those percentages were used to determine the value of the purchases associated with saltwater fishing. To attempt to follow the notion of primacy, only goods used more than 50% of the time in saltwater were included in the estimates. The effect of this change on the estimates is unknown.

The USFWS also collected expenditure data from saltwater anglers across the U.S. in 2006. Their data show that anglers across the U.S. spent a total of \$8.9 billion on saltwater fishing in 2006 (USFWS 2007), approximately 72% lower than our estimate of total angler expenditures in the U.S. (\$31.4 billion). Surprisingly, the USFWS's estimate of total trip expenditures in the U.S. (\$5.3 billion) is only 8.6% lower then our estimate (\$5.8 billion). For durable good purchases, however, the difference is far larger with the USFWS reporting \$3.6 billion in expenditures across the U.S. in 2006 compared to our estimate of \$25.6 billion.

There are three primary reasons why the expenditure estimates presented here are higher than those reported in the USFWS report. First, the durable expenditure estimates presented in this study are driven by MRIP participation estimates. For 2006, the MRIP participation estimates are generally over 3 times higher than the USFWS estimates in those states where both surveys were administered. The disparities are likely due to differences in sampling procedures. The USFWS estimates do not count participation by anglers under 16 years of age and do not fully account for license exemptions as the MRIP telephone survey does (Van Voorhees 2007). Also, the sampling rates used for this study were considerably higher than those used for the USFWS study and the MRIP survey was specifically designed to target only recreational saltwater anglers. In contrast, the USFWS targets freshwater anglers, saltwater anglers, hunters, and other recreational activities as an add-on to the decennial census. Lastly, our study contains spending estimates for far more expenditure categories than shown in the USFWS report. The saltwater expenditure categories missing from the USFWS report include: magazines, club dues, license fees, boat

purchases, boat accessories, boat registration, fishing vehicle purchase, fishing vehicle maintenance, fishing vehicle insurance, second home purchase, second home property taxes, second home real estate commissions, second home maintenance, and second home insurance.

At the U.S. level, it was difficult to estimate total angler participation. A resident participant from one state may also have fished in one or more other states or vice-versa. Summing resident and non-resident participation across all states would certainly have overstated participation at the U.S. level. Therefore, only resident participation summed across all of the coastal states was used to expand the durable good expenditure means to total durable expenditures in the U.S. As a result, the durable expenditure estimates shown in this report for the U.S. likely underestimate actual expenditures.

As total angler expenditures increased from 2000 to 2006 so did the economic activity generated from those expenditures. The total sales resulting from angler expenditures in the U.S. increased from \$36.7 billion in 2000<sup>2</sup> to \$82.3 billion in 2006. The total income produced from angler expenditures, after adjusting for inflation, rose from \$14.4 billion in 2000 to \$24.0 billion in 2006, and the total employment supported by angler expenditures increased from 349,119 to 533,813 across the U.S. Steinback, Gentner, and Castle (2004) did not provide estimates of value-added generated from angler expenditures. In 2006, we estimate that angler spending generated approximately \$38.1 billion in value-added across the U.S.

The majority of the changes in economic activity from 2000 to 2006 are simply due to an overall rise in angler expenditures during this time period. The rest of the differences are the result of structural changes in the economy and because of adjustments in the products and services purchased by anglers. The impact estimates shown in Steinback, Gentner, and Castle (2004) are based on 2000 IMPLAN data and since 2000 the linkages between businesses that support angler expenditures has changed. For this study we utilize 2006 IMPLAN data, so presumably any underlying structural changes in an economy, such as the mix of goods and services purchased by businesses that support angler expenditures, or in the proportions of goods and services purchased from local suppliers (i.e., RPCs), are reflected in the impact estimates shown here.

A comparison of Keynesian multipliers across the two studies provides an indication of the actual mathematical effect that structural changes in an economy and adjustments in the products and services purchased by anglers have had on the level of impacts generated from angler expenditures. Keynesian multipliers are defined as the ratio of total impacts to final expenditures and express the mathematical relationships between angler expenditures and the economic impacts generated from the expenditures (Archer 1984). While these multipliers are not shown here or in the Steinback, Gentner, Castle (2004) report, the astute reader will notice that at the U.S. level the aggregate output multiplier increased from 2000 to 2006 and the income and employment multipliers decreased during this time period. This means that because of structural changes in the U.S. economy and adjustments in the types of products and services purchased by anglers from 2000 to 2006, an average dollar of angler expenditure in 2006 generated comparatively greater total sales, but lower overall income and employment than in 2000. The outcome of these multiplier comparisons across states varies.

-

<sup>&</sup>lt;sup>2</sup> The 2000 sales estimate shown in Steinback, Gentner, and Castle (2004), \$30.5 billion, was converted to its 2006 equivalent using the Bureau of Labor Statistic's Consumer Price Index.

Keynesian multipliers can also be used to predict how changes in angler expenditures (increases or decreases) will affect sales, income, value-added, and employment in a region. To do this, one simply has to multiply the appropriate Keynesian multiplier (total impact/total expenditure) by the change. For example, an increase of \$100,000 in overall angler expenditures in California would yield a total increase in sales within the state of approximately \$122,200 (\$100,000 x (\$2.99 million/\$2.62 million)). Caution is advised, however, when using the expenditure and impact estimates shown in this report to make projections because the projections are based on a particular region's industrial structure in 2006 and if the outcome of an increase in angler expenditures is desired, it is must be assumed that there is sufficient productive capacity (i.e., labor and capital) within the region to satisfy an increase in angler expenditures.

The economic impact estimates shown in this report may underestimate the state-level effects associated with marine recreational fishing. Separate models were constructed for each state so the state-level impacts represent only those effects that occurred within the state of interest. Impacts generated through the imports of goods and services from other neighboring coastal states were not part of each individual state assessment. For example, if a retail store in Rhode Island sold fishing tackle that was manufactured in Massachusetts, the impacts associated with the production of the fishing tackle would not be included in the Rhode Island or the Massachusetts impact assessment. The associated wholesale, distribution, and retail mark-ups that occurred in Rhode Island were included in the Rhode Island impact assessment, but the portion attributable to tackle manufacturing was not included in the Massachusetts assessment since the effects were generated from angler purchases in Rhode Island. As such, the state-level impacts generated from angler expenditures in 2006 were likely higher than shown in this report for states that exported fishing-related commodities to other neighboring coastal states. These cross-state effect, however, are captured in the aggregate U.S. model.

Although input-output modeling is the most common approach for describing the structure and interactions of regional economies, it is prudent to be aware of its assumptions regarding linear production functions, constant relative prices, and homogenous sector output. These assumptions are of questionable validity, but are necessary in order to construct the technical coefficients used to determine the direct, indirect, and induced effects in an input-output model. In fact, Propst and Gavrilis (1987) considered these assumptions in their assessment of regional economic impact procedures and concluded that the input-output approach can satisfy the widest range of information needs at high precision levels if primary data are supplied for final demand estimates (i.e., collected directly from anglers as was done for this study).

Another caveat that deserves attention relates to the underlying purpose and use of input-output analysis. In particular, it is a positivistic model designed to identify patterns of transactions and the resource requirements and sector output requirements resulting from changes in economic activity. The input-output approach should not be considered a substitute for normative approaches such as benefit-cost analysis. Benefit-cost analysis seeks to determine whether resources are being put to their best use by examining the difference between total economic value and total costs. In the context of recreational fishing, total net economic value is generally defined as willingness to pay in excess of actual expenditures. Alternatively, input-output assessments reveal how actual expenditures affect economic activity within each sector of an economy.

It is difficult to compare the impacts generated from marine recreational fishing to those generated from commercial fishing and no attempt was made to do so here. Recreational impacts are often compared to the dockside value of commercial fisheries landings, but this comparison fails to recognize the value-added impacts associated with fish processors, wholesale fish dealers, and the retail markets where the commercial catch is sold to consumers. These forward linked sectors could add considerable sales, income, and employment impacts to those generated from commercial harvesting alone. Studies that attempt to compare the impacts generated from recreational fishing to those generated from the sale of seafood in commercial markets should attempt to incorporate all of the backward and forward linkages associated with the commercial harvesting of seafood. Recreational fishing may also generate additional sales, income, employment, and tax impacts through incidental purchases by non-fishing companions and the auxiliary expenditures that occur on trips that were part of a longer vacation. If these types of expenditures occur as a direct result of fishing, a case could be made that any comparison to the commercial sector should also include the impacts generated from these supplemental expenditures.

### REFERENCES

- Archer, H.B. 1984. Economic impact: misleading multiplier. *Annals of Tourism Research* 11:517-518.
- Cochran, W.G. 1977. Sampling Techniques, 3<sup>rd</sup> edn. Wiley, New York.
- CES. (Consumer Expenditure Survey). 2006. Consumer Expenditure Survey, Diary Survey. U.S. Department of Labor, Bureau of Labor Statistics.
- Dillman, D.A. 2000. *Mail and Internet Surveys: The Tailor Design Method*. 2<sup>nd</sup> edn. Wiley, New York.
- Gentner, B, M. Price, and S. Steinback 2001. Marine Angler Expenditures in the Southeast Region, 1999. U.S. Department of Commerce, NOAA Technical Memorandum NMFS-F/SPO-48.
- Gentner, B., M. Price, and S. Steinback 2001a. Marine Angler Expenditures in the Pacific Coast Region, 2000. U.S. Department of Commerce, NOAA Technical Memorandum NMFS-F/SPO-49.
- Groves, R.M., Biemer, P.P., Lyberg L.E., Massey J.T., Nichols, W.L. II, and Waksberg J. 1988. *Telephone Survey Methodology*. Wiley, New York.
- Hamilton, M.S. and S.W. Huffman 1997. Cost-Earnings Study of Hawaii's Small Boat Fishery 1995-1996. University of Hawaii, Joint Institute for Marine and Atmospheric Research. JIMAR Contribution 97-314. 104pp.
- Harman, B. 2007. Federal Register Notice: May 11, 2007 (Volume 72, Number 91). Page 26771. Department of Commerce, National Oceanic and Atmospheric Administration. 50 CFR Part 665. Docket No. 070427093-7093-01; I.D. 041807A.
- Jennings, G. 2008. Personal Communication. Alaska Department of Fish and Game.
- Leitz, J. 2007. Personal Communication. Human Dimensions Research Specialist. Texas Parks and Wildlife Department, Coastal Fisheries Division.
- Minnesota IMPLAN Group, Inc. 1997. IMPLAN professional: social accounting and impact analysis software. Minnesota IMPLAN Group, Inc., Minneapolis.
- NAHB (National Association of Home Builders). 2007. Effective Property Tax Rates. Online Data. Available at <a href="http://www.nahb.org/generic.aspx?genericContentID=35450">http://www.nahb.org/generic.aspx?genericContentID=35450</a>. Last accessed April 7<sup>th</sup>, 2008.

- NMMA (National Marine Manufacturers Association) 2007. 2006 Recreational Boating Statistical Abstract. Chicago, Illinois.
- Probst, D.B. and D.G. Gavrilis. 1987. Role of Economic Impact Assessment Procedures in Recreational Fisheries Management. *Transactions of American Fisheries Society* 116:450-460.
- PSMFC. 2008. Pacific States Marine Fisheries Commission. California Recreational Fisheries Survey Methods. Online Document <a href="http://www.recfin.org/lib//2006/CRFS">http://www.recfin.org/lib//2006/CRFS</a> Description Update June 2006.pdf. Last accessed April 7th, 2008.
- Ryan, C. 2007. Personal Communication. California Department of Fish and Game.
- SAS. 2000. SAS OnlineDoc®, Version 8. SAS Institute Inc.
- Steinback, S., B. Gentner, and J. Castle. 2004. Economic Impacts of Marine Recreational Angling in the United States. NOAA Professional Paper NMFS 2, 169 p.
- Steinback, S., and B. Gentner 2001. Marine Angler Expenditures in the Northeast Region, 1998. U.S. Department of Commerce, NOAA Technical Memorandum NMFS-F/SPO-47.
- Thomson, C.J. 1991. Effects of Avidity Bias on Survey Estimates of Fishing Effort and Economic Values. American Fisheries Society Symposium. 12:356-366.
- USFWS. 2007. U.S. Department of the Interior, Fish and Wildlife Service, and U.S. Department of Commerce, U.S. Census Bureau. 2006 National Survey of Fishing, Hunting, and Wildlife-Associated Recreation.
- Van Voorhees, D. 2007. Personal Communication. U.S. Department of Commerce, National Oceanic and Atmospheric Administration, National Marine Fisheries Service. Chief. Fisheries Statistics Division.

# APPENDIX I MRIP ECONOMIC INTERCEPT SURVEY

| 2006 SOCIO-ECONOMIC ADD-ON SURVEY (SEAS) - Region III (Macro MS Wor  | d Version)   |               | ON                          | IB NO.             | 0648-0052                     | (EXP. 11   | /30/07)      |   |
|--|--|---------------|-----------------------------|--------------------|-------------------------------|--|--------------|---|
|  | INTERVIEW TIME<br>(use 2400 clock)   |               |                             |                    |                               | this inter<br>completed                                      |              |   |
| 3. INTERVIEWER ID  | STATE CODE 8. COU  | NTV           | CODE                        |                    | 9. SITE C                     | ODE  |              |   |
| 4. YR/MO/DAY 2 0 0 6   | STATE CODE 8. COU<br>10. SEAS IN   |               |                             | TUS                | 9. SIIE C                     | ODE  |              |   |
| 5. INTERCEPT NO.   | 1 Fully Complete 2 Partially Comp  |               | 3 [<br>4 [                  | _                  | nitial Ref. of<br>ess than 16 |  |              | _ |
| In order to qualify for this survey, respondent must be at least 16 years of age. If yo years of age? If respondent is not at least 16 years of age, code q. 10 as 4 and ten                         |  | resp          | ondent's                    | age, ple           | ase ask: A                    | re you at I  | least 16     |   |
| <ol> <li>Is this fishing trip part of a longer trip in which you will spend at<br/>least one night away from your permanent or seasonal<br/>residence, or is this a one-day fishing trip?</li> </ol> | <ol> <li>Now I'd like to ask y<br/>this entire trip away<br/>each category, please<br/>many people shared</li> </ol> | from<br>se es | <u>home,</u> n<br>timate yo | ot just<br>our exp | the time s<br>enditures       | pent fishi<br>and tell u                                     | ing. For     |   |
| 1 One Day – Code q. 12, 13 8 Don't Know 8.14 as 998 – Don't Know 2 Longer 9 Refused  | Type of Expenditure  | L.            | Expendi                     | ture An            | nount                         |  | ı Paid<br>or |   |
| 2 Longer 9 Refused   | a. Auto/truck fuel   | \$            |                             | Ш                  | .00                           |  |              |   |
|  | b. Auto/RV rental  | \$            |                             |                    | .00                           |  |              |   |
| <ol> <li>How many nights will you be away from your residence on this<br/>trip?</li> </ol>   | c. Public transportation   | \$            |                             |                    | .00                           |  |              |   |
| No. of Nights  | d. Lodging   | \$            |                             |                    | .00                           |  |              |   |
| 998 Don't Know/Not applicable 999 Refused  | e. Food and drink<br>from grocery stores   | \$            |                             | П                  | .00                           |  |              |   |
| _  | f. Food and drink<br>from restaurants  | \$            |                             | П                  | .00                           |  |              |   |
| A Library days of this falls will are a finite fall  | g. Fishing tackle<br>bought for this trip  | \$            |                             | П                  | .00                           |  |              |   |
| 13. How many days of this trip will you go fishing?  No. of Days   | h. Balt  | \$            |                             | П                  | .00                           |  |              |   |
| 998 Don't Know/Not applicable  | I. Ice   | \$            |                             | $\Box$             | .00                           |  |              |   |
| 999 Refused  | j. Tournament/ derby/<br>jackpot fees  | \$            |                             | П                  | .00                           |  |              |   |
| 14. Did you make this trip <u>primarily</u> to go fishing?   | k. Parking/ access/<br>boat launching/<br>moorage fees   | \$            |                             |                    | .00                           |  |              |   |
| 1 Yes 8 Don't Know/Not applicable 2 No 9 Refused   | I. Gifts & souvenirs   | \$            |                             |                    | .00                           |  |              | _ |
|  | m. Other:  | \$            |                             | П                  | .00                           |  |              | _ |
|  | ASK ONLY IF MODE =   | PRIV          | ATE/REN                     | TAL                | $\dashv$                      |  |              | כ |
| <ol> <li>Including yourself, how many people are traveling together today?</li> </ol>  | n. Boat fuel   | \$            | $\perp$                     | $\sqcup$           | .00                           |  | Щ            |   |
| No. of People  | o. Boat rental   | \$            |                             |                    | .00                           |  |              | _ |
| 998 Don't Know/Not applicable  | p. Party, charter, or  | П             | CH, or HE                   | 3<br>              |                               |  |              | J |
| 999 Refused  | guide fees   | \$            | $\perp$                     | Ш                  | .00                           | $  \; \; \; \; \; \; \; \; \; \; \; \; \; \; \; \; \; \; \;$ | Ш            |   |
| 16. Including yourself, how many people flahed today?  | q. Fish filleting fee<br>paid to charter<br>operator or crew   | \$            |                             | Ш                  | .00                           |  |              |   |
| No. of People  998 Don't Know/Not applicable   | r. Processing,<br>freezing, or shipping<br>paid to processing<br>company   | \$            |                             |                    | .00                           |  |              |   |
| 999 Refused 1  | <ol> <li>What percentage of<br/>in (state of intercept</li> </ol>  | t)?           | expenditu<br>entage         | гез уо             | u just desc                   | ribed we   | re made      | a |
|  |  | (now)         | Not applic                  | able               |                               |  |              |   |
|  | 999 Refuse   | d             |                             |                    |                               |  |              |   |
| 19. I appreciate your time for this interview. Would you be willimore detailed data on your fishing expenditures?  | ing to participate in a ma   | ill foli      | ow-up su                    | irvey to           | collect                       |  |              |   |
| 1 Yes  |  |               |                             |                    |                               |  |              |   |
| 2 No/Don't know/Refused  |  |               |                             |                    |                               |  |              |   |
| <ol> <li>May I please have your name and mailing address? (Please<br/>who are willing to participate in the follow-up survey.)</li> </ol>  | e record malling address   | for A         | ALL respo                   | ondent             | В                             |  |              |   |
| Name:  |  |               |                             |                    |                               |  |              |   |
|  |  |               |                             |                    | _                             |  |              |   |
| Address:   |  |               |                             |                    | _                             |  |              |   |


City/Town: \_\_\_\_\_\_ State: ZIP Code:

## **APPENDIX II**

## MRIP MAIL FOLLOW-UP SURVEY


(Massachusetts Form)

# 2006 Massachusetts Saltwater Fishing Expenditure Survey



How much do you spend on saltwater recreational fishing?

Your response is important!



Quastions? E-mail Brad.Gentner@nood.gov



Questions? e-mail us at Brad.Gentner@noaa.gov

### Section A: Your Sport Fishing Activities

In this section we ask you about saltwater fishing trips in general. A fishing trip is defined as any portion of a day spent fishing. Saltwater is defined as the open ocean or any portion of a bay, sound, or river that is saltwater or brackish water. Except when asked, please do not include any information for other household members or other fishing party members. When completing the questionnaire please print clearly.

| A1 | How many years have you                                     | been saltwater recreat  | ional fishing?                 |                |
|----|---|-------------------------|--------------------------------|----------------|
|    | # of Years  |                         |                                |                |
| А3 | During the past two months water in Massachusetts (ple      |                         |                                | er and fresh-  |
|    | # of Days S   | Saltwater               | _# of Days Freshwater          |                |
| А3 | During the past two months<br>Massachusetts from:           | s, how many saltwater t | fishing trips have you taken i | in             |
|    | Beach or be   | ank                     | _ Privately owned boat         |                |
|    | Pier bridge   | dock or letty           | _ Charter, party, or head bo   | pat            |
| A4 | During the past year (last 1 fishing in the following state |                         |                                | ter            |
| -  | Alabama   | Alaska                  | California                     | Connecticut    |
| -  | Delaware  | Florida                 | Georgia                        | Hawaii         |
| -  | Louisiana   | Maine                   | Maryland                       | Massachusetts  |
|    | Mississippi   | New Hampshire           | New Jersey                     | New York       |
|    | North Carolina  | Oregon                  | Rhode Island                   | South Carolina |
|    | Texas   | Virginia                | Washington                     |                |
| 2  | Other (please spec  | ify:                    | )                              |                |
|    |   |                         |                                |                |

Questions? call Brad Gentner at 1.301.713.2328

3

### Section B: Tackle, Equipment and Durable Fishing Expenditures

In this section we want to know about your expenditures on fishing tackle, related equipment, and large durable items like boats, vehicles and vacation homes purchased during the last year, defined as the previous 12 months. Please keep the following in mind when answering these questions:

- We are looking for your personal expenditures. If you shared the purchase of an item, please only give us the amount you personally paid.
- We are interested in items used for saltwater recreational fishing. Many of these items have multiple uses. Please indicate the percent of time the item was used for saltwater recreational fishing.
- We are interested in where the items were purchased. For tackle and
  equipment purchases made during the past 12 months please indicate the percent
  purchased in Massachusetts, and for the large durable items you purchased please
  indicate the state where the expenditure was made.
- · Please round all expenditures to the nearest dollar.

| BI | During the la | st 12 months, did yo | ou spend any money on fishing tackle or fishing gear? |
|----|---------------|----------------------|---|
| ,  | Yes           | □No ■                | Please skip to question B2 on the next page           |

Approximately how much money have you PERSONALLY spent on the following items of fishing tackle in the last 12 months? Please indicate the percentage purchased in Massachusetts and the percentage of each category used for saltwater fishing.

| Type of<br>Expenditure  | Personal<br>Expenditure | %Purchased in<br>Massachusetts<br>(0% - 100%) | %Used for<br>Saltwater<br>Fishing<br>(0% - 100%)? |
|---|-------------------------|---|---|
| Rods, poles, reels, and components for rodmaking  | \$,00                   | %   | %   |
| Tackle (lures, hooks, leaders,<br>sinkers, flies and fly tying supplies,<br>fishing line, etc.) | \$00                    | %   | %   |
| Gear (tackle boxes, nets, bait containers, knives, gaffs, etc.)                                 | \$00                    | %   | %   |

Questions? e-mail us at Brad.Gentner@noaa.gov

Approximately how much money have you PERSONALLY spent on the following items in the last 12 months? Some of these items have multiple uses other than saltwater fishing. Please indicate the percentage purchased in Massachusetts and the percentage of time the equipment was used for saltwater recreational fishing.

| Type of<br>Expenditure   | Personal<br>Expenditure | %Purchased in<br>Massachusetts<br>(0% - 100%) | % Used for<br>Saltwater<br>Fishing<br>(0% - 100%) |
|--|-------------------------|---|---|
| Camping equipment (sleeping bags, packs, tents, etc.)  | \$00                    | %   | %   |
| Special saltwater fishing clothing (foul weather gear, boots, waders, masks, wetsuits, etc.)         | \$00                    | %   | %   |
| Binoculars, field glasses, etc.  | \$00                    | %   | %   |
| Magazine, newspaper, and electronic<br>subscriptions devoted to saltwater<br>recreational fishing    | \$00                    |   |   |
| Processing or taxidermy fees   | \$00                    | %   | %   |
| Dues or contributions to national,<br>state, or local recreational fishing<br>clubs or organizations | \$00                    | %   | %   |
| Saltwater licenses or fees   | \$00                    |   |   |
| Other (please specify):  | \$00                    | %   | %   |

Questions? call Brad Gentner at 1.301.713.2328

| Yes No Please skip to question B4 on the next page   |
|--|
| B3.α Approximately what percentage of the time are your boats used for saltwater recreational fishing?   |
| %  |
| B3.b How long is the boat you use most often for saltwater recreational fishing?   |
| Feet   |
| B3.c Is the boat you use most often motorized?   |
| YesHorsepower  |
| B3.d Approximately how much money have you PERSONALLY spent on boats and boating accessories in the last 12 months? Please indicate the state where the expenditure was made, indicate if the item was financed, indicate whether the purchase was new or used, and indicate whether the purchase was from a broker/dealer or private party. |

| Type of<br>Expenditure                                | Personal<br>Expenditure | State Where<br>Expenditure<br>Occurred | Purchase<br>Financed<br>Yes or No?<br>(check one) | Purchased<br>New or<br>Used?<br>(check one) | ker/Dealer or                      |
|---|-------------------------|--|---|---|------------------------------------|
| Motor boat and accessories<br>purchased with the boat | \$00                    |  | Yes ☐<br>No ☐                                     | New ☐ □                                     | Broker/Dealer ☐<br>Private Party ☐ |
| Non-motorized boat (canoe, kayak)                     | \$00                    |  | Yes 🗌<br>No 🗎                                     | New ☐ I<br>Used ☐                           | Broker/Dealer ☐<br>Private Party ☐ |
| Boat accessories pur-<br>chased separate from boat    | \$00                    | l ——                                   | Yes ☐<br>No ☐                                     | New □<br>Used □                             | Broker/Dealer ☐<br>Private Party ☐ |
| Boat mooring/storage                                  | \$00                    |  |   |   |                                    |
| Boat/trailer maintenance                              | \$00                    |  |   |   |                                    |
| Boat /trailer license and registration                | \$00                    |  |   |   |                                    |
| Boat insurance  | \$00                    |  |   |   |                                    |

Questions? e-mail us at Brad.Gentner@noaa.gov

| B4 | Do you own a vehicle (truck, beach bug<br>terrain vehicle or ATV, truck camper, etc<br>ational fishing? |  |
|----|---|--|
|    |   | ease skip to question B5 on<br>e next page |
|    | B4.a Approximately what percentage recreational saltwater fishing?                                      | e of the time do you use this vehicle for  |
|    | %   |  |

B4.b Approximately how much money have you PERSONALLY spent on your vehicle used for saltwater recreational fishing in the last 12 months? Please indicate the state where the expenditure was made, indicate if the item was financed, indicate whether the purchase was new or used, and indicate whether the purchase was made from a dealer or a private party.

| Type of<br>Expenditure   | Personal<br>Expenditure | State Where<br>Expenditure<br>Occurred | 1 III all CCu |                 | Broker/Dealer<br>or Private<br>Party? (check<br>e) one) |
|--|-------------------------|--|---------------|-----------------|---|
| Purchase of a vehicle (truck,<br>beach buggy, motorhome or<br>RV, travel trailer, all terrain<br>vehicle or ATV, etc.)used for<br>saltwater recreational fishing | \$00                    |  | Yes  <br>No   | New ☐<br>Used ☐ | Broker/Dealer ☐<br>Private Party ☐                      |
| Repair and maintenance for<br>vehicles used for<br>saltwater recreational<br>fishing   | \$00                    | :                                      |               |                 |   |
| Insurance for vehicles used<br>for saltwater recreational<br>fishing   | \$00                    | Fi                                     |               |                 |   |

Questions? call Brad Gentner at 1.301.713.2328

| B5 | Do you own a cabin or second home that is ever used for saltwater recreational fishing?   |
|----|---|
|    | Yes No Please continue with section C on the next page  |
|    | B5.α Approximately what percentage of the time do you use this second home for recreational saltwater fishing?  |
|    | %   |
|    | B5.b In which state is your second home located?  |
|    |   |
|    | Approximately how much money have you PERSONALLY spent on your cabin or second home that you use for saltwater recreational fishing in the last 12 months? Please indicate if the item was financed, indicate whether the purchase was new or used, and indicate whether the purchase was made from a real estate agent or a private party. |

| Type of<br>Expenditure   | Personal<br>Expenditure | Financed<br>Yes or No?<br>(check one) | New or<br>Used?<br>(check one | Real Estate<br>Agent or<br>Homeowner?<br>(check one) |
|--|-------------------------|---------------------------------------|-------------------------------|--|
| Purchase of a cabin or sec-<br>ond home used for saltwater<br>recreational fishing | \$00                    | Yes  No                               | New□<br>Used□                 | Real Estate Agent                                    |
| Repair, and maintenance<br>for homes used for<br>saltwater recreational<br>fishing | \$00                    |                                       |                               |  |
| Insurance for homes used<br>for saltwater recreational<br>fishing                  | \$00                    |                                       |                               |  |

Questions? e-mail us at Brad.Gentner@noaa.gov

### Section C: About You and Your Household

Different types of anglers may have different expenditure patterns. The following questions will help fishery managers understand spending across different types of anglers. The information you provide will remain strictly confidential, and you will not be identified with your answers.

| earned how to fish? |   |
|---------------------|---|
| se specify:         | )                                       |
|                     | Uncle Female cousin Male cousin Husband |

Questions? call Brad Gentner at 1.301.713.2328

| 2  |              | <u> </u>                             |  |
|--|--------------|--------------------------------------|--|
| What is the highest level of education you have completed?  Less than 9th grade  | 2            |                                      |  |
| Less than 9th grade  | 3            |                                      |  |
| Some high school (no diploma) College graduate (bachelor degree) High school graduate (including GED) Advanced, Professional, or doctoral degree Associates degree or technical school  What best describes your employment status? Please check all that apply.  Employed full-time Student (part-time) Employed part-time Student (full-time) Full time homemaker Unemployed Retired Other (specify) | 6 Wha        | at is the highest level of education | on you have completed?                       |
| High school graduate (including GED) Advanced, Professional, or doctoral degree or technical school  What best describes your employment status? Please check all that apply.  Employed full-time Student (part-time)  Employed part-time Student (full-time)  Full time homemaker Unemployed  Retired Other (specify)   | L            | ess than 9th grade.                  | Some college (no degree)                     |
| Associates degree or technical school  What best describes your employment status? Please check all that apply.  Employed full-time Student (part-time)  Employed part-time Student (full-time)  Full time homemaker Unemployed  Retired Other (specify)   | S            | iome high school (no diploma)        | College graduate (bachelor degree)           |
| What best describes your employment status? Please check all that apply.    Employed full-time   | H            | High school graduate (including GE   | ED) Advanced, Professional, or doctoral degr |
| Employed full-time Student (part-time)  Employed part-time Student (full-time)  Full time homemaker Unemployed  Retired Other (specify)  |              |                                      |  |
| Employed part-time Student (full-time)  Full time homemaker Unemployed  Retired Other (specify)  | <b>y</b> Wha | at best describes your employm       | ent status? Please check all that apply.     |
| Full time homemaker Unemployed Retired Other (specify)   |              | Employed full-time                   | Student (part-time)                          |
| Retired Other (specify)  |              |                                      |  |
|  |              |                                      |  |
| <b>B</b> What is your ethnic background?   |              | Retired                              | Other (specify)                              |
| What is your ethnic background?  |              |                                      |  |
| What is your ethnic background?  |              |                                      |  |
|  | _            | 2 A 200 N V 12                       |  |

Questions? e-mail us at Brad.Gentner@noaa.gov

| C9  | What is your race (please mark all that apply)?   |
|-----|---|
| 9   | White American Indian or Alaska Native  |
|     | ☐ Black/African American ☐ Native Hawaiian or Other Pacific Islander ☐ Asian                                |
|     |   |
| E.  |   |
| C10 | About how many hours do you work per week?  |
|     | Hours   |
|     |   |
| 7   | Which of the following categories best describes your household's total annual income before taxes in 2004? |
|     | Less than \$10,000 S50,000 - \$74,999   |
|     | \$10,000 - \$14,999 \$75,000 - \$99,999   |
|     | S15,000 - \$24,999 S100,000 - \$149,999   |
|     | \$25,000 - \$34,999 \$150,000 - \$199,999   |
|     | \$35,000 - \$49,999 \$200,000 or more   |

## Thank You for Participating!

Please use the space below to make any additional comments you may have. If you have any questions regarding the survey, please call 1.301.713.2328 or e-mail brad.gentner@noaa.gov

| Send me a copy of the results. Please include your name and address. |         |  |  |  |  |
|--|---------|--|--|--|--|
|  | Name    |  |  |  |  |
|  | Address |  |  |  |  |
|  |         |  |  |  |  |
|  |         |  |  |  |  |

CMB Control 6045-0032 expires 9.0050. Not-Missianching any other provisions of the law; no person in required to respond to, nor what any person be explained to a person by the failure to comply with a collection of information subject to the requirement of the Paperwork Fractation Act, unless that collection of information displays a currently vaid CABB Control Number. Public reporting burden for this survey is estimated to envise 30 minutes per response, including the time for reviewing interactions; searching existing data current, gathering and maintaining the data needed and completing and reviewing the collection of information. Send comments regarding that burden estimate or any other expect of this collection of information, including suggestions for reducing the families. Burden in the person of the person of information, including suggestions for reducing the families.

Questions? e-mail us at Brad.Gentner@noaa.gov

MA


12

## **APPENDIX III**

## LICENSE FRAME MAIL SURVEY


(Oregon Form)

## 2006 Oregon Saltwater Fishing Expenditure Survey



How much do you spend on saltwater recreational fishing?

Your response is important!



Quastions? E-mail Brad.Gentner@noad.gov

### Section A: Your Most Recent Oregon Sport Fishing Trip

In this section we ask you about your most recent saltwater fishing trip in Oregon. A fishing trip is defined as any portion of a day spent fishing. Saltwater is defined as the open ocean or any portion of a bay, sound, or river that is saltwater or brackish water. Except when asked, please do not include any information for other household members or other fishing party members. When completing the questionnaire please print clearly.

| Al  | What was the date of your most recent saltwater fishing trip in Oregon?   |          |
|-----|---|----------|
| 9   | Month Day Year  |          |
| A2  | On this saltwater fishing trip, did you fish from a?  Party/charter boat Shore (beach, bank, jetty, pier) Private boat Don't know Rental boat |          |
| A3  | Did you target any particular fish ≈pecies on this trip?  Yes No Please skip to question A4   |          |
|     | Please list the species you targeted. Do not include fish you caught but did not target.  | get.     |
|     | 2   |          |
|     | What was the nearest city/town in Oregon to where you launched your boat, cast your line fi<br>shore, or boarded a charter boat on this trip? | rom      |
| Δ5  | City: Did you take time off from work without pay in order to take this trip?   |          |
| W.  | Yes No  |          |
| A6  | Including yourself, how many people traveled together on this trip?   |          |
| 1.0 | # of People   |          |
| A7  | Including yourself, how many people traveling with you went fishing on this trip?   |          |
| 4   | # of People   |          |
|     | Was your fishing in Oregon part of a longer trip in which you spent at least one night away for residence?                                    | rom your |
|     | Yes No Please skip to question A9   |          |
|     | How many nights were you away from where you live on this trip? Nights  |          |
|     | How many days of this trip were spent fishing?  |          |
|     | Days (please count partial days as full days)   |          |
|     | Of the days you did not go fishing, how many days did you spend participating in another recreation activity?                                 |          |
|     | Days (please count partial days as full days)  Did you take this trip primarily to go fishing?  Yes No  |          |
|     | Questions? e-mail us at Brad.Gentner@noaa.gov 2   |          |

Approximately how much money did you PERSONALLY spend during THIS TRIP? Please tell us how many people your expenditure paid for, do not include any costs paid by others and round to nearest dollar.

|                 | Type of Expenditure   | Trip<br>Expenditure | Number of People<br>You Paid For |
|-----------------|---|---------------------|----------------------------------|
| Ę               | Auto/truck fuel   | \$<br>.00.          |                                  |
| ransportation ( | Auto/RV rental  | \$<br>.00           |                                  |
| odsu            | Airfare or other public transport                                     | \$<br>.00           |                                  |
| Ē               | Other:  | \$<br>.00           |                                  |
| _               | Lodging (trailer parks, campgrounds, hotels, motels, B&B, etc.)       | \$<br>.00           |                                  |
| Food/Lodging    | Food and drink from grocery or convenience stores                     | \$<br>.00           |                                  |
| odile           | Food and drink from restaurants and bars                              | \$<br>.00           |                                  |
| F.              | Other:  | \$<br>.00.          |                                  |
|                 | Party, charter, or guide fees (including tips)                        | \$<br>.00           |                                  |
|                 | Fish filleting fee paid to charter operator or<br>crew                | \$<br>.00           |                                  |
|                 | Processing, freezing, or shipping fee paid to fish processing company | \$<br>.00           |                                  |
| A 7. A 10.      | Fishing tackle (bought or rented for this trip)                       | \$<br>.00           |                                  |
| Related         | Bait  | \$<br>.00           |                                  |
| 8               | Ice   | \$<br>.00           |                                  |
| <b>B</b>        | Fishing tournament, jackpot or derby<br>entry fees                    | \$<br>.00           |                                  |
| Fishing         | Boat fuel, lubricants, and repairs                                    | \$<br>.00           |                                  |
| L               | Moorage, launch, or haul out fees for this trip                       | \$<br>.00           |                                  |
|                 | Parking or site access fees   | \$<br>.00           |                                  |
|                 | Gifts/souvenirs   | \$<br>.00           |                                  |
|                 | Other:  | \$<br>.00           | 0 0 0<br>0 0                     |

| A10 | What percentage of YOUR MOST RECENT FISHING TRIP expenditures were made in Oregon? |
|-----|--|
|     | % purchased in Oregon  |

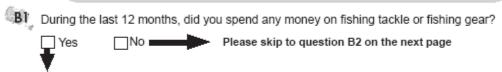
Questions? call Brad Gentner at 1.301.713.2328

| All How many years have                    | ve you been saltwater recr | eational fishing?                                 |                         |
|--|----------------------------|---|-------------------------|
| # of                                       | Years                      |   |                         |
|  | months, how many days ha   | ave you spent fishing in saltwat<br>iull days)?   | er and fresh-           |
| # of                                       | Days Saltwater             | # of Days Freshwater                              |                         |
| A13 During the past two i                  | months, how many days ha   | ave you spent saltwater fishing                   | in                      |
| Bead                                       | th or bank                 | Privately owned boat                              |                         |
| Pier.                                      | bridge, dock or jetty      | Charter, party, or head bo                        | pat                     |
|  | ease count partial days as | ve you spent fishing in saltwate<br>full days)?   |                         |
| # of [                                     | Days                       |   |                         |
| A15 Please allocate your following states: | total number of days of sa | Itwater fishing from the questio                  | n above to the          |
| Alabama                                    | Alaska                     | California  | Connecticut             |
| Delaware                                   | Florida                    | Georgia   | Hawaii                  |
| Louisiana                                  | Maine                      | Maryland  | Massachusetts           |
| Mississippi<br>North Carolin               | New Hampshire              | 하다 보면 그 사람들은 사람들은 사람들은 사람들은 사람들은 그렇게 그렇게 다 살아 있다. | New York South Carolina |
| Texas                                      | Virginia                   | Washington  |                         |
| Other (please                              | e specify:                 | )   |                         |

### Section B: Tackle, Equipment and Durable Fishing Expenditures

In this section we want to know about your expenditures on fishing tackle, related equipment, and large durable items like boats, vehicles and vacation homes purchased during the last year, defined as the previous 12 months. Please keep the following in mind when answering these questions:

- We are looking for your personal expenditures. If you shared the purchase of an item, please only give us the amount you personally paid.
- We are interested in items used for saltwater recreational fishing. Many of these items have multiple uses. Please indicate the percent of time the item was used for saltwater recreational fishing.
- We are interested in where the items were purchased. For tackle and
  equipment purchases made during the past 12 months please indicate the percent
  purchased in Oregon, and for the large durable items you purchased please indicate
  the state where the expenditure was made.
- · Please round all expenditures to the nearest dollar.



Approximately how much money have you PERSONALLY spent on the following items of fishing tackle in the last 12 months? Please indicate the percentage purchased in Oregon and the percentage of each category used for saltwater fishing.

| Type of<br>Expenditure  | Personal<br>Expenditure | %Purchased in<br>Oregon<br>(0% - 100%) | %Used for<br>Saltwater<br>Fishing<br>(0% - 100%)? |
|---|-------------------------|--|---|
| Rods, poles, reels, and components for rodmaking  | \$,00                   | %                                      | %   |
| Tackle (lures, hooks, leaders,<br>sinkers, flies and fly tying supplies,<br>fishing line, etc.) | \$00                    | %                                      | %   |
| Gear (tackle boxes, nets, bait containers, knives, gaffs, etc.)                                 | \$00                    | %                                      | %   |

Questions? call Brad Gentner at 1.301.713.2328

Approximately how much money have you PERSONALLY spent on the following items in the last 12 months? Some of these items have multiple uses other than saltwater fishing. Please indicate the percentage purchased in Oregon and the percentage of time the equipment was used for saltwater recreational fishing.

| Type of<br>Expenditure   | Personal<br>Expenditure | %Purchased In<br>Oregon<br>(0% - 100%) | % Used for<br>Saltwater<br>Fishing<br>(0% - 100%) |
|--|-------------------------|--|---|
| Camping equipment (sleeping bags, packs, tents, etc.)  | \$00                    | %                                      | %   |
| Special saltwater fishing clothing (foul weather gear, boots, waders, masks, wetsuits, etc.)         | \$00                    | %                                      | %   |
| Binoculars, field glasses, etc.  | \$00                    | %                                      | %   |
| Magazine, newspaper, and electronic<br>subscriptions devoted to saltwater<br>recreational fishing    | \$00                    |  |   |
| Processing or taxidermy fees   | \$00                    | %                                      | %   |
| Dues or contributions to national,<br>state, or local recreational fishing<br>clubs or organizations | \$00                    |  |   |
| Saltwater licenses or fees   | \$00                    |  |   |
| Other (please specify):  | \$00                    | %                                      | %   |

Questions? e-mail us at Brad.Gentner@noaa.gov

| В3 | Do you personally own one or more boats that are ever used for saltwater recreational fishing?  |
|----|---|
|    | Yes No Please skip to question B4 on the next page  |
|    | B3.α Approximately what percentage of the time are your boats used for saltwater recreational fishing?  |
|    | %   |
|    | B3.b How long is the boat you use most often for saltwater recreational fishing?Feet  |
|    | B3.c Is the boat you use most often motorized?  Yes Horsepower  No  |
|    | Approximately how much money have you PERSONALLY spent on boats and boating accessories in the last 12 months? Please indicate the state where the expenditure was made, if the item was financed, whether the purchase was new or used, and whether the purchase was from a broker/ dealer or private party. |

| Type of<br>Expenditure                                | Personal<br>Expenditure | State Where<br>Expenditure<br>Occurred | Purchase<br>Financed<br>Yes or No?<br>(check one) | Purchased<br>New or<br>Used?<br>(check one) | ker/Dealer or                      |
|---|-------------------------|--|---|---|------------------------------------|
| Motor boat and accessories<br>purchased with the boat | \$00                    |  | Yes ☐<br>No ☐                                     | New □ □<br>Used □                           | Broker/Dealer ☐<br>Private Party ☐ |
| Non-motorized boat (canoe, kayak)                     | \$00                    |  | Yes 🗆<br>No 🗆                                     | New ☐ I<br>Used ☐                           | Broker/Dealer ☐<br>Private Party ☐ |
| Boat accessories pur-<br>chased separate from boat    | \$00                    |  | Yes ☐<br>No ☐                                     | New □<br>Used □                             | Broker/Dealer ☐<br>Private Party ☐ |
| Boat mooring/storage                                  | \$00                    |  |   |   |                                    |
| Boat/trailer maintenance                              | \$00                    |  |   |   |                                    |
| Boat /trailer license and registration                | \$00                    |  |   |   |                                    |
| Boat insurance  | \$00                    |  |   |   |                                    |

Questions? call Brad Gentner at 1.301.713.2328

| B4 | Do you own a vehicle (truck, beach buggy, motorhome or RV, travel trailer, all terrain vehicle or ATV, truck camper, etc.) that is ever used for saltwater recreational fishing? |
|----|--|
|    | Yes No Please skip to question B5 on the next page   |
|    | B4.a Approximately what percentage of the time do you use this vehicle for recreational saltwater fishing?   |
|    | %  |

Approximately how much money have you PERSONALLY spent on your vehicle used for saltwater recreational fishing in the last 12 months? Please indicate the state where the expenditure was made, if the item was financed, whether the purchase was new or used, and whether the purchase was made from a dealer or a private party.

| Type of<br>Expenditure   | Personal<br>Expenditure | State Where<br>Expenditure<br>Occurred         | I IIIaiiccu | New or<br>Used?<br>(check on | Broker/Dealer<br>or Private<br>Party? (check<br>e) one) |
|--|-------------------------|--|-------------|------------------------------|---|
| Purchase of a vehicle (truck,<br>beach buggy, motorhome or<br>RV, travel trailer, all terrain<br>vehicle or ATV, etc.)used for<br>saltwater recreational fishing | \$00                    | 15   | Yes  <br>No |                              | Broker/Dealer 🗌<br>Private Party 🗍                      |
| Repair and maintenance for<br>vehicles used for<br>saltwater recreational<br>fishing   | \$00                    | ( <u>,                                    </u> | 9           |                              |   |
| Insurance for vehicles used<br>for saltwater recreational<br>fishing   | \$00                    | 9 <u>2 3</u>                                   | 9           |                              |   |

Questions? e-mail us at Brad.Gentner@noaa.gov

| B5 <sub>,</sub> | Do you own a cabin or second home that is ever used for saltwater recreational fishing?  |
|-----------------|--|
|                 | Yes No Please continue with section C on the next page   |
|                 | <b>B5.ci</b> Approximately what percentage of the time do you use this second home for recreational saltwater fishing?   |
|                 | %  |
|                 | <b>B5.b</b> In which state is your second home located?  |
|                 | 20.5   |
|                 | B5.c Approximately how much money have you PERSONALLY spent on your cabin or second home that you use for saltwater recreational fishing in the last 12 months? Please indicate if the item was financed, whether the purchase was new or used, and whether the purchase was made from a real estate agent or a private party. |

| Type of<br>Expenditure   | Personal<br>Expenditure | Financed<br>Yes or No?<br>(check one) | New or<br>Used?<br>(check one | Real Estate<br>Agent or<br>Homeowner?<br>(check one) |
|--|-------------------------|---------------------------------------|-------------------------------|--|
| Purchase of a cabin or sec-<br>ond home used for saltwater<br>recreational fishing | \$00                    | Yes  No                               | New 🗌                         | Real Estate Agent Homeowner                          |
| Repair, and maintenance<br>for homes used for<br>saltwater recreational<br>fishing | \$00                    |                                       |                               |  |
| Insurance for homes used<br>for saltwater recreational<br>fishing                  | \$00                    | į.                                    |                               |  |

Questions? call Brad Gentner at 1.301.713.2328

## Section C: About You and Your Household

Different types of anglers may have different expenditure patterns. The following questions will help fishery managers understand spending across different types of anglers. The information you provide will remain strictly confidential, and you will not be identified with your answers.

| CI   | Are you?   |                            |                                      |
|------|--|----------------------------|--------------------------------------|
|      | Male Female  |                            |                                      |
| C2   | What year were you born? Year:   |                            |                                      |
| Dec. | real   |                            |                                      |
| C3   | How old were you when you l  |                            |                                      |
|      | Age:   |                            |                                      |
|      |  |                            |                                      |
| C4   | Who taught you how to fish?  |                            |                                      |
|      | Mother/stepmother  | Aunt                       | Female friend (peer)                 |
|      | ☐ Father/stepfather<br>☐ Sister  | Uncle Female cousin        | ☐ Male friend (peer)<br>☐ Girlfriend |
|      | ☐ Brother<br>☐ Grandmother   | Male cousin                | Boyfriend                            |
|      | Grandfather  | ☐ Husband<br>☐ Wife        |                                      |
|      |  | e specify:<br>ase specify: |                                      |
|      |  | y:                         |                                      |
|      |  |                            |                                      |
| CE   | Discourse that the state of the |                            |                                      |
| 400  | Please list the top three reason.  1   |                            |                                      |
|      | 2.   |                            |                                      |
|      | 3  |                            |                                      |
|      |  |                            |                                      |

Questions? e-mail us at Brad.Gentner@noaa.gov

| C6 What is the highest level of education you have completed?                             |
|---|
| Less than 9th grade Some college (no degree)  |
| Some high school (no diploma) College graduate (bachelor degree)                          |
| High school graduate (including GED) Advanced, Professional, or doctoral degree           |
| Associates degree or technical school   |
|   |
|   |
| C7 What best describes your employment status? Please check all that apply.               |
|   |
| Employed full-time Student (part-time)  Employed part-time Student (full-time)            |
|   |
|   |
| Retired Other (specify)   |
|   |
|   |
| Co. What is your others background?   |
| C8 What is your ethnic background?  |
| Hispanic or Latino Not Hispanic or Latino   |
|   |
|   |
| C9 What is your race (please mark all that apply)?  |
| White American Indian or Alaska Native  |
| Black/African American Native Hawaiian or Other Pacific Islander                          |
| Asian   |
|   |
|   |
| C10   |
| C10 About how many hours do you work per week?  |
| Hours   |
|   |
|   |
| C11 Which of the following categories best describes your household's total annual income |
| before taxes in 2004?   |
| Less than \$10,000 S50,000 - \$74,999   |
| \$10,000 - \$14,999 \$75,000 - \$99,999   |
| \$15,000 - \$14,999 \$100,000 - \$149,999   |
| \$25,000 - \$34,999 \$150,000 - \$199,999   |
| \$35,000 - \$49,999 \$200,000 or more   |
| \$35,000 - \$45,555 \$200,000 of filore   |
|   |

Questions? call Brad Gentner at 1.301.713.2328

## Thank You for Participating!

Please use the space below to make any additional comments you may have. If you have any questions regarding the survey, please call 1.301.713.2328 or e-mail brad.gentner@noaa.gov

| Send me a copy of the results. Please include your name and address. |    |       |  |  |  |
|--|----|-------|--|--|--|
|  | Na | me    |  |  |  |
|  | Ad | dress |  |  |  |
|  |    |       |  |  |  |
|  |    |       |  |  |  |

CMB Control MO48-0050 expires 9:0050. Notwithstanding any other provisions of the law, no person is required to reapond to, nor what any person be subject to a pensely for failure to comply with a collection of information adject in the requirement of the Paperment Frederich Act, unless that collection of information displays a currently vaid CMBD Control Number. Public reporting burden for this survey is estimated to arrange 30 minutes per response, including the time for reviewing the collections, searching existing data sources, gathering and maintaining the data needed, and completing and reviewing the collection of information. Send comments regarding that burden extraorder or any other expect of this collection of information, including suggestions for reduction the purior, is 8 and Genther, MMPS FOTT, 1318 East West Hiddenian, Start Send Control, MD 20001.

OR Questions? e-mail us at Brad.Gentner@noaa.gov

**Table 1. Intercept and Mail Survey Completion Statistics** 

| State               | MRIP<br>Intercept<br>Surveys<br>Conducted | MRIP<br>Economic<br>Intercepts<br>Completed <sup>a</sup> | MRIP<br>Addresses<br>Collected | Mail<br>Surveys<br>Sent | Non-<br>Deliverable<br>Surveys | Mail<br>Surveys<br>Completed <sup>a</sup> |
|---------------------|---|--|--------------------------------|-------------------------|--------------------------------|---|
| Alabama             | 2,057                                     | 1,516  | 374                            | 364                     | 21                             | 161                                       |
| Alaska              | -   | -  | -                              | 629                     | 14                             | 391                                       |
| California          | -   | -  | -                              | 7,391                   | 692                            | 2,622                                     |
| Connecticut         | 1,478                                     | 1,401  | 142                            | 139                     | 6                              | 88  |
| Delaware            | 4,211                                     | 3,659  | 1,757                          | 1,732                   | 92                             | 780                                       |
| Florida             | 43,416                                    | 22,070   | 5,385                          | 4,342                   | 288                            | 2,032                                     |
| Georgia             | 1,682                                     | 935  | 461                            | 455                     | 39                             | 184                                       |
| Hawaii <sup>b</sup> | 3,789                                     | 2,198  | 974                            | 3,715                   | 487                            | 1,057                                     |
| Louisiana           | 6,565                                     | 5,193  | 1,749                          | 1,723                   | 62                             | 845                                       |
| Maine               | 1,357                                     | 1,128  | 481                            | 473                     | 7                              | 259                                       |
| Maryland            | 3,573                                     | 2,689  | 1,375                          | 1,348                   | 78                             | 556                                       |
| Massachusetts       | 5,043                                     | 3,803  | 621                            | 594                     | 18                             | 328                                       |
| Mississippi         | 1,919                                     | 1,077  | 176                            | 175                     | 13                             | 66  |
| New Hampshire       | 2,667                                     | 1,077  | 299                            | 295                     | 7                              | 151                                       |
| New Jersey          | 4,844                                     | 4,115  | 1,413                          | 1,401                   | 45                             | 772                                       |
| New York            | 3,823                                     | 3,223  | 986                            | 980                     | 107                            | 439                                       |
| North Carolina      | 15,227                                    | 8,088  | 1,993                          | 1,965                   | 88                             | 992                                       |
| Oregon              | -   | -  | -                              | 1,191                   | 48                             | 559                                       |
| Rhode Island        | 3,442                                     | 1,951  | 561                            | 560                     | 34                             | 274                                       |
| South Carolina      | 2,724                                     | 2,344  | 1,109                          | 1,090                   | 146                            | 406                                       |
| Texas               | -   | -  | -                              | 7,333                   | 1,280                          | 1,471                                     |
| Virginia            | 2,902                                     | 2,165  | 824                            | 796                     | 46                             | 361                                       |
| Washington          | -   | -  | -                              | 2,978                   | 140                            | 1,523                                     |
| Total               | 110,719                                   | 68,632   | 20,679                         | 41,669                  | 3,758                          | 16,317                                    |

<sup>&</sup>lt;sup>a</sup> The number of completed surveys shown in this Table includes those with some missing responses. Although most anglers provided useable responses to all of the survey questions, if the majority of the expenditure questions were answered by a particular respondent the survey was considered completed.

<sup>&</sup>lt;sup>b</sup> The number of surveys mailed in Hawaii exceeded the number of MRIP addresses collected because the majority of the angler addresses used in the mailing originated from CML license files and volunteers that agreed to participate in the study.

Table 2. Angler Effort in Thousands of Trips by State and Resident Status, 2006

|                |              | <u> </u> |        |
|----------------|--------------|----------|--------|
| State/Strata   | Non-Resident | Resident | Total  |
| Alabama        | 570          | 1,573    | 2,143  |
| Alaska         | 460          | 480      | 941    |
| California     | 1,473        | 3,066    | 4,540  |
| Connecticut    | 112          | 1,365    | 1,478  |
| Delaware       | 508          | 671      | 1,178  |
| East Florida   | 1,791        | 11,324   | 13,115 |
| West Florida   | 3,720        | 12,510   | 16,230 |
| Florida (All)  | 5,511        | 23,834   | 29,345 |
| Georgia        | 59           | 740      | 799    |
| Hawaii         | 73           | 2,580    | 2,654  |
| Louisiana      | 419          | 4,072    | 4,491  |
| Maine          | 482          | 718      | 1,200  |
| Maryland       | 892          | 2,705    | 3,596  |
| Massachusetts  | 1,070        | 3,658    | 4,728  |
| Mississippi    | 54           | 944      | 998    |
| New Hampshire  | 188          | 359      | 546    |
| New Jersey     | 1,850        | 5,437    | 7,287  |
| New York       | 259          | 5,137    | 5,396  |
| North Carolina | 2,968        | 4,308    | 7,276  |
| Oregon         | 196          | 472      | 668    |
| Rhode Island   | 805          | 900      | 1,705  |
| South Carolina | 881          | 1,789    | 2,670  |
| Texas          | 344          | 9,197    | 9,542  |
| Virginia       | 776          | 3,132    | 3,908  |
| Washington     | 74           | 579      | 653    |
| Total          | 20,024       | 77,716   | 97,742 |

Table 3. Angler Participation in Thousands of Anglers, 2006

| State          | Resident | Non-Resident | Total    |
|----------------|----------|--------------|----------|
| Alabama        | 416.3    | 319.7        | 736.0    |
| Alaska         | 119.8    | 196.9        | 316.8    |
| California     | 2,359.5  | 266.9        | 2,626.4  |
| Connecticut    | 336.1    | 44.1         | 380.2    |
| Delaware       | 136.9    | 204.8        | 341.7    |
| Florida (All)  | 3,743.8  | 2,923.0      | 6,666.8  |
| Georgia        | 187.0    | 32.5         | 219.5    |
| Hawaii         | 172.7    | 223.7        | 396.4    |
| Louisiana      | 976.2    | 197.8        | 1,174.1  |
| Maine          | 204.4    | 285.0        | 489.4    |
| Maryland       | 817.1    | 447.0        | 1,264.1  |
| Massachusetts  | 773.8    | 484.3        | 1,258.1  |
| Mississippi    | 166.8    | 26.5         | 193.3    |
| New Hampshire  | 104.8    | 82.2         | 187.0    |
| New Jersey     | 717.9    | 480.9        | 1,198.8  |
| New York       | 759.9    | 114.2        | 874.1    |
| North Carolina | 853.0    | 1,374.0      | 2,227.0  |
| Oregon         | 290.6    | 120.6        | 411.2    |
| Rhode Island   | 176.6    | 291.2        | 467.7    |
| South Carolina | 379.7    | 617.2        | 996.9    |
| Texas          | 618.0    | 38.4         | 656.4    |
| Virginia       | 668.3    | 364.4        | 1,032.8  |
| Washington     | 546.8    | 70.0         | 616.7    |
| Total          | 15,526.0 | 9,205.3      | 24,731.3 |

Table 4. Recreational Expenditure Sectoring Scheme for IMPLAN

| Expenditure Categor   | nal Expenditure Sectoring        | IMPLAN 509 Sector(s) | Basis                 |
|-----------------------|----------------------------------|----------------------|-----------------------|
| Trip                  | Private Transportation           | 142                  | Commodity             |
| Пр                    | Public Transportation            | 395,397,456          | Industry              |
|                       | Auto Rental                      | 432                  | Industry              |
|                       | Food – Grocery                   | 405,411              | Commodity, PCE Vector |
|                       | Food – Grocery Food – Restaurant | 481                  |                       |
|                       |                                  |                      | Industry              |
|                       | Lodging                          | 479,480              | Industry              |
|                       | Boat Fuel                        | 142                  | Commodity             |
|                       | Party/Charter Fee                | 478                  | Industry              |
|                       | Charter Crew Tips                | 478                  | Industry              |
|                       | Tournament Fees                  | 478                  | Industry              |
|                       | Catch Processing                 | 478                  | Industry              |
|                       | Access/Boat Launching            | 478,393              | Industry              |
|                       | Equipment Rental                 | 478                  | Industry              |
|                       | Tackle Used on Trip              | 381                  | Commodity             |
|                       | Bait                             | 16                   | Commodity             |
|                       | Ice                              | 85                   | Commodity             |
|                       | Gifts and Souvenirs              | 411                  | Commodity             |
| Tackle                | Rods & Reels                     | 381                  | Commodity             |
|                       | Tackle & Gear                    | 381                  | Commodity             |
|                       | Gear                             | 381                  | Commodity             |
| Equipment             | Camping Equipment                | 101,103              | Commodity             |
|                       | Binoculars                       | 378                  | Commodity             |
|                       | Fishing Clothing                 | 101,108              | Commodity             |
|                       | Club Dues                        | 478                  | Industry              |
|                       | Processing/Taxidermy             | 473                  | Industry              |
|                       | Magazines                        | 414,139              | Commodity             |
|                       | License Fees                     | 504                  | Industry              |
| Boats                 | New Motor Boat                   | 358                  | Commodity             |
|                       | Canoe                            | 358                  | Commodity             |
|                       | Electronics/Accessories          | 307,314              | Commodity             |
|                       | Boat Maintenance                 | 358                  | Commodity             |
|                       | Boat Insurance                   | 427                  | Industry              |
|                       | Boat License/Registration        | 504                  | Industry              |
|                       | Boat Storage                     | 393                  | Industry              |
| Houses                | New Vacation Home                | 33                   | Industry              |
|                       | Property Taxes for Homes         | 509                  | Industry              |
|                       | Second Home Insurance            | 427                  | Industry              |
|                       | Second Home Maintenance          | 42                   | Commodity             |
| Vehicle               | Fishing Vehicle                  | 344,348,349,361      | Commodity             |
|                       | Vehicle Insurance                | 427                  | Industry              |
|                       | Vehicle Maintenance              | 483                  | Commodity             |
| Interest Payments     | Vehicles                         | 425                  | Industry              |
|                       | Boats                            | 425                  | Industry              |
|                       | Homes                            | 509                  | Industry              |
| <b>Used Purchases</b> | Vehicles                         | 401                  | Industry, Margins     |
|                       | Power Boats                      | 401                  | Industry, Margins     |
|                       | Canoes/Nonmotor Boat             | 401                  | Industry, Margins     |
|                       | Real Estate Commission           | 431                  | Industry              |

**Table 5. Non-Response Bias Test Results** 

| Expenditure Ca | tegory                  | Probability<br>Value | Value of<br>Test<br>Statistic | Test Statistic | Result*        |
|----------------|-------------------------|----------------------|-------------------------------|----------------|----------------|
| Durables       | Gear                    | 0.1184               | 2.44                          | Wald           | Fail to reject |
|                | Tackle                  | 0.1241               | 2.37                          | Wald           | Fail to reject |
|                | Fishing Rod<br>12-Month | 0.8138               | 0.06                          | Wald           | Fail to reject |
| Demographics   | Avidity                 | <.0001               | 69.94                         | Wald           | Reject         |
|                | Age                     | 0.8378               | 0.04                          | Wald           | Fail to reject |
|                | Education               | 0.0002               | 26.49                         | Rao-Scott      | Reject         |
|                | Employment              | 0.0003               | 27.18                         | Rao-Scott      | Reject         |
|                | Ethnicity               | 0.0673               | 3.35                          | Rao-Scott      | Fail to reject |
|                | Gender                  | 0.5971               | 0.28                          | Rao-Scott      | Fail to reject |
|                | Income                  | 0.0002               | 31.46                         | Rao-Scott      | Reject         |
|                | Race                    | <.0001               | 27.41                         | Rao-Scott      | Reject         |
|                | Education               | 0.0001               | 4.60                          | Wald           | Reject         |
|                | Employment              | 0.1736               | 1.47                          | Wald           | Fail to reject |
|                | Ethnicity               | 0.1504               | 2.07                          | Wald           | Fail to reject |
|                | Gender                  | 0.5827               | 0.30                          | Wald           | Fail to reject |
|                | Income                  | <.0001               | 4.86                          | Wald           | Reject         |
|                | Race                    | 0.0098               | 3.33                          | Wald           | Reject         |

<sup>\*</sup>Null hypothesis is no difference in means between respondents and non-respondents

**Table 6. Results of Survey Mode Tests** 

| Expenditure Ca | tegory                | Probability<br>Value | Value of<br>Test<br>Statistic | Test Statistic | Result*        |
|----------------|-----------------------|----------------------|-------------------------------|----------------|----------------|
| Durables       | Fishing Gear          | 0.0302               | 4.70                          | Wald           | Reject         |
|                | Tackle                | 0.1433               | 2.14                          | Wald           | Fail to reject |
|                | Fishing Rod           | 0.4701               | 0.52                          | Wald           | Fail to reject |
|                | Second Home           | 0.2372               | 1.40                          | Wald           | Fail to reject |
|                | Second Home Repair    | 0.0224               | 5.22                          | Wald           | Reject         |
|                | Motor Boat            | 0.5555               | 0.35                          | Wald           | Fail to reject |
|                | Non-Motorized Boat    | 0.7316               | 0.12                          | Wald           | Fail to reject |
|                | Boat Insurance        | 0.2274               | 1.46                          | Wald           | Fail to reject |
|                | Boat Registration     | 0.1124               | 2.52                          | Wald           | Fail to reject |
|                | Boat Maintenance      | 0.1258               | 2.35                          | Wald           | Fail to reject |
|                | Boat Accessory        | 0.6231               | 0.24                          | Wald           | Fail to reject |
|                | Boat Storage          | 0.6723               | 0.18                          | Wald           | Fail to reject |
|                | Vehicle               | 0.0176               | 5.65                          | Wald           | Reject         |
|                | Vehicle Repair        | 0.2969               | 1.09                          | Wald           | Fail to reject |
|                | Vehicle Insurance     | 0.3092               | 1.03                          | Wald           | Fail to reject |
|                | Camping Equipment     | 0.0525               | 3.76                          | Wald           | Fail to reject |
|                | Clothing              | 0.1662               | 1.92                          | Wald           | Fail to reject |
|                | Fishing Club Dues     | 0.3718               | 0.80                          | Wald           | Fail to reject |
|                | Taxidermy             | 0.5202               | 0.41                          | Wald           | Fail to reject |
|                | Binocular             | 0.0026               | 9.08                          | Wald           | Reject         |
|                | Fishing License       | 0.4322               | 0.62                          | Wald           | Fail to reject |
|                | Magazine Subscription | 0.2214               | 1.50                          | Wald           | Fail to reject |
| Demographics   | 12-Month Avidity      | 0.0005               | 12.08                         | Wald           | Reject         |
|                | Age                   | 0.1835               | 1.77                          | Wald           | Fail to reject |
|                | Education             | 0.0423               | 13.05                         | Rao-Scott      | Reject         |
|                | Ethnicity             | 0.0007               | 11.57                         | Rao-Scott      | Reject         |
|                | Gender                | 0.0946               | 2.80                          | Rao-Scott      | Fail to reject |
|                | Income                | 0.6829               | 6.56                          | Rao-Scott      | Fail to reject |
|                | Race                  | 0.0017               | 17.35                         | Rao-Scott      | Reject         |
|                | Education             | 0.0202               | 2.51                          | Wald           | Reject         |
|                | Ethnicity             | 0.0017               | 9.87                          | Wald           | Reject         |
|                | Gender                | 0.0581               | 3.60                          | Wald           | Fail to reject |
|                | Income                | 0.1976               | 1.37                          | Wald           | Fail to reject |
|                | Race                  | 0.0765               | 2.11                          | Wald           | Reject         |

<sup>\*</sup>Null hypothesis is no difference in means between respondents and non-respondents

## NORTHEAST REGION TABLES

Connecticut
Delaware
Maine
Maryland
Massachusetts
New Hampshire
New Jersey
New York
Rhode Island
Virginia

|                    | oenditures by Mode a                   |  | Resident Status            |                        |                             |                       |  |
|--------------------|--|--|----------------------------|------------------------|-----------------------------|-----------------------|--|
|                    |  |  | Reside<br>Mean Expenditure |                        | Non-Res                     |                       |  |
| Expenditure Type   | Expenditure Category                   |  |                            | Standard Error<br>0.81 | Mean Expenditure<br>\$10.50 | Standard Error<br>1.5 |  |
| Trip Expenditures  | Private Transportation                 | Fishing Mode<br>Party/Charter                    | \$9.12                     | 0.61                   | \$10.50                     | 1.5                   |  |
| Trip Experiantales | i iivate Transportation                | Private/Rental                                   | \$10.05                    | 0.53                   | \$6.79                      | 1.2                   |  |
|                    |  | Shore  | \$6.41                     | 0.54                   | \$15.65                     | 3.1                   |  |
|                    | Public Transportation                  | Party/Charter                                    | \$0.01                     | 0.01                   | \$0.00                      |                       |  |
|                    | · abiio · · aiiopo · · aiio            | Private/Rental                                   | \$0.00                     | 0                      |                             |                       |  |
|                    |  | Shore  | \$0.00                     | 0                      |                             |                       |  |
|                    | Auto Rental                            | Party/Charter                                    | \$0.00                     | 0                      |                             |                       |  |
|                    |  | Private/Rental                                   | \$0.00                     | 0                      |                             |                       |  |
|                    |  | Shore  | \$0.00                     | 0                      |                             |                       |  |
| İ                  | Food from Grocery Stores               | Party/Charter                                    | \$3.82                     | 0.48                   | \$2.50                      | 0.7                   |  |
|                    | ,                                      | Private/Rental                                   | \$1.80                     | 0.21                   | \$0.76                      | 0.                    |  |
|                    |  | Shore  | \$1.39                     | 0.28                   | \$0.00                      |                       |  |
| [                  | Food from Restaurants                  | Party/Charter                                    | \$1.77                     | 0.33                   | \$1.12                      | 0.3                   |  |
|                    |  | Private/Rental                                   | \$1.10                     | 0.16                   | \$0.82                      | 0.                    |  |
|                    |  | Shore  | \$0.55                     | 0.16                   | \$4.15                      | 4.03                  |  |
|                    | Lodging                                | Party/Charter                                    | \$0.00                     | 0                      |                             | (                     |  |
|                    |  | Private/Rental                                   | \$0.00                     | 0                      |                             |                       |  |
| ļ                  |  | Shore  | \$0.00                     | 0                      |                             | 8.0                   |  |
|                    | Boat Fuel                              | Private/Rental                                   | \$8.25                     | 0.57                   | \$4.74                      | 0.93                  |  |
|                    | Boat & Equipment Rental                | Party/Charter                                    | \$0.00                     | 0                      |                             |                       |  |
|                    |  | Private/Rental                                   | \$0.30                     | 0.21                   | \$0.00                      | (                     |  |
|                    |  | Shore  | \$0.00                     | 0                      | \$0.00                      |                       |  |
| ļ                  | Charter Fees                           | Party/Charter                                    | \$50.96                    | 3.89                   | \$53.88                     | 6.0                   |  |
| ļ                  | Charter Crew Tips                      | Party/Charter                                    | \$0.59                     | 0.14                   | \$1.12                      | 0.38                  |  |
|                    | Catch Processing                       | Party/Charter                                    | \$0.01                     | 0.01                   | \$0.03                      | 0.03                  |  |
|                    |  | Private/Rental                                   | \$0.00                     | 0                      |                             |                       |  |
|                    |  | Shore  | \$0.00                     | 0                      |                             | (                     |  |
|                    | Access & Parking                       | Party/Charter                                    | \$0.00                     | 0                      |                             |                       |  |
|                    |  | Private/Rental                                   | \$0.00                     |                        | *                           |                       |  |
| ŀ                  | Bait                                   | Shore<br>Party/Charter                           | \$0.03                     | 0.03                   | \$0.00                      |                       |  |
|                    | Bait                                   | Party/Charter                                    | \$0.00                     | 0.27                   | \$0.00                      | 0.45                  |  |
|                    |  | Private/Rental                                   | \$4.30<br>\$4.04           | 0.27                   | \$1.84                      | 0.4                   |  |
| ŀ                  | Ice                                    | Shore<br>Party/Charter                           | \$0.01                     | 0.46                   | \$2.54<br>\$0.00            |                       |  |
|                    | ice                                    | Party/Charter<br>Private/Rental                  | \$0.01                     | 0.01                   | \$0.00                      | 0.0                   |  |
|                    |  | Shore  | \$0.05                     | 0.02                   | \$0.00                      | 0.0                   |  |
| ŀ                  | Tackle Used on Trip                    | Party/Charter                                    | \$3.21                     | 0.63                   | \$3.27                      | 0.95                  |  |
|                    | rackie ocea on mp                      | Private/Rental                                   | \$2.67                     | 0.46                   | \$1.12                      | 0.57                  |  |
|                    |  | Shore  | \$2.03                     | 0.55                   | \$0.00                      | 0.01                  |  |
|                    | Tournament Fees                        | Party/Charter                                    | \$0.39                     | 0.07                   | \$0.26                      | 0.                    |  |
|                    |  | Private/Rental                                   | \$0.00                     | 0                      | \$0.00                      | (                     |  |
|                    |  | Shore  | \$0.00                     | 0                      |                             | (                     |  |
| ľ                  | Gifts and Souvenirs                    | Party/Charter                                    | \$0.01                     | 0.01                   | \$0.00                      | (                     |  |
|                    |  | Private/Rental                                   | \$0.00                     | 0                      |                             | (                     |  |
|                    |  | Shore  | \$0.00                     | 0                      | \$0.00                      | (                     |  |
| [                  | Trip Total                             | Party/Charter                                    | \$69.89                    | 6.37                   | \$72.68                     | 10.19                 |  |
|                    |  | Private/Rental                                   | \$28.51                    | 2.42                   | \$16.08                     | 3.82                  |  |
|                    |  | Shore  | \$14.50                    | 2.06                   | \$30.63                     | 16.09                 |  |
| ent Expenditures   | Tackle                                 |  | \$143.98                   | 21.22                  | \$71.47                     | 16.54                 |  |
| ļ                  | Rods & Reels                           | ļ  | \$176.26                   | 50.93                  | \$63.91                     | 16.35                 |  |
|                    | Other Gear                             |  | \$67.22                    | 12.9                   |                             | 24.4                  |  |
|                    | Camping Equipment                      |  | \$1.09                     | 0.71                   | \$0.00                      | (                     |  |
|                    | Binnoculars                            |  | \$1.94                     | 1.18                   |                             | (                     |  |
| ļ                  | Clothing                               | 1  | \$33.33                    | 11.2                   |                             | 7.34                  |  |
|                    | Taxidermy                              | 1  | \$3.52                     | 3                      | \$0.00                      |                       |  |
|                    | Magazine Subscriptions                 | <del>                                     </del> | \$16.03                    | 4.26                   | \$28.16                     | 4.87                  |  |
|                    | Club Dues                              | -  | \$1.87                     | 0.91                   | \$0.00                      |                       |  |
| ŀ                  | License Fees                           | <del>                                     </del> | \$6.49<br>\$150.32         | 3.42                   | \$9.74                      |                       |  |
| ŀ                  | New Boat Purchase                      | +  |                            | 122.06                 |                             |                       |  |
|                    | Used Boat Purchase                     | +  | \$0.00<br>\$0.00           | 0                      | \$0.00<br>\$0.00            | (                     |  |
| ŀ                  | New Canoe Purchase Used Canoe Purchase | 1  | \$0.00                     | 0                      |                             | ,                     |  |
| ŀ                  | New Accessory Purchase                 | 1  | \$0.00<br>\$135.75         | 45.7                   | \$1.82                      | 2.2                   |  |
| ŀ                  | Used Accessory Purchase                | <del> </del>                                     | \$0.00                     | 45.7                   | \$0.00                      | 2.4                   |  |
| ŀ                  | Boat Insurance                         | 1  | \$68.41                    | 26.01                  | \$0.00                      | (                     |  |
| ŀ                  | Boat Maintenance                       | 1  | \$73.56                    | 30.5                   | \$5.52                      | 6.4                   |  |
| ŀ                  | Boat Registration                      | 1  | \$26.54                    |                        | \$23.65                     |                       |  |
| ŀ                  | Boat Storage                           | 1  | \$60.67                    | 35.56                  | \$15.57                     | 17.99                 |  |
| ŀ                  | Boat Purchase Fees                     | 1  | \$8.80                     | 5.86                   |                             |                       |  |
| ŀ                  | New Vehicle Purchase                   | <u> </u>   | \$436.40                   | 297.29                 | \$0.00                      |                       |  |
|                    | Used Vehicle Purchase                  | 1  | \$273.77                   | 224.61                 | \$0.00                      |                       |  |
|                    | Vehicle Insurance                      |  | \$45.18                    | 19.16                  |                             |                       |  |
| ŀ                  | Vehicle Maintenance                    | 1  | \$43.01                    | 33.08                  |                             |                       |  |
| ŀ                  | Vehicle Purchase Fees                  | <del> </del>                                     | \$62.33                    | 44.63                  | \$0.00                      |                       |  |
| ŀ                  | New Home Purchase                      | 1  | \$0.00                     | 0                      |                             |                       |  |
| ŀ                  | Second Home Insurance                  | 1  | \$0.00                     | 0                      |                             |                       |  |
| ŀ                  | Second Home Maintenance                | 1  | \$0.00                     | 0                      |                             |                       |  |
| ŀ                  | Second Home Property Tax               | 1  | \$0.00                     | 0                      |                             |                       |  |
| ŀ                  | Second Home Purchase Fee               |  | \$0.00                     | 0                      |                             |                       |  |
| ŀ                  | Real Estate Commissions                |  | \$0.00                     | 0                      |                             |                       |  |
|                    |  | 1  | \$1,836.45                 | 406.99                 | \$270.69                    |                       |  |
|                    | Total Annual                           |  |                            |                        |                             | 4.3.4                 |  |

Table 8. Total Marine Recreational Fishing Expenditures in Connecticut by Resident Status in 2006 (in thousands of dollars)

|                        | СТ  |                                 |                            |                      | Residen                | t Status                   |                    |                                |
|------------------------|---|---------------------------------|----------------------------|----------------------|------------------------|----------------------------|--------------------|--------------------------------|
|                        |   |                                 | T. (15                     | Resident             |                        |                            | on-Resident        |                                |
| Expenditure Type       | Expenditure Category                          | Fishing Mode                    | Total Expenditure<br>\$327 | Lower Bound<br>\$195 | Upper Bound<br>\$458   | Total Expenditure<br>\$104 | Lower Bound<br>\$0 |                                |
| Trip Expenditures      | Private Transportation                        | Party/Charter                   | ψ027                       | ψισσ                 | ψ-ισσ                  | ψ10-1                      | Ψ                  | γ ψ2-τ                         |
|                        | •   | Private/Rental                  | \$7,993                    | \$6,159              | \$9,826                | \$457                      | \$235              |                                |
|                        | Dublic Transportation                         | Shore                           | \$3,420                    | \$2,377              | \$4,463                | \$551                      | \$164              | \$939                          |
|                        | Public Transportation                         | Party/Charter<br>Private/Rental | \$0<br>\$0                 | \$0<br>\$0           | \$1<br>\$0             | \$0<br>\$0                 | \$0<br>\$0         |                                |
|                        |   | Shore                           | \$0                        | \$0                  | \$0                    | \$0                        |                    |                                |
|                        | Auto Rental                                   | Party/Charter                   | \$0                        | \$0                  | \$0                    | \$0                        | \$0                | \$0                            |
|                        |   | Private/Rental                  | \$0                        | \$0                  | \$0                    | \$0                        | \$0                | \$0                            |
|                        | Food from Grocery Stores                      | Shore<br>Party/Charter          | \$1<br>\$137               | \$0<br>\$77          | \$4<br>\$197           | \$0<br>\$25                | \$0<br>\$0         |                                |
|                        |   | Private/Rental                  | \$1,430                    | \$990                | \$1,870                | \$52                       | \$8                |                                |
|                        |   | Shore                           | \$743                      | \$399                | \$1,086                | \$0                        | \$0                |                                |
|                        | Food from Restaurants                         | Party/Charter                   | \$63<br>\$872              | \$31<br>\$565        | \$96<br>\$1,178        | \$11<br>\$55               | \$0<br>\$11        |                                |
|                        |   | Private/Rental<br>Shore         | \$296                      | \$115                | \$477                  | \$146                      | \$(                |                                |
|                        | Lodging                                       | Party/Charter                   | \$0                        | \$0                  | \$0                    | \$0                        | \$0                | \$0                            |
|                        |   | Private/Rental                  | \$0                        | \$0                  | \$0                    | \$0                        | \$0                |                                |
|                        | Boat Fuel                                     | Shore                           | \$0<br>\$6,564             | \$0<br>\$4,958       | \$0<br>\$8,169         | \$292<br>\$319             | \$0<br>\$159       |                                |
|                        | Boat & Equipment Rental                       | Private/Rental<br>Party/Charter | \$6,564                    | \$4,956              | \$0,169                | \$0                        | \$158              |                                |
|                        | Joan & Lyapmon Nonta                          | Private/Rental                  | \$236                      | \$0                  | \$561                  | \$0                        | \$0                | \$0                            |
|                        | <b>a</b>                                      | Shore                           | \$0                        | \$0                  | \$0                    | \$0                        | \$0                | \$0                            |
|                        | Charter Fees                                  | Party/Charter                   | \$1,825<br>\$21            | \$1,106<br>\$9       | \$2,545<br>\$33        | \$532<br>\$11              | \$0                |                                |
|                        | Charter Crew Tips Catch Processing            | Party/Charter<br>Party/Charter  | \$21<br>\$0                | \$9<br>\$0           | \$33<br>\$1            | \$11<br>\$0                | \$0                |                                |
|                        | Caton I Toocooning                            | Private/Rental                  | \$0                        | \$0                  | \$0                    | \$0                        | \$0                | \$0                            |
|                        |   | Shore                           | \$0                        | \$0                  | \$0                    | \$0                        | \$0                | \$0                            |
|                        | Access & Parking                              | Party/Charter<br>Private/Rental | \$0<br>\$0                 | \$0<br>\$0           | \$0<br>\$0             | \$0<br>\$0                 |                    |                                |
|                        |   | Shore                           | \$13                       | \$0                  | \$40                   | \$0                        |                    |                                |
|                        | Bait  | Party/Charter                   | \$0                        | \$0                  | \$0                    | \$0                        | \$0                | \$0                            |
|                        |   | Private/Rental                  | \$3,419                    | \$2,605              | \$4,234                | \$124                      | \$52               |                                |
|                        | Ice   | Shore<br>Party/Charter          | \$2,156<br>\$0             | \$1,424<br>\$0       | \$2,889<br>\$1         | \$90<br>\$0                | \$6                |                                |
|                        | ice   | Private/Rental                  | \$40                       | \$9                  | \$70                   | \$1                        |                    |                                |
|                        |   | Shore                           | \$26                       | \$0                  | \$62                   | \$0                        | \$0                | \$0                            |
|                        | Tackle Used on Trip                           | Party/Charter                   | \$115                      | \$55                 | \$175                  | \$32                       | \$0                |                                |
|                        |   | Private/Rental<br>Shore         | \$2,126<br>\$1,084         | \$1,290<br>\$445     | \$2,962<br>\$1,723     | \$76<br>\$0                | \$(<br>\$(         |                                |
|                        | Tournament Fees                               | Party/Charter                   | \$14                       | \$7                  | \$21                   | \$3                        | \$0                |                                |
|                        |   | Private/Rental                  | \$0                        | \$0                  | \$0                    | \$0                        | \$0                | \$0                            |
|                        | Gifts and Souvenirs                           | Shore                           | \$0                        | \$0                  | \$0                    | \$0                        | \$0                | \$0                            |
|                        | Gifts and Souvenirs                           | Party/Charter<br>Private/Rental | \$0<br>\$0                 | \$0<br>\$0           | \$1<br>\$0             | \$0<br>\$0                 | \$0<br>\$0         |                                |
|                        |   | Shore                           | \$0                        | \$0                  | \$0                    | \$0                        | \$0                |                                |
| Equipment Expenditures | Trip Total                                    | Party/Charter                   | \$2,503                    | \$1,478              | \$3,529                | \$718                      | \$0                | \$1,683                        |
|                        |   | Private/Rental                  | \$22,679                   | \$16,577             | \$28,871<br>\$10,743   | \$1,083<br>\$1,079         | \$466<br>\$172     | \$1,70 <sup>2</sup><br>\$2,383 |
|                        | Mode Sub-Total                                | Shore<br>All                    | \$7,739<br>\$32,922        | \$4,761<br>\$22,816  | \$43,143               | \$2,881                    | \$638              |                                |
|                        | Tackle  | 7.11                            | \$48,389                   | \$32,057             | \$64,721               | \$3,149                    | \$1,404            | \$4,895                        |
|                        | Rods & Reels                                  |                                 | \$59,238                   | \$24,227             | \$94,249               | \$2,816                    | \$1,146            |                                |
|                        | Other Gear<br>Camping Equipment               |                                 | \$22,590<br>\$365          | \$13,237<br>\$0      | \$31,944<br>\$832      | \$1,387<br>\$0             | \$(                |                                |
|                        | Binnoculars                                   |                                 | \$652                      | \$0                  | \$1,432                | \$0                        | \$0                |                                |
|                        | Clothing                                      |                                 | \$11,202                   | \$3,590              | \$18,813               | \$853                      | \$169              | \$1,537                        |
|                        | Taxidermy                                     |                                 | \$1,183                    | \$0                  | \$3,162                | \$0                        | \$0                |                                |
|                        | Magazine Subscriptions Club Dues              |                                 | \$5,386<br>\$628           | \$2,433<br>\$22      | \$8,339<br>\$1,235     | \$1,241<br>\$0             | \$660<br>\$0       | \$1,822                        |
|                        | License Fees                                  |                                 | \$2,180                    | \$0                  | \$4,454                | \$429                      | \$0                |                                |
|                        | New Boat Purchase                             |                                 | \$50,521                   | \$0                  | \$131,093              | \$0                        | \$0                | \$0                            |
|                        | Used Boat Purchase                            |                                 | \$0<br>\$0                 | \$0<br>\$0           | \$0<br>\$0             | \$0<br>\$0                 | \$0                |                                |
|                        | New Canoe Purchase Used Canoe Purchase        |                                 | \$0<br>\$0                 | \$0<br>\$0           | \$0<br>\$0             | \$0<br>\$0                 | \$0<br>\$0         | \$(                            |
|                        | New Accessory Purchase                        |                                 | \$45,625                   | \$14,579             | \$76,672               | \$80                       | \$0                | \$269                          |
|                        | Used Accessory Purchase                       |                                 | \$0                        | \$0                  | \$0                    | \$0                        | \$0                | \$0                            |
|                        | Boat Insurance Boat Maintenance               |                                 | \$22,991<br>\$24,721       | \$5,450<br>\$4,238   | \$40,532<br>\$45,204   | \$0<br>\$243               | \$0<br>\$0         |                                |
|                        | Boat Maintenance Boat Registration            |                                 | \$24,721                   | \$4,238<br>\$2,593   | \$45,204<br>\$15,247   | \$243<br>\$1,042           | \$(                |                                |
|                        | Boat Storage                                  |                                 | \$20,392                   | \$0                  | \$43,999               | \$686                      | \$0                | \$2,234                        |
|                        | Boat Purchase Fees                            |                                 | \$2,959                    | \$0<br>\$0           | \$6,840                | \$0                        |                    |                                |
|                        | New Vehicle Purchase Used Vehicle Purchase    |                                 | \$146,670<br>\$92,010      | \$0<br>\$0           | \$343,418<br>\$240,260 | \$0<br>\$0                 | \$0<br>\$0         |                                |
|                        | Vehicle Insurance                             |                                 | \$15,185                   | \$2,330              | \$240,260              | \$0                        |                    | \$0                            |
|                        | Vehicle Maintenance                           |                                 | \$14,455                   | \$0                  | \$36,304               | \$0                        | \$0                | \$0                            |
|                        | Vehicle Purchase Fees                         |                                 | \$20,950                   | \$0                  | \$50,464               | \$0                        | \$0                | \$0                            |
|                        | New Home Purchase<br>Second Home Insurance    |                                 | \$0<br>\$0                 | \$0<br>\$0           | \$0<br>\$0             | \$0<br>\$0                 |                    | \$(                            |
|                        | Second Home Insurance Second Home Maintenance |                                 | \$0                        | \$0                  | \$0                    | \$0                        | \$0                | \$(                            |
|                        | Second Home Property Tax                      |                                 | \$0                        | \$0                  | \$0                    | \$0                        | \$0                | \$(                            |
|                        | Second Home Purchase Fee                      |                                 | \$0                        | \$0                  | \$0                    | \$0                        |                    | \$(                            |
|                        | Real Estate Commissions                       |                                 | \$0<br>\$617,213           | \$0<br>\$328,857     | \$0<br>\$905,570       | \$0<br>\$11,928            |                    |                                |
|                        | Total Annual                                  |                                 |                            |                      |                        |                            |                    |                                |

Table 9. Total Economic Impacts Generated in Connecticut from Marine Recreational Fishing Expenditures by Resident Status in 2006 (in thousands of dollars except employment is total jobs)

| · ·                   | •               |              |               |                 | ,              |              |
|-----------------------|-----------------|--------------|---------------|-----------------|----------------|--------------|
| СТ                    |                 | Expenditures | Direct Impact | Indirect Impact | Induced Impact | Total Impact |
| Impact Type           | Resident Status | \$650,135    | \$387,226     | \$115,861       | \$145,063      | \$648,150    |
| Output (\$1,000)      | Resident        |              |               |                 |                |              |
|                       | Non-Resident    | \$14,808     | \$8,196       | \$2,636         | \$5,475        | \$16,307     |
|                       | Total           | \$664,943    | \$395,422     | \$118,497       | \$150,538      | \$664,457    |
| Value Added (\$1,000) | Resident Status | \$650,135    | \$208,002     | \$69,144        | \$93,215       | \$370,360    |
|                       | Resident        |              |               |                 |                |              |
|                       | Non-Resident    | \$14,808     | \$5,606       | \$1,528         | \$4,044        | \$11,177     |
|                       | Total           | \$664,943    | \$213,607     | \$70,672        | \$97,258       | \$381,538    |
| Income (\$1,000)      | Resident Status | \$650,135    | \$150,394     | \$44,389        | \$51,061       | \$245,843    |
|                       | Resident        |              |               |                 |                |              |
|                       | Non-Resident    | \$14,808     | \$4,346       | \$995           | \$2,759        | \$8,101      |
|                       | Total           | \$664,943    | \$154,740     | \$45,384        | \$53,819       | \$253,944    |
| Employment (Jobs)     | Resident Status | \$650,135    | 2,400         | 693             | 1,134          | 4,227        |
|                       | Resident        |              |               |                 |                |              |
|                       | Non-Resident    | \$14,808     | 60            | 15              | 50             | 126          |
|                       | Total           | \$664,943    | 2,460         | 708             | 1,185          | 4,353        |

Table 10. Total Sales/Output Generated in Connecticut from Marine Recreational Fishing in 2006 (in thousands of dollars)

|                 | CT                       | Expenditures | Direct Impact | Indirect Impact | Induced Impact | Total Impact |
|-----------------|--------------------------|--------------|---------------|-----------------|----------------|--------------|
| Impact Type     | Impact Category          | \$12,852     | \$7,999       |                 |                |              |
| Trip Impacts    | Private Transportation   | <b>†</b> ' ' | , ,           | . ,             | , ,            |              |
|                 | Public Transportation    | \$0          | \$0           | \$0             | \$0            | \$1          |
|                 | Auto Rental              | \$1          | \$1           | \$0             | \$0            | \$2          |
|                 | Food from Grocery Stores | \$2,386      | \$977         | \$311           | \$346          |              |
|                 | Food from Restaurants    | \$1,443      | \$1,443       | \$476           | \$493          | \$2,412      |
|                 | Lodging                  | \$292        | \$292         | \$102           | \$101          | \$495        |
|                 | Boat Fuel                | \$6,883      | \$4,284       | \$1,160         | \$1,434        | \$6,879      |
|                 | Boat & Equipment Rental  | \$236        | \$236         | \$75            | \$81           | \$392        |
|                 | Charter Fees             | \$2,357      | \$2,357       | \$745           | \$813          | \$3,916      |
|                 | Charter Crew Tips        | \$32         | \$32          | \$10            | \$11           | \$54         |
|                 | Catch Processing         | \$1          | \$1           | \$0             | \$0            | \$1          |
|                 | Access & Parking         | \$13         | \$13          | \$5             | \$5            | \$23         |
|                 | Bait                     | \$5,789      | \$2,691       | \$898           | \$1,157        | \$4,745      |
|                 | Ice                      | \$66         | \$26          | \$8             | \$10           |              |
|                 | Tackle Used on Trip      | \$3,433      | \$1,862       | \$587           | \$747          | \$3,196      |
|                 | Tournament Fees          | \$17         | \$17          | \$5             | \$6            |              |
|                 | Gifts and Souvenirs      | \$0          | \$0           | \$0             | \$0            | \$0          |
|                 | Trip Total               | \$35,802     | \$22,233      | \$6,548         | \$7,883        | \$36,663     |
| Durable Impacts | Tackle                   | \$51,538     | \$27,965      | \$9,051         | \$10,685       | \$47,701     |
|                 | Rods & Reels             | \$62,054     | \$33,671      | \$10,898        | \$12,864       | \$57,433     |
|                 | Other Gear               | \$23,978     | \$13,011      | \$4,211         | \$4,971        | \$22,193     |
|                 | Camping Equipment        | \$365        | \$177         | \$59            | \$62           | \$298        |
|                 | Binnoculars              | \$652        | \$542         | \$180           | \$182          | \$904        |
|                 | Clothing                 | \$12,055     | \$10,653      | \$2,395         | \$4,673        | \$17,720     |
|                 | Taxidermy                | \$1,183      | \$1,183       | \$531           | \$501          | \$2,215      |
|                 | Magazine Subscriptions   | \$6,627      | \$2,747       | \$895           | \$907          | \$4,549      |
|                 | Club Dues                | \$628        |               | \$199           | \$217          | \$1,044      |
|                 | License Fees             | \$2,609      | \$2,180       | \$0             | \$2,189        | \$4,369      |
|                 | New Boat Purchase        | \$50,521     | \$13,733      | \$4,351         | \$5,500        |              |
|                 | Used Boat Purchase       | \$0          | \$0           | \$0             | \$0            |              |
|                 | New Canoe Purchase       | \$0          | \$0           | \$0             | \$0            | \$0          |
|                 | Used Canoe Purchase      | \$0          | \$0           | \$0             | \$0            | \$0          |
|                 | New Accessory Purchase   | \$45,706     | \$31,468      | \$12,308        | \$11,169       | \$54,944     |
|                 | Used Accessory Purchase  | \$0          | \$0           | \$0             | \$0            | \$0          |
|                 | Boat Insurance           | \$22,991     | \$22,991      | \$6,803         | \$7,938        | \$37,733     |
|                 | Boat Maintenance         | \$24,964     | \$6,786       | \$2,509         | \$1,913        | \$11,208     |
|                 | Boat Registration        | \$9,962      | \$8,920       | \$0             | \$7,761        | \$16,681     |
|                 | Boat Storage             | \$21,078     | \$21,078      | \$9,662         | \$6,338        | \$37,078     |
|                 | Boat Purchase Fees       | \$2,959      | \$2,959       | \$730           | \$1,234        | \$4,922      |
|                 | New Vehicle Purchase     | \$146,670    | \$29,898      | \$8,218         | \$4,503        | \$42,620     |
|                 | Used Vehicle Purchase    | \$92,010     | \$92,010      | \$25,707        | \$39,774       | \$157,492    |
|                 | Vehicle Insurance        | \$15,185     | \$15,185      | \$4,493         | \$5,243        | \$24,921     |
|                 | Vehicle Maintenance      | \$14,455     | \$14,455      | \$3,582         | \$5,299        | \$23,336     |
|                 | Vehicle Purchase Fees    | \$20,950     | \$20,950      | \$5,166         | \$8,733        | \$34,850     |
|                 | New Home Purchase        | \$0          | \$0           | \$0             | \$0            | \$0          |
|                 | Second Home Insurance    | \$0          | \$0           | \$0             | \$0            | \$0          |
|                 | Second Home Maintenance  | \$0          | \$0           | \$0             | \$0            |              |
|                 | Second Home Property Tax | \$0          |               | \$0             | \$0            |              |
|                 | Second Home Purchase Fee | \$0          | \$0           | \$0             | \$0            | \$0          |
|                 | Real Estate Commissions  | \$0          | \$0           | \$0             | \$0            |              |
|                 | Total Annual             | \$629,141    | \$373,189     | \$111,949       | \$142,655      | \$627,793    |
| Total           |                          | \$664,943    | \$395,422     | \$118,497       | \$150,538      | \$664,457    |

Table 11. Total Value-Added Generated in Connecticut from Marine Recreational Fishing in 2006 (in thousands of dollars)

|                 | СТ                       | Expenditures | Direct Impact | Indirect Impact | Induced Impact | Total Impact |
|-----------------|--------------------------|--------------|---------------|-----------------|----------------|--------------|
| Impact Type     | Impact Category          | \$12,852     | \$5,219       |                 |                |              |
| Trip Impacts    | Private Transportation   |              |               |                 |                |              |
|                 | Public Transportation    | \$0          | \$0           | \$0             | \$0            | \$0          |
|                 | Auto Rental              | \$1          | \$1           | \$0             | \$0            | \$1          |
|                 | Food from Grocery Stores | \$2,386      | \$561         | \$185           | \$222          | \$968        |
|                 | Food from Restaurants    | \$1,443      | \$741         | \$254           | \$317          | \$1,312      |
|                 | Lodging                  | \$292        | \$176         | \$60            | \$65           |              |
|                 | Boat Fuel                | \$6,883      | \$2,795       | \$720           | \$922          | \$4,436      |
|                 | Boat & Equipment Rental  | \$236        | \$145         | \$44            | \$52           | \$242        |
|                 | Charter Fees             | \$2,357      | \$1,453       | \$444           | \$522          | \$2,419      |
|                 | Charter Crew Tips        | \$32         | \$20          | \$6             | \$7            | \$33         |
|                 | Catch Processing         | \$1          | \$0           | \$0             | \$0            | \$1          |
|                 | Access & Parking         | \$13         | \$8           | \$3             | \$3            | \$13         |
|                 | Bait                     | \$5,789      | \$1,550       | \$542           | \$743          |              |
|                 | Ice                      | \$66         | \$17          | \$5             | \$6            |              |
|                 | Tackle Used on Trip      | \$3,433      | \$1,165       | \$367           | \$480          |              |
|                 | Tournament Fees          | \$17         | \$10          | \$3             | \$4            | \$17         |
|                 | Gifts and Souvenirs      | \$0          | \$0           | \$0             | \$0            |              |
|                 | Trip Total               | \$35,802     | \$13,861      | \$3,976         | \$5,065        | \$22,902     |
| Durable Impacts | Tackle                   | \$51,538     | \$12,726      | \$5,047         | \$6,866        |              |
|                 | Rods & Reels             | \$62,054     | \$15,322      | \$6,076         | \$8,266        | \$29,665     |
|                 | Other Gear               | \$23,978     | \$5,921       | \$2,348         | \$3,194        |              |
|                 | Camping Equipment        | \$365        | \$69          | \$35            | \$40           | \$144        |
|                 | Binnoculars              | \$652        | \$303         | \$102           | \$117          | \$522        |
|                 | Clothing                 | \$12,055     | \$6,489       | \$1,427         | \$3,002        | \$10,918     |
|                 | Taxidermy                | \$1,183      | \$553         | \$336           | \$322          | \$1,210      |
|                 | Magazine Subscriptions   | \$6,627      | \$1,333       | \$515           | \$583          | \$2,431      |
|                 | Club Dues                | \$628        | \$387         | \$118           | \$139          | \$645        |
|                 | License Fees             | \$2,609      | \$2,609       | \$0             | \$1,560        | \$4,169      |
|                 | New Boat Purchase        | \$50,521     | \$8,552       | \$2,714         | \$3,534        |              |
|                 | Used Boat Purchase       | \$0          | \$0           | \$0             | \$0            |              |
|                 | New Canoe Purchase       | \$0          | \$0           | \$0             | \$0            | \$0          |
|                 | Used Canoe Purchase      | \$0          | \$0           | \$0             | \$0            | \$0          |
|                 | New Accessory Purchase   | \$45,706     | \$14,721      | \$6,652         | \$7,177        | \$28,551     |
|                 | Used Accessory Purchase  | \$0          | \$0           | \$0             | \$0            | \$0          |
|                 | Boat Insurance           | \$22,991     | \$11,890      | \$4,858         | \$5,101        | \$21,848     |
|                 | Boat Maintenance         | \$24,964     | \$2,509       | \$1,149         | \$1,229        | \$4,888      |
|                 | Boat Registration        | \$9,962      | \$9,962       | \$0             | \$5,360        |              |
|                 | Boat Storage             | \$21,078     |               | \$6,169         | \$4,073        |              |
|                 | Boat Purchase Fees       | \$2,959      | \$2,051       | \$464           | \$793          | . ,          |
|                 | New Vehicle Purchase     | \$146,670    | \$4,981       | \$4,026         | \$2,894        |              |
|                 | Used Vehicle Purchase    | \$92,010     |               | \$16,133        | \$25,558       | . ,          |
|                 | Vehicle Insurance        | \$15,185     | \$7,853       | \$3,208         |                |              |
|                 | Vehicle Maintenance      | \$14,455     | \$7,632       | \$2,037         | \$3,405        | \$13,074     |
|                 | Vehicle Purchase Fees    | \$20,950     | \$14,518      | \$3,284         | \$5,612        | \$23,414     |
|                 | New Home Purchase        | \$0          | \$0           | \$0             | \$0            |              |
|                 | Second Home Insurance    | \$0          | \$0           | \$0             | \$0            | \$0          |
|                 | Second Home Maintenance  | \$0          | \$0           | \$0             | \$0            |              |
|                 | Second Home Property Tax | \$0          | \$0           | \$0             | \$0            |              |
|                 | Second Home Purchase Fee | \$0          | \$0           | \$0             | \$0            |              |
|                 | Real Estate Commissions  | \$0          | \$0           | \$0             | \$0            |              |
|                 | Total Annual             | \$629,141    | \$199,746     | \$66,696        | \$92,193       |              |
| Total           |                          | \$664,943    | \$213,607     | \$70,672        | \$97,258       | \$381,538    |

Table~12.~Total~Income~Generated~in~Connecticut~from~Marine~Recreational~Fishing~in~2006~(in~thousands~of~dollars)

| Impact Type  |                   | СТ                       | Expenditures | Direct Impact    | Indirect Impact | Induced Impact                        | Total Impact           |
|--|-------------------|--------------------------|--------------|------------------|-----------------|---------------------------------------|------------------------|
| Private Transportation   | Impact Type       |                          |              |                  |                 |                                       | \$4,538                |
| Public Transportation   \$0   \$0   \$0   \$0   \$0   \$0   \$0   \$   |                   |                          | <b>†</b> ' ' | , ,              | ·               | ·                                     | , ,                    |
| Auto Rental  |                   |                          | \$0          | \$0              | \$0             | \$0                                   | \$0                    |
| Food from Restaurants  | ľ                 |                          |              |                  |                 | \$0                                   | \$1                    |
| Food from Restaurants  | ľ                 | Food from Grocery Stores | \$2,386      | \$349            | \$117           | \$122                                 | \$587                  |
| Lodging   \$292   \$999   \$365   \$355     Boat Fuel   \$6,883   \$1,461   \$465   \$505     Boat Equipment Rental   \$236   \$822   \$228   \$29     Charter Fees   \$2,357   \$817   \$280   \$286     Charter Fees   \$2,357   \$817   \$280   \$286     Charter Grew Tips   \$32   \$11   \$4   \$4   \$4     Catch Processing   \$1   \$0   \$0   \$0     Access & Parking   \$13   \$4   \$2   \$2   \$2     Bait   \$5,789   \$1,190   \$337   \$407     Ice   \$86   \$510   \$3   \$3   \$3     Tackle Used on Trip   \$3,433   \$779   \$2231   \$263     Tournament Fees   \$17   \$6   \$2   \$2     Gifts and Souvenirs   \$0   \$0   \$0     Trip Total   \$35,802   \$8,058   \$2,537   \$2,775   \$2     Rods & Reels   \$62,054   \$13,021   \$39.99   \$4,528   \$3     Other Gear   \$23,978   \$5,031   \$1,511   \$1,750     Camping Equipment   \$365   \$60   \$2.3   \$52     Binnoculars   \$662   \$174   \$67   \$64     Clothing   \$12,055   \$5,296   \$889   \$1,645     Takidermy   \$1,183   \$477   \$190   \$176     Gits and Souventy   \$1,183   \$477   \$190   \$176     Takidermy   \$1,183   \$477   \$190   \$176     Gubales Fees   \$2,609   \$2,393   \$30   \$319     Club Dues   \$662   \$174   \$67   \$56     License Fees   \$2,609   \$2,393   \$3   \$3   \$319     Club Dues   \$662   \$57,24   \$367   \$576     License Fees   \$2,609   \$2,393   \$30   \$3,101     New Boat Purchase   \$0   \$0   \$0     New Canoe Purchase   \$0   \$0   \$0     Sud Boat Purchase   \$0   \$0   \$0     Sud Gance Purchase   \$0   \$0   \$0     Sud Gance Purchase   \$2,4964   \$1,896   \$705   \$673     Boat Insurance   \$22,991   \$7,837   \$2,826   \$3,391     Used Canoe Purchase   \$0   \$0   \$0   \$0     Sud Accessory Purchase   \$2,4964   \$1,896   \$705   \$673     Boat Insurance   \$22,991   \$7,837   \$2,826   \$3,391     Used Welnicle Purchase   \$0   \$0   \$0   \$0     Sud Hointenance   \$1,686   \$1,845   \$1,865   \$1,865     Used Vehicle Purchase   \$9,000   \$0   \$0   \$0     Sud Hointenance   \$1,686   \$1,865   \$1,865   \$1,865     Vehicle Maintenance   \$1,686   \$1,865   \$1,865   \$1,865   \$1,865   \$1,865   \$1,865   \$1,865   \$1,865   \$1,865   \$1,865   \$1,865   \$1,865   \$1,865   \$1   | ľ                 |                          | \$1,443      | \$522            | \$144           | \$173                                 | \$839                  |
| Boat Fuel  | •                 |                          |              | \$99             | \$36            | \$35                                  | \$171                  |
| Boat & Equipment Rental   \$236   \$82   \$28   \$29   \$29   \$20   \$286   \$236   \$286   \$228   \$238   \$236 | •                 |                          |              |                  |                 |                                       | \$2,430                |
| Charter Fees   | •                 |                          |              |                  |                 |                                       | \$138                  |
| Charter Crew Tips  |                   |                          |              |                  |                 | T -                                   | \$1,383                |
| Catch Processing   \$1   |                   |                          | . ,          |                  |                 |                                       | \$19                   |
| Access & Parking   |                   |                          | •            | ·                |                 |                                       | \$0                    |
| Bait   \$5,799   \$1,190   \$367   \$407     Ice   \$66   \$10   \$3   \$3   \$3     Tackle Used on Trip   \$3,433   \$779   \$221   \$263     Tournament Fees   \$17   \$6   \$2   \$2   \$2     Gifts and Souvenirs   \$0   \$0   \$0   \$0     Trip Total   \$35,802   \$8,058   \$2,537   \$2,775   \$5     Tackle   \$51,538   \$10,815   \$3,247   \$3,761   \$5     Rods & Reels   \$52,054   \$13,021   \$33,909   \$4,528   \$5     Other Gear   \$23,978   \$5,031   \$1,511   \$1,750     Camping Equipment   \$365   \$60   \$23   \$22     Binnoculars   \$662   \$174   \$67   \$64     Clothing   \$12,055   \$5,296   \$889   \$1,645     Taxidermy   \$1,183   \$4,77   \$190   \$1,76     Magazine Subscriptions   \$6,627   \$891   \$326   \$319     Club Dues   \$628   \$218   \$75   \$76     License Fees   \$2,609   \$2,393   \$50   \$1,013     New Boat Purchase   \$50,521   \$5,721   \$1,693   \$1,936     Used Canoe Purchase   \$0   \$0   \$0   \$0     New Canoe Purchase   \$0   \$0   \$0   \$0     Used Canoe Purchase   \$0   \$0   \$0   \$0     Boat Insurance   \$22,991   \$7,937   \$2,826   \$2,794   \$80     Boat Registration   \$9,962   \$9,136   \$0   \$3,021     Boat Registration   \$9,962   \$9,136   \$0   \$0   \$0     Boat Purchase   \$14,6670   \$3,412   \$2,684   \$1,585     Used Vehicle Purchase   \$14,6670   \$3,412   \$2,684   \$1,585     Vehicle Maintenance   \$14,455   \$5,338   \$1,261   \$1,866   \$1,646     Vehicle Maintenance   \$14,455   \$5,338   \$1,261   \$1,866   \$1,646     Vehicle Maintenance   \$30   \$0   \$0   \$0   \$0     Second Home Insurance   \$90   \$0   \$0   \$0   \$0     Second Home Insurance   \$14,455   \$5,838   \$1,261   \$1,866   \$1,646     Vehicle Purchase   \$0   \$0   \$0   \$0   \$0     Second Home Property Tax   \$0   \$0   \$0   \$0   \$0     Second Home Property Tax   \$0   \$0   \$0   \$0   \$0     Second Home Property Tax   \$0   \$0   \$0   \$0   \$0     Second Home Property Tax   \$0   \$0   \$0   \$0   \$0   \$0     Second Home Property Fax   \$0   \$0   \$0   \$0   \$0     Second Home Property Tax   \$0   \$0   \$0   \$0   \$0     Second Home Property Tax   \$0   \$0   \$0   \$0   \$0     Second Home Property Tax   \$0   \$0   \$0   \$0  |                   |                          |              |                  |                 |                                       | \$8                    |
| Ice  |                   |                          |              |                  | 7               | , , , , , , , , , , , , , , , , , , , | \$1,955                |
| Tackle Used on Trip  |                   |                          | . ,          | ' '              | 7               | T -                                   | \$17                   |
| Tournament Fees  |                   |                          |              |                  |                 |                                       | \$1,273                |
| Gifts and Souvenirs   \$0  | }                 |                          |              | 7 -              |                 |                                       | \$10                   |
| Trip Total   | }                 |                          |              |                  |                 |                                       | \$10                   |
| Durable Impacts  | •                 |                          |              | T -              | 7 -             |                                       | \$13,369               |
| Rods & Reels   | Durable Impacts   |                          |              |                  |                 |                                       | \$17,822               |
| Other Gear         \$23,978         \$5,031         \$1,511         \$1,750           Camping Equipment         \$365         \$60         \$23         \$22           Binnoculars         \$652         \$174         \$67         \$64           Clothing         \$12,055         \$5,296         \$889         \$1,645           Taxidermy         \$1,183         \$477         \$190         \$176           Magazine Subscriptions         \$6,627         \$891         \$326         \$319           Club Dues         \$6,227         \$891         \$326         \$319           Club Dues         \$6,27         \$891         \$326         \$319           License Fees         \$2,609         \$2,393         \$0         \$1,013           New Boat Purchase         \$50,521         \$5,721         \$1,693         \$1,936           Used Boat Purchase         \$0         \$0         \$0         \$0           New Canoe Purchase         \$0         \$0         \$0         \$0           Used Accessory Purchase         \$45,706         \$10,790         \$4,295         \$3,331         \$           Used Accessory Purchase         \$0         \$0         \$0         \$0           Boat Insurance <th< th=""><th>Durable illipacts</th><th></th><th></th><th></th><th>. ,</th><th></th><th>\$21,458</th></th<>  | Durable illipacts |                          |              |                  | . ,             |                                       | \$21,458               |
| Camping Equipment   \$365   \$60   \$23   \$22     Binnoculars   \$652   \$174   \$67   \$64     Clothing   \$12,055   \$5,296   \$889   \$1,645     Taxidermy   \$1,183   \$477   \$190   \$176     Magazine Subscriptions   \$6,627   \$891   \$326   \$319     Club Dues   \$6628   \$218   \$75   \$76     License Fees   \$2,609   \$2,393   \$0   \$1,013     New Boat Purchase   \$50,521   \$5,721   \$1,693   \$1,936     Used Boat Purchase   \$0   \$0   \$0   \$0     New Canoe Purchase   \$0   \$0   \$0   \$0     Used Canoe Purchase   \$0   \$0   \$0   \$0     Used Canoe Purchase   \$45,706   \$10,790   \$4,295   \$3,331   \$1,936     Used Accessory Purchase   \$45,706   \$10,790   \$4,295   \$3,331   \$1,936     Used Accessory Purchase   \$0   \$0   \$0   \$0     Boat Insurance   \$22,991   \$7,937   \$2,826   \$2,794   \$1,889   \$705   \$673     Boat Registration   \$9,962   \$9,136   \$0   \$3,321   \$1,936     Boat Purchase   \$21,078   \$3,889   \$4,631   \$2,231   \$1,936     Boat Purchase   \$14,670   \$3,412   \$2,684   \$1,585     Used Vehicle Purchase   \$92,010   \$43,606   \$10,019   \$14,000   \$1,400   |                   |                          |              |                  |                 |                                       | \$8,292                |
| Binnoculars         \$652         \$174         \$67         \$64           Clothing         \$12,055         \$5,296         \$889         \$1,645           Taxidermy         \$1,183         \$477         \$190         \$176           Magazine Subscriptions         \$6,627         \$891         \$326         \$319           Club Dues         \$628         \$218         \$75         \$76           License Fees         \$2,609         \$2,393         \$0         \$1,013           New Boat Purchase         \$50,521         \$5,721         \$1,693         \$1,936           Used Boat Purchase         \$0         \$0         \$0         \$0           New Cance Purchase         \$0         \$0         \$0         \$0           Used Canoe Purchase         \$0         \$0         \$0         \$0           New Accessory Purchase         \$45,706         \$10,790         \$4,295         \$3,931         \$           Used Accessory Purchase         \$45,706         \$10,790         \$4,295         \$3,931         \$           Used Accessory Purchase         \$0         \$0         \$0         \$0         \$0           Boat Insurance         \$22,991         \$7,937         \$2,826         \$2,794  |                   |                          |              |                  |                 |                                       | \$105                  |
| Clothing   |                   |                          |              |                  |                 |                                       | \$305                  |
| Taxidermy  | -                 |                          |              | _                |                 |                                       | \$7,830                |
| Magazine Subscriptions   \$6,627   \$891   \$326   \$319     Club Dues   \$628   \$218   \$75   \$76     License Fees   \$2,609   \$2,393   \$0   \$1,013     New Boat Purchase   \$50,521   \$5,721   \$1,693   \$1,936     Used Boat Purchase   \$0   \$0   \$0   \$0     New Canoe Purchase   \$0   \$0   \$0   \$0     Used Canoe Purchase   \$0   \$0   \$0   \$0     Used Accessory Purchase   \$45,706   \$10,790   \$4,295   \$3,931   \$1,936     Used Accessory Purchase   \$0   \$0   \$0   \$0     Boat Insurance   \$22,991   \$7,937   \$2,826   \$2,794   \$1,839   \$705   \$6673     Boat Registration   \$9,962   \$9,136   \$0   \$3,321   \$1,845     Boat Purchase Fees   \$2,959   \$1,342   \$326   \$4344     New Vehicle Purchase   \$146,670   \$3,412   \$2,684   \$1,885     Used Vehicle Purchase   \$144,657   \$3,412   \$2,684   \$1,865     Vehicle Maintenance   \$14,455   \$5,838   \$1,261   \$1,865     Vehicle Maintenance   \$14,455   \$5,838   \$1,261   \$1,865     Vehicle Purchase Fees   \$2,959   \$9,503   \$2,305   \$3,074   \$1,866     New Home Purchase   \$0   \$0   \$0   \$0     Second Home Insurance   \$0   \$0   \$0   \$0     Second Home Purchase Fee   \$0   \$0   \$0   \$0     Real Estate Commissions   \$0   \$0   \$0   \$0     Second Home Purchase Fee   \$0   \$0   \$0   \$0     Real Estate Commissions   \$0   \$0   \$0   \$0     Second Home Purchase Fee   \$0   \$0   \$0   \$0     Real Estate Commissions   \$0   \$0   \$0   \$0     Second Home Purchase Fee   \$0   \$0   \$0   \$0     Real Estate Commissions   \$0   \$0   \$0   \$0     Second Home Purchase Fee   \$0   \$0   \$0   \$0     Second Home Pu   |                   |                          |              |                  | +               |                                       | \$843                  |
| Club Dues  |                   |                          |              |                  |                 |                                       | \$1,536                |
| License Fees   |                   |                          |              |                  |                 |                                       | \$369                  |
| New Boat Purchase  |                   |                          |              |                  |                 |                                       | \$3,406                |
| Used Boat Purchase   |                   |                          |              |                  |                 |                                       | \$9,349                |
| New Canoe Purchase   |                   |                          |              |                  |                 |                                       | \$0,548                |
| Used Canoe Purchase         \$0         \$0         \$0           New Accessory Purchase         \$45,706         \$10,790         \$4,295         \$3,931         \$           Used Accessory Purchase         \$0         \$0         \$0         \$0           Boat Insurance         \$22,991         \$7,937         \$2,826         \$2,794         \$           Boat Maintenance         \$24,964         \$1,889         \$705         \$673           Boat Registration         \$9,962         \$9,136         \$0         \$3,321         \$           Boat Storage         \$21,078         \$3,889         \$4,631         \$2,231         \$           Boat Purchase Fees         \$2,959         \$1,342         \$326         \$434           New Vehicle Purchase         \$146,670         \$3,412         \$2,684         \$1,585           Used Vehicle Purchase         \$92,010         \$43,606         \$10,019         \$14,000         \$           Vehicle Insurance         \$15,185         \$5,242         \$1,866         \$1,845           Vehicle Maintenance         \$14,455         \$5,838         \$1,261         \$1,865           Vehicle Purchase Fees         \$20,950         \$9,503         \$2,305         \$3,074         \$  |                   |                          |              |                  |                 |                                       | \$0                    |
| New Accessory Purchase         \$45,706         \$10,790         \$4,295         \$3,931         \$           Used Accessory Purchase         \$0         \$0         \$0         \$0           Boat Insurance         \$22,991         \$7,937         \$2,826         \$2,794         \$           Boat Maintenance         \$24,964         \$1,889         \$705         \$673           Boat Registration         \$9,962         \$9,136         \$0         \$3,321         \$           Boat Storage         \$21,078         \$3,889         \$4,631         \$2,231         \$           Boat Purchase Fees         \$2,959         \$1,342         \$326         \$434           New Vehicle Purchase         \$146,670         \$3,412         \$2,684         \$1,585           Used Vehicle Purchase         \$92,010         \$43,606         \$10,019         \$14,000         \$           Vehicle Insurance         \$15,185         \$5,242         \$1,866         \$1,845           Vehicle Maintenance         \$14,455         \$5,838         \$1,261         \$1,865           Vehicle Purchase Fees         \$20,950         \$9,503         \$2,305         \$3,074         \$           New Home Purchase         \$0         \$0         \$0         \$0  |                   |                          |              |                  |                 |                                       | \$0                    |
| Used Accessory Purchase         \$0         \$0         \$0           Boat Insurance         \$22,991         \$7,937         \$2,826         \$2,794         \$           Boat Maintenance         \$24,964         \$1,889         \$705         \$673           Boat Registration         \$9,962         \$9,136         \$0         \$3,321         \$           Boat Storage         \$21,078         \$3,889         \$4,631         \$2,231         \$           Boat Purchase Fees         \$2,959         \$1,342         \$326         \$434           New Vehicle Purchase         \$146,670         \$3,412         \$2,684         \$1,585           Used Vehicle Purchase         \$92,010         \$43,606         \$10,019         \$14,000         \$           Vehicle Insurance         \$15,185         \$5,242         \$1,866         \$1,845           Vehicle Maintenance         \$14,455         \$5,838         \$1,261         \$1,865           Vehicle Purchase Fees         \$20,950         \$9,503         \$2,305         \$3,074         \$           New Home Purchase         \$0         \$0         \$0         \$0           Second Home Insurance         \$0         \$0         \$0           Second Home Property Tax         \$0   |                   |                          |              |                  | •               | 7 -                                   | \$19,017               |
| Boat Insurance         \$22,991         \$7,937         \$2,826         \$2,794         \$           Boat Maintenance         \$24,964         \$1,889         \$705         \$673           Boat Registration         \$9,962         \$9,136         \$0         \$3,321         \$           Boat Storage         \$21,078         \$3,889         \$4,631         \$2,231         \$           Boat Purchase Fees         \$2,959         \$1,342         \$326         \$434           New Vehicle Purchase         \$146,670         \$3,412         \$2,684         \$1,585           Used Vehicle Purchase         \$92,010         \$43,606         \$10,019         \$14,000         \$           Vehicle Insurance         \$15,185         \$5,242         \$1,866         \$1,845           Vehicle Maintenance         \$14,455         \$5,838         \$1,261         \$1,865           Vehicle Purchase Fees         \$20,950         \$9,503         \$2,305         \$3,074         \$           New Home Purchase         \$0         \$0         \$0         \$0         \$0           Second Home Insurance         \$0         \$0         \$0         \$0           Second Home Property Tax         \$0         \$0         \$0           Second Hom  |                   |                          |              |                  | + /             |                                       | \$13,017               |
| Boat Maintenance         \$24,964         \$1,889         \$705         \$673           Boat Registration         \$9,962         \$9,136         \$0         \$3,321         \$           Boat Storage         \$21,078         \$3,889         \$4,631         \$2,231         \$           Boat Purchase Fees         \$2,959         \$1,342         \$326         \$434           New Vehicle Purchase         \$146,670         \$3,412         \$2,684         \$1,585           Used Vehicle Purchase         \$92,010         \$43,606         \$10,019         \$14,000         \$           Vehicle Insurance         \$15,185         \$5,242         \$1,866         \$1,845           Vehicle Maintenance         \$14,455         \$5,838         \$1,261         \$1,865           Vehicle Purchase Fees         \$20,950         \$9,503         \$2,305         \$3,074         \$           New Home Purchase         \$0         \$0         \$0         \$0         \$0           Second Home Insurance         \$0         \$0         \$0         \$0           Second Home Property Tax         \$0         \$0         \$0           Second Home Purchase Fee         \$0         \$0         \$0           Real Estate Commissions         \$0   |                   |                          |              |                  | 7 -             |                                       | \$13,557               |
| Boat Registration         \$9,962         \$9,136         \$0         \$3,321         \$           Boat Storage         \$21,078         \$3,889         \$4,631         \$2,231         \$           Boat Purchase Fees         \$2,959         \$1,342         \$326         \$434           New Vehicle Purchase         \$146,670         \$3,412         \$2,684         \$1,585           Used Vehicle Purchase         \$92,010         \$43,606         \$10,019         \$14,000         \$           Vehicle Insurance         \$15,185         \$5,242         \$1,866         \$1,845           Vehicle Maintenance         \$14,455         \$5,838         \$1,261         \$1,865           Vehicle Purchase Fees         \$20,950         \$9,503         \$2,305         \$3,074         \$           New Home Purchase         \$0         \$0         \$0         \$0           Second Home Insurance         \$0         \$0         \$0         \$0           Second Home Maintenance         \$0         \$0         \$0         \$0           Second Home Property Tax         \$0         \$0         \$0           Second Home Purchase Fee         \$0         \$0         \$0           Real Estate Commissions         \$0         \$0         \$  |                   |                          |              |                  | . ,             |                                       | \$3,268                |
| Boat Storage         \$21,078         \$3,889         \$4,631         \$2,231         \$           Boat Purchase Fees         \$2,959         \$1,342         \$326         \$434           New Vehicle Purchase         \$146,670         \$3,412         \$2,684         \$1,585           Used Vehicle Purchase         \$92,010         \$43,606         \$10,019         \$14,000         \$           Vehicle Insurance         \$15,185         \$5,242         \$1,866         \$1,845           Vehicle Maintenance         \$14,455         \$5,838         \$1,261         \$1,865           Vehicle Purchase Fees         \$20,950         \$9,503         \$2,305         \$3,074         \$           New Home Purchase         \$0         \$0         \$0         \$0           Second Home Insurance         \$0         \$0         \$0         \$0           Second Home Maintenance         \$0         \$0         \$0         \$0           Second Home Property Tax         \$0         \$0         \$0         \$0           Second Home Purchase Fee         \$0         \$0         \$0         \$0           Real Estate Commissions         \$0         \$0         \$0  |                   |                          | . ,          |                  |                 |                                       | \$12,457               |
| Boat Purchase Fees         \$2,959         \$1,342         \$326         \$434           New Vehicle Purchase         \$146,670         \$3,412         \$2,684         \$1,585           Used Vehicle Purchase         \$92,010         \$43,606         \$10,019         \$14,000         \$14,000           Vehicle Insurance         \$15,185         \$5,242         \$1,866         \$1,845           Vehicle Maintenance         \$14,455         \$5,838         \$1,261         \$1,865           Vehicle Purchase Fees         \$20,950         \$9,503         \$2,305         \$3,074         \$1,865           New Home Purchase         \$0         \$0         \$0         \$0         \$0         \$0           Second Home Insurance         \$0         \$0         \$0         \$0         \$0         \$0           Second Home Maintenance         \$0         \$0         \$0         \$0         \$0         \$0           Second Home Property Tax         \$0         \$0         \$0         \$0         \$0           Second Home Purchase Fee         \$0         \$0         \$0         \$0           Real Estate Commissions         \$0         \$0         \$0         \$0  |                   |                          |              |                  |                 |                                       | \$10,751               |
| New Vehicle Purchase         \$146,670         \$3,412         \$2,684         \$1,585           Used Vehicle Purchase         \$92,010         \$43,606         \$10,019         \$14,000         \$           Vehicle Insurance         \$15,185         \$5,242         \$1,866         \$1,845           Vehicle Maintenance         \$14,455         \$5,838         \$1,261         \$1,865           Vehicle Purchase Fees         \$20,950         \$9,503         \$2,305         \$3,074         \$           New Home Purchase         \$0         \$0         \$0         \$0           Second Home Insurance         \$0         \$0         \$0         \$0           Second Home Maintenance         \$0         \$0         \$0         \$0           Second Home Property Tax         \$0         \$0         \$0         \$0           Second Home Purchase Fee         \$0         \$0         \$0         \$0           Real Estate Commissions         \$0         \$0         \$0  |                   |                          |              |                  | . ,             |                                       | \$2,102                |
| Used Vehicle Purchase         \$92,010         \$43,606         \$10,019         \$14,000         \$          \$14,000         \$          \$14,000         \$          \$14,000         \$          \$14,000         \$          \$14,000         \$          \$14,000         \$          \$14,000         \$          \$1,845         \$          \$1,845         \$          \$1,845         \$          \$1,865         \$          \$1,865         \$          \$1,865         \$          \$1,865         \$          \$1,865         \$          \$1,865         \$          \$1,865         \$          \$1,865         \$          \$1,865         \$          \$1,865         \$          \$1,865         \$          \$          \$1,865         \$    |                   |                          |              |                  |                 |                                       | \$7,682                |
| Vehicle Insurance         \$15,185         \$5,242         \$1,866         \$1,845           Vehicle Maintenance         \$14,455         \$5,838         \$1,261         \$1,865           Vehicle Purchase Fees         \$20,950         \$9,503         \$2,305         \$3,074         \$           New Home Purchase         \$0         \$0         \$0         \$0           Second Home Insurance         \$0         \$0         \$0         \$0           Second Home Maintenance         \$0         \$0         \$0         \$0           Second Home Property Tax         \$0         \$0         \$0         \$0           Second Home Purchase Fee         \$0         \$0         \$0         \$0           Real Estate Commissions         \$0         \$0         \$0  |                   |                          |              |                  |                 |                                       | \$67,625               |
| Vehicle Maintenance         \$14,455         \$5,838         \$1,261         \$1,865           Vehicle Purchase Fees         \$20,950         \$9,503         \$2,305         \$3,074         \$           New Home Purchase         \$0         \$0         \$0         \$0           Second Home Insurance         \$0         \$0         \$0         \$0           Second Home Maintenance         \$0         \$0         \$0         \$0           Second Home Property Tax         \$0         \$0         \$0         \$0           Second Home Purchase Fee         \$0         \$0         \$0         \$0           Real Estate Commissions         \$0         \$0         \$0   |                   |                          |              |                  |                 |                                       | \$8,954                |
| Vehicle Purchase Fees         \$20,950         \$9,503         \$2,305         \$3,074         \$           New Home Purchase         \$0         \$0         \$0         \$0           Second Home Insurance         \$0         \$0         \$0         \$0           Second Home Maintenance         \$0         \$0         \$0         \$0           Second Home Property Tax         \$0         \$0         \$0         \$0           Second Home Purchase Fee         \$0         \$0         \$0         \$0           Real Estate Commissions         \$0         \$0         \$0         \$0  |                   |                          |              |                  |                 |                                       | \$8,964                |
| New Home Purchase         \$0         \$0         \$0           Second Home Insurance         \$0         \$0         \$0           Second Home Maintenance         \$0         \$0         \$0           Second Home Property Tax         \$0         \$0         \$0           Second Home Purchase Fee         \$0         \$0         \$0           Real Estate Commissions         \$0         \$0         \$0  | }                 |                          |              |                  |                 |                                       | \$14,883               |
| Second Home Insurance         \$0         \$0         \$0           Second Home Maintenance         \$0         \$0         \$0           Second Home Property Tax         \$0         \$0         \$0           Second Home Purchase Fee         \$0         \$0         \$0           Real Estate Commissions         \$0         \$0         \$0  | ŀ                 |                          |              | . ,              | . ,             |                                       | \$14,000               |
| Second Home Maintenance         \$0         \$0         \$0           Second Home Property Tax         \$0         \$0         \$0           Second Home Purchase Fee         \$0         \$0         \$0           Real Estate Commissions         \$0         \$0         \$0  | }                 |                          |              |                  |                 |                                       | \$(                    |
| Second Home Property Tax         \$0         \$0         \$0           Second Home Purchase Fee         \$0         \$0         \$0           Real Estate Commissions         \$0         \$0         \$0  | }                 |                          |              |                  |                 |                                       | \$0                    |
| Second Home Purchase Fee         \$0         \$0         \$0           Real Estate Commissions         \$0         \$0         \$0   | }                 |                          |              |                  |                 |                                       | \$(                    |
| Real Estate Commissions \$0 \$0 \$0 \$0  | }                 |                          |              |                  |                 |                                       | \$(                    |
|  | -                 |                          |              |                  |                 |                                       | \$(                    |
| I INTOLONIAL I MENUANTI MANGROOM MANDON MENDONALI MIN  | }                 |                          | \$629,141    | \$0<br>\$146,683 | \$0<br>\$42,847 | \$0<br>\$51,045                       | \$240,575              |
|  | Total             | i otai Annuai            |              | . ,              | . ,             | ' '                                   | \$240,575<br>\$253,944 |

Table 13. Total Employment Generated in Connecticut from Marine Recreational Fishing in 2006 (employment is total jobs, expenditures are in thousands of dollars)

|                 | ctal jobs, expenditures are |                           |       | Indirect Impact | Induced Impact | Total Impact |
|-----------------|-----------------------------|---------------------------|-------|-----------------|----------------|--------------|
| Impact Type     | Impact Category             | \$12,852                  | 41    | 15              |                | 7            |
| Trip Impacts    | Private Transportation      | , , , , , , , , , , , , , |       |                 |                |              |
|                 | Public Transportation       | \$0                       | 0     | 0               | 0              | (            |
|                 | Auto Rental                 | \$1                       | 0     | 0               | 0              | (            |
|                 | Food from Grocery Stores    | \$2,386                   | 9     | 2               | 3              | 14           |
|                 | Food from Restaurants       | \$1,443                   | 26    | 3               | 4              | 33           |
|                 | Lodging                     | \$292                     | 3     | 1               | 1              | Į            |
|                 | Boat Fuel                   | \$6,883                   | 22    | 8               | 11             | 4            |
|                 | Boat & Equipment Rental     | \$236                     | 3     | 1               | 1              | 4            |
|                 | Charter Fees                | \$2,357                   | 26    | 6               | 6              | 38           |
|                 | Charter Crew Tips           | \$32                      | 0     | 0               | 0              | ·            |
|                 | Catch Processing            | \$1                       | 0     | 0               | 0              | (            |
|                 | Access & Parking            | \$13                      | 0     | 0               | 0              | (            |
|                 | Bait                        | \$5,789                   | 42    | 6               | 9              | 57           |
|                 | lce                         | \$66                      | 0     | 0               | _              | (            |
| ,               | Tackle Used on Trip         | \$3,433                   | 27    | 4               | 6              | 37           |
|                 | Tournament Fees             | \$17                      | 0     | 0               | 0              | (            |
|                 | Gifts and Souvenirs         | \$0                       | 0     | 0               | -              | (            |
| ŀ               | Trip Total                  | \$35,802                  | 199   | 45              | -              | 306          |
| Durable Impacts | Tackle                      | \$51,538                  | 98    | 49              |                | 23           |
| Darabio impacto | Rods & Reels                | \$62,054                  |       | 59              |                | 278          |
| ,               | Other Gear                  | \$23,978                  |       | 23              |                | 107          |
| ,               | Camping Equipment           | \$365                     | 1     | 0               |                | 10.          |
| ,               | Binnoculars                 | \$652                     | 2     | 1               | 1              |              |
| ,               | Clothing                    | \$12,055                  | 45    | 13              | 37             | 94           |
| ,               | Taxidermy                   | \$1,183                   | 12    | 9               |                | 26           |
| ,               | Magazine Subscriptions      | \$6,627                   | 10    | 5               |                | 22           |
| ,               | Club Dues                   | \$628                     | 7     | 2               |                | 10           |
| ,               | License Fees                | \$2,609                   | 33    | 0               |                | 53           |
| ,               | New Boat Purchase           | \$50,521                  | 271   | 29              |                | 343          |
| ,               | Used Boat Purchase          | \$0                       | 0     | 0               |                | (            |
| ,               | New Canoe Purchase          | \$0                       | 0     | 0               |                | (            |
| ,               | Used Canoe Purchase         | \$0                       | 0     | 0               |                | (            |
| ,               | New Accessory Purchase      | \$45,706                  | 330   | 67              | 87             | 484          |
| ,               | Used Accessory Purchase     | \$0                       | 0     | 0               |                | (            |
| ,               | Boat Insurance              | \$22,991                  | 68    | 31              | 62             | 16           |
| ,               | Boat Maintenance            | \$24,964                  | 26    | 10              |                | 5            |
|                 | Boat Registration           | \$9,962                   | 128   | 0               |                | 193          |
|                 | Boat Storage                | \$21,078                  | 34    | 57              | 50             | 14           |
|                 | Boat Purchase Fees          | \$2,959                   | 9     | 6               |                | 25           |
|                 | New Vehicle Purchase        | \$146,670                 | 26    | 41              | 35             | 102          |
| ŀ               | Used Vehicle Purchase       | \$92,010                  |       | 174             |                | 1,220        |
| ŀ               | Vehicle Insurance           | \$15,185                  | 45    | 21              | 41             | 107          |
| ľ               | Vehicle Maintenance         | \$14,455                  | 150   | 24              |                | 216          |
|                 | Vehicle Purchase Fees       | \$20,950                  | 66    | 41              | 68             | 176          |
|                 | New Home Purchase           | \$0                       | 0     | 0               |                | 173          |
|                 | Second Home Insurance       | \$0                       | 0     | 0               |                | (            |
|                 | Second Home Maintenance     | \$0                       | 0     | 0               |                | (            |
| ŀ               | Second Home Property Tax    | \$0                       |       | 0               |                |              |
| ŀ               | Second Home Purchase Fee    | \$0                       | 0     | 0               | _              | ,            |
| ŀ               | Real Estate Commissions     | \$0                       | 0     | 0               |                | (            |
| •               | Total Annual                | \$629,141                 | 2,261 | 663             |                | 4,04         |
|                 | i Viai Alliluai             | ΨυΖυ, 141                 | ۱ ک,ک | 000             | 1,123          | T,U41        |

Table 14. Total Economic Impacts Generated in Connecticut from Marine Recreational Fishing Trip Expenditures by Resident Status and Mode in 2006 (in thousands of dollars except employment is total jobs)

| 1              |                 |                        |                  |                       | - I - J          | ,, J ,            |
|----------------|-----------------|------------------------|------------------|-----------------------|------------------|-------------------|
| C              | Т               | Expenditures (\$1,000) | Output (\$1,000) | Value Added (\$1,000) | Income (\$1,000) | Employment (Jobs) |
| Fishing Mode   | Resident Status | \$2,503                | \$3,724          | \$2,301               | \$1,320          | 36                |
| Party/Charter  | Resident        |                        |                  |                       |                  |                   |
|                | Non-Resident    | \$718                  | \$1,077          | \$666                 | \$382            | 10                |
|                | Total           | \$3,221                | \$4,801          | \$2,967               | \$1,702          | 46                |
| Private/Rental | Resident Status | \$22,679               | \$22,183         | \$13,934              | \$8,090          | 175               |
|                | Resident        |                        |                  |                       |                  |                   |
|                | Non-Resident    | \$1,083                | \$1,076          | \$677                 | \$389            | 8                 |
|                | Total           | \$23,762               | \$23,259         | \$14,610              | \$8,479          | 183               |
| Shore          | Resident Status | \$7,739                | \$7,240          | \$4,491               | \$2,707          | 65                |
|                | Resident        |                        |                  |                       |                  |                   |
|                | Non-Resident    | \$1,079                | \$1,364          | \$833                 | \$481            | 12                |
|                | Total           | \$8,819                | \$8,603          | \$5,325               | \$3,188          | 77                |
| Total          | Resident Status | \$32,922               | \$33,147         | \$20,725              | \$12,118         | 275               |
|                | Resident        |                        |                  |                       |                  |                   |
|                | Non-Resident    | \$2,881                | \$3,516          | \$2,177               | \$1,252          | 31                |
|                | Total           | \$35.802               | \$36.663         | \$22.902              | \$13.369         | 306               |

Table 15. Federal and State Tax Impacts Generated in Connecticut from Marine Recreational Fishing in 2006 (in thousands of dollars)

| Table 13. Federal and State                  | Tax Impacts Generated in C           |          |                    |                        |                            |                       |           |
|--|--------------------------------------|----------|--------------------|------------------------|----------------------------|-----------------------|-----------|
| Category                                     | Entity                               |          | Proprietary Income | Household Expenditures | Enterprises (Corporations) | Indirect Business Tax |           |
| Transfers                                    | Enterprises (Corporations)           | \$212    |                    |                        |                            |                       | \$212     |
| Enterprise Sub-Total                         | Enterprises (Corporations)           | \$212    |                    |                        |                            |                       | \$212     |
| Corporate Profits Tax                        | Federal Government Non-Defense       |          |                    |                        | \$8,111                    |                       | \$8,111   |
| Indirect Business Tax: Custom Duty           | Federal Government Non-Defense       | -        |                    |                        |                            | \$1,221               | \$1,221   |
| Indirect Business Tax: Excixe Tax            | Federal Government Non-Defense       |          |                    |                        |                            | \$3,292               | \$3,292   |
| Indirect Business Tax: Fed Non Taxes         | Federal Government Non-Defense       |          |                    | -                      |                            | \$1,493               | \$1,493   |
| Personal Tax: Estate and Gift Tax            | Federal Government Non-Defense       |          |                    |                        |                            |                       |           |
| Personal Tax:Income Tax                      | Federal Government Non-Defense       |          |                    | \$31,890               |                            |                       | \$31,890  |
| Personal Tax: Non Taxes (Fines-Fees)         | Federal Government Non-Defense       |          |                    |                        |                            |                       |           |
| Social Insurance Tax-Employee Contribution   | Federal Government Non-Defense       | \$11,234 | \$1,928            |                        |                            |                       | \$13,162  |
| Social Insurance Tax-Employer Contribution   | Federal Government Non-Defense       | \$11,400 |                    |                        |                            |                       | \$294     |
| Federal Non Defense Sub-Total                | Federal Government Non-Defense       | \$22,634 | \$1,928            | \$31,890               | \$8,111                    | \$6,007               | \$70,570  |
| Corporate Profit Tax                         | State/Local Government Non-Education |          |                    |                        |                            |                       | \$1,207   |
| Dividends                                    | State/Local Government Non-Education |          |                    |                        |                            |                       | \$1,405   |
| Indirect Business Tax: Motor Vehicle License | State/Local Government Non-Education |          |                    |                        |                            | \$294                 | \$294     |
| Indirect Business Tax: Other Taxes           | State/Local Government Non-Education |          |                    |                        |                            | \$1,682               | \$1,682   |
| Indirect Business Tax: Property Tax          | State/Local Government Non-Education |          |                    |                        |                            | \$17,401              | \$17,401  |
| Indirect Business Tax: S/L Non Taxes         | State/Local Government Non-Education |          |                    |                        |                            | \$987                 | \$987     |
| Indirect Business Tax: Sales Tax             | State/Local Government Non-Education |          |                    |                        |                            | \$16,144              | \$16,144  |
| Indirect Business Tax: Severance Tax         | State/Local Government Non-Education |          |                    |                        |                            | \$0                   | \$0       |
| Personal Tax: Estate and Gift Tax            | State/Local Government Non-Education |          |                    |                        |                            |                       |           |
| Personal Tax: Income Tax                     | State/Local Government Non-Education |          |                    | \$7,522                |                            |                       | \$7,522   |
| Personal Tax: Motor Vehicle License          | State/Local Government Non-Education |          |                    | \$182                  |                            | -                     | \$182     |
| Personal Tax: Non Taxes (Fines-Fees)         | State/Local Government Non-Education |          |                    | \$949                  |                            |                       | \$949     |
| Personal Tax: Other Tax (Fish/Hunt)          | State/Local Government Non-Education |          |                    | \$22                   |                            |                       | \$22      |
| Personal Tax: Property Tax                   | State/Local Government Non-Education |          |                    | \$120                  |                            |                       | \$120     |
| Social Insurance Tax-Employee Contribution   | State/Local Government Non-Education | \$73     |                    |                        |                            |                       | \$73      |
| Social Insurance Tax-Employer Contribution   | State/Local Government Non-Education | \$294    |                    |                        |                            |                       | \$294     |
| State/Local Sub-Total                        | State/Local Government Non-Education | \$368    |                    | \$8,796                | \$2,612                    | \$36,508              | \$48,283  |
| Total  | All                                  | \$23,213 | \$1,928            | \$40,686               | \$10,723                   | \$42,514              | \$119,064 |

|                        | rpenditures by Mode                               | ,,,,,,,,   |                    |                | sident Status      |     |  |
|------------------------|---|--|--------------------|----------------|--------------------|-----|--|
|                        |   |  | Reside             | ent            | Non-Res            |     |  |
|                        |   | T  | Mean Expenditure   | Standard Error |                    |     |  |
| Expenditure Type       | Expenditure Category                              | Fishing Mode                                     | \$8.03             | 0.39           | \$18.16            | 0.8 |  |
| Trip Expenditures      | Private Transportation                            | Party/Charter<br>Private/Rental                  | \$9.19             | 0.53           | \$21.39            | 1.0 |  |
|                        |   | Shore  | \$8.66             | 0.58           |                    |     |  |
|                        | Public Transportation                             | Party/Charter                                    | \$0.00             | 0.00           |                    |     |  |
|                        |   | Private/Rental                                   | \$0.00             | 0              |                    |     |  |
|                        |   | Shore  | \$0.01             | 0.01           | \$0.00             |     |  |
|                        | Auto Rental                                       | Party/Charter                                    | \$0.11             | 0.08           |                    |     |  |
|                        |   | Private/Rental                                   | \$0.00             | 0              |                    |     |  |
|                        | - I.  | Shore  | \$0.00             | 0              |                    |     |  |
|                        | Food from Grocery Stores                          | Party/Charter                                    | \$5.57             | 0.37           |                    |     |  |
|                        |   | Private/Rental<br>Shore                          | \$5.05<br>\$6.20   | 0.43<br>0.73   | \$11.33<br>\$26.93 |     |  |
|                        | Food from Restaurants                             | Party/Charter                                    | \$2.77             | 0.46           |                    |     |  |
|                        |   | Private/Rental                                   | \$1.92             | 0.23           |                    |     |  |
|                        |   | Shore  | \$3.47             | 0.5            | \$23.70            | 3.3 |  |
|                        | Lodging   | Party/Charter                                    | \$0.05             | 0.03           |                    |     |  |
|                        |   | Private/Rental                                   | \$0.03             | 0.02           |                    |     |  |
|                        | 5 .5 .  | Shore  | \$1.57             | 1              | \$20.83            |     |  |
|                        | Boat Fuel   | Private/Rental                                   | \$10.28<br>\$0.00  | 0.81           |                    |     |  |
|                        | Boat & Equipment Rental                           | Party/Charter<br>Private/Rental                  | \$0.00             | 0              |                    |     |  |
|                        |   | Shore  | \$0.00             | 0              |                    |     |  |
|                        | Charter Fees                                      | Party/Charter                                    | \$47.87            | 3.04           |                    |     |  |
|                        | Charter Crew Tips                                 | Party/Charter                                    | \$3.11             | 0.45           |                    |     |  |
|                        | Catch Processing                                  | Party/Charter                                    | \$0.00             | 0              | \$0.00             |     |  |
|                        |   | Private/Rental                                   | \$0.00             | 0              |                    |     |  |
|                        |   | Shore  | \$0.00             | 0              |                    |     |  |
|                        | Access & Parking                                  | Party/Charter                                    | \$0.32             | 0.04           |                    |     |  |
|                        |   | Private/Rental                                   | \$0.19<br>\$0.45   | 0.03<br>0.06   |                    |     |  |
|                        | Bait  | Shore<br>Party/Charter                           | \$0.45<br>\$0.47   | 0.00           |                    |     |  |
|                        | Bait  | Private/Rental                                   | \$4.56             | 0.25           |                    |     |  |
|                        |   | Shore  | \$3.16             | 0.21           |                    |     |  |
|                        | Ice   | Party/Charter                                    | \$0.60             | 0.05           | \$0.78             | 0.0 |  |
|                        |   | Private/Rental                                   | \$0.76             | 0.07           | \$1.07             | 0.1 |  |
|                        |   | Shore  | \$0.58             | 0.07           |                    |     |  |
|                        | Tackle Used on Trip                               | Party/Charter                                    | \$2.21             | 0.26           |                    |     |  |
|                        |   | Private/Rental                                   | \$2.84             | 0.44           |                    |     |  |
|                        | Tournament Fees                                   | Shore<br>Party/Charter                           | \$3.16<br>\$1.21   | 0.35<br>0.12   |                    |     |  |
|                        | Tournament rees                                   | Private/Rental                                   | \$0.45             | 0.27           |                    |     |  |
|                        |   | Shore  | \$0.00             | 0              |                    |     |  |
|                        | Gifts and Souvenirs                               | Party/Charter                                    | \$0.09             | 0.05           | \$1.27             | 0.2 |  |
|                        |   | Private/Rental                                   | \$0.07             | 0.05           |                    |     |  |
|                        |   | Shore  | \$0.07             | 0.03           |                    |     |  |
|                        | Trip Total  | Party/Charter                                    | \$72.42            | 5.42           |                    |     |  |
|                        |   | Private/Rental<br>Shore                          | \$35.33<br>\$27.31 | 3.13<br>3.55   |                    |     |  |
| Equipment Expenditures | Tackle  | Shore  | \$47.14            | 8.6            |                    |     |  |
| Equipment Expenditures | Rods & Reels                                      |  | \$59.10            | 7.88           |                    |     |  |
|                        | Other Gear  |  | \$38.26            | 5.7            |                    |     |  |
|                        | Camping Equipment                                 |  | \$2.47             | 1.18           | \$1.32             | 0.5 |  |
|                        | Binnoculars                                       |  | \$2.88             | 1.49           |                    |     |  |
|                        | Clothing  | <b></b>  | \$9.10             | 1.85           |                    |     |  |
|                        | Taxidermy   | <del>                                     </del> | \$1.56             | 0.85           |                    |     |  |
|                        | Magazine Subscriptions Club Dues                  | <del> </del>                                     | \$5.30<br>\$1.92   | 0.92<br>0.79   |                    |     |  |
|                        | License Fees                                      | <del>                                     </del> | \$8.57             | 1.55           |                    |     |  |
|                        | New Boat Purchase                                 | İ  | \$6.99             | 4.25           |                    |     |  |
|                        | Used Boat Purchase                                | L  | \$0.12             | 0.08           |                    |     |  |
|                        | New Canoe Purchase                                |  | \$0.51             | 0.52           | \$0.46             | 0.2 |  |
|                        | Used Canoe Purchase                               |  | \$0.00             | 0              |                    |     |  |
|                        | New Accessory Purchase                            |  | \$12.38            | 3.01           |                    |     |  |
|                        | Used Accessory Purchase                           | <b>_</b>   | \$0.00             | 0              |                    |     |  |
|                        | Boat Insurance                                    | <del>                                     </del> | \$12.00<br>\$13.63 | 2.58<br>3.99   |                    |     |  |
|                        | Boat Maintenance Boat Registration                | <del>                                     </del> | \$13.63<br>\$5.06  | 3.99           |                    |     |  |
|                        | Boat Registration  Boat Storage                   | <del>                                     </del> | \$1.97             | 0.77           |                    |     |  |
|                        | Boat Purchase Fees                                | 1  | \$0.24             | 0.17           |                    |     |  |
|                        | New Vehicle Purchase                              |  | \$924.64           | 548.75         |                    |     |  |
|                        | Used Vehicle Purchase                             |  | \$48.81            | 28.48          | \$1.67             |     |  |
|                        | Vehicle Insurance                                 |  | \$45.80            | 14.47          |                    |     |  |
|                        | Vehicle Maintenance                               |  | \$32.15            | 10.72          |                    |     |  |
|                        | Vehicle Purchase Fees                             |  | \$31.64            | 18.78          |                    |     |  |
|                        | New Home Purchase                                 | <b>_</b>   | \$32.07            | 31.96          |                    |     |  |
|                        | Second Home Insurance                             | <del>                                     </del> | \$2.57             | 1.63           |                    |     |  |
|                        | Second Home Maintenance                           |  | \$5.20<br>\$0.61   | 2.73           |                    |     |  |
|                        | Second Home Property Tax Second Home Purchase Fee |  | \$0.61<br>\$1.07   | 0.35<br>1.07   |                    |     |  |
|                        | Real Estate Commissions                           | <del>                                     </del> | \$1.07<br>\$0.00   | 1.07           |                    |     |  |
|                        |   |  | φ0.00              | U              | g \$4.50           |     |  |

Table 17. Total Marine Recreational Fishing Expenditures in Delaware by Resident Status in 2006 (in thousands of dollars)

| ousands of dollars)    |  | Resider  |                            |                     | t Status              |                            |                      |                     |
|------------------------|--|--|----------------------------|---------------------|-----------------------|----------------------------|----------------------|---------------------|
|                        | <b>5</b> 2                                       |  |                            | Resident            |                       | N                          | on-Resident          |                     |
| Expenditure Type       | Expenditure Category                             | Fishing Mode                                     | Total Expenditure<br>\$129 | Lower Bound<br>\$50 | Upper Bound<br>\$208  | Total Expenditure<br>\$471 | Lower Bound<br>\$268 | Upper Bound<br>\$67 |
| Trip Expenditures      | Private Transportation                           | Party/Charter                                    | Ψ123                       | φοσ                 | Ψ200                  | Ψ47 1                      | Ψ200                 | ΨΟΊ                 |
|                        | -  | Private/Rental                                   | \$3,509                    | \$2,798             | \$4,220               | \$6,194                    | \$4,751              | \$7,63              |
|                        | Dublic Transmistation                            | Shore  | \$2,365                    | \$1,829             | \$2,901               | \$4,895                    | \$3,650              | \$6,13              |
|                        | Public Transportation                            | Party/Charter<br>Private/Rental                  | \$0<br>\$0                 | \$0<br>\$0          | \$0<br>\$0            | \$3<br>\$8                 | \$0<br>\$0           |                     |
|                        |  | Shore  | \$2                        | \$0                 | \$5                   | \$0                        | \$0                  |                     |
|                        | Auto Rental                                      | Party/Charter                                    | \$2                        | \$0                 | \$4                   | \$0                        | \$0                  | \$                  |
|                        |  | Private/Rental                                   | \$0                        | \$0                 | \$0                   | \$28                       | \$0                  |                     |
|                        | Food from Grocery Stores                         | Shore<br>Party/Charter                           | \$0<br>\$89                | \$0<br>\$34         | \$0<br>\$145          | \$0<br>\$232               | \$0<br>\$127         | \$33                |
|                        | 1 dou from Grocery Stores                        | Private/Rental                                   | \$1,927                    | \$1,471             | \$2,383               | \$3,280                    | \$2,223              | \$4,33              |
|                        |  | Shore  | \$1,692                    | \$1,192             | \$2,193               | \$5,175                    | \$2,858              | \$7,49              |
|                        | Food from Restaurants                            | Party/Charter                                    | \$44                       | \$14                | \$75                  | \$305                      | \$157                | \$45                |
|                        |  | Private/Rental                                   | \$732                      | \$519               | \$944                 | \$3,363                    | \$2,196              | \$4,53              |
|                        | Lodging  | Shore<br>Party/Charter                           | \$947<br>\$1               | \$628<br>\$0        | \$1,265<br>\$2        | \$4,554<br>\$191           | \$2,945<br>\$97      | \$6,16<br>\$28      |
|                        | Louging  | Private/Rental                                   | \$13                       | \$0                 | \$28                  | \$785                      | \$283                | \$1,28              |
|                        |  | Shore  | \$427                      | \$0                 | \$968                 | \$4,002                    | \$1,671              | \$6,33              |
|                        | Boat Fuel  | Private/Rental                                   | \$3,922                    | \$3,031             | \$4,813               | \$3,778                    | \$2,745              | \$4,81              |
|                        | Boat & Equipment Rental                          | Party/Charter                                    | \$0                        | \$0                 | \$0                   | \$0                        | \$0                  | \$                  |
|                        |  | Private/Rental                                   | \$0<br>\$0                 | \$0<br>\$0          | \$0<br>\$0            | \$8<br>\$0                 | \$0<br>\$0           | \$2<br>\$           |
|                        | Charter Fees                                     | Shore<br>Party/Charter                           | \$768                      | \$0<br>\$293        | \$1,242               | \$1,782                    | \$1,007              | \$2,55              |
|                        | Charter Crew Tips                                | Party/Charter                                    | \$50                       | \$17                | \$83                  | \$105                      | \$54                 | \$15                |
|                        | Catch Processing                                 | Party/Charter                                    | \$0                        | \$0                 | \$0                   | \$0                        | \$0                  | 9                   |
|                        |  | Private/Rental                                   | \$0                        | \$0                 | \$0                   | \$0                        | \$0                  | \$                  |
|                        | Access 9 Da-life                                 | Shore<br>Party/Charter                           | \$0<br>\$5                 | \$0                 | \$0                   | \$0                        | \$0                  | \$                  |
|                        | Access & Parking                                 | Party/Charter<br>Private/Rental                  | \$5<br>\$71                | \$2<br>\$45         | \$9<br>\$98           | \$26<br>\$394              | \$13<br>\$216        | \$3<br>\$57         |
|                        |  | Shore  | \$123                      | \$84                | \$161                 | \$784                      | \$442                | \$1,12              |
| Ī                      | Bait   | Party/Charter                                    | \$8                        | \$3                 | \$12                  | \$13                       | \$6                  | \$1                 |
|                        |  | Private/Rental                                   | \$1,740                    | \$1,393             | \$2,088               | \$1,525                    | \$1,106              | \$1,94              |
|                        |  | Shore  | \$862                      | \$667               | \$1,057               | \$849                      | \$609                | \$1,08              |
|                        | Ice  | Party/Charter<br>Private/Rental                  | \$10<br>\$289              | \$4<br>\$220        | \$16<br>\$359         | \$20<br>\$311              | \$11<br>\$209        | \$3<br>\$41         |
|                        |  | Shore  | \$158                      | \$220<br>\$112      | \$205                 | \$147                      | \$87                 | \$20                |
|                        | Tackle Used on Trip                              | Party/Charter                                    | \$35                       | \$13                | \$58                  | \$46                       | \$23                 | \$6                 |
|                        | ·  | Private/Rental                                   | \$1,083                    | \$707               | \$1,460               | \$1,057                    | \$681                | \$1,43              |
|                        |  | Shore  | \$864                      | \$617               | \$1,111               | \$1,337                    | \$877                | \$1,79              |
|                        | Tournament Fees                                  | Party/Charter                                    | \$19                       | \$7                 | \$32                  | \$23                       | \$13                 | \$3                 |
|                        |  | Private/Rental<br>Shore                          | \$173<br>\$0               | \$0<br>\$0          | \$376<br>\$0          | \$37<br>\$23               | \$0<br>\$3           | \$9<br>\$4          |
|                        | Gifts and Souvenirs                              | Party/Charter                                    | \$1                        | \$0                 | \$3                   | \$33                       | \$16                 |                     |
|                        |  | Private/Rental                                   | \$25                       | \$0                 | \$60                  | \$198                      | \$74                 | \$32                |
|                        |  | Shore  | \$18                       | \$0                 | \$37                  | \$686                      | \$351                | \$1,02              |
| Equipment Expenditures | Trip Total                                       | Party/Charter                                    | \$1,161                    | \$435               | \$1,888               | \$3,249                    | \$1,791              | \$4,70              |
|                        |  | Private/Rental<br>Shore                          | \$13,486<br>\$7,458        | \$10,183<br>\$5,128 | \$16,831<br>\$9,902   | \$20,966<br>\$22,452       | \$14,484<br>\$13,493 | \$27,51<br>\$31,41  |
|                        | Mode Sub-Total                                   | All  | \$22,105                   | \$15,747            | \$28,621              | \$46,666                   | \$29,768             | \$63,62             |
|                        | Tackle   |  | \$6,454                    | \$3,983             | \$8,925               | \$5,704                    | \$4,172              | \$7,23              |
|                        | Rods & Reels                                     |  | \$8,093                    | \$5,701             | \$10,485              | \$9,865                    | \$6,450              | \$13,27             |
|                        | Other Gear                                       |  | \$5,238                    | \$3,546             | \$6,930               | \$3,461                    | \$2,500              | \$4,42              |
|                        | Camping Equipment Binnoculars                    |  | \$338<br>\$395             | \$19<br>\$0         | \$657<br>\$796        | \$270<br>\$130             | \$52<br>\$18         | \$48<br>\$24        |
|                        | Clothing   | <del> </del>                                     | \$1,246                    | \$720               | \$1,771               | \$899                      | \$457                | \$24<br>\$1,34      |
|                        | Taxidermy  | <u></u>  | \$213                      | \$0                 | \$442                 | \$492                      | \$0                  | \$1,26              |
|                        | Magazine Subscriptions                           |  | \$725                      | \$460               | \$990                 | \$2,703                    | \$1,796              | \$3,61              |
|                        | Club Dues  | ļ  | \$263                      | \$49                | \$477                 | \$363                      | \$170                | \$55                |
|                        | License Fees New Boat Purchase                   | <del> </del>                                     | \$1,174<br>\$957           | \$728<br>\$0        | \$1,620<br>\$2,102    | \$2,922<br>\$311           | \$1,926<br>\$0       | \$3,91<br>\$76      |
|                        | Used Boat Purchase                               | <del> </del>                                     | \$16                       | \$0                 | \$2,102               | \$311                      | \$0                  |                     |
|                        | New Canoe Purchase                               | <u> </u>   | \$70                       | \$0                 | \$209                 | \$95                       | \$0                  |                     |
|                        | Used Canoe Purchase                              |  | \$0                        | \$0                 | \$0                   | \$0                        | \$0                  | \$                  |
|                        | New Accessory Purchase                           |  | \$1,695                    | \$856               | \$2,533               | \$2,056                    | \$345                |                     |
|                        | Used Accessory Purchase<br>Boat Insurance        | <del> </del>                                     | \$0<br>\$1,643             | \$0<br>\$915        | \$0<br>\$2,371        | \$5<br>\$484               | \$0<br>\$159         | \$1<br>\$81         |
|                        | Boat Insurance Boat Maintenance                  |  | \$1,867                    | \$767               | \$2,371               | \$1,221                    | \$49                 |                     |
|                        | Boat Registration                                |  | \$693                      | \$331               | \$1,054               | \$231                      | \$64                 | \$39                |
|                        | Boat Storage                                     |  | \$269                      | \$61                | \$478                 | \$703                      | \$111                | \$1,29              |
|                        | Boat Purchase Fees                               |  | \$33                       | \$0                 | \$74                  | \$0                        | \$0                  |                     |
|                        | New Vehicle Purchase                             | <b> </b>   | \$126,606<br>\$6.683       | \$0<br>\$0          | \$274,556<br>\$14,364 | \$399<br>\$342             | \$0<br>\$0           |                     |
|                        | Used Vehicle Purchase<br>Vehicle Insurance       | <del>                                     </del> | \$6,683<br>\$6,271         | \$0<br>\$2,301      | \$14,364<br>\$10,242  | \$342<br>\$426             | \$22                 | \$83                |
|                        | Vehicle Maintenance                              | 1  | \$4,401                    | \$1,466             | \$7,337               | \$946                      | \$0                  |                     |
|                        | Vehicle Purchase Fees                            |  | \$4,332                    | \$0                 | \$9,395               | \$49                       | \$0                  | \$14                |
|                        | New Home Purchase                                |  | \$4,391                    | \$0                 | \$12,967              | \$4,666                    | \$0                  | \$12,6              |
|                        | Second Home Insurance                            |  | \$352                      | \$0                 | \$789                 | \$20                       | \$0                  |                     |
|                        | Second Home Maintenance                          |  | \$712                      | \$0<br>\$0          | \$1,449<br>\$170      | \$163<br>\$250             | \$0<br>\$0           |                     |
|                        | Second Home Property Tax                         | <del>                                     </del> | \$84                       | \$0<br>\$0          | \$179<br>\$434        | \$250<br>\$446             | \$0                  |                     |
|                        | Second Home Purchase Fee                         |  |                            |                     |                       |                            |                      |                     |
|                        | Second Home Purchase Fee Real Estate Commissions |  | \$146<br>\$0               | \$0                 | \$0                   | \$922                      | \$0                  |                     |
|                        |  |  |                            |                     |                       |                            |                      | \$2,06              |

Table 18. Total Economic Impacts Generated in Delaware from Marine Recreational Fishing Expenditures by Resident Status in 2006 (in thousands of dollars except employment is total jobs)

| DE                    | ·               | Expenditures | Direct Impact | Indirect Impact | Induced Impact | Total Impact |
|-----------------------|-----------------|--------------|---------------|-----------------|----------------|--------------|
| Impact Type           | Resident Status | \$207,464    | \$125,201     | \$22,624        | \$22,655       | \$170,479    |
| Output (\$1,000)      | Resident        |              |               |                 |                |              |
|                       | Non-Resident    | \$87,209     | \$60,321      | \$13,906        | \$20,313       | \$94,540     |
|                       | Total           | \$294,673    | \$185,522     | \$36,530        | \$42,967       | \$265,019    |
| Value Added (\$1,000) | Resident Status | \$207,464    | \$40,806      | \$11,520        | \$13,731       | \$66,057     |
|                       | Resident        |              |               |                 |                |              |
|                       | Non-Resident    | \$87,209     | \$33,854      | \$7,018         | \$13,550       | \$54,421     |
|                       | Total           | \$294,673    | \$74,660      | \$18,537        | \$27,281       | \$120,478    |
| Income (\$1,000)      | Resident Status | \$207,464    | \$28,873      | \$7,303         | \$7,323        | \$43,499     |
|                       | Resident        |              |               |                 |                |              |
|                       | Non-Resident    | \$87,209     | \$22,943      | \$4,263         | \$8,437        | \$35,643     |
|                       | Total           | \$294,673    | \$51,816      | \$11,566        | \$15,760       | \$79,142     |
| Employment (Jobs)     | Resident Status | \$207,464    | 475           | 151             | 196            | 821          |
|                       | Resident        |              |               |                 |                |              |
|                       | Non-Resident    | \$87,209     | 571           | 97              | 193            | 860          |
|                       | Total           | \$294,673    | 1,045         | 248             | 389            | 1,681        |

Table 19. Total Sales/Output Generated in Delaware from Marine Recreational Fishing in 2006 (in thousands of dollars)

|                   | DE   | Expenditures | Direct Impact | Indirect Impact | Induced Impact     | <b>Total Impact</b> |
|-------------------|--|--------------|---------------|-----------------|--------------------|---------------------|
| Impact Type       | Impact Category                                    | \$17,562     | \$16,595      | \$3,219         | \$2,874            | \$22,688            |
| Trip Impacts      | Private Transportation                             | 1            |               |                 |                    |                     |
|                   | Public Transportation                              | \$12         | \$12          | \$3             | \$4                | \$20                |
|                   | Auto Rental  | \$30         | \$30          | \$11            | \$6                | \$48                |
|                   | Food from Grocery Stores                           | \$12,395     | \$4,850       | \$1,406         | \$1,344            | \$7,601             |
|                   | Food from Restaurants                              | \$9,946      | \$9,946       | \$2,564         | \$2,606            | \$15,116            |
|                   | Lodging  | \$5,419      | \$5,419       | \$1,473         | \$1,429            | \$8,320             |
|                   | Boat Fuel  | \$7,700      | \$7,276       | \$1,412         | \$1,260            | \$9,948             |
|                   | Boat & Equipment Rental                            | \$8          | \$8           | \$2             | \$2                | \$12                |
|                   | Charter Fees                                       | \$2,549      | \$2,549       | \$617           | \$659              | \$3,825             |
|                   | Charter Crew Tips                                  | \$155        | \$155         | \$37            | \$40               | \$232               |
|                   | Catch Processing                                   | \$0          | \$0           | \$0             | \$0                | \$(                 |
|                   | Access & Parking                                   | \$1,403      | \$1,403       | \$406           | \$341              | \$2,150             |
|                   | Bait   | \$4,996      | . ,           | \$716           | \$729              | \$3,706             |
|                   | Ice  | \$936        | \$360         | \$81            | \$103              | \$544               |
|                   | Tackle Used on Trip                                | \$4,421      | \$2,379       | \$579           | \$717              | \$3,675             |
|                   | Tournament Fees                                    | \$275        | \$275         | \$67            | \$71               | \$413               |
|                   | Gifts and Souvenirs                                | \$963        | \$314         | \$50            | \$116              | \$480               |
|                   | Trip Total   | \$68,771     | \$53,833      | \$12,643        | \$12,300           | \$78,777            |
| Durable Impacts   | Tackle   | \$12,158     |               | \$1,150         | \$2,390            | \$10,083            |
| Darable IIIIpaoto | Rods & Reels                                       | \$17,957     | \$9,664       | \$1,698         | \$3,530            | \$14,893            |
|                   | Other Gear   | \$8,699      | \$4,682       | \$823           | \$1,710            | \$7,214             |
|                   | Camping Equipment                                  | \$608        | . ,           | \$48            | \$88               | \$428               |
|                   | Binnoculars  | \$525        | \$0           | \$0             | \$0                | \$0                 |
|                   | Clothing   | \$2,145      |               | \$220           | \$247              | \$1,501             |
|                   | Taxidermy  | \$705        | \$705         | \$146           | \$152              | \$1,003             |
|                   | Magazine Subscriptions                             | \$3,428      |               | \$273           | \$256              | \$1,658             |
|                   | Club Dues  | \$626        | \$626         | \$151           | \$162              | \$939               |
|                   | License Fees                                       | \$4,096      |               | \$0             | \$5,214            | \$6,388             |
|                   | New Boat Purchase                                  | \$1,268      | \$340         | \$81            | \$104              | \$526               |
|                   | Used Boat Purchase                                 | \$16         |               | \$4             | \$5                | \$25                |
|                   | New Canoe Purchase                                 | \$165        |               | \$11            | \$14               | \$68                |
|                   | Used Canoe Purchase                                | \$0          | \$0           | \$0             | \$0                | \$0                 |
|                   | New Accessory Purchase                             | \$3,751      | \$1,550       | \$335           | \$507              | \$2,392             |
|                   | Used Accessory Purchase                            | \$5          | \$5           | \$353<br>\$1    | \$2                | \$8                 |
|                   | Boat Insurance                                     | \$2,127      | \$2,127       | \$526           | \$489              | \$3,142             |
|                   | Boat Maintenance                                   | \$3,088      | \$0           | \$0             | \$0                | \$0,142             |
|                   | Boat Registration                                  | \$924        | \$693         | \$0<br>\$0      | \$748              | \$1,440             |
|                   | Boat Storage                                       | \$972        | \$972         | \$485           | \$169              | \$1,627             |
|                   | Boat Purchase Fees                                 | \$33         | \$33          | \$6             | \$11               | \$50                |
|                   | New Vehicle Purchase                               | \$127,004    | \$64,456      | \$9,715         | \$5,298            | \$79,468            |
|                   | Used Vehicle Purchase                              | \$7,025      | \$7,025       | \$1,538         | \$2,318            | \$10,881            |
|                   | Vehicle Insurance                                  | \$6,698      | \$6,698       | \$1,656         | \$1,539            | \$9,893             |
|                   | Vehicle Maintenance                                | \$5,347      | \$5,347       | \$983           | \$1,501            | \$7,830             |
|                   | Vehicle Maintenance  Vehicle Purchase Fees         | \$4,381      | \$4,381       | \$816           | \$1,301<br>\$1,396 | \$6,592             |
|                   | New Home Purchase                                  | \$9,057      | \$9,057       | \$2,660         | \$2,356            | \$14,073            |
|                   | Second Home Insurance                              | \$371        | \$371         | \$2,000         | \$85               | \$549               |
|                   | Second Home Maintenance                            | \$875        |               | \$218           | \$226              | \$1,318             |
|                   | Second Home Property Tax                           | \$334        |               | \$218           | \$220<br>\$5       | \$36                |
|                   | Second Home Property Tax  Second Home Purchase Fee | \$592        | \$592         | \$39            | \$9                | \$64°               |
|                   |  | \$922        | \$922         | \$39<br>\$191   | \$137              | \$1.249             |
|                   | Real Estate Commissions Total Annual               | \$225,902    |               | \$23,886        |                    | \$1,24              |
| Total             | i Otal Annual                                      |              | \$131,689     |                 | \$30,667           |                     |
| Total             |  | \$294,673    | \$185,522     | \$36,530        | \$42,967           | \$265,01            |

Table 20. Total Value-Added Generated in Delaware from Marine Recreational Fishing in 2006 (in thousands of dollars)

| Í               | DE                       | Expenditures | Direct Impact | Indirect Impact | Induced Impact | Total Impact |
|-----------------|--------------------------|--------------|---------------|-----------------|----------------|--------------|
| Impact Type     | Impact Category          | \$17,562     | \$7,302       | \$1,384         | \$1,742        | \$10,428     |
| Trip Impacts    | Private Transportation   |              |               |                 |                |              |
|                 | Public Transportation    | \$12         | \$7           | \$2             | \$2            | \$11         |
|                 | Auto Rental              | \$30         | \$13          | \$5             | \$4            | \$22         |
|                 | Food from Grocery Stores | \$12,395     | \$2,733       | \$689           | \$815          | \$4,236      |
|                 | Food from Restaurants    | \$9,946      | \$5,033       | \$1,240         | \$1,579        | \$7,853      |
|                 | Lodging                  | \$5,419      | \$3,222       | \$827           | \$866          | \$4,914      |
|                 | Boat Fuel                | \$7,700      | \$3,202       | \$607           | \$763          | \$4,572      |
|                 | Boat & Equipment Rental  | \$8          | \$5           | \$1             | \$1            | \$7          |
|                 | Charter Fees             | \$2,549      | \$1,550       | \$338           | \$399          | \$2,288      |
|                 | Charter Crew Tips        | \$155        | \$94          | \$21            | \$24           | \$139        |
|                 | Catch Processing         | \$0          | \$0           | \$0             | \$0            | \$0          |
|                 | Access & Parking         | \$1,403      | \$739         | \$220           | \$207          | \$1,166      |
|                 | Bait                     | \$4,996      | \$1,266       | \$335           | \$442          | \$2,043      |
|                 | Ice                      | \$936        | \$228         | \$45            | \$62           | \$335        |
|                 | Tackle Used on Trip      | \$4,421      | \$1,465       | \$325           | \$434          | \$2,224      |
|                 | Tournament Fees          | \$275        | \$168         | \$37            | \$43           | \$247        |
|                 | Gifts and Souvenirs      | \$963        | \$235         | \$28            | \$70           | \$334        |
|                 | Trip Total               | \$68,771     | \$27,261      | \$6,104         | \$7,453        | \$40,818     |
| Durable Impacts | Tackle                   | \$12,158     | \$3,707       | \$580           | \$1,448        | \$5,735      |
|                 | Rods & Reels             | \$17,957     | \$5,476       | \$857           | \$2,139        | \$8,472      |
|                 | Other Gear               | \$8,699      | \$2,653       | \$415           | \$1,036        | \$4,104      |
|                 | Camping Equipment        | \$608        | \$138         | \$25            | \$53           | \$217        |
|                 | Binnoculars              | \$525        | \$0           | \$0             | \$0            | \$0          |
|                 | Clothing                 | \$2,145      | \$378         | \$121           | \$149          | \$648        |
|                 | Taxidermy                | \$705        | \$218         | \$83            | \$92           | \$393        |
|                 | Magazine Subscriptions   | \$3,428      | \$478         | \$141           | \$155          | \$774        |
|                 | Club Dues                | \$626        | \$381         | \$83            | \$98           | \$562        |
|                 | License Fees             | \$4,096      | \$4,096       | \$0             | \$4,311        | \$8,407      |
|                 | New Boat Purchase        | \$1,268      | \$213         | \$46            | \$63           | \$322        |
|                 | Used Boat Purchase       | \$16         | \$11          | \$2             | \$3            | \$16         |
|                 | New Canoe Purchase       | \$165        | \$28          | \$6             | \$8            | \$42         |
|                 | Used Canoe Purchase      | \$0          | \$0           | \$0             | \$0            | \$0          |
|                 | New Accessory Purchase   | \$3,751      | \$1,023       | \$188           | \$307          | \$1,518      |
|                 | Used Accessory Purchase  | \$5          | \$3           | \$1             | \$1            | \$5          |
|                 | Boat Insurance           | \$2,127      | \$890         | \$366           | \$296          | \$1,553      |
|                 | Boat Maintenance         | \$3,088      | \$0           | \$0             | \$0            | \$0          |
|                 | Boat Registration        | \$924        | \$924         | \$0             | \$544          | \$1,468      |
|                 | Boat Storage             | \$972        | \$161         | \$257           | \$103          | \$521        |
|                 | Boat Purchase Fees       | \$33         | \$23          | \$4             | \$6            | \$33         |
|                 | New Vehicle Purchase     | \$127,004    | \$8,277       | \$4,493         | \$3,211        | \$15,981     |
|                 | Used Vehicle Purchase    | \$7,025      | \$4,637       | \$870           | \$1,405        | \$6,912      |
|                 | Vehicle Insurance        | \$6,698      | \$2,802       | \$1,154         | \$933          | \$4,889      |
|                 | Vehicle Maintenance      | \$5,347      | \$2,693       | \$533           | \$909          | \$4,135      |
|                 | Vehicle Purchase Fees    | \$4,381      | \$2,988       | \$483           | \$846          | \$4,317      |
|                 | New Home Purchase        | \$9,057      | \$3,262       | \$1,417         | \$1,428        | \$6,106      |
|                 | Second Home Insurance    | \$371        | \$155         | \$64            | \$52           | \$271        |
|                 | Second Home Maintenance  | \$875        | \$310         | \$98            | \$137          | \$545        |
|                 | Second Home Property Tax | \$334        | \$298         | \$12            | \$3            | \$314        |
|                 | Second Home Purchase Fee | \$592        | \$529         | \$22            | \$5            | \$556        |
|                 | Real Estate Commissions  | \$922        | \$647         | \$114           | \$83           | \$844        |
|                 | Total Annual             | \$225,902    | \$47,399      | \$12,434        | \$19,828       | \$79,660     |
| Total           |                          | \$294,673    |               |                 | \$27,281       | \$120,478    |

Table 21. Total Income Generated in Delaware from Marine Recreational Fishing in 2006 (in thousands of dollars)

| donars)         | DE  | Expenditures     | Direct Impact    | Indirect Impact | Induced Impact | Total Impact       |
|-----------------|---|------------------|------------------|-----------------|----------------|--------------------|
| Impact Type     | Impact Category                               | \$17,562         | \$3.807          | \$840           | \$929          | \$5,576            |
| Trip Impacts    | Private Transportation                        | Ų,ss2            | ψο,σσ.           | ψοο             | 4020           | φο,σ. σ            |
|                 | Public Transportation                         | \$12             | \$5              | \$1             | \$1            | \$8                |
|                 | Auto Rental                                   | \$30             | \$7              | \$3             | \$2            | \$12               |
|                 | Food from Grocery Stores                      | \$12,395         | \$1,750          | \$417           | \$435          | \$2,602            |
|                 | Food from Restaurants                         | \$9,946          | \$3,547          | \$695           | \$842          | \$5,085            |
|                 | Lodging                                       | \$5,419          | \$1,809          | \$480           | \$462          | \$2,751            |
|                 | Boat Fuel                                     | \$7,700          | \$1,669          | \$368           | \$407          | \$2,445            |
|                 | Boat & Equipment Rental                       | \$8              | \$3              | \$1             | \$1            | \$4                |
|                 | Charter Fees                                  | \$2,549          | \$872            | \$201           | \$213          | \$1,285            |
|                 | Charter Crew Tips                             | \$155            | \$53             | \$12            | \$13           | \$78               |
|                 | Catch Processing                              | \$0              | \$0              | \$0             | \$0            | \$0                |
|                 | Access & Parking                              | \$1,403          | \$414            | \$141           | \$110          | \$665              |
|                 | Bait  | \$4,996          | \$943            | \$211           | \$236          | \$1,390            |
|                 | Ice   | \$936            | \$140            | \$26            | \$33           | \$199              |
|                 | Tackle Used on Trip                           | \$4,421          | \$977            | \$189           | \$232          | \$1,398            |
|                 | Tournament Fees                               | \$275            | \$94             | \$22            | \$23           | \$139              |
|                 | Gifts and Souvenirs                           | \$963            | \$170            | \$16            | \$37           | \$223              |
|                 | Trip Total                                    | \$68,771         | \$16,260         | \$3,624         | \$3,975        | \$23,860           |
| Durable Impacts | Tackle  | \$12,158         | \$3,161          | \$369           | \$772          | \$4,303            |
|                 | Rods & Reels                                  | \$17,957         | \$4,669          | \$546           | \$1,141        | \$6,356            |
|                 | Other Gear                                    | \$8,699          | \$2,262          | \$264           | \$553          | \$3,079            |
|                 | Camping Equipment                             | \$608            | \$120            | \$15            | \$29           | \$164              |
|                 | Binnoculars                                   | \$525            | \$0              | \$0             | \$0            | \$0                |
|                 | Clothing                                      | \$2,145          | \$315            | \$74            | \$80           | \$468              |
|                 | Taxidermy                                     | \$705            | \$188            | \$49            | \$49           | \$287              |
|                 | Magazine Subscriptions                        | \$3,428          | \$321            | \$91            | \$83           | \$495              |
|                 | Club Dues                                     | \$626            | \$214            | \$49            | \$52           | \$316              |
|                 | License Fees                                  | \$4,096          | \$3,756          | \$0             | \$3,421        | \$7,177            |
|                 | New Boat Purchase                             | \$1,268          | \$143            | \$26            | \$34           | \$203              |
|                 | Used Boat Purchase                            | \$16             | \$8              | \$1             | \$2            | \$10               |
|                 | New Canoe Purchase                            | \$165            | \$19             | \$3             | \$4            | \$26               |
|                 | Used Canoe Purchase                           | \$0              | \$0              | \$0             | \$0            | \$0                |
|                 | New Accessory Purchase                        | \$3,751          | \$714            | \$109           | \$164          | \$987              |
|                 | Used Accessory Purchase                       | \$5              | \$2              | \$0             | \$1            | \$3                |
|                 | Boat Insurance                                | \$2,127          | \$594            | \$201           | \$158          | \$954              |
|                 | Boat Maintenance                              | \$3,088          | \$0              | \$0             | \$0            | \$0                |
|                 | Boat Registration                             | \$924            | \$847            | \$0             | \$379          | \$1,226            |
|                 | Boat Storage                                  | \$972            | \$84             | \$190           | \$55<br>\$3    | \$329              |
|                 | Boat Purchase Fees                            | \$33             | \$15             | \$2<br>\$2,005  | \$3            | \$21               |
|                 | New Vehicle Purchase                          | \$127,004        | \$5,564          | \$3,065         | \$1,713        | \$10,342           |
|                 | Used Vehicle Purchase                         | \$7,025          | \$3,271          | \$498<br>\$634  | \$749          | \$4,518            |
|                 | Vehicle Insurance                             | \$6,698          | \$1,871          | \$634           | \$498          | \$3,003            |
|                 | Vehicle Maintenance                           | \$5,347          | \$2,059          | \$313<br>\$325  | \$485<br>\$451 | \$2,857            |
|                 | Vehicle Purchase Fees                         | \$4,381          | \$1,957          | \$325<br>\$933  | \$451<br>\$761 | \$2,733<br>\$4,536 |
|                 | New Home Purchase                             | \$9,057<br>\$371 | \$2,841<br>\$104 | \$933<br>\$35   | \$761<br>\$28  | \$4,536<br>\$167   |
|                 | Second Home Insurance Second Home Maintenance | \$875            | \$299            | \$64            |                | \$436              |
|                 | Second Home Property Tax                      | \$334            | \$299<br>\$0     | \$8             | \$73<br>\$2    | \$10               |
|                 | Second Home Purchase Fee                      | \$592            | \$0<br>\$0       | φο<br>\$15      | \$3            | \$17               |
|                 | Real Estate Commissions                       | \$922            | \$155            | \$60            | <br>\$44       | \$259              |
|                 | Total Annual                                  | \$225,902        | \$35,556         | \$7,942         |                | \$55,282           |
| Total           | i otai Alliluai                               |                  |                  | \$1,566         |                |                    |
| ıotai           |   | \$294,673        | \$51,816         | \$11,566        | \$15,760       | \$79,142           |

Table 22. Total Employment Generated in Delaware from Marine Recreational Fishing in 2006 (employment is total jobs, expenditures are in thousands of dollars)

| <b>J</b> , <b>F</b> | DE thousands             |           | Direct Impact | Indirect Impact | Induced Impact | Total Impact |
|---------------------|--------------------------|-----------|---------------|-----------------|----------------|--------------|
| Impact Type         | Impact Category          | \$17,562  | 81            | 18              |                | 124          |
| Trip Impacts        | Private Transportation   | ţ,oo_     |               |                 |                |              |
|                     | Public Transportation    | \$12      | 0             | 0               | 0              | 0            |
|                     | Auto Rental              | \$30      | 0             | 0               | 0              | 0            |
|                     | Food from Grocery Stores | \$12,395  | 53            | 9               | 12             | 74           |
|                     | Food from Restaurants    | \$9,946   | 181           | 18              | 22             | 222          |
|                     | Lodging                  | \$5,419   | 67            | 11              | 12             | 91           |
|                     | Boat Fuel                | \$7,700   |               | 8               |                | 54           |
|                     | Boat & Equipment Rental  | \$8       | 0             | 0               |                | 0            |
|                     | Charter Fees             | \$2,549   | 31            | 5               |                | 41           |
|                     | Charter Crew Tips        | \$155     | 2             | 0               |                | 3            |
|                     | Catch Processing         | \$0       | 0             | 0               | 0              | 0            |
|                     | Access & Parking         | \$1,403   | 14            | 3               |                | 20           |
|                     | Bait                     | \$4,996   | 38            | 5               |                | 49           |
|                     | Ice                      | \$936     | 4             | 1               | 1              | 6            |
|                     | Tackle Used on Trip      | \$4,421   | 37            | 4               | ·              | 47           |
|                     | Tournament Fees          | \$275     | 3             | 1               | 1              | 47           |
|                     | Gifts and Souvenirs      | \$963     | 8             | 0               | -              | 10           |
|                     | Trip Total               | \$68,771  | 556           | 84              |                | 746          |
| Durable Impacts     | Tackle                   | \$12,158  |               | 7               | 21             | 44           |
| Durable Impacts     | Rods & Reels             | \$17,957  | 25            | 10              |                | 65           |
|                     | Other Gear               | \$8,699   |               | 5               |                | 32           |
|                     | Camping Equipment        | \$608     | 1             | 0               | _              | 3            |
|                     | Binnoculars              | \$525     | 0             | 0               |                | 0            |
|                     | Clothing                 | \$2,145   | 8             | 1               | 2              | 12           |
|                     | Taxidermy                | \$705     | 11            | 2               | 1              | 13           |
|                     | Magazine Subscriptions   | \$3,428   | 5             | 2               | 2              | 9            |
|                     | Club Dues                | \$626     |               | 1               | 1              | 10           |
|                     | License Fees             | \$4,096   | 58            | 0               | -              | 120          |
|                     | New Boat Purchase        | \$1,268   | 7             | 1               | 1              | 8            |
|                     | Used Boat Purchase       | \$16      |               | 0               | 0              | 0            |
|                     | New Canoe Purchase       | \$165     |               | 0               | -              | 1            |
|                     | Used Canoe Purchase      | \$0       | 0             | 0               |                | 0            |
|                     | New Accessory Purchase   | \$3,751   | 28            | 3               |                | 35           |
|                     | Used Accessory Purchase  | \$5       | 0             | 0               |                | 0            |
|                     | Boat Insurance           | \$2,127   | 8             | 3               |                | 16           |
|                     | Boat Maintenance         | \$3,088   | 0             | 0               |                | 0            |
|                     | Boat Registration        | \$924     |               | 0               |                | 21           |
|                     | Boat Storage             | \$972     | 2             | 4               |                | 7            |
|                     | Boat Purchase Fees       | \$33      | 0             | 0               |                | 0            |
|                     | New Vehicle Purchase     | \$127,004 | _             | 61              | 46             | 151          |
|                     | Used Vehicle Purchase    | \$7,025   | 65            | 12              |                | 97           |
|                     | Vehicle Insurance        | \$6,698   | 26            | 10              |                | 49           |
|                     | Vehicle Maintenance      | \$5,347   | 60            | 8               |                | 81           |
|                     | Vehicle Purchase Fees    | \$4,381   | 16            | 7               | 12             | 35           |
|                     | New Home Purchase        | \$9,057   | 58            | 23              |                | 102          |
|                     | Second Home Insurance    | \$371     | 1             | 1               | 1              | 3            |
|                     | Second Home Maintenance  | \$875     | -             | 2               | 2              | 10           |
|                     | Second Home Property Tax | \$334     |               | 0               |                | C            |
|                     | Second Home Purchase Fee | \$592     | 0             | 0               | _              |              |
|                     | Real Estate Commissions  | \$922     | 7             | 2               |                | 10           |
|                     | Total Annual             | \$225,902 | 489           | 163             |                | 935          |
| Total               | i otal Allitual          |           |               |                 |                | 1,681        |
| Total               |                          | \$294,673 | 1,045         | 248             | 389            | 1,6          |

Table 23. Total Economic Impacts Generated in Delaware from Marine Recreational Fishing Trip Expenditures by Resident Status and Mode in 2006 (in thousands of dollars except employment is total jobs)

| <u> </u>       |                 |                        |                  |                       | T . T . J .      | , , , , ,         |
|----------------|-----------------|------------------------|------------------|-----------------------|------------------|-------------------|
| D              | E               | Expenditures (\$1,000) | Output (\$1,000) | Value Added (\$1,000) | Income (\$1,000) | Employment (Jobs) |
| Fishing Mode   | Resident Status | \$1,161                | \$1,597          | \$924                 | \$523            | 17                |
| Party/Charter  | Resident        |                        |                  |                       |                  |                   |
|                | Non-Resident    | \$3,249                | \$4,493          | \$2,558               | \$1,458          | 47                |
|                | Total           | \$4,410                | \$6,090          | \$3,482               | \$1,982          | 64                |
| Private/Rental | Resident Status | \$13,486               | \$14,653         | \$7,243               | \$4,159          | 115               |
|                | Resident        |                        |                  |                       |                  |                   |
|                | Non-Resident    | \$20,966               | \$24,229         | \$12,140              | \$7,069          | 215               |
|                | Total           | \$34,451               | \$38,882         | \$19,383              | \$11,228         | 330               |
| Shore          | Resident Status | \$7,458                | \$7,836          | \$4,070               | \$2,417          | 76                |
|                | Resident        |                        |                  |                       |                  |                   |
|                | Non-Resident    | \$22,452               | \$25,968         | \$13,883              | \$8,233          | 277               |
|                | Total           | \$29,909               | \$33,804         | \$17,953              | \$10,650         | 352               |
| Total          | Resident Status | \$22,105               | \$24,086         | \$12,237              | \$7,099          | 207               |
|                | Resident        |                        |                  |                       |                  |                   |
|                | Non-Resident    | \$46,666               | \$54,690         | \$28,581              | \$16,760         | 539               |
| 1              | Total           | \$68,771               | \$78,777         | \$40,818              | \$23,860         | 746               |

Table 24. Federal and State Tax Impacts Generated in Delaware from Marine Recreational Fishing in 2006 (in thousands of dollars)

|  | ax Impacts Generated in D            |         |       |                        |                            |                       |          |
|--|--------------------------------------|---------|-------|------------------------|----------------------------|-----------------------|----------|
| Category                                     | Entity                               |         |       | Household Expenditures | Enterprises (Corporations) | Indirect Business Tax | Total    |
| Transfers                                    | Enterprises (Corporations)           | \$64    |       |                        |                            |                       | \$64     |
| Enterprise Sub-Total                         | Enterprises (Corporations)           | \$64    |       |                        |                            |                       | \$64     |
| Corporate Profits Tax                        | Federal Government Non-Defense       |         |       |                        | \$2,753                    |                       | \$2,753  |
| Indirect Business Tax: Custom Duty           | Federal Government Non-Defense       |         |       |                        |                            | \$320                 | \$320    |
| Indirect Business Tax: Excixe Tax            | Federal Government Non-Defense       |         |       |                        |                            | \$862                 | \$862    |
| Indirect Business Tax: Fed Non Taxes         | Federal Government Non-Defense       |         |       |                        |                            | \$391                 | \$391    |
| Personal Tax: Estate and Gift Tax            | Federal Government Non-Defense       |         |       |                        |                            |                       |          |
| Personal Tax:Income Tax                      | Federal Government Non-Defense       |         |       | \$6,359                |                            |                       | \$6,359  |
| Personal Tax: Non Taxes (Fines-Fees)         | Federal Government Non-Defense       |         |       |                        |                            |                       |          |
| Social Insurance Tax-Employee Contribution   | Federal Government Non-Defense       | \$3,570 | \$558 |                        |                            | -                     | \$4,128  |
| Social Insurance Tax-Employer Contribution   | Federal Government Non-Defense       | \$3,623 |       |                        |                            |                       | \$60     |
| Federal Non Defense Sub-Total                | Federal Government Non-Defense       | \$7,193 | \$558 | \$6,359                | \$2,753                    | \$1,573               | \$18,437 |
| Corporate Profit Tax                         | State/Local Government Non-Education |         |       |                        |                            |                       | \$876    |
| Dividends                                    | State/Local Government Non-Education |         |       |                        |                            |                       | \$600    |
| Indirect Business Tax: Motor Vehicle License | State/Local Government Non-Education |         |       |                        |                            | \$58                  | \$58     |
| Indirect Business Tax: Other Taxes           | State/Local Government Non-Education |         |       |                        |                            | \$5.814               | \$5,814  |
| Indirect Business Tax: Property Tax          | State/Local Government Non-Education |         |       |                        |                            | \$2,266               |          |
| Indirect Business Tax: S/L Non Taxes         | State/Local Government Non-Education |         |       |                        |                            | \$2,286               |          |
| Indirect Business Tax: Sales Tax             | State/Local Government Non-Education |         |       |                        |                            | \$0                   | \$0      |
| Indirect Business Tax: Severance Tax         | State/Local Government Non-Education |         |       | Ĺ                      | Ĺ                          | \$0                   |          |
| Personal Tax: Estate and Gift Tax            | State/Local Government Non-Education |         |       | Ĺ                      |                            |                       |          |
| Personal Tax: Income Tax                     | State/Local Government Non-Education |         |       | \$2,056                |                            |                       | \$2,056  |
| Personal Tax: Motor Vehicle License          | State/Local Government Non-Education |         |       | \$39                   |                            |                       | \$39     |
| Personal Tax: Non Taxes (Fines-Fees)         | State/Local Government Non-Education |         |       | \$218                  |                            |                       | \$218    |
| Personal Tax: Other Tax (Fish/Hunt)          | State/Local Government Non-Education |         |       | \$7                    |                            |                       | \$7      |
| Personal Tax: Property Tax                   | State/Local Government Non-Education |         | _     | \$18                   |                            |                       | \$18     |
| Social Insurance Tax-Employee Contribution   |                                      | \$15    |       |                        |                            |                       | \$15     |
| Social Insurance Tax-Employer Contribution   | State/Local Government Non-Education | \$60    |       |                        |                            |                       | \$60     |
| State/Local Sub-Total                        | State/Local Government Non-Education | \$75    |       | \$2,338                | \$1,476                    | \$10,423              | \$14,313 |
| Total  | All                                  | \$7,332 | \$558 | \$8,697                | \$4,230                    | \$11,997              | \$32,814 |

| Expenditure Type Trip Expenditures | Expenditure Category Private Transportation  Public Transportation  Auto Rental  Food from Grocery Stores  Food from Restaurants  Lodging | Fishing Mode Party/Charter Private/Rental Shore Party/Charter Private/Rental Shore Party/Charter Private/Rental Shore Party/Charter Private/Rental Shore Party/Charter Private/Rental | Reside Mean Expenditure \$5.70 \$6.71 \$4.62 \$0.00 \$0.00 \$0.00 \$0.00 \$0.00 \$0.00 \$2.00 \$0.00 \$0.00 \$0.00 \$0.00 \$0.00 | ent Standard Error 0.75 0.55 0.47 0 0 0 0 0 0 0 0 0 0 0 0 0 0 0 0 0 0 0 | \$0.00<br>\$0.00<br>\$1.89<br>\$0.00                                 | 2.2<br>1.65<br>2.61 |
|------------------------------------|---|---|--|---|--|---------------------|
|                                    | Private Transportation  Public Transportation  Auto Rental  Food from Grocery Stores  Food from Restaurants                               | Party/Charter Private/Rental Shore Party/Charter Private/Rental Shore Party/Charter Private/Rental Shore Party/Charter Private/Rental Shore Party/Charter Private/Rental Shore        | \$5.70<br>\$6.71<br>\$4.62<br>\$0.00<br>\$0.00<br>\$0.00<br>\$0.00<br>\$0.00<br>\$0.00<br>\$0.00<br>\$0.00                       | Standard Error  | \$26.39<br>\$8.19<br>\$18.18<br>\$1.29<br>\$0.00<br>\$1.89<br>\$0.00 | 2.2<br>1.65<br>2.61 |
|                                    | Private Transportation  Public Transportation  Auto Rental  Food from Grocery Stores  Food from Restaurants                               | Party/Charter Private/Rental Shore Party/Charter Private/Rental Shore Party/Charter Private/Rental Shore Party/Charter Private/Rental Shore Party/Charter Private/Rental Shore        | \$6.71<br>\$4.62<br>\$0.00<br>\$0.00<br>\$0.00<br>\$0.00<br>\$0.00<br>\$0.00<br>\$0.00   | 0.55<br>0.47<br>0<br>0<br>0<br>0<br>0                                   | \$8.19<br>\$18.18<br>\$1.29<br>\$0.00<br>\$1.89<br>\$0.00            | 1.65<br>2.61        |
| Trip Expenditures                  | Public Transportation  Auto Rental  Food from Grocery Stores  Food from Restaurants   | Private/Rental Shore Party/Charter Private/Rental Shore Party/Charter Private/Rental Shore Party/Charter Private/Rental Shore Party/Charter Private/Rental Shore                      | \$4.62<br>\$0.00<br>\$0.00<br>\$0.00<br>\$0.00<br>\$0.00<br>\$0.00<br>\$0.00   | 0.47<br>0<br>0<br>0<br>0<br>0   | \$18.18<br>\$1.29<br>\$0.00<br>\$0.00<br>\$1.89<br>\$0.00            | 2.61                |
| -<br>-<br>-<br>-<br>-              | Auto Rental  Food from Grocery Stores  Food from Restaurants  | Shore Party/Charter Private/Rental Shore Party/Charter Private/Rental Shore Party/Charter Private/Rental Shore Pivate/Rental Shore  | \$4.62<br>\$0.00<br>\$0.00<br>\$0.00<br>\$0.00<br>\$0.00<br>\$0.00<br>\$0.00   | 0.47<br>0<br>0<br>0<br>0<br>0   | \$18.18<br>\$1.29<br>\$0.00<br>\$0.00<br>\$1.89<br>\$0.00            | 2.61                |
| -<br>-<br>-<br>-<br>-              | Auto Rental  Food from Grocery Stores  Food from Restaurants  | Party/Charter Private/Rental Shore Party/Charter Private/Rental Shore Party/Charter Private/Rental Shore  | \$0.00<br>\$0.00<br>\$0.00<br>\$0.00<br>\$0.00<br>\$0.00<br>\$0.00   | 0<br>0<br>0<br>0<br>0   | \$1.29<br>\$0.00<br>\$0.00<br>\$1.89<br>\$0.00                       |                     |
| -<br>-<br>-                        | Auto Rental  Food from Grocery Stores  Food from Restaurants  | Private/Rental Shore Party/Charter Private/Rental Shore Party/Charter Private/Rental Shore  | \$0.00<br>\$0.00<br>\$0.00<br>\$0.00<br>\$0.00<br>\$8.20   | 0<br>0<br>0<br>0  | \$0.00<br>\$0.00<br>\$1.89<br>\$0.00                                 | (                   |
| -<br>-<br>-<br>-                   | Food from Restaurants   | Shore Party/Charter Private/Rental Shore Party/Charter Private/Rental Shore   | \$0.00<br>\$0.00<br>\$0.00<br>\$0.00<br>\$0.00<br>\$8.20   | 0<br>0<br>0   | \$0.00<br>\$1.89<br>\$0.00   |                     |
| -<br>-<br>-<br>-                   | Food from Restaurants   | Party/Charter Private/Rental Shore Party/Charter Private/Rental Shore   | \$0.00<br>\$0.00<br>\$0.00<br>\$8.20   | 0   | \$1.89<br>\$0.00   |                     |
| -<br>-<br>-                        | Food from Restaurants   | Private/Rental<br>Shore<br>Party/Charter<br>Private/Rental<br>Shore   | \$0.00<br>\$8.20   | 0   |  | 0.69                |
| -<br>-<br>-<br>-                   | Food from Restaurants   | Party/Charter<br>Private/Rental<br>Shore  | \$8.20   |   |  | C                   |
| -<br>-<br>-                        | Food from Restaurants   | Private/Rental<br>Shore   |  |   |  | C                   |
| -<br>-<br>-                        |   | Shore   | \$2.17   | 1.24  |  | 1.93                |
| -<br>-<br>-                        |   |   |  | 0.28  | \$5.16   |                     |
| -<br>-<br>-                        |   | Farty/Charter   | \$1.23<br>\$1.01   | 0.29<br>0.32  | \$8.97<br>\$31.09  | 2.87<br>4.55        |
| -<br> -<br> -                      | Lodging   | Private/Rental  | \$0.07   | 0.04  |  | 1.57                |
|                                    | Lodging   | Shore   | \$0.33   | 0.12  | \$37.30  | 12.52               |
| <u> </u>                           |   | Party/Charter   | \$0.12   | 0.12  | \$38.48  |                     |
| -                                  |   | Private/Rental  | \$0.00   | 0   | \$2.42   | 1.64                |
| <u> </u>                           |   | Shore   | \$0.15   | 0.15  | \$55.87  | 22.84               |
|                                    | Boat Fuel   | Private/Rental  | \$7.53   | 0.97  | \$2.76   | 0.99                |
|                                    | Boat & Equipment Rental   | Party/Charter   | \$0.00   | 0 03  |  | 0.14                |
|                                    |   | Private/Rental  | \$0.02<br>\$0.00   | 0.02  | \$0.00   |                     |
| -                                  | Charter Fees  | Shore<br>Party/Charter  | \$0.00<br>\$61.15  | 6.44  | \$0.00<br>\$66.14  | 3.91                |
| <b> </b>                           | Charter Crew Tips   | Party/Charter   | \$3.18   | 0.44  | \$8.18   | 0.95                |
| <u> </u>                           | Catch Processing  | Party/Charter   | \$0.00   | 0   |  |                     |
|                                    | •   | Private/Rental  | \$0.00   | 0   |  |                     |
| L                                  |   | Shore   | \$0.00   | 0   | \$0.00   | C                   |
|                                    | Access & Parking  | Party/Charter   | \$1.54   | 0.23  | \$1.26   | 0.12                |
|                                    |   | Private/Rental  | \$0.02   | 0.02  | \$0.11   | 0.08                |
| F                                  | Deit  | Shore   | \$0.34   | 0.2   | \$0.35   | 0.17                |
|                                    | Bait  | Party/Charter<br>Private/Rental   | \$0.09<br>\$1.93   | 0.06<br>0.33  | \$0.13<br>\$0.44   | 0.07<br>0.21        |
|                                    |   | Shore   | \$1.93   | 0.33  | \$1.55   |                     |
| F                                  | Ice   | Party/Charter   | \$0.03   | 0.02  | \$0.15   |                     |
|                                    |   | Private/Rental  | \$0.03   | 0.01  | \$0.07   | 0.05                |
| L                                  |   | Shore   | \$0.00   | 0   | \$0.00   | C                   |
|                                    | Tackle Used on Trip   | Party/Charter   | \$2.01   | 1.61  | \$2.16   |                     |
|                                    |   | Private/Rental  | \$0.85   | 0.24  | \$0.31   | 0.19                |
| <b> </b>                           |   | Shore   | \$3.63   | 1.2   | \$8.29   | 4.07                |
|                                    | Tournament Fees   | Party/Charter<br>Private/Rental   | \$1.40<br>\$0.00   | 0.24  | \$1.76<br>\$0.00   |                     |
|                                    |   | Shore   | \$0.00   | 0   |  | 0                   |
| <u> </u>                           | Gifts and Souvenirs   | Party/Charter   | \$0.08   | 0.08  | \$9.12   | 1.66                |
|                                    |   | Private/Rental  | \$0.00   | 0   |  |                     |
| L                                  |   | Shore   | \$0.00   | 0   | \$1.59   | 1.12                |
|                                    | Trip Total  | Party/Charter   | \$84.50  | 11.73   |  |                     |
|                                    |   | Private/Rental  | \$19.32  | 2.46  | \$23.25  | 9.59                |
| Favrings and France discuss        | Taalda  | Shore   | \$11.38<br>\$22.44   | 2.7<br>4.89   | \$132.10   | 46.63<br>3.33       |
| Equipment Expenditures             | Tackle  |   | \$45.64  | 11.76   | \$19.49<br>\$20.88   |                     |
| <b> </b>                           | Rods & Reels Other Gear   | 1   | \$18.34  | 5.33  | \$6.41   | 1.56                |
| <b> </b>                           | Camping Equipment   | İ   | \$4.66   | 4.09  | \$8.30   | 7.99                |
|                                    | Binnoculars   |   | \$0.69   | 0.35  | \$0.17   | 0.16                |
|                                    | Clothing  |   | \$15.88  | 6.45  | \$8.55   | 2.46                |
| Γ                                  | Taxidermy   |   | \$0.04   | 0.03  | \$0.19   |                     |
| L                                  | Magazine Subscriptions  |   | \$3.54   | 1.39  | \$10.84  | 2.4                 |
| ļ_                                 | Club Dues<br>License Fees   |   | \$1.45<br>\$1.99   | 0.59  | \$0.26   | 0.13                |
| -                                  | New Boat Purchase   |   | \$1.88<br>\$3.75   | 1.44<br>3.4   | \$0.89<br>\$150.21   | 0.47<br>135.2       |
| F                                  | Used Boat Purchase  |   | \$0.17   | 0.17  | \$0.00   |                     |
| -                                  | New Canoe Purchase  |   | \$0.27   | 0.25  | \$0.00   | Ö                   |
| F                                  | Used Canoe Purchase   |   | \$0.14   | 0.15  | \$0.00   |                     |
|                                    | New Accessory Purchase  |   | \$3.97   | 1.4   | \$11.94  |                     |
|                                    | Used Accessory Purchase   |   | \$0.00   | 0   |  | C                   |
| <u> </u>                           | Boat Insurance  |   | \$7.21   | 2.37  | \$3.07   | 1.91                |
| -                                  | Boat Maintenance  |   | \$2.87   | 0.9   | \$0.06   |                     |
| -                                  | Boat Registration Boat Storage  | <b> </b>  | \$5.95<br>\$0.99   | 2.98<br>0.52  | \$0.64<br>\$15.58  |                     |
| F                                  | Boat Purchase Fees  |   | \$0.99   | 0.52  | \$15.58  |                     |
| F                                  | New Vehicle Purchase  | 1   | \$96.72  | 97.64   | \$1.34   |                     |
| -                                  | Used Vehicle Purchase   |   | \$2.79   | 2.83  | \$0.00   |                     |
|                                    | Vehicle Insurance   |   | \$9.34   | 5.59  | \$4.98   | 3.56                |
|                                    | Vehicle Maintenance   |   | \$3.90   | 2.31  | \$1.61   | 1.62                |
|                                    | Vehicle Purchase Fees   |   | \$3.62   | 3.66  |  |                     |
|                                    | New Home Purchase   |   | \$0.00   | 0   |  |                     |
| L                                  | Second Home Insurance   | <b> </b>  | \$0.08   | 0.08  |  | 0.43                |
| <b> </b>                           | Second Home Maintenance   |   | \$0.33   | 0.33  | \$1.79   |                     |
|                                    | Second Home Property Tax  | <b> </b>  | \$0.11   | 0.11  | \$0.01   | 0.0                 |
| ļ_                                 | Second Home Purchase Fee  |   | \$0.00   | 0   |  |                     |
| -                                  | Real Estate Commissions Total Annual  | -   | \$0.00<br>\$256.81   | 99.37   |  |                     |

Table 26. Total Marine Recreational Fishing Expenditures in Maine by Resident Status in 2006 (in thousands of dollars)

of dollars) MF Resident Status Non-Resident Resident Total Expenditure Lower Bound Upper Bound Total Expenditure Lower Bound Upper Bound Expenditure Type Trip Expenditures **Expenditure Category** Fishing Mode Private Transportation Party/Charter Private/Rental \$2.67 \$1,928 \$3,41 \$97 \$465 \$1,486 Shore \$1,446 \$1.026 \$1.866 \$6,104 \$3,128 \$9.079 **Public Transportation** Party/Charter \$12 \$56 \$0 \$0 \$34 \$0 \$0 Private/Rental \$0 Shore Party/Charter Auto Rental Private/Rental \$0 \$0 \$0 \$0 \$0 \$0 \$0 \$0 Shore Food from Grocery Stores Party/Charter \$340 \$189 \$492 \$863 \$615 Private/Rental Shore \$386 \$189 \$583 \$3,010 \$802 Food from Restaurants Party/Charter \$0 \$0 \$28 \$7 \$16 \$830 \$466 \$1,194 Private/Rental \$28 \$38 \$3,015 Shore \$104 \$180 \$12.522 Party/Charter Lodging \$1,027 \$0 \$55 \$1 \$2 \$1,503 Private/Rental \$0 \$47 \$140 Shore \$0 \$18,758 \$2,228 \$35,288 Boat Fuel Private/Rental \$2,997 \$1,983 \$4,01 \$74 \$32 \$583 **Boat & Equipment Rental** Party/Charter \$0 \$5 \$0 \$0 \$0 \$12 \$8 \$0 \$24 Private/Rental \$0 \$0 \$0 Shore Charter Fees Party/Charter \$1,140 \$427 \$0 \$931 \$1.765 .390 \$49 **Charter Crew Tips** Party/Charter \$22 \$218 \$130 \$306 Catch Processing Party/Charter \$( \$0 \$0 Private/Rental Shore Access & Parking Party/Charter \$11 \$0 \$24 \$34 \$21 \$46 Private/Rental \$9 \$0 \$13 \$33 \$22 \$0 \$0 Shore \$106 \$232 \$118 Bait Party/Charter \$0 \$1 \$767 \$0 \$3 \$53 Private/Rental \$1,080 Shore \$334 \$157 \$512 \$173 \$871 Party/Charter \$1 \$0 \$1 \$4 \$7 \$0 Private/Rental \$1 \$23 \$8 \$^ \$0 \$0 \$20 \$4 \$0 \$( Shore Tackle Used on Trip Party/Charter \$93 \$58 \$22 \$37 \$2,783 \$84 \$5,631 Private/Rental \$337 \$138 \$0 \$367 \$1,906 \$1,136 \$0 Shore Tournament Fees Party/Charter \$10 \$47 \$28 \$65 \$0 \$0 \$2 Private/Rental \$0 \$0 \$0 \$0 \$0 \$0 \$0 \$0 Shore Gifts and Souvenirs Party/Charter \$12 \$362 \$244 \$0 \$0 \$19 \$0 Private/Rental \$58 \$0 Shore \$0 \$ \$534 \$0 **Equipment Expenditures** Trip Total Party/Charter \$1,298 \$3,140 \$590 \$0 \$5,366 \$7.598 Private/Rental Shore \$3.561 \$1,767 \$5,418 \$44,352 \$9,346 \$79,648 Mode Sub-Total ΑII \$11,843 \$6,84 \$17,042 \$52,487 \$13,063 \$92,458 Tackle \$1,572 Rods & Reels \$9,329 \$4,328 \$14,329 \$5,950 \$10,327 \$3,748 \$1,51 \$1,826 Other Gear Camping Equipment \$952 \$2,59 \$2,364 \$0 \$6.829 Binnoculars \$2,430 \$878 \$3,246 \$604 \$5,88 \$3 995 Taxidermy \$5 \$146 \$1,452 Magazine Subscriptions \$1,294 \$3,09 \$4,730 Club Dues \$296 \$54 \$73 \$146 \$963 \$385 \$ \$0 License Fees \$25 **New Boat Purchase** \$76 \$0 \$0 \$42,80 \$0 \$0 **Used Boat Purchase** \$34 \$102 \$0 New Canoe Purchase \$29 \$812 **Used Canoe Purchase** \$0 \$88 \$0 \$0 \$232 \$1,392 \$3,403 \$0 \$9,667 New Accessory Purchase **Used Accessory Purchase** \$0 \$1,474 \$( \$0 \$0 \$0 \$2,460 **Boat Insurance** \$488 \$876 \$1,964 \$960 \$16 \$0 **Boat Maintenance** \$2,426 **Boat Registration** \$1,217 \$183 \$0 \$0 \$377 \$ \$41 Boat Storage \$203 \$9,79 \$18 \$19.768 \$58.878 **New Vehicle Purchase** \$0 \$381 \$0 \$1,135 Used Vehicle Purchase \$1,703 \$0 Vehicle Insurance Vehicle Maintenance \$1,909 \$4,167 \$1,419 \$( \$3,433 \$0 \$C \$1,72 \$797 \$458 \$1,362 Vehicle Purchase Fees \$741 **New Home Purchase** \$0 \$0 Second Home Insurance \$0 \$157 \$0 \$401 \$17 \$50 \$67 \$22 Second Home Maintenance \$ \$201 \$509 \$0 \$1 424 \$66 Second Home Property Tax Second Home Purchase Fee Real Estate Commissions \$0 \$0 \$0 Total Annual \$76,496 \$155,53 State Total Expenditures \$193 314 \$31 581 \$358 341

Table 27. Total Economic Impacts Generated in Maine from Marine Recreational Fishing Expenditures by Resident Status in 2006 (in thousands of dollars except employment is total jobs)

| ME                    |                 | Expenditures | Direct Impact | Indirect Impact | Induced Impact | Total Impact |
|-----------------------|-----------------|--------------|---------------|-----------------|----------------|--------------|
| Impact Type           | Resident Status | \$64,331     | \$28,901      | \$8,088         | \$9,791        | \$46,780     |
| Output (\$1,000)      | Resident        |              |               |                 |                |              |
|                       | Non-Resident    | \$128,983    | \$79,056      | \$23,291        | \$25,614       | \$127,961    |
|                       | Total           | \$193,314    | \$107,957     | \$31,379        | \$35,406       | \$174,741    |
| Value Added (\$1,000) | Resident Status | \$64,331     | \$13,796      | \$4,302         | \$5,852        | \$23,951     |
|                       | Resident        |              |               |                 |                |              |
|                       | Non-Resident    | \$128,983    | \$39,357      | \$12,001        | \$15,485       | \$66,843     |
|                       | Total           | \$193,314    | \$53,153      | \$16,304        | \$21,338       | \$90,794     |
| Income (\$1,000)      | Resident Status | \$64,331     | \$10,079      | \$2,640         | \$3,163        | \$15,883     |
|                       | Resident        |              |               |                 |                |              |
|                       | Non-Resident    | \$128,983    | \$25,546      | \$7,304         | \$8,536        | \$41,386     |
|                       | Total           | \$193,314    | \$35,626      | \$9,944         | \$11,699       | \$57,269     |
| Employment (Jobs)     | Resident Status | \$64,331     | 250           | 67              | 102            | 418          |
|                       | Resident        |              |               |                 |                |              |
|                       | Non-Resident    | \$128,983    | 1,146         | 210             | 269            | 1,626        |
|                       | Total           | \$193,314    | 1,396         | 276             | 371            | 2,044        |

Table 28. Total Sales/Output Generated in Maine from Marine Recreational Fishing in 2006 (in thousands of dollars)

| uonars)         | ME                       | Expenditures | Direct Impact | Indirect Impact | Induced Impact | Total Impact  |
|-----------------|--------------------------|--------------|---------------|-----------------|----------------|---------------|
| Impact Type     | Impact Category          | \$11,940     | \$7.282       | \$1.469         | \$2,310        |               |
| Trip Impacts    | Private Transportation   | 1 , , ,      | * , -         | * ,             | , , , , ,      | , , , , , , , |
|                 | Public Transportation    | \$34         | \$34          | \$8             | \$13           | \$56          |
|                 | Auto Rental              | \$50         | \$50          | \$16            | \$13           | \$80          |
|                 | Food from Grocery Stores | \$5,272      | \$2,172       | \$572           | \$710          |               |
|                 | Food from Restaurants    | \$13,921     | \$13,921      | \$4,208         | \$4,420        | \$22,548      |
|                 | Lodging                  | \$20,122     | \$20,122      | \$5,763         | \$6,276        | \$32,161      |
|                 | Boat Fuel                | \$3,326      | \$2,028       | \$409           | \$644          | \$3,081       |
|                 | Boat & Equipment Rental  | \$13         | \$13          | \$3             | \$4            | \$20          |
|                 | Charter Fees             | \$2,192      | \$2,192       | \$580           | \$689          | \$3,461       |
|                 | Charter Crew Tips        | \$241        | \$241         | \$64            | \$76           | \$380         |
|                 | Catch Processing         | \$3          | \$3           | \$1             | \$1            | \$4           |
|                 | Access & Parking         | \$292        | \$292         | \$87            | \$84           | \$463         |
|                 | Bait                     | \$1,680      | \$1,680       | \$563           | \$726          | \$2,969       |
|                 | Ice                      | \$25         | \$11          | \$3             | \$4            | \$17          |
|                 | Tackle Used on Trip      | \$4,365      | \$2,363       | \$562           | \$875          | \$3,801       |
|                 | Tournament Fees          | \$57         | \$57          | \$15            | \$18           | \$89          |
|                 | Gifts and Souvenirs      | \$797        | \$307         | \$47            | \$140          | \$494         |
|                 | Trip Total               | \$64,330     | \$52,767      | \$14,370        | \$17,002       | \$84,140      |
| Durable Impacts | Tackle                   | \$10,140     | \$5,490       | \$1,731         | \$1,629        | \$8,850       |
| · ·             | Rods & Reels             | \$15,278     | \$8,272       | \$2,608         | \$2,454        | \$13,334      |
|                 | Other Gear               | \$5,574      | \$3,018       | \$952           | \$895          | \$4,865       |
|                 | Camping Equipment        | \$3,316      | \$1,604       | \$462           | \$464          | \$2,531       |
|                 | Binnoculars              | \$189        | \$134         | \$36            | \$40           | \$210         |
|                 | Clothing                 | \$5,682      | \$3,396       | \$895           | \$1,095        | \$5,385       |
|                 | Taxidermy                | \$63         | \$63          | \$19            | \$21           | \$103         |
|                 | Magazine Subscriptions   | \$3,814      | \$1,430       | \$401           | \$362          | \$2,194       |
|                 | Club Dues                | \$369        | \$369         | \$98            | \$116          | \$582         |
|                 | License Fees             | \$639        | \$385         | \$0             | \$699          | \$1,084       |
|                 | New Boat Purchase        | \$43,576     | \$12,592      | \$3,181         | \$4,508        | \$20,281      |
|                 | Used Boat Purchase       | \$34         | \$34          | \$7             | \$14           | \$55          |
|                 | New Canoe Purchase       | \$55         | \$16          | \$4             | \$6            | \$25          |
|                 | Used Canoe Purchase      | \$29         | \$29          | \$6             | \$12           | \$48          |
|                 | New Accessory Purchase   | \$4,215      | \$2,865       | \$1,127         | \$946          | \$4,937       |
|                 | Used Accessory Purchase  | \$0          | \$0           | \$0             | \$0            | \$0           |
|                 | Boat Insurance           | \$2,350      | \$2,350       | \$991           | \$763          | \$4,104       |
|                 | Boat Maintenance         | \$602        | \$174         | \$64            | \$39           | \$277         |
|                 | Boat Registration        | \$1,400      | \$1,217       | \$0             | \$1,159        | \$2,376       |
|                 | Boat Storage             | \$4,642      | \$4,642       | \$2,043         | \$845          | \$7,531       |
|                 | Boat Purchase Fees       | \$192        | \$192         | \$45            | \$73           | \$310         |
|                 | New Vehicle Purchase     | \$20,149     | \$243         | \$57            | \$55           | \$355         |
|                 | Used Vehicle Purchase    | \$571        | \$571         | \$125           | \$229          | \$925         |
|                 | Vehicle Insurance        | \$3,328      | \$3,328       | \$1,403         | \$1,081        | \$5,811       |
|                 | Vehicle Maintenance      | \$1,255      | \$1,255       | \$289           | \$390          | \$1,934       |
|                 | Vehicle Purchase Fees    | \$741        | \$741         | \$175           | \$280          | \$1,196       |
|                 | New Home Purchase        | \$0          | \$0           | \$0             | \$0            | \$0           |
|                 | Second Home Insurance    | \$174        | \$174         | \$73            | \$57           | \$304         |
|                 | Second Home Maintenance  | \$576        | \$576         | \$212           | \$170          | \$959         |
|                 | Second Home Property Tax | \$25         | \$25          | \$2             | \$1            | \$28          |
|                 | Second Home Purchase Fee | \$5          | \$5           | \$0             | \$0            | \$5           |
|                 | Real Estate Commissions  | \$0          | \$0           | \$0             | \$0            | \$0           |
| <b>-</b>        | Total Annual             | \$128,984    | \$55,190      | \$17,009        | \$18,403       | \$90,601      |
| Total           |                          | \$193,314    | \$107,957     | \$31,379        | \$35,406       | \$174,741     |

Table 29. Total Value-Added Generated in Maine from Marine Recreational Fishing in 2006 (in thousands of dollars)

|                 | ME                       | Expenditures   | Direct Impact   | Indirect Impact | Induced Impact       | Total Impact   |
|-----------------|--------------------------|----------------|-----------------|-----------------|----------------------|----------------|
| Impact Type     | Impact Category          | \$11,940       | \$4,817         | \$793           | \$1,381              | \$6,991        |
| Trip Impacts    | Private Transportation   | 1              |                 |                 |                      |                |
|                 | Public Transportation    | \$34           | \$18            | \$5             | \$8                  | \$31           |
|                 | Auto Rental              | \$50           | \$22            | \$9             | \$8                  | \$38           |
|                 | Food from Grocery Stores | \$5,272        | \$1,202         | \$291           | \$424                | \$1,917        |
|                 | Food from Restaurants    | \$13,921       | \$6,571         | \$1,975         | \$2,642              | \$11,188       |
|                 | Lodging                  | \$20,122       | \$11,454        | \$3,014         | \$3,751              | \$18,219       |
|                 | Boat Fuel                | \$3,326        | \$1,342         | \$221           | \$385                | \$1,947        |
|                 | Boat & Equipment Rental  | \$13           | \$7             | \$2             | \$2                  | \$12           |
|                 | Charter Fees             | \$2,192        | \$1,275         | \$302           | \$412                | \$1,990        |
|                 | Charter Crew Tips        | \$241          | \$140           | \$33            | \$45                 | \$218          |
|                 | Catch Processing         | \$3            | \$2             | \$0             | \$0                  | \$2            |
|                 | Access & Parking         | \$292          | \$144           | \$46            | \$50                 | \$240          |
|                 | Bait                     | \$1,680        | \$724           | \$276           | \$434                | \$1,434        |
|                 | Ice                      | \$25           | \$6             | \$1             | \$2                  | \$10           |
|                 | Tackle Used on Trip      | \$4,365        | \$1,439         | \$311           | \$523                | \$2,273        |
|                 | Tournament Fees          | \$57           | \$33            | \$8             | ψ <u>323</u><br>\$11 | \$51           |
|                 | Gifts and Souvenirs      | \$797          | \$230           | \$26            | \$84                 | \$340          |
|                 | Trip Total               | \$64,330       | \$29,425        | \$7,314         | \$10,162             | \$46,902       |
| Durable Impacts | Tackle                   | \$10,140       | \$1,858         | \$821           | \$10,102             | \$3,653        |
| Durable Impacts | Rods & Reels             | \$15,278       |                 | \$1,237         | \$1,467              | \$5,504        |
|                 | Other Gear               | \$5,574        |                 | \$451           | \$535                | \$2,008        |
|                 | Camping Equipment        | \$3,316        | . ,             | \$217           | \$278                | \$1,028        |
|                 |                          | \$189          | \$70            | φ217<br>\$18    | \$24                 | \$1,020        |
|                 | Binnoculars<br>Clothing  | \$5,682        | \$1,372         | \$449           | \$654                | \$2,476        |
|                 | Taxidermy                | \$5,662        | \$1,372<br>\$24 |                 | \$13                 |                |
|                 |                          |                |                 |                 |                      | \$48           |
|                 | Magazine Subscriptions   | \$3,814        |                 | \$210           | \$216                | \$933<br>\$335 |
|                 | Club Dues                | \$369<br>\$630 | \$215           | \$51            | \$69<br>\$520        | \$335          |
|                 | License Fees             | \$639          | \$639           | \$0<br>\$4.700  | \$520                | \$1,159        |
|                 | New Boat Purchase        | \$43,576       |                 | \$1,709         | \$2,694              | \$11,670       |
|                 | Used Boat Purchase       | \$34           |                 | \$4             | \$8                  | \$34           |
|                 | New Canoe Purchase       | \$55           |                 | \$2             | \$3                  | \$15           |
|                 | Used Canoe Purchase      | \$29           | \$19            | \$4             | \$7                  | \$29           |
|                 | New Accessory Purchase   | \$4,215        | \$1,288         | \$466           | \$565                | \$2,319        |
|                 | Used Accessory Purchase  | \$0            | \$0             | \$0             | \$0                  | \$0            |
|                 | Boat Insurance           | \$2,350        | \$934           | \$699           | \$456                | \$2,090        |
|                 | Boat Maintenance         | \$602          | \$49            | \$23            | \$23                 | \$96           |
|                 | Boat Registration        | \$1,400        | . ,             | \$0             | \$767                | \$2,167        |
|                 | Boat Storage             | \$4,642        | \$578           | \$1,108         | \$505                | \$2,191        |
|                 | Boat Purchase Fees       | \$192          | \$119           | \$25            | \$43                 | \$188          |
|                 | New Vehicle Purchase     | \$20,149       | \$57            | \$25            | \$33                 | \$115          |
|                 | Used Vehicle Purchase    | \$571          | \$367           | \$70            | \$137                | \$574          |
|                 | Vehicle Insurance        | \$3,328        | \$1,323         | \$991           | \$646                | \$2,959        |
|                 | Vehicle Maintenance      | \$1,255        | \$541           | \$149           | \$233                | \$923          |
|                 | Vehicle Purchase Fees    | \$741          | \$460           | \$97            | \$167                | \$724          |
|                 | New Home Purchase        | \$0            | \$0             | \$0             | \$0                  | \$0            |
|                 | Second Home Insurance    | \$174          |                 | \$52            | \$34                 | \$155          |
|                 | Second Home Maintenance  | \$576          |                 | \$99            | \$102                | \$363          |
|                 | Second Home Property Tax | \$25           | \$23            | \$1             | \$0                  | \$24           |
|                 | Second Home Purchase Fee | \$5            | \$4             | \$0             | \$0                  | \$4            |
|                 | Real Estate Commissions  | \$0            | \$0             | \$0             | \$0                  | \$0            |
|                 | Total Annual             | \$128,984      | \$23,728        | \$8,989         | \$11,175             | \$43,892       |
| Total           |                          | \$193,314      |                 | \$16,304        | \$21,338             | \$90,794       |

Table 30. Total Income Generated in Maine from Marine Recreational Fishing in 2006 (in thousands of dollars)

| ,               | ME                       | Expenditures | Direct Impact | Indirect Impact | Induced Impact | Total Impact |
|-----------------|--------------------------|--------------|---------------|-----------------|----------------|--------------|
| Impact Type     | Impact Category          | \$11,940     | \$2,521       | \$494           | \$746          |              |
| Trip Impacts    | Private Transportation   |              |               |                 |                |              |
|                 | Public Transportation    | \$34         | \$14          | \$3             | \$4            | \$21         |
|                 | Auto Rental              | \$50         | \$11          | \$5             | \$4            | \$21         |
|                 | Food from Grocery Stores | \$5,272      | \$750         | \$177           | \$229          | \$1,156      |
|                 | Food from Restaurants    | \$13,921     | \$4,630       | \$1,153         | \$1,428        | \$7,211      |
|                 | Lodging                  | \$20,122     | \$6,453       | \$1,761         | \$2,028        | \$10,242     |
|                 | Boat Fuel                | \$3,326      | \$702         | \$138           | \$208          | \$1,048      |
|                 | Boat & Equipment Rental  | \$13         | \$4           | \$1             | \$1            | \$7          |
|                 | Charter Fees             | \$2,192      | \$717         | \$185           | \$223          | \$1,124      |
|                 | Charter Crew Tips        | \$241        | \$79          | \$20            | \$24           | \$123        |
|                 | Catch Processing         | \$3          | \$1           | \$0             | \$0            | \$1          |
|                 | Access & Parking         | \$292        | \$80          | \$30            | \$27           | \$137        |
|                 | Bait                     | \$1,680      | \$732         | \$189           | \$234          | \$1,156      |
|                 | Ice                      | \$25         | \$4           | \$1             | \$1            | \$6          |
|                 | Tackle Used on Trip      | \$4,365      | \$960         | \$186           | \$283          | \$1,429      |
|                 | Tournament Fees          | \$57         | \$19          | \$5             | \$6            | \$29         |
|                 | Gifts and Souvenirs      | \$797        | \$166         | \$15            | \$45           | \$227        |
|                 | Trip Total               | \$64,330     | \$17,843      | \$4,364         | \$5,493        |              |
| Durable Impacts | Tackle                   | \$10,140     | \$1,571       | \$529           | \$526          | \$2,626      |
|                 | Rods & Reels             | \$15,278     | \$2,367       | \$798           | \$793          | \$3,957      |
|                 | Other Gear               | \$5,574      | \$864         | \$291           | \$289          | \$1,444      |
|                 | Camping Equipment        | \$3,316      | \$469         | \$140           | \$150          | \$759        |
|                 | Binnoculars              | \$189        | \$40          | \$11            | \$13           | \$65         |
|                 | Clothing                 | \$5,682      | \$1,124       | \$276           | \$354          | \$1,754      |
|                 | Taxidermy                | \$63         | \$20          | \$6             | \$7            | \$34         |
|                 | Magazine Subscriptions   | \$3,814      | \$342         | \$131           | \$117          | \$590        |
|                 | Club Dues                | \$369        | \$121         | \$31            | \$37           | \$189        |
|                 | License Fees             | \$639        | \$586         | \$0             | \$377          | \$963        |
|                 | New Boat Purchase        | \$43,576     | \$4,876       | \$1,013         | \$1,457        | \$7,346      |
|                 | Used Boat Purchase       | \$34         | \$15          | \$2             | \$4            | \$22         |
|                 | New Canoe Purchase       | \$55         | \$6           | \$1             | \$2            | \$9          |
|                 | Used Canoe Purchase      | \$29         | \$13          | \$2             | \$4            | \$19         |
|                 | New Accessory Purchase   | \$4,215      | \$933         | \$304           | \$306          | \$1,542      |
|                 | Used Accessory Purchase  | \$0          | \$0           | \$0             | \$0            | \$0          |
|                 | Boat Insurance           | \$2,350      | \$624         | \$377           | \$247          | \$1,247      |
|                 | Boat Maintenance         | \$602        | \$37          | \$14            | \$13           | \$64         |
|                 | Boat Registration        | \$1,400      | \$1,284       | \$0             | \$483          | \$1,768      |
|                 | Boat Storage             | \$4,642      | \$299         | \$796           | \$273          | \$1,369      |
|                 | Boat Purchase Fees       | \$192        | \$78          | \$17            | \$23           | \$119        |
|                 | New Vehicle Purchase     | \$20,149     | \$55          | \$17            | \$18           | \$90         |
|                 | Used Vehicle Purchase    | \$571        | \$259         | \$41            | \$74           | \$374        |
|                 | Vehicle Insurance        | \$3,328      | \$883         | \$533           | \$349          | \$1,766      |
|                 | Vehicle Maintenance      | \$1,255      | \$413         | \$90            | \$126          | \$629        |
|                 | Vehicle Purchase Fees    | \$741        | \$301         | \$66            | \$91           | \$458        |
|                 | New Home Purchase        | \$0          | \$0           | \$0             | \$0            | \$0          |
|                 | Second Home Insurance    | \$174        | \$46          | \$28            | \$18           | \$92         |
|                 | Second Home Maintenance  | \$576        | \$155         | \$64            | \$55           | \$275        |
|                 | Second Home Property Tax | \$25         | \$0           | \$1             | \$0            | \$1          |
|                 | Second Home Purchase Fee | \$5          | \$0           | \$0             | \$0            |              |
|                 | Real Estate Commissions  | \$0          | \$0           | \$0             | \$0            | \$0          |
|                 | Total Annual             | \$128,984    | \$17,783      | \$5,580         | \$6,206        |              |
| Total           |                          | \$193,314    | \$35,626      | \$9,944         | \$11,699       | \$57,269     |

Table 31. Total Employment Generated in Maine from Marine Recreational Fishing in 2006 (employment is total jobs, expenditures are in thousands of dollars)

| iotai jobs, expen | ditures are in thousands of |             | Direct Impost | Indirect Impro- | Indused Impact | Total Impact |
|-------------------|-----------------------------|-------------|---------------|-----------------|----------------|--------------|
| loon and Toma     |                             |             |               |                 | Induced Impact |              |
| Impact Type       | Impact Category             | \$11,940    | 69            | 14              | 24             | 107          |
| Trip Impacts      | Private Transportation      | <b>CO 4</b> | 4             |                 | _              |              |
|                   | Public Transportation       | \$34        |               | 0               |                |              |
|                   | Auto Rental                 | \$50        |               | 0               |                | ·            |
|                   | Food from Grocery Stores    | \$5,272     | 28            | 5               |                | 40           |
|                   | Food from Restaurants       | \$13,921    | 280           | 41              | 46             |              |
|                   | Lodging                     | \$20,122    | 307           | 54              |                | 426          |
|                   | Boat Fuel                   | \$3,326     | 19            | 4               |                |              |
|                   | Boat & Equipment Rental     | \$13        | 0             | 0               |                |              |
|                   | Charter Fees                | \$2,192     | 32            | 6               |                | 46           |
|                   | Charter Crew Tips           | \$241       | 4             | 1               | ·              | 5            |
|                   | Catch Processing            | \$3         | 0             | 0               |                |              |
|                   | Access & Parking            | \$292       | 4             | 1               |                | 5            |
|                   | Bait                        | \$1,680     | 41            | 5               |                |              |
|                   | Ice                         | \$25        | 0             | 0               |                |              |
|                   | Tackle Used on Trip         | \$4,365     | 40            | 6               |                |              |
|                   | Tournament Fees             | \$57        | 1             | 0               |                |              |
|                   | Gifts and Souvenirs         | \$797       | 12            | 0               |                | 14           |
|                   | Trip Total                  | \$64,330    | 836           | 138             |                | 1,151        |
| Durable Impacts   | Tackle                      | \$10,140    |               | 13              |                | 55           |
|                   | Rods & Reels                | \$15,278    |               | 20              |                |              |
|                   | Other Gear                  | \$5,574     |               | 7               |                |              |
|                   | Camping Equipment           | \$3,316     |               | 3               |                |              |
|                   | Binnoculars                 | \$189       | 1             | 0               |                |              |
|                   | Clothing                    | \$5,682     | 25            | 7               |                | 43           |
|                   | Taxidermy                   | \$63        | 1             | 0               |                |              |
|                   | Magazine Subscriptions      | \$3,814     | 8             | 3               |                | 15           |
|                   | Club Dues                   | \$369       | 5             | 1               |                | 8            |
|                   | License Fees                | \$639       |               | 0               |                |              |
|                   | New Boat Purchase           | \$43,576    |               | 30              |                |              |
|                   | Used Boat Purchase          | \$34        | 0             | 0               |                |              |
|                   | New Canoe Purchase          | \$55        | 0             | 0               |                | _            |
|                   | Used Canoe Purchase         | \$29        | 0             | 0               |                |              |
|                   | New Accessory Purchase      | \$4,215     | 38            | 7               |                |              |
|                   | Used Accessory Purchase     | \$0         | 0             | 0               |                |              |
|                   | Boat Insurance              | \$2,350     | 10            | 7               |                |              |
|                   | Boat Maintenance            | \$602       | 1             | 0               |                |              |
|                   | Boat Registration           | \$1,400     | 26            | 0               |                |              |
|                   | Boat Storage                | \$4,642     | 11            | 18              |                | 38           |
|                   | Boat Purchase Fees          | \$192       | 1             | 1               |                | 3            |
|                   | New Vehicle Purchase        | \$20,149    | 1             | 0               |                | 2            |
|                   | Used Vehicle Purchase       | \$571       | 6             | 1               |                |              |
|                   | Vehicle Insurance           | \$3,328     | 13            | 10              |                |              |
|                   | Vehicle Maintenance         | \$1,255     | 17            | 3               |                |              |
|                   | Vehicle Purchase Fees       | \$741       | 5             | 2               |                |              |
|                   | New Home Purchase           | \$0         |               | 0               |                |              |
|                   | Second Home Insurance       | \$174       |               | 1               |                |              |
|                   | Second Home Maintenance     | \$576       | 5             | 2               |                |              |
|                   | Second Home Property Tax    | \$25        | 0             | 0               |                |              |
|                   | Second Home Purchase Fee    | \$5         | 0             | 0               |                |              |
|                   | Real Estate Commissions     | \$0         | 0             | 0               | -              |              |
|                   | Total Annual                | \$128,984   | 560           | 138             | 195            | 893          |
| Total             |                             | \$193,314   | 1,396         | 276             | 371            | 2,044        |

Table 32. Total Economic Impacts Generated in Maine from Marine Recreational Fishing Trip Expenditures by Resident Status and Mode in 2006 (in thousands of dollars except employment is total jobs)

| М              | E               | Expenditures (\$1,000) | Output (\$1,000) | Value Added (\$1,000) | Income (\$1,000) | Employment (Jobs) |
|----------------|-----------------|------------------------|------------------|-----------------------|------------------|-------------------|
| Fishing Mode   | Resident Status | \$590                  | \$842            | \$484                 | \$275            | 11                |
| Party/Charter  | Resident        |                        |                  |                       |                  |                   |
|                | Non-Resident    | \$5,366                | \$7,477          | \$4,217               | \$2,443          | 102               |
|                | Total           | \$5,956                | \$8,319          | \$4,701               | \$2,718          | 113               |
| Private/Rental | Resident Status | \$7,692                | \$7,546          | \$4,505               | \$2,639          | 87                |
|                | Resident        |                        |                  |                       |                  |                   |
|                | Non-Resident    | \$2,769                | \$2,933          | \$1,681               | \$977            | 37                |
|                | Total           | \$10,461               | \$10,479         | \$6,186               | \$3,616          | 124               |
| Shore          | Resident Status | \$3,561                | \$3,586          | \$2,078               | \$1,270          | 46                |
|                | Resident        |                        |                  |                       |                  |                   |
|                | Non-Resident    | \$44,352               | \$61,755         | \$33,937              | \$20,095         | 867               |
|                | Total           | \$47,913               | \$65,341         | \$36,015              | \$21,366         | 914               |
| Total          | Resident Status | \$11,843               | \$11,975         | \$7,067               | \$4,184          | 145               |
|                | Resident        |                        |                  |                       |                  |                   |
|                | Non-Resident    | \$52,487               | \$72,165         | \$39,834              | \$23,516         | 1,006             |
|                | Total           | \$64,330               | \$84,140         | \$46,902              | \$27,700         | 1,151             |

Table 33. Federal and State Tax Impacts Generated in Maine from Marine Recreational Fishing in 2006 (in thousands of dollars)

| Category                                     | Entity                               |         |       |                     | Enterprises (Corporations) |                    | Total    |
|--|--------------------------------------|---------|-------|---------------------|----------------------------|--------------------|----------|
| Transfers                                    | Enterprises (Corporations)           | \$50    |       | TIOUSSION EXPONENTS |                            | manost Buomoso Tux | \$50     |
| Enterprise Sub-Total                         | Enterprises (Corporations)           | \$50    |       |                     |                            |                    | \$50     |
| Corporate Profits Tax                        | Federal Government Non-Defense       |         |       |                     | \$2.186                    |                    | \$2,186  |
| Indirect Business Tax: Custom Duty           | Federal Government Non-Defense       | -       |       |                     | <del></del>                | \$243              |          |
| Indirect Business Tax: Excise Tax            | Federal Government Non-Defense       |         |       |                     |                            | \$655              |          |
| Indirect Business Tax: Fed Non Taxes         | Federal Government Non-Defense       |         |       | Ĺ                   | Ĺ                          | \$297              |          |
| Personal Tax: Estate and Gift Tax            | Federal Government Non-Defense       |         |       | Ĺ                   | Ĺ                          |                    | . ,      |
| Personal Tax:Income Tax                      | Federal Government Non-Defense       | -       |       | \$3,515             |                            |                    | \$3,515  |
| Personal Tax: Non Taxes (Fines-Fees)         | Federal Government Non-Defense       |         |       |                     |                            |                    |          |
| Social Insurance Tax-Employee Contribution   |                                      | \$2,913 | \$304 |                     |                            |                    | \$3,217  |
| Coolai incurante i aix 2proyee continuation  | l caciai Coverinient (ten Beleine    | Ψ2,0.0  | Ψ001  | ľ                   | ľ                          | ľ                  | Ψ0,2     |
| Social Insurance Tax-Employer Contribution   | Federal Government Non-Defense       | \$2,956 |       |                     |                            |                    | \$82     |
|  |                                      |         |       |                     |                            |                    |          |
| Federal Non Defense Sub-Total                | Federal Government Non-Defense       | \$5,869 | \$304 | \$3,515             | \$2,186                    | \$1,196            | \$13,069 |
| Corporate Profit Tax                         | State/Local Government Non-Education |         |       |                     |                            |                    | \$328    |
| Dividends                                    | State/Local Government Non-Education |         |       |                     |                            |                    | \$610    |
| Indirect Business Tax: Motor Vehicle License | State/Local Government Non-Education |         |       |                     |                            | \$96               | \$96     |
|  |                                      |         |       |                     |                            |                    |          |
| Indirect Business Tax: Other Taxes           | State/Local Government Non-Education |         |       |                     |                            | \$345              |          |
| Indirect Business Tax: Property Tax          | State/Local Government Non-Education |         |       |                     | -                          | \$4,626            |          |
| Indirect Business Tax: S/L Non Taxes         | State/Local Government Non-Education |         |       |                     |                            | \$339              |          |
| Indirect Business Tax: Sales Tax             | State/Local Government Non-Education |         |       |                     |                            | \$3,933            |          |
| Indirect Business Tax: Severance Tax         | State/Local Government Non-Education |         |       |                     |                            | \$0                | \$0      |
| Personal Tax: Estate and Gift Tax            | State/Local Government Non-Education |         |       | ļ.                  |                            |                    | ļ.       |
| Personal Tax: Income Tax                     | State/Local Government Non-Education |         |       | \$1,639             |                            |                    | \$1,639  |
| Personal Tax: Motor Vehicle License          | State/Local Government Non-Education |         |       | \$64                |                            |                    | \$64     |
| Personal Tax: Non Taxes (Fines-Fees)         | State/Local Government Non-Education |         |       | \$341               |                            |                    | \$341    |
| Personal Tax: Other Tax (Fish/Hunt)          | State/Local Government Non-Education |         |       | \$63                |                            |                    | \$63     |
| Personal Tax: Property Tax                   | State/Local Government Non-Education | -       |       | \$38                |                            |                    | \$38     |
| Social Insurance Tax-Employee Contribution   | State/Local Government Non-Education | \$20    |       |                     |                            |                    | \$20     |
| Social Insurance Tax-Employer Contribution   | State/Local Government Non-Education | \$82    |       |                     |                            |                    | \$82     |
| Social insurance Tax-Employer Contribution   | Glate/Local Government Non-Education | \$02    | •     |                     | ·                          | ·                  | φ02      |
| State/Local Sub-Total                        | State/Local Government Non-Education | \$102   |       | \$2,146             |                            |                    | \$12,524 |
| Total  | All                                  | \$6,021 | \$304 | \$5,660             | \$3,124                    | \$10,534           | \$25,644 |

|                        | xpenditures by Mode                              | and Keside                                       | nt Status in M               |                | 2000<br>nt Status |                |
|------------------------|--|--|------------------------------|----------------|-------------------|----------------|
|                        | MID  |  | Reside                       |                | Non-Res           | ident          |
|                        |  |  | Mean Expenditure             | Standard Error | Mean Expenditure  | Standard Error |
| Expenditure Type       | Expenditure Category                             | Fishing Mode                                     | \$15.59                      | 0.77           | \$18.65           | 0.89           |
| Trip Expenditures      | Private Transportation                           | Party/Charter                                    | \$9.65                       | 0.45           | \$15.71           | 1.17           |
|                        |  | Private/Rental<br>Shore                          | \$9.76                       | 1.1            | \$27.68           |                |
|                        | Public Transportation                            | Party/Charter                                    | \$0.00                       | 0              |                   |                |
|                        | ,  | Private/Rental                                   | \$0.00                       | 0              |                   |                |
|                        |  | Shore  | \$0.01                       | 0.01           | \$0.00            |                |
|                        | Auto Rental                                      | Party/Charter                                    | \$0.02                       | 0.02           | \$0.14            |                |
|                        |  | Private/Rental                                   | \$0.00                       | 0              |                   | (              |
|                        | Food from Crossey Stores                         | Shore<br>Porty/Charter                           | \$0.00                       | 0.91           |                   | 1.06           |
|                        | Food from Grocery Stores                         | Party/Charter<br>Private/Rental                  | \$8.99<br>\$4.28             | 0.91           | \$9.05<br>\$5.27  | 0.93           |
|                        |  | Shore  | \$6.75                       | 1.3            |                   |                |
|                        | Food from Restaurants                            | Party/Charter                                    | \$7.43                       | 1.17           |                   |                |
|                        |  | Private/Rental                                   | \$0.46                       | 0.11           |                   |                |
|                        |  | Shore  | \$2.59                       | 0.58           |                   | 8.14           |
|                        | Lodging  | Party/Charter                                    | \$6.16                       |                |                   |                |
|                        |  | Private/Rental                                   | \$0.03                       | 0.02           |                   |                |
|                        | Boat Fuel  | Shore<br>Private/Rental                          | \$1.87<br>\$8.87             | 0.62<br>0.56   |                   | 18.82          |
|                        | Boat & Equipment Rental                          | Party/Charter                                    | \$0.00                       | 0.30           |                   |                |
|                        |  | Private/Rental                                   | \$0.59                       | 0.55           |                   |                |
|                        |  | Shore  | \$0.00                       | 0              | \$0.00            | (              |
|                        | Charter Fees                                     | Party/Charter                                    | \$64.42                      | 5.56           | \$53.40           | 2.95           |
|                        | Charter Crew Tips                                | Party/Charter                                    | \$0.85                       | 0.11           |                   |                |
|                        | Catch Processing                                 | Party/Charter                                    | \$0.00                       | 0              |                   | 0.01           |
|                        |  | Private/Rental<br>Shore                          | \$0.00<br>\$0.00             | 0              |                   | (              |
|                        | Access & Parking                                 | Party/Charter                                    | \$0.00                       | 0.01           | \$0.00            | 0.03           |
|                        | Access a raiking                                 | Private/Rental                                   | \$2.26                       | 0.28           |                   |                |
|                        |  | Shore  | \$0.77                       | 0.12           |                   | 0.73           |
|                        | Bait   | Party/Charter                                    | \$0.21                       | 0.05           | \$0.25            | 0.06           |
|                        |  | Private/Rental                                   | \$3.13                       | 0.27           | \$2.68            | 0.51           |
|                        |  | Shore  | \$4.96                       | 0.36           |                   |                |
|                        | Ice  | Party/Charter                                    | \$0.70                       | 0.05           | \$0.54            | 0.09           |
|                        |  | Private/Rental<br>Shore                          | \$0.70<br>\$0.80             | 0.06<br>0.12   |                   |                |
|                        | Tackle Used on Trip                              | Party/Charter                                    | \$0.46                       |                |                   |                |
|                        |  | Private/Rental                                   | \$1.70                       | 0.31           |                   |                |
|                        |  | Shore  | \$1.89                       | 0.34           |                   | 1.44           |
|                        | Tournament Fees                                  | Party/Charter                                    | \$0.68                       | 0.08           |                   | 0.08           |
|                        |  | Private/Rental                                   | \$0.00                       | 0              |                   |                |
|                        | Citta and Campanina                              | Shore  | \$0.00                       | 0 20           |                   |                |
|                        | Gifts and Souvenirs                              | Party/Charter<br>Private/Rental                  | \$1.43<br>\$0.03             | 0.38<br>0.02   |                   |                |
|                        |  | Shore  | \$0.90                       | 0.39           | \$17.57           |                |
|                        | Trip Total                                       | Party/Charter                                    | \$106.99                     | 10.69          |                   |                |
|                        | •  | Private/Rental                                   | \$31.69                      | 2.88           | \$44.35           | 8.74           |
|                        |  | Shore  | \$30.27                      | 4.93           |                   |                |
| Equipment Expenditures | Tackle   |  | \$64.34                      | 10.1           | \$13.15           |                |
|                        | Rods & Reels                                     |  | \$124.86                     | 18.23          |                   |                |
|                        | Other Gear<br>Camping Equipment                  | <del> </del>                                     | \$51.42<br>\$3.52            | 8.6<br>1.37    |                   |                |
|                        | Binnoculars                                      |  | \$1.71                       | 0.67           | \$0.64            | 0.35           |
|                        | Clothing   |  | \$12.61                      | 2.93           |                   | 0.59           |
|                        | Taxidermy  |  | \$9.24                       | 4.59           | \$0.10            | 0.1            |
|                        | Magazine Subscriptions                           |  | \$5.05                       | 0.82           |                   |                |
|                        | Club Dues  | ļ  | \$5.06                       | 1.39           |                   | 0.23           |
|                        | License Fees New Boat Purchase                   |  | \$16.74<br>\$34.24           | 1.98<br>21.39  |                   |                |
|                        | Used Boat Purchase                               |  | \$34.24<br>\$0.50            | 0.39           |                   |                |
|                        | New Canoe Purchase                               | 1  | \$2.83                       | 1.85           |                   |                |
|                        | Used Canoe Purchase                              |  | \$0.00                       | 0              |                   |                |
|                        | New Accessory Purchase                           |  | \$42.17                      | 14.66          | \$0.51            | 0.45           |
|                        | Used Accessory Purchase                          |  | \$0.00                       | 0              |                   |                |
|                        | Boat Insurance                                   | ļ  | \$52.04                      | 9.36           |                   |                |
|                        | Boat Maintenance Boat Registration               | <b>-</b>   | \$28.96<br>\$9.54            | 6.93<br>1.77   | \$0.89<br>\$1.74  |                |
|                        | Boat Registration  Boat Storage                  | <del>                                     </del> | \$9.5 <del>4</del><br>\$1.19 | 0.43           | \$1.74<br>\$12.85 |                |
|                        | Boat Purchase Fees                               |  | \$1.59                       | 0.43           |                   |                |
|                        | New Vehicle Purchase                             |  | \$373.64                     | 192.96         |                   |                |
|                        | Used Vehicle Purchase                            |  | \$13.25                      | 9.28           | \$0.00            | (              |
|                        | Vehicle Insurance                                |  | \$35.57                      | 11.78          |                   | 15.32          |
|                        | Vehicle Maintenance                              |  | \$48.79                      | 25.73          |                   |                |
|                        | Vehicle Purchase Fees                            |  | \$7.73                       | 2.99           |                   | 0.51           |
|                        | New Home Purchase                                |  | \$3.90<br>\$6.52             | 3.92<br>5.88   |                   |                |
|                        | Second Home Insurance<br>Second Home Maintenance | <del>                                     </del> | \$6.52<br>\$1.87             | 1.33           |                   |                |
|                        | Second Home Property Tax                         | <u> </u>   | \$0.17                       | 0.11           |                   |                |
|                        | Second Home Purchase Fee                         |  | \$0.47                       | 0.36           |                   |                |
|                        | Real Estate Commissions                          |  | \$0.71                       | 0.53           |                   |                |
|                        | Total Annual                                     |  | \$960.22                     | 198.86         |                   |                |

Table 35. Total Marine Recreational Fishing Expenditures in Maryland by Resident Status in 2006 (in thousands of dollars)

| Expenditure   Total Expe   | housands of doll         | MD MD                     |  | I                        |                        | Resider                    | nt Status | t Status |                       |  |
|--|--------------------------|---------------------------|--|--------------------------|------------------------|----------------------------|-----------|----------|-----------------------|--|
| Prince   Expenditure   Expenditure   Expenditure   Prince   Expenditure   Expenditur   |                          |                           |  |                          |                        |                            | N         |          |                       |  |
| Private Transportation   Private Transportat   | Evnanditura Tyna         | Evnenditure Category      | Fishing Mode                                     |                          |                        |                            |           |          | Upper Bound<br>\$2,97 |  |
| Public Transportation  |                          |                           |  | Ψ2,004                   | ψ1,202                 | Ψ2,000                     | Ψ2,021    | ψ1,000   | Ψ2,37                 |  |
| Public Transportation   Party/Charter   \$3   \$5   \$1   \$15   \$2   \$3   \$3   \$3   \$3   \$3   \$3   \$3   |                          | -                         |  |                          |                        |                            |           |          | \$8,68                |  |
| Auto Rental  Shorter  Auto Rental  Auto Rental  Shorter  Food from Grocery Stores  PartyCharter  Food from Grocery Stores  PartyCharter  Food from Rental  F   |                          | Dublic Transportation     |  |                          |                        |                            |           |          | \$12,88               |  |
| Auto Rental PurtyChater  |                          | Public Transportation     |  |                          |                        |                            |           |          | \$3<br>\$             |  |
| Auto Rental Party/Charter Prod from Grocery Stores Production Prod   |                          |                           |  |                          |                        |                            |           |          | \$                    |  |
| Proof from Grocery Stores  |                          | Auto Rental               | Party/Charter                                    |                          |                        |                            |           |          | \$4                   |  |
| Food from Grocery Stores Party/Charter Plantail/   |                          |                           |  |                          |                        |                            |           |          | \$                    |  |
| Private/Rental   50.553   \$5.508   \$7.509   \$2.508   \$1.408   \$3   \$5.608   \$7.007   \$3.477   \$3.688   \$7.007   \$3.477   \$3.688   \$7.007   \$3.477   \$3.688   \$7.007   \$3.477   \$3.688   \$7.007   \$3.477   \$3.688   \$7.007   \$3.477   \$3.688   \$7.007   \$3.477   \$3.688   \$7.007   \$3.477   \$3.688   \$7.007   \$3.477   \$3.688   \$7.007   \$3.477   \$3.688   \$3.008   \$3.408   \$3.608  |                          | Food from Grocery Stores  |  |                          |                        |                            |           |          | \$1,48                |  |
| Shore   \$7,007   34,177   \$3,088   \$7,074   \$3,276   \$3,276   \$3,076   \$3,276   \$3,076   \$3   |                          | 1 dod from Grocery Stores |  |                          |                        |                            |           |          | \$3,27                |  |
| PrivateRetal   \$3000   \$37.2   \$1,000   \$2,000   \$5,000   \$5,000   \$5.000   |                          |                           |  |                          |                        |                            |           |          | \$10,43               |  |
| Shore   \$2,600   \$1,441   \$3,039   \$11,264   \$2,025   \$3,147   \$3,039   \$11,264   \$3,147   \$3,039   \$1,030   \$3,030  |                          | Food from Restaurants     |  |                          |                        |                            |           |          | \$3,56                |  |
| Lodging  |                          |                           |  |                          |                        |                            |           |          | \$3,36                |  |
| Boat Fale  |                          | Lodging                   |  |                          |                        |                            |           |          | \$3,18                |  |
| Boat & Equipment Rental   PrivateRental   \$15,002   \$11,005   \$50,005   \$30   \$50        |                          |                           |  |                          |                        |                            |           |          | \$4,62                |  |
| Boat & Equipment Rental   PartyCharter   \$0   \$0   \$0   \$0   \$0   \$0   \$0   \$  |                          |                           |  |                          | \$656                  |                            |           |          | \$33,14               |  |
| PrivateRenal   \$000   \$0   \$2,500   \$1177   \$01   \$10   \$1 |                          |                           |  |                          |                        |                            |           |          | \$3,82                |  |
| Charter Fees   |                          | Boat & Equipment Rental   |  |                          |                        |                            |           |          | \$                    |  |
| Charter Fees   |                          |                           |  |                          |                        |                            |           |          | \$34<br>\$            |  |
| Catch Processing   |                          | Charter Fees              |  |                          |                        |                            |           |          | \$8,53                |  |
| Catch Processing   Party/Charter   S0   S0   S1   S1   S0   S0   S0   S0   |                          |                           |  |                          |                        |                            |           |          | \$12                  |  |
| Access & Parking   |                          | Catch Processing          | Party/Charter                                    |                          |                        |                            |           |          | \$                    |  |
| Access & Parking   |                          |                           |  |                          |                        |                            |           |          | \$                    |  |
| PrivateRental   \$3,460   \$2,555   \$4,368   \$648   \$412   \$3,576   \$576   \$522   \$1,072   \$1,047   \$496   \$3   \$1,000  |                          | Access & Darking          |  |                          |                        |                            |           |          | \$1<br>\$1            |  |
| Bait   |                          | Access & Faiking          |  |                          |                        |                            |           |          | \$88                  |  |
| PrivateRental   S4.791   S3.828   S5.754   S1.201   S700   S1.133   S2   |                          |                           |  |                          |                        |                            |           |          | \$1,59                |  |
| Shore  |                          | Bait                      | Party/Charter                                    |                          |                        |                            |           |          | \$4                   |  |
| Co   |                          |                           |  |                          |                        |                            |           |          | \$1,70                |  |
| Private/Rental   \$1,074   \$863   \$1,266   \$282   \$146   \$1.55     Shore   \$826   \$5555   \$51,077   \$202   \$121   \$1.55     Tackle Used on Trip   Party/Charter   \$62   \$2.9   \$9.6   \$55.5   \$24     Trivate/Rental   \$2,613   \$1,630   \$3,595   \$767   \$329   \$1.55     Tournament Fees   Party/Charter   \$91   \$2,613   \$1,630   \$3,595   \$767   \$329   \$1.50     Tournament Fees   Party/Charter   \$91   \$51   \$1313   \$77   \$38   \$3.5     Tournament Fees   Party/Charter   \$91   \$51   \$1313   \$77   \$38   \$3.5     Fiviate/Rental   \$0   \$0   \$0   \$0   \$0.5   \$0.5     Shore   \$0.50   \$0.50   \$0.5   \$0.5   \$0.5     Shore   \$0.50   \$0.5   \$0.5   \$0.5   \$0.5     Shore   \$9.00   \$0.5   \$0.5   \$0.5   \$0.5   \$0.5     Shore   \$9.00   \$1.33   \$1.727   \$51.85   |                          | lee                       |  |                          |                        |                            |           |          | \$2,68<br>\$9         |  |
| Tackle Used on Trip  |                          | ice                       |  |                          |                        |                            |           |          | \$41                  |  |
| Private/Rental   \$2,613   \$1,630   \$3,595   \$787   \$3,29   \$1  |                          |                           |  |                          |                        |                            |           |          | \$44                  |  |
| Shore  |                          | Tackle Used on Trip       | Party/Charter                                    |                          |                        |                            |           |          | \$8                   |  |
| Tournament Fees  |                          |                           |  |                          |                        |                            |           |          | \$1,24                |  |
| Private/Rental   S0   S0   S0   S0   S0   S0   S0   S  |                          | Tournament Food           |  |                          |                        |                            |           |          | \$3,36<br>\$11        |  |
| Shore   SO   SO   SO   S38   S0   S38   S0   S0   S0   S0   S0   S0   S0   S   |                          | Tournament Fees           |  |                          |                        |                            |           |          | \$11                  |  |
| Gifts and Souvenirs  |                          | Gifts and Souvenirs       |  |                          |                        |                            |           |          | \$9                   |  |
| Shore   S930   \$133   \$11,77   \$5,897   \$91   \$11,400   \$6,865   \$22,77   \$1,400   \$6,865   \$2,000   \$1,400   \$6,865   \$2,000   \$1,400   \$6,865   \$2,000   \$1,400   \$6,865   \$2,000   \$1,400   \$6,865   \$2,000   \$1,400   \$6,865   \$2,000   \$1,400   \$6,865   \$2,000   \$1,400   \$2,865   \$2,000   \$1,400   \$2,865   \$2,000   \$1,400   \$2,865   \$2,000   \$1,400   \$2,865   \$2,000   |                          |                           | Party/Charter                                    |                          | \$71                   | \$312                      | \$658     | \$270    | \$1,04                |  |
| Trip Total   |                          |                           |  |                          |                        |                            |           |          | \$21                  |  |
| Private/Rental   \$48,570   \$38,919   \$58,991   \$19,843   \$11,240   \$28   \$10,000   \$13,000   \$23,000   \$   | Equipment Eynenditures   | Trin Total                |  |                          |                        |                            |           |          | \$11,71               |  |
| Shore   \$31.432   \$20.251   \$42.620   \$58.84   \$23.962   \$93     Mode Sub-Total   All   \$94.302   \$67.376   \$12.20.08   \$92.767   \$42.054   \$143     Tackle   \$52.570   \$38.655   \$59.485   \$5.879   \$3.800   \$7     Rods & Reels   \$102.028   \$71.277   \$132.779   \$8.186   \$5.084   \$11     Other Gear   \$42.019   \$27.686   \$56.552   \$3.946   \$2.468   \$55     Camping Equipment   \$2.877   \$867   \$5.087   \$11.88   \$3.92     Binnoculars   \$11.397   \$312   \$2.482   \$287   \$3.94     Clothing   \$10.305   \$5.512   \$15.098   \$791   \$2259   \$1     Taxidermy   \$7.547   \$167   \$14.927   \$43   \$0.9     Club Dues   \$4.125   \$2.748   \$5.502   \$1.993   \$1.121   \$2.2     Club Dues   \$4.138   \$1.875   \$6.401   \$2.331   \$2.9   \$3.9     License Fees   \$13.675   \$10.250   \$17.101   \$2.669   \$1.499   \$3.9     New Boat Purchase   \$2.77.979   \$0.562, 30.9   \$0.50     Used Boat Purchase   \$40.88   \$0.9   \$0.9   \$0.9     Used Boat Purchase   \$2.315   \$0.9   \$0.9   \$0.9     Used Canoe Purchase   \$2.315   \$0.9   \$0.9   \$0.9     Used Canoe Purchase   \$3.465   \$1.078   \$2.528   \$0.9   \$0.9     Used Canoe Purchase   \$3.455   \$10.782   \$55.003   \$3.140   \$0.9     Boat Insurance   \$42.519   \$27.007   \$55.009   \$3.140   \$0.9   \$3.9     Boat Insurance   \$42.519   \$27.007   \$55.009   \$3.140   \$0.9   \$3.9     Boat Registration   \$7.792   \$4.866   \$10.717   \$7.79   \$0.9   \$1.0     Boat Registration   \$7.792   \$4.866   \$10.717   \$7.79   \$0.9   \$1.0     Boat Maintenance   \$3.9870   \$0.9   \$0.9   \$0.9     Vehicle Insurance   \$3.9870   \$0.9   \$0.9   \$0.9     Vehicle Insurance   \$3.9870   \$0.9   \$0.9   \$0.9     Vehicle Insurance   \$3.9870   \$0.9   \$0.9   \$0.9     Vehicle Purchase   \$3.9870   \$0.9   \$0.9   \$0.9     Vehicle Purchase   \$3.9870   \$0.9   \$3.100   \$0.9   \$0.9     Vehicle Purchase   \$3.9870   \$0.9   \$3.100   \$0.9   \$0.9     Vehicle Ruintenance   \$3.9870   \$0.  | Equipment Expenditures   | Trip Total                |  |                          |                        |                            |           |          | \$21,34               |  |
| Tackle   |                          |                           |  |                          |                        |                            |           |          | \$93,72               |  |
| Rods & Reels   |                          | Mode Sub-Total            | All  | \$94,302                 | \$67,376               | \$122,008                  | \$92,767  | \$42,054 | \$143,66              |  |
| Other Gear         \$42.019         \$27.866         \$5.032         \$3,946         \$2,468         \$5           Camping Equipment         \$2.877         \$667         \$5.087         \$1.188         \$0         \$2           Binnoculars         \$1.397         \$312         \$2,482         \$287         \$0         \$3           Clothing         \$10,305         \$5,512         \$15.098         \$791         \$259         \$1           Taxidermy         \$7,547         \$167         \$14,927         \$43         \$0         \$3           Magazine Subscriptions         \$4,125         \$2,748         \$5,502         \$1,993         \$1,121         \$2           Club Dues         \$4,125         \$2,748         \$5,502         \$1,993         \$1,121         \$2           License Fees         \$13,675         \$10,250         \$17,101         \$2,669         \$1,499         \$3           New Boat Purchase         \$27,979         \$0         \$62,302         \$0         \$0           Used Boat Purchase         \$2,315         \$0         \$52,822         \$0         \$0           Used Cacces ory Purchase         \$2,315         \$0         \$5,282         \$0         \$0           Used Accessory Purchase  |                          |                           |  |                          |                        |                            |           |          | \$7,95                |  |
| Camping Equipment   \$2,877   \$667   \$5,087   \$1,188   \$0   \$2   \$2   \$1   \$1,0305   \$3,137   \$312   \$2,482   \$2,287   \$0   \$0   \$0   \$0   \$0   \$0   \$0   \$  |                          |                           |  |                          |                        |                            |           |          | \$11,28<br>\$5,42     |  |
| Binnoculars  |                          |                           |  |                          |                        |                            |           |          | \$2,80                |  |
| Clothing   |                          |                           |  |                          | \$312                  |                            |           |          | \$59                  |  |
| Magazine Subscriptions   |                          | Clothing                  |  | \$10,305                 | \$5,512                | \$15,098                   | \$791     | \$259    | \$1,32                |  |
| Club Dues  |                          |                           | ļ  |                          |                        |                            |           |          | \$12                  |  |
| License Fees   |                          |                           | 1  |                          |                        |                            |           |          | \$2,86<br>\$43        |  |
| New Boat Purchase  |                          |                           | <del> </del>                                     |                          |                        |                            |           |          | \$3,83                |  |
| New Canoe Purchase   |                          |                           |  |                          | \$0                    |                            | \$0       | \$0      | \$5,00                |  |
| Used Canoe Purchase  |                          |                           |  |                          |                        |                            |           |          | 9                     |  |
| New Accessory Purchase   \$34,455   \$10,782   \$58,128   \$228   \$0   \$5   \$0   \$0   \$0   \$0   \$0   \$0  |                          |                           | ļ  |                          |                        |                            |           |          | 9                     |  |
| Used Accessory Purchase   \$2 \$0 \$5 \$5 \$0 \$0 \$0 \$0 \$0 \$0 \$0 \$0 \$0 \$0 \$0 \$0 \$0  |                          |                           | <del>                                     </del> |                          |                        |                            |           |          | \$<br>\$62            |  |
| Boat Insurance   |                          |                           | <b>+</b>   |                          |                        |                            |           |          | \$02                  |  |
| Boat Maintenance         \$23,665         \$12,352         \$34,978         \$396         \$0         \$1           Boat Registration         \$7,792         \$4,866         \$10,717         \$779         \$0         \$1           Boat Storage         \$968         \$273         \$1,664         \$5,742         \$0         \$1           Boat Purchase Fees         \$1,297         \$0         \$2,658         \$0         \$0           New Vehicle Purchase         \$305,303         \$0         \$615,339         \$169,378         \$0         \$48           Used Vehicle Urchase         \$10,826         \$0         \$25,707         \$0         \$0         \$0           Vehicle Insurance         \$29,063         \$10,014         \$48,112         \$6,949         \$0         \$20           Vehicle Purchase Fees         \$39,870         \$0         \$81,199         \$602         \$0         \$1           New Home Purchase Fees         \$6,316         \$1,493         \$11,140         \$229         \$0         \$3           New Home Insurance         \$3,187         \$0         \$9,464         \$129,314         \$0         \$383           Second Home Insurance         \$5,324         \$0         \$14,751         \$1,494         \$0  |                          |                           |  | \$42,519                 | \$27,007               | \$58,030                   | \$3,140   | \$0      | \$7,24                |  |
| Boat Storage         \$968         \$273         \$1,664         \$5,742         \$0         \$13           Boat Purchase Fees         \$1,297         \$0         \$2,658         \$0         \$0           New Vehicle Purchase         \$305,303         \$0         \$615,339         \$169,378         \$0         \$488           Used Vehicle Purchase         \$10,826         \$0         \$25,707         \$0         \$0           Vehicle Insurance         \$29,063         \$10,014         \$48,112         \$6,949         \$0         \$20           Vehicle Maintenance         \$39,870         \$0         \$81,199         \$602         \$0         \$1           Vehicle Purchase Fees         \$6,316         \$1,493         \$11,140         \$229         \$0         \$1           New Home Purchase         \$3,187         \$0         \$9,464         \$129,314         \$0         \$383           Second Home Insurance         \$5,324         \$0         \$14,751         \$1,494         \$0         \$34           Second Home Insurance         \$1,529         \$0         \$3,664         \$884         \$0         \$2           Second Home Property Tax         \$142         \$0         \$315         \$1,454         \$0         \$4  |                          |                           |  |                          |                        | \$34,978                   |           | \$0      | \$1,17                |  |
| Boat Purchase Fees   \$1,297   \$0   \$2,658   \$0   \$0   New Vehicle Purchase   \$305,303   \$0   \$615,339   \$169,378   \$0   \$488   \$0   \$0   \$0   \$0   \$0   \$0   \$0  |                          |                           | 1  |                          |                        |                            |           |          | \$1,58                |  |
| New Vehicle Purchase   \$305,303   \$0   \$615,339   \$169,378   \$0   \$488   |                          |                           | <del>                                     </del> |                          |                        |                            |           |          | \$13,90<br>\$         |  |
| Used Vehicle Purchase  |                          |                           |  |                          |                        |                            |           |          | \$488,47              |  |
| Vehicle Insurance         \$29,063         \$10,014         \$48,112         \$6,949         \$0         \$20           Vehicle Maintenance         \$39,870         \$0         \$81,199         \$602         \$0         \$1           Vehicle Purchase Fees         \$6,316         \$1,493         \$11,140         \$229         \$0         \$1           New Home Purchase         \$3,187         \$0         \$9,464         \$129,314         \$0         \$383           Second Home Insurance         \$5,324         \$0         \$14,751         \$1,494         \$0         \$4           Second Home Maintenance         \$1,529         \$0         \$3,664         \$884         \$0         \$2           Second Home Property Tax         \$142         \$0         \$315         \$1,454         \$0         \$4           Second Home Purchase Fee         \$384         \$0         \$954         \$38         \$0           Real Estate Commissions         \$577         \$0         \$1,427         \$32         \$0           Total Annual         \$784,602         \$457,797         \$1,111,407         \$345,873         \$0         \$756   |                          |                           | <b></b>  |                          |                        |                            |           |          | \$ 5                  |  |
| Vehicle Purchase Fees         \$6,316         \$1,493         \$11,140         \$229         \$0         \$3           New Home Purchase         \$3,187         \$0         \$9,464         \$129,314         \$0         \$383           Second Home Insurance         \$5,324         \$0         \$14,751         \$1,494         \$0         \$4           Second Home Maintenance         \$1,529         \$0         \$3,664         \$884         \$0         \$2           Second Home Property Tax         \$142         \$0         \$315         \$1,454         \$0         \$4           Second Home Purchase Fee         \$384         \$0         \$954         \$38         \$0           Real Estate Commissions         \$577         \$0         \$1,427         \$32         \$0           Total Annual         \$784,602         \$457,797         \$1,111,407         \$345,873         \$0         \$756   |                          |                           |  | \$29,063                 | \$10,014               | \$48,112                   | \$6,949   | \$0      | \$20,37               |  |
| New Home Purchase         \$3,187         \$0         \$9,464         \$129,314         \$0         \$383           Second Home Insurance         \$5,324         \$0         \$14,751         \$1,494         \$0         \$4           Second Home Maintenance         \$1,529         \$0         \$3,664         \$884         \$0         \$2           Second Home Property Tax         \$142         \$0         \$315         \$1,454         \$0         \$4           Second Home Purchase Fee         \$384         \$0         \$954         \$388         \$0           Real Estate Commissions         \$577         \$0         \$1,427         \$322         \$0           Total Annual         \$784,602         \$457,797         \$1,111,407         \$345,873         \$0         \$756  |                          |                           |  |                          |                        |                            |           |          | \$1,49                |  |
| Second Home Insurance         \$5,324         \$0         \$14,751         \$1,494         \$0         \$4           Second Home Maintenance         \$1,529         \$0         \$3,664         \$884         \$0         \$2           Second Home Property Tax         \$142         \$0         \$315         \$1,454         \$0         \$4           Second Home Purchase Fee         \$384         \$0         \$954         \$38         \$0           Real Estate Commissions         \$577         \$0         \$1,427         \$32         \$0           Total Annual         \$784,602         \$457,797         \$1,111,407         \$345,873         \$0         \$756  |                          |                           | <b>_</b>   |                          |                        |                            |           |          | \$67                  |  |
| Second Home Maintenance         \$1,529         \$0         \$3,664         \$884         \$0         \$2           Second Home Property Tax         \$142         \$0         \$315         \$1,454         \$0         \$4           Second Home Purchase Fee         \$38         \$0         \$954         \$38         \$0           Real Estate Commissions         \$577         \$0         \$1,427         \$32         \$0           Total Annual         \$784,602         \$457,797         \$1,111,407         \$345,873         \$0         \$756  |                          |                           | <del>                                     </del> |                          |                        |                            |           |          | \$383,19<br>\$4,04    |  |
| Second Home Property Tax         \$142         \$0         \$315         \$1,454         \$0         \$4           Second Home Purchase Fee         \$384         \$0         \$954         \$38         \$0           Real Estate Commissions         \$577         \$0         \$1,427         \$32         \$0           Total Annual         \$784,602         \$457,797         \$1,111,407         \$345,873         \$0         \$756   |                          |                           | 1  |                          |                        |                            |           |          | \$2,00                |  |
| Real Estate Commissions         \$577         \$0         \$1,427         \$32         \$0           Total Annual         \$784,602         \$457,797         \$1,111,407         \$345,873         \$0         \$756  |                          |                           |  |                          |                        |                            |           | \$0      | \$4,30                |  |
| Total Annual \$784,602 \$457,797 \$1,111,407 \$345,873 \$0 \$756   |                          | Second Home Purchase Fee  |  | \$384                    | \$0                    | \$954                      | \$38      | \$0      | \$9                   |  |
|  |                          |                           |  |                          |                        |                            |           |          | \$9                   |  |
|  | State Total Expenditures | Total Annual              | -  | \$784,602<br>\$1,317,545 | \$457,797<br>\$567,227 | \$1,111,407<br>\$2,133,432 | \$345,873 | \$0      | \$756,35              |  |

94

Table 36. Total Economic Impacts Generated in Maryland from Marine Recreational Fishing Expenditures by Resident Status in 2006 (in thousands of dollars except employment is total jobs)

| MD                    | ,                      | Expenditures | Direct Impact | Indirect Impact | Induced Impact | Total Impact |
|-----------------------|------------------------|--------------|---------------|-----------------|----------------|--------------|
| Impact Type           | Resident Status        | \$878,905    | \$474,969     | \$150,755       | \$160,583      | \$786,307    |
| Output (\$1,000)      | Resident               |              |               |                 |                |              |
|                       | Non-Resident           | \$438,640    | \$279,897     | \$94,695        | \$96,200       | \$470,793    |
|                       | Total                  | \$1,317,545  | \$754,866     | \$245,451       | \$256,784      | \$1,257,101  |
| Value Added (\$1,000) | Resident Status        | \$878,905    | \$210,284     | \$87,967        | \$99,450       | \$397,701    |
|                       | Resident               |              |               |                 |                |              |
|                       | Non-Resident           | \$438,640    | \$116,399     | \$53,430        | \$60,885       | \$230,714    |
|                       | Total                  | \$1,317,545  | \$326,684     | \$141,397       | \$160,335      | \$628,415    |
| Income (\$1,000)      | Resident Status        | \$878,905    | \$154,539     | \$54,057        | \$53,848       | \$262,443    |
|                       | Resident               |              |               |                 |                |              |
|                       | Non-Resident           | \$438,640    | \$85,934      | \$34,717        | \$34,267       | \$154,918    |
|                       | Total                  | \$1,317,545  | \$240,473     | \$88,774        | \$88,115       | \$417,361    |
| Employment (Jobs)     | <b>Resident Status</b> | \$878,905    | 3,018         | 1,058           | 1,386          | 5,462        |
|                       | Resident               |              |               |                 |                |              |
|                       | Non-Resident           | \$438,640    | 1,898         | 728             | 847            | 3,473        |
|                       | Total                  | \$1,317,545  | 4,917         | 1,786           | 2,233          | 8,935        |

Table 37. Total Sales/Output Generated in Maryland from Marine Recreational Fishing in 2006 (in thousands of dollars)

| inousanus or dor | MD  | Expenditures               | Direct Impact          | Indirect Impact     | Induced Impact      | Total Impact          |
|------------------|---|----------------------------|------------------------|---------------------|---------------------|-----------------------|
| Impact Type      | Impact Category                                   | \$45,352                   | \$27,636               | \$7,617             | \$9,623             | \$44,876              |
| Trip Impacts     | Private Transportation                            | İ                          |                        |                     |                     |                       |
|                  | Public Transportation                             | \$25                       | \$25                   | \$8                 | \$10                | \$43                  |
|                  | Auto Rental                                       | \$19                       | \$19                   | \$7                 | \$6                 | \$31                  |
|                  | Food from Grocery Stores                          | \$25,179                   | \$10,824               | \$3,874             | \$3,853             | \$18,552              |
|                  | Food from Restaurants                             | \$19,922                   | \$19,922               | \$7,234             | \$6,928             | \$34,084              |
|                  | Lodging   | \$27,118                   | \$27,118               | \$9,694             | \$9,610             | \$46,422              |
|                  | Boat Fuel   | \$16,401                   | \$9,995                | \$2,755             | \$3,479             | \$16,228              |
|                  | Boat & Equipment Rental                           | \$1,025                    | \$1,025                | \$360               | \$356               | \$1,742               |
|                  | Charter Fees                                      | \$14,415                   | \$14,415               | \$5,065             | \$5,007             | \$24,487              |
|                  | Charter Crew Tips                                 | \$189                      | \$189                  | \$67                | \$66                | \$322                 |
|                  | Catch Processing                                  | \$1                        | \$1                    | \$0                 | \$0                 | \$2                   |
|                  | Access & Parking                                  | \$5,966                    | \$5,966                | \$2,288             | \$2,010             | \$10,264              |
|                  | Bait  | \$13,104                   | \$5,737                | \$2,003             | \$2,377             | \$10,117              |
|                  | Ice   | \$2,615                    | \$1,150                | \$382               | \$416               | \$1,949               |
|                  | Tackle Used on Trip                               | \$7,725                    | \$4,165                | \$1,369             | \$1,701             | \$7,235               |
|                  | Tournament Fees                                   | \$206                      | \$206                  | \$72                | \$72                | \$350                 |
|                  | Gifts and Souvenirs                               | \$7,806                    | \$2,859                | \$623               | \$1,362             | \$4,844               |
|                  | Trip Total  | \$187,069                  | \$131,253              | \$43,418            | \$46,876            | \$221,547             |
| Durable Impacts  | Tackle  | \$58,449                   | \$31,514               | \$10,495            | \$11,660            | \$53,669              |
|                  | Rods & Reels                                      | \$110,214                  | \$59,424               | \$19,789            | \$21,987            | \$101,200             |
|                  | Other Gear  | \$45,965                   | \$24,783               | \$8,253             | \$9,170             | \$42,206              |
|                  | Camping Equipment                                 | \$4,065                    | \$1,963                | \$564               | \$626               | \$3,153               |
|                  | Binnoculars                                       | \$1,684                    | \$1,240                | \$360               | \$436               | \$2,036               |
|                  | Clothing  | \$11,096                   | \$5,471                | \$1,764             | \$1,820             | \$9,055               |
|                  | Taxidermy   | \$7,590                    | \$7,590                | \$4,224             | \$2,683             | \$14,497              |
|                  | Magazine Subscriptions                            | \$6,118                    | \$2,584                | \$925               | \$842               | \$4,351               |
|                  | Club Dues   | \$4,369                    | \$4,369                | \$1,536             | \$1,517             | \$7,421               |
|                  | License Fees                                      | \$16,344                   | \$13,675               | \$0                 | \$14,062            | \$27,738              |
|                  | New Boat Purchase                                 | \$27,979                   | \$7,798                | \$2,498             | \$3,174             | \$13,471              |
|                  | Used Boat Purchase                                | \$408                      | \$408                  | \$119               | \$180               | \$707                 |
|                  | New Canoe Purchase                                | \$2,315                    | \$645                  | \$207               | \$263               | \$1,115               |
|                  | Used Canoe Purchase                               | \$0                        | \$0                    | \$0                 | \$0                 | \$0                   |
|                  | New Accessory Purchase                            | \$34,683                   | \$24,253               | \$8,944             | \$8,937             | \$42,134              |
|                  | Used Accessory Purchase                           | \$2                        | \$2                    | \$0                 | \$1                 | \$3                   |
|                  | Boat Insurance                                    | \$45,659                   | \$45,659               | \$20,698            | \$16,223            | \$82,579              |
|                  | Boat Maintenance                                  | \$24,061                   | \$6,706                | \$2,900             | \$1,600             | \$11,206              |
|                  | Boat Registration                                 | \$8,571                    | \$7,792                | \$0                 | \$6,753             | \$14,545              |
|                  | Boat Storage                                      | \$6,711                    | \$6,711                | \$3,553             | \$1,942             | \$12,206              |
|                  | Boat Purchase Fees                                | \$1,297                    | \$1,297                | \$401               | \$550               | \$2,249               |
|                  | New Vehicle Purchase                              | \$474,681                  | \$131,513              | \$31,946            | \$17,895            | \$181,354             |
|                  | Used Vehicle Purchase                             | \$10,826                   | \$10,826               | \$3,170             | \$4,776             | \$18,772              |
|                  | Vehicle Insurance                                 | \$36,012                   | \$36,012               | \$16,325            | \$12,797            | \$65,134              |
|                  | Vehicle Maintenance                               | \$40,473                   | \$40,473               | \$9,708             | \$14,855<br>\$2,776 | \$65,036<br>\$11,245  |
|                  | Vehicle Purchase Fees                             | \$6,545                    | \$6,545                | \$2,025<br>\$47,490 | \$2,776<br>\$48,804 | \$11,345<br>\$229,974 |
|                  | New Home Purchase                                 | \$132,501<br>\$6,818       | \$132,501<br>\$6,818   | \$47,480<br>\$3,091 | \$48,894<br>\$2,423 | \$228,874<br>\$12,332 |
|                  | Second Home Insurance Second Home Maintenance     | \$6,818<br>\$2,414         | \$6,818<br>\$2,414     | \$696               | \$886               | \$3,995               |
|                  |   | \$1,596                    | \$1,596                | \$150               | \$44                | \$1,789               |
|                  | Second Home Property Tax Second Home Purchase Fee | \$1,596                    | \$1,596<br>\$421       | \$150<br>\$39       | \$12                | \$1,788               |
|                  | Real Estate Commissions                           | \$609                      | \$609                  | \$173               | \$126               | \$908                 |
|                  | Total Annual                                      |                            |                        | \$202,032           | \$209,908           |                       |
| Total            | i Otal Alliluai                                   | \$1,130,475<br>\$1,217,545 | \$623,613<br>\$754,866 |                     |                     | . , ,                 |
| ı otal           |   | \$1,317,545                | \$754,866              | \$245,451           | \$256,784           | \$1,257,101           |

Table 38. Total Value-Added Generated in Maryland from Marine Recreational Fishing in 2006 (in thousands of dollars)

|                 | MD                       | Expenditures | Direct Impact | Indirect Impact | Induced Impact | Total Impact |
|-----------------|--------------------------|--------------|---------------|-----------------|----------------|--------------|
| Impact Type     | Impact Category          | \$45,352     | \$18,413      |                 | \$5,959        | \$28,900     |
| Trip Impacts    | Private Transportation   |              |               |                 |                |              |
|                 | Public Transportation    | \$25         | \$14          | \$5             | \$6            | \$25         |
|                 | Auto Rental              | \$19         | \$9           | \$4             | \$3            | \$16         |
|                 | Food from Grocery Stores | \$25,179     | \$5,900       | \$2,120         | \$2,386        | \$10,407     |
|                 | Food from Restaurants    | \$19,922     | \$9,945       | \$3,640         | \$4,290        | \$17,875     |
|                 | Lodging                  | \$27,118     | \$16,399      | \$5,573         | \$5,951        | \$27,923     |
|                 | Boat Fuel                | \$16,401     | \$6,659       | \$1,638         | \$2,155        | \$10,451     |
|                 | Boat & Equipment Rental  | \$1,025      | \$600         | \$207           | \$220          | \$1,027      |
|                 | Charter Fees             | \$14,415     | \$8,430       | \$2,907         | \$3,101        | \$14,438     |
|                 | Charter Crew Tips        | \$189        | \$111         | \$38            | \$41           | \$190        |
|                 | Catch Processing         | \$1          | \$1           | \$0             | \$0            | \$1          |
|                 | Access & Parking         | \$5,966      | \$3,131       | \$1,339         | \$1,245        | \$5,715      |
|                 | Bait                     | \$13,104     | \$3,253       | \$1,149         | \$1,472        | \$5,874      |
|                 | Ice                      | \$2,615      | \$667         | \$220           | \$258          | \$1,145      |
|                 | Tackle Used on Trip      | \$7,725      | \$2,578       | \$819           | \$1,053        | \$4,451      |
|                 | Tournament Fees          | \$206        | \$121         | \$42            | \$44           | \$206        |
|                 | Gifts and Souvenirs      | \$7,806      | \$2,146       | \$374           | \$844          | \$3,364      |
|                 | Trip Total               | \$187,069    | \$78,377      | \$24,602        | \$29,029       | \$132,008    |
| Durable Impacts | Tackle                   | \$58,449     | \$13,115      | \$5,637         | \$7,221        | \$25,974     |
|                 | Rods & Reels             | \$110,214    | \$24,730      | \$10,630        | \$13,616       | \$48,977     |
|                 | Other Gear               | \$45,965     | \$10,314      | \$4,433         | \$5,679        | \$20,426     |
|                 | Camping Equipment        | \$4,065      | \$714         | \$306           | \$388          | \$1,408      |
|                 | Binnoculars              | \$1,684      | \$742         | \$198           | \$270          | \$1,209      |
|                 | Clothing                 | \$11,096     | \$2,119       | \$993           | \$1,127        | \$4,239      |
|                 | Taxidermy                | \$7,590      | \$2,298       | \$2,631         | \$1,661        | \$6,591      |
|                 | Magazine Subscriptions   | \$6,118      | \$1,159       | \$511           | \$521          | \$2,191      |
|                 | Club Dues                | \$4,369      | \$2,555       | \$881           | \$940          | \$4,376      |
|                 | License Fees             | \$16,344     | \$16,344      | \$0             | \$9,725        | \$26,069     |
|                 | New Boat Purchase        | \$27,979     |               | \$1,478         | \$1,966        | \$8,289      |
|                 | Used Boat Purchase       | \$408        |               | \$72            | \$111          | \$454        |
|                 | New Canoe Purchase       | \$2,315      |               | \$122           | \$163          | \$686        |
|                 | Used Canoe Purchase      | \$0          | \$0           | \$0             | \$0            | \$0          |
|                 | New Accessory Purchase   | \$34,683     | \$11,621      | \$4,787         | \$5,535        | \$21,943     |
|                 | Used Accessory Purchase  | \$2          | \$1           | \$0             | \$0            | \$2          |
|                 | Boat Insurance           | \$45,659     |               | \$14,696        | \$10,047       | \$44,353     |
|                 | Boat Maintenance         | \$24,061     | \$1,734       | \$1,277         | \$991          | \$4,002      |
|                 | Boat Registration        | \$8,571      | \$8,571       | \$0             | \$4,479        | \$13,050     |
|                 | Boat Storage             | \$6,711      | \$1,682       | \$2,201         | \$1,202        | \$5,086      |
|                 | Boat Purchase Fees       | \$1,297      | \$842         | \$242           | \$341          | \$1,425      |
|                 | New Vehicle Purchase     | \$474,681    | \$18,653      | \$15,899        | \$11,082       | \$45,634     |
|                 | Used Vehicle Purchase    | \$10,826     |               | \$1,904         | \$2,958        | \$12,063     |
|                 | Vehicle Insurance        | \$36,012     | \$15,467      | \$11,591        | \$7,925        | \$34,983     |
|                 | Vehicle Maintenance      | \$40,473     |               | \$5,488         | \$9,200        | \$35,618     |
|                 | Vehicle Purchase Fees    | \$6,545      | \$4,250       | \$1,222         | \$1,719        | \$7,191      |
|                 | New Home Purchase        | \$132,501    | \$52,045      | \$26,813        | \$30,277       | \$109,135    |
|                 | Second Home Insurance    | \$6,818      |               | \$2,194         | \$1,500        | \$6,623      |
|                 | Second Home Maintenance  | \$2,414      | \$935         | \$374           | \$548          | \$1,857      |
|                 | Second Home Property Tax | \$1,596      |               | \$86            | \$27           | \$1,538      |
|                 | Second Home Purchase Fee | \$421        | \$376         |                 | \$7            | \$406        |
|                 | Real Estate Commissions  | \$609        | \$427         | \$105           | \$78           | \$611        |
|                 | Total Annual             | \$1,130,475  |               | \$116,795       | \$131,305      | \$496,407    |
| Total           |                          | \$1,317,545  | \$326,684     | \$141,397       | \$160,335      | \$628,415    |

Table 39. Total Income Generated in Maryland from Marine Recreational Fishing in 2006 (in thousands of dollars)

| dollars)        | MD                       | Expenditures | Direct Impact | Indirect Impact | Induced Impact | Total Impact |
|-----------------|--------------------------|--------------|---------------|-----------------|----------------|--------------|
| Impact Type     | Impact Category          | \$45,352     | \$9.638       | \$2,918         | \$3.227        | \$15,783     |
| Trip Impacts    | Private Transportation   | ψ+0,002      | ψ3,030        | ΨΖ,310          | ψυ,ΖΖ1         | ψ10,700      |
| Trip illipacts  | Public Transportation    | \$25         | \$10          | \$3             | \$3            | \$17         |
|                 | Auto Rental              | \$19         | \$5           | \$3             | \$2            | \$9          |
|                 | Food from Grocery Stores | \$25,179     |               | \$1,310         | \$1,292        | \$6,330      |
|                 | Food from Restaurants    | \$19,922     | \$7,007       | \$2,057         | \$2,323        | \$11,387     |
|                 | Lodging                  | \$27,118     |               | \$3,301         | \$3,223        | \$15,739     |
|                 | Boat Fuel                | \$16,401     | \$3,485       | \$1,055         | \$1,167        | \$5,707      |
|                 | Boat & Equipment Rental  | \$1,025      | \$337         | \$129           | \$119          | \$585        |
|                 | Charter Fees             | \$14,415     | \$4,739       | \$1,807         | \$1,679        | \$8,226      |
|                 | Charter Crew Tips        | \$189        | \$62          | \$24            | \$22           | \$108        |
|                 | Catch Processing         | \$1          | \$0           | \$0             | \$0            | \$1          |
|                 | Access & Parking         | \$5,966      | \$1,748       | \$879           | \$674          | \$3,301      |
|                 | Bait                     | \$13,104     | . ,           | \$751           | \$797          | \$3,897      |
|                 | Ice                      | \$2,615      | \$409         | \$135           | \$140          | \$684        |
|                 | Tackle Used on Trip      | \$7,725      | \$1,721       | \$509           | \$570          | \$2,800      |
|                 | Tournament Fees          | \$206        | \$68          | \$26            | \$370<br>\$24  | \$118        |
|                 | Gifts and Souvenirs      | \$7,806      | \$1,547       | \$229           | \$457          | \$2,232      |
|                 | Trip Total               | \$187,069    | \$46,067      | \$15,136        | \$15,720       | \$76,922     |
| Durable Impacts | Tackle                   | \$58,449     | \$11,158      | \$3,649         | \$3,910        | \$18,717     |
| Durable Impacts | Rods & Reels             | \$110,214    | \$21,040      | \$6,881         | \$7,373        | \$35,294     |
|                 | Other Gear               | \$45,965     | \$8,775       | \$2,870         | \$3,075        | \$14,719     |
|                 | Camping Equipment        | \$4,065      | \$626         | \$192           | \$210          | \$1,028      |
|                 | Binnoculars              | \$1,684      | \$424         | \$131           | \$146          | \$701        |
|                 | Clothing                 | \$11,096     |               | \$603           | \$610          | \$2,972      |
|                 | Taxidermy                | \$7,590      | \$1,982       | \$1,485         | \$900          | \$4,367      |
|                 | Magazine Subscriptions   | \$6,118      | \$777         | \$319           | \$282          | \$1,379      |
|                 | Club Dues                | \$4,369      | \$1,436       | \$548           | \$509          | \$2,493      |
|                 | License Fees             | \$16,344     | \$14,988      | \$0             | \$6,268        | \$21,256     |
|                 | New Boat Purchase        | \$27,979     | \$3,247       | \$908           | \$1,064        | \$5,219      |
|                 | Used Boat Purchase       | \$408        |               | \$44            | \$60           | \$295        |
|                 | New Canoe Purchase       | \$2,315      | \$269         | \$75            | \$88           | \$432        |
|                 | Used Canoe Purchase      | \$0          | \$0           | \$0             | \$0            | \$0          |
|                 | New Accessory Purchase   | \$34,683     | \$8,646       | \$3,068         | \$2,997        | \$14,710     |
|                 | Used Accessory Purchase  | \$2          | \$1           | \$0             | \$0            | \$1          |
|                 | Boat Insurance           | \$45,659     | \$13,091      | \$8,140         | \$5,440        | \$26,671     |
|                 | Boat Maintenance         | \$24,061     | \$1,309       | \$791           | \$537          | \$2,636      |
|                 | Boat Registration        | \$8,571      | \$7,860       | \$0             | \$2,718        | \$10,578     |
|                 | Boat Storage             | \$6,711      | \$871         | \$1,658         | \$651          | \$3,180      |
|                 | Boat Purchase Fees       | \$1,297      | \$552         | \$170           | \$184          | \$907        |
|                 | New Vehicle Purchase     | \$474,681    | \$12,906      | \$10,558        | \$6,001        | \$29,465     |
|                 | Used Vehicle Purchase    | \$10,826     |               | \$1,163         | \$1,601        | \$7,842      |
|                 | Vehicle Insurance        | \$36,012     | \$10,325      | \$6,420         | \$4,291        | \$21,037     |
|                 | Vehicle Maintenance      | \$40,473     | \$16,023      | \$3,353         | \$4,981        | \$24,357     |
|                 | Vehicle Purchase Fees    | \$6,545      | \$2,784       | \$859           | \$931          | \$4,574      |
|                 | New Home Purchase        | \$132,501    | \$45,332      | \$18,155        | \$16,397       | \$79,884     |
|                 | Second Home Insurance    | \$6,818      | \$1,955       | \$1,216         | \$812          | \$3,983      |
|                 | Second Home Maintenance  | \$2,414      | \$901         | \$249           | \$297          | \$1,447      |
|                 | Second Home Property Tax | \$1,596      |               | \$58            | \$15           | \$72         |
|                 | Second Home Purchase Fee | \$421        | \$0           | \$15            | \$4            | \$19         |
|                 | Real Estate Commissions  | \$609        | \$102         | \$60            | \$42           | \$204        |
|                 | Total Annual             | \$1,130,475  | \$194,406     | \$73,638        | \$72,395       | \$340,439    |
| Total           |                          | \$1,317,545  | \$240,473     | \$88,774        | \$88,115       | \$417,361    |

Table 40. Total Employment Generated in Maryland from Marine Recreational Fishing in 2006 (employment is total jobs, expenditures are in thousands of dollars)

|                   | MD                       |                      |           | Indirect Impact | Induced Impact  | Total Impact |
|-------------------|--------------------------|----------------------|-----------|-----------------|-----------------|--------------|
| Impact Type       | Impact Category          | \$45,352             |           | 60              | 83              | 34           |
| Trip Impacts      | Private Transportation   |                      |           |                 |                 |              |
|                   | Public Transportation    | \$25                 | 0         | 0               | 0               |              |
|                   | Auto Rental              | \$19                 | 0         | 0               | 0               | (            |
|                   | Food from Grocery Stores | \$25,179             | 104       | 28              | 33              | 160          |
|                   | Food from Restaurants    | \$19,922             | 371       | 49              | 60              | 480          |
| ľ                 | Lodging                  | \$27,118             |           | 70              | 83              | 438          |
| ľ                 | Boat Fuel                | \$16,401             | 72        | 22              | 30              | 124          |
|                   | Boat & Equipment Rental  | \$1,025              |           | 3               | 3               | 2.           |
|                   | Charter Fees             | \$14,415             |           | 42              | 43              | 294          |
|                   | Charter Crew Tips        | \$189                | 3         | 1               | 1               | 20           |
|                   | Catch Processing         | \$1                  | 0         |                 |                 | (            |
| ľ                 | Access & Parking         | \$5,966              | -         | 19              | 17              | 109          |
| ŀ                 | Bait                     | \$13,104             |           | 15              | 21              | 129          |
| ŀ                 | lce                      | \$2,615              | 11        | 3               | 4               | 18           |
| ŀ                 | Tackle Used on Trip      | \$7,725              |           | 11              | 15              | 89           |
| ŀ                 | Tournament Fees          | \$206                | 3         | 1               | 13              | 0.           |
|                   | Gifts and Souvenirs      | \$7,806              | 78        | 5               | 12              | 94           |
|                   | Trip Total               | \$187,069            |           | 328             | 404             | 2,31         |
| Durable Impacts   | Tackle                   | \$58,449             |           | 326<br>66       | 101             | 2,313        |
| Durable Illipacis | Rods & Reels             | \$110,214            |           | 125             | 190             | 543          |
|                   | Other Gear               | \$45,965             | _         | 52              | 79              | 220          |
| ŀ                 |                          | \$4,065              | 12        | 4               |                 | 22           |
| ŀ                 | Camping Equipment        | \$1,684              |           | 2               | 5<br>           | 10           |
| ŀ                 | Binnoculars Clothing     | \$1,004              |           | 11              | 16              | 68           |
| ŀ                 | Taxidermy                | \$7,590              |           | 89              | 23              | 228          |
|                   | Magazine Subscriptions   | \$6,118              |           | 69              | 7               | 24           |
| ŀ                 | Club Dues                | \$4,369              |           | 13              | 13              | 89           |
| ŀ                 |                          | \$16,344             |           | 0               |                 | 35           |
| ŀ                 | License Fees             | \$27,979             |           | 19              | 27              | 186          |
| ŀ                 | New Boat Purchase        | \$408                |           | 19              | 2               | 100          |
| ŀ                 | Used Boat Purchase       | \$2,315              | 12        | 2               | 2               | 15           |
| ŀ                 | New Canoe Purchase       | \$2,315              |           | 0               | 0               | 15           |
| ŀ                 | Used Canoe Purchase      | \$34,683             |           | 57              | 77              | 403          |
| ŀ                 | New Accessory Purchase   |                      | 269       | 0               | 0               |              |
| ŀ                 | Used Accessory Purchase  | \$2                  |           | 126             | 140             | 438          |
| ŀ                 | Boat Insurance           | \$45,659             |           |                 | 140             |              |
|                   | Boat Maintenance         | \$24,061<br>\$8,571  | 31<br>116 | 13<br>0         |                 | 58<br>178    |
| ŀ                 | Boat Registration        |                      | 13        | 29              | 17              |              |
| }                 | Boat Storage             | \$6,711<br>\$1,207   | 13        | 29              |                 | 59<br>19     |
|                   | Boat Purchase Fees       | \$1,297<br>\$474,681 | 116       | 194             | <u>5</u><br>154 | 464          |
| ŀ                 | New Vehicle Purchase     |                      | _         | 24              | 41              | 160          |
| }                 | Used Vehicle Purchase    | \$10,826             |           |                 |                 |              |
| }                 | Vehicle Insurance        | \$36,012             |           | 100<br>74       | 110             | 345          |
|                   | Vehicle Maintenance      | \$40,473             |           |                 | 128             | 638          |
|                   | Vehicle Purchase Fees    | \$6,545              |           | 18              | 24              | 7            |
|                   | New Home Purchase        | \$132,501            | 799       | 404             | 422             | 1,624        |
|                   | Second Home Insurance    | \$6,818              |           | 19              | 21              | 6            |
|                   | Second Home Maintenance  | \$2,414              |           | 5               | 8               | 2            |
| ļ                 | Second Home Property Tax | \$1,596              |           | 1               | 0               |              |
|                   | Second Home Purchase Fee | \$421                | 0         | 0               | 0               |              |
|                   | Real Estate Commissions  | \$609                | 3         | 1               | 1               |              |
|                   | Total Annual             | \$1,130,475          | 3,335     | 1,457           | 1,828           | 6,62         |
| Total             |                          | \$1,317,545          | 4,917     | 1,786           | 2,233           | 8,93         |

Table 41. Total Economic Impacts Generated in Maryland from Marine Recreational Fishing Trip Expenditures by Resident Status and Mode in 2006 (in thousands of dollars except employment is total jobs)

| 1              |                 |                        |                  |                       | T . T . J .      | , , , , ,         |
|----------------|-----------------|------------------------|------------------|-----------------------|------------------|-------------------|
| M              | D               | Expenditures (\$1,000) | Output (\$1,000) | Value Added (\$1,000) | Income (\$1,000) | Employment (Jobs) |
| Fishing Mode   | Resident Status | \$14,300               | \$21,310         | \$12,571              | \$7,216          | 245               |
| Party/Charter  | Resident        |                        |                  |                       |                  |                   |
|                | Non-Resident    | \$14,090               | \$20,775         | \$12,170              | \$7,074          | 240               |
|                | Total           | \$28,390               | \$42,086         | \$24,740              | \$14,290         | 485               |
| Private/Rental | Resident Status | \$48,570               | \$48,652         | \$29,833              | \$17,047         | 443               |
|                | Resident        |                        |                  |                       |                  |                   |
|                | Non-Resident    | \$19,843               | \$22,458         | \$13,525              | \$7,791          | 217               |
|                | Total           | \$68,413               | \$71,110         | \$43,358              | \$24,838         | 660               |
| Shore          | Resident Status | \$31,432               | \$31,487         | \$18,728              | \$11,116         | 324               |
|                | Resident        |                        |                  |                       |                  |                   |
|                | Non-Resident    | \$58,834               | \$76,865         | \$45,182              | \$26,678         | 846               |
|                | Total           | \$90,266               | \$108,352        | \$63,910              | \$37,794         | 1,170             |
| Total          | Resident Status | \$94,302               | \$101,450        | \$61,131              | \$35,379         | 1,011             |
|                | Resident        |                        |                  |                       |                  |                   |
|                | Non-Resident    | \$92,767               | \$120,098        | \$70,877              | \$41,543         | 1,304             |
|                | Total           | \$187,069              | \$221,547        | \$132,008             | \$76,922         | 2,315             |

Table 42. Federal and State Tax Impacts Generated in Maryland from Marine Recreational Fishing in 2006 (in thousands of dollars)

|  | ax impacts Generated in N            |          |                    |                        |                            |                       |             |
|--|--------------------------------------|----------|--------------------|------------------------|----------------------------|-----------------------|-------------|
| Category                                     | Entity                               |          | Proprietary Income | Household Expenditures | Enterprises (Corporations) | Indirect Business Tax |             |
| Transfers                                    | Enterprises (Corporations)           | \$355    |                    |                        |                            |                       | \$355       |
|  | Enterprises (Corporations)           | \$355    |                    |                        |                            |                       | \$355       |
|  | Federal Government Non-Defense       |          |                    |                        | \$14,775                   |                       | \$14,775    |
|  | Federal Government Non-Defense       |          |                    |                        |                            | \$1,669               |             |
|  | Federal Government Non-Defense       |          |                    |                        | -                          | \$4,498               |             |
|  | Federal Government Non-Defense       |          |                    |                        |                            | \$2,039               | \$2,039     |
| Personal Tax: Estate and Gift Tax            | Federal Government Non-Defense       |          |                    |                        |                            |                       | ļ. <u>'</u> |
| Personal Tax:Income Tax                      | Federal Government Non-Defense       |          |                    | \$38,143               |                            |                       | \$38,143    |
| Personal Tax: Non Taxes (Fines-Fees)         | Federal Government Non-Defense       |          |                    |                        |                            |                       |             |
| Social Insurance Tax-Employee Contribution   | Federal Government Non-Defense       | \$19,268 | \$2,783            |                        |                            |                       | \$22,052    |
| Social Insurance Tax-Employer Contribution   | Federal Government Non-Defense       | \$19,554 |                    |                        |                            | -                     | \$375       |
| Federal Non Defense Sub-Total                | Federal Government Non-Defense       | \$38,822 | \$2,783            | \$38,143               | \$14,775                   | \$8,205               | \$102,728   |
| Corporate Profit Tax                         | State/Local Government Non-Education |          |                    |                        |                            |                       | \$2,486     |
| Dividends                                    | State/Local Government Non-Education |          |                    |                        |                            |                       | \$3,481     |
| Indirect Business Tax: Motor Vehicle License | State/Local Government Non-Education |          |                    |                        |                            | \$656                 | \$656       |
| Indirect Business Tax: Other Taxes           | State/Local Government Non-Education |          |                    |                        |                            | \$7,725               | \$7,725     |
| Indirect Business Tax: Property Tax          | State/Local Government Non-Education |          |                    |                        |                            | \$22,018              | \$22,018    |
| Indirect Business Tax: S/L Non Taxes         | State/Local Government Non-Education |          |                    |                        |                            | \$1,987               | \$1,987     |
| Indirect Business Tax: Sales Tax             | State/Local Government Non-Education |          |                    |                        |                            | \$15,384              | \$15,384    |
| Indirect Business Tax: Severance Tax         | State/Local Government Non-Education |          |                    |                        |                            | \$0                   |             |
| Personal Tax: Estate and Gift Tax            | State/Local Government Non-Education |          |                    |                        | i.                         |                       | 1.          |
| Personal Tax: Income Tax                     | State/Local Government Non-Education |          |                    | \$16,237               |                            |                       | \$16,237    |
| Personal Tax: Motor Vehicle License          | State/Local Government Non-Education |          |                    | \$446                  |                            |                       | \$446       |
|  | State/Local Government Non-Education |          |                    | \$2.184                |                            |                       | \$2,184     |
| Personal Tax: Other Tax (Fish/Hunt)          | State/Local Government Non-Education |          |                    | \$83                   |                            |                       | \$83        |
| Personal Tax: Property Tax                   | State/Local Government Non-Education |          |                    | \$166                  |                            |                       | \$166       |
| Social Insurance Tax-Employee Contribution   | State/Local Government Non-Education | \$94     |                    |                        |                            | -                     | \$94        |
| Social Insurance Tax-Employer Contribution   | State/Local Government Non-Education | \$375    |                    |                        |                            |                       | \$375       |
| State/Local Sub-Total                        | State/Local Government Non-Education | \$469    |                    | \$19,115               |                            |                       |             |
| Total  | All                                  | \$39,647 | \$2,783            | \$57,259               | \$20,742                   | \$55,974              | \$176,405   |

|                          | MA   |  | nt Status in M              | Resider                | Resident Status             |                |  |  |  |
|--------------------------|--|--|-----------------------------|------------------------|-----------------------------|----------------|--|--|--|
|                          |  |  | Reside                      |                        | Non-Res                     |                |  |  |  |
| Expenditure Type         | Expenditure Category                       | Fishing Mode                                     | Mean Expenditure<br>\$11.84 | Standard Error<br>0.66 | Mean Expenditure<br>\$24.03 | Standard Error |  |  |  |
| Trip Expenditures        | Private Transportation                     | Party/Charter                                    | φ11.0 <del>4</del>          | 0.66                   | \$24.03                     | 2.2            |  |  |  |
| Trip Experiences         | Tittute Transportation                     | Private/Rental                                   | \$7.00                      | 0.38                   | \$9.96                      | 1.12           |  |  |  |
|                          |  | Shore  | \$9.09                      | 0.62                   | \$20.70                     | 3.5            |  |  |  |
|                          | Public Transportation                      | Party/Charter                                    | \$0.03                      | 0.02                   | \$1.83                      | 0.4            |  |  |  |
|                          |  | Private/Rental                                   | \$0.05                      | 0.04                   | \$0.03                      | 0.03           |  |  |  |
|                          |  | Shore  | \$0.14                      | 0.06                   |                             | 3.40           |  |  |  |
|                          | Auto Rental                                | Party/Charter                                    | \$0.00                      | 0                      |                             | 1.09           |  |  |  |
|                          |  | Private/Rental                                   | \$0.00                      | 0                      |                             | 0.0            |  |  |  |
|                          |  | Shore  | \$0.00                      | 0                      | \$1.65                      | 0.98           |  |  |  |
|                          | Food from Grocery Stores                   | Party/Charter                                    | \$8.44                      | 1.18                   | \$10.41                     | 1.5            |  |  |  |
|                          |  | Private/Rental                                   | \$2.94                      | 0.39                   | \$6.06                      | 1.47           |  |  |  |
|                          |  | Shore  | \$4.08                      | 0.5                    | \$20.94                     | 5.8            |  |  |  |
|                          | Food from Restaurants                      | Party/Charter                                    | \$5.06                      | 0.65                   | \$23.38                     |                |  |  |  |
|                          |  | Private/Rental                                   | \$1.13                      | 0.11                   | \$2.41                      | 0.0            |  |  |  |
|                          |  | Shore  | \$3.36                      | 0.44                   |                             | 10.6           |  |  |  |
|                          | Lodging                                    | Party/Charter                                    | \$3.02                      | 0.96                   | \$43.86                     | 7.40           |  |  |  |
|                          |  | Private/Rental                                   | \$0.48                      | 0.13                   |                             | 1.9            |  |  |  |
|                          |  | Shore  | \$3.19                      | 0.78                   | \$104.82                    | 31.08          |  |  |  |
|                          | Boat Fuel                                  | Private/Rental                                   | \$10.70                     | 0.73                   |                             | 1.03           |  |  |  |
|                          | Boat & Equipment Rental                    | Party/Charter                                    | \$0.02                      | 0.02                   | \$0.34                      | 0.34           |  |  |  |
|                          |  | Private/Rental                                   | \$0.03                      | 0.02                   | \$0.08                      | 0.08           |  |  |  |
|                          | Charter Free                               | Shore<br>Party/Charter                           | \$0.00                      | 3 36                   |                             | - (            |  |  |  |
|                          | Charter Fees                               | Party/Charter                                    | \$63.09                     | 3.36                   |                             | 5.5            |  |  |  |
|                          | Charter Crew Tips                          | Party/Charter                                    | \$2.90                      | 0.39<br>0.02           | \$2.03                      | 0.0            |  |  |  |
|                          | Catch Processing                           | Party/Charter<br>Private/Rental                  | \$0.04<br>\$0.00            | 0.02                   | \$0.01<br>\$0.00            | 0.0            |  |  |  |
|                          |  | Shore  | \$0.00<br>\$0.00            | 0                      |                             |                |  |  |  |
|                          | Access & Parking                           | Party/Charter                                    | \$0.00                      | 0.05                   | 70.00                       | 0.0            |  |  |  |
|                          | Access & Faiking                           | Private/Rental                                   | \$1.56                      | 0.03                   | \$1.12                      | 0.19           |  |  |  |
|                          |  | Shore  | \$1.26                      | 0.41                   | \$5.00                      | 1.98           |  |  |  |
|                          | Bait                                       | Party/Charter                                    | \$0.06                      | 0.03                   | \$0.09                      | 0.03           |  |  |  |
|                          | Buit                                       | Private/Rental                                   | \$1.94                      | 0.13                   | \$1.72                      | 0.23           |  |  |  |
|                          |  | Shore  | \$2.42                      | 0.21                   | \$3.22                      | 0.79           |  |  |  |
|                          | Ice  | Party/Charter                                    | \$0.27                      | 0.05                   | \$0.36                      |                |  |  |  |
|                          |  | Private/Rental                                   | \$0.42                      | 0.04                   | \$0.50                      | 0.12           |  |  |  |
|                          |  | Shore  | \$0.22                      | 0.05                   | \$0.67                      | 0.20           |  |  |  |
|                          | Tackle Used on Trip                        | Party/Charter                                    | \$1.99                      | 0.43                   | \$2.91                      | 0.56           |  |  |  |
|                          | ·  | Private/Rental                                   | \$2.19                      | 0.4                    | \$1.87                      | 0.58           |  |  |  |
|                          |  | Shore  | \$2.80                      | 0.45                   | \$6.77                      | 1.9            |  |  |  |
|                          | Tournament Fees                            | Party/Charter                                    | \$0.57                      | 0.05                   | \$0.27                      | 0.0            |  |  |  |
|                          |  | Private/Rental                                   | \$0.11                      | 0.08                   | \$0.00                      | (              |  |  |  |
|                          |  | Shore  | \$0.00                      | 0                      |                             | (              |  |  |  |
|                          | Gifts and Souvenirs                        | Party/Charter                                    | \$0.84                      | 0.3                    | \$10.33                     | 2.9            |  |  |  |
|                          |  | Private/Rental                                   | \$0.00                      | 0                      | \$0.13                      | 0.0            |  |  |  |
|                          |  | Shore  | \$0.18                      | 0.08                   |                             | 1.42           |  |  |  |
|                          | Trip Total                                 | Party/Charter                                    | \$98.48                     | 8.17                   | \$188.75                    |                |  |  |  |
|                          |  | Private/Rental                                   | \$28.54                     | 2.56                   | \$36.26                     |                |  |  |  |
| Carriement Cyman dityraa | Taakla                                     | Shore  | \$26.75                     | 3.6                    |                             | 61.8           |  |  |  |
| Equipment Expenditures   | Tackle<br>Rods & Reels                     | -  | \$44.79<br>\$77.78          | 6.48<br>13.95          | \$19.91<br>\$23.89          | 3.18<br>5.53   |  |  |  |
|                          | Other Gear                                 |  | \$25.97                     | 4.61                   | \$10.66                     | 3.3.           |  |  |  |
|                          | Camping Equipment                          | <b> </b>   | \$6.59                      | 2.91                   | \$1.09                      | 1.04           |  |  |  |
|                          | Binnoculars                                | 1  | \$0.71                      | 0.37                   | \$0.00                      | 7.0-           |  |  |  |
|                          | Clothing                                   |  | \$16.74                     | 3.99                   | \$7.69                      | 2.68           |  |  |  |
|                          | Taxidermy                                  | İ  | \$1.55                      | 0.96                   |                             |                |  |  |  |
|                          | Magazine Subscriptions                     |  | \$5.93                      | 1.27                   | \$6.02                      | 1.43           |  |  |  |
|                          | Club Dues                                  |  | \$2.95                      | 1                      | \$0.20                      |                |  |  |  |
|                          | License Fees                               |  | \$3.51                      | 1.6                    |                             | 1.17           |  |  |  |
|                          | New Boat Purchase                          |  | \$41.39                     | 21.08                  |                             |                |  |  |  |
|                          | Used Boat Purchase                         |  | \$1.09                      | 1.08                   |                             |                |  |  |  |
|                          | New Canoe Purchase                         |  | \$0.87                      | 0.88                   |                             |                |  |  |  |
|                          | Used Canoe Purchase                        | ļ  | \$0.02                      | 0.02                   |                             | (              |  |  |  |
|                          | New Accessory Purchase                     |  | \$16.63                     | 4.57                   |                             | 0.5            |  |  |  |
|                          | Used Accessory Purchase                    |  | \$0.00                      | 0                      |                             |                |  |  |  |
|                          | Boat Insurance                             | <b></b>  | \$15.32                     | 4.56                   |                             |                |  |  |  |
|                          | Boat Maintenance                           | <del> </del>                                     | \$18.15                     | 5.7                    | \$0.00                      |                |  |  |  |
|                          | Boat Registration                          | <del>                                     </del> | \$5.55                      | 1.47                   | \$0.00                      |                |  |  |  |
|                          | Boat Storage                               | -  | \$2.44                      | 1.09                   |                             | 23.13          |  |  |  |
|                          | Boat Purchase Fees                         | <del>                                     </del> | \$0.03<br>\$49.12           | 0.02                   | \$0.00<br>\$269.97          | 204.0          |  |  |  |
|                          | New Vehicle Purchase Used Vehicle Purchase | <del>                                     </del> | \$49.12<br>\$9.35           | 33.38<br>6.92          | \$269.97<br>\$0.00          | 261.8          |  |  |  |
|                          | Vehicle Insurance                          | <del>                                     </del> | \$9.35<br>\$34.26           | 10.89                  |                             | 1.0            |  |  |  |
|                          | Vehicle Maintenance                        | <del>                                     </del> | \$23.91                     | 12.29                  | \$1.40                      | 1.4            |  |  |  |
|                          | Vehicle Purchase Fees                      | <del>                                     </del> | \$0.90                      | 0.7                    |                             | 9.49           |  |  |  |
|                          | New Home Purchase                          | <del>                                     </del> | \$0.90                      | 0.7                    |                             | 9.4            |  |  |  |
|                          | Second Home Insurance                      | t  | \$2.71                      | 2.42                   |                             | 0.70           |  |  |  |
|                          | Second Home Maintenance                    | <b>—</b>   | \$3.96                      | 3.47                   | \$7.59                      | 6.4            |  |  |  |
|                          | Second Home Property Tax                   | <u> </u>   | \$0.45                      | 0.46                   |                             | 0.62           |  |  |  |
|                          | Second Home Purchase Fee                   | 1  | \$0.99                      | 1                      |                             |                |  |  |  |
|                          |  | <del>                                     </del> | \$0.00                      | 0                      |                             |                |  |  |  |
|                          | Real Estate Commissions                    |  |                             |                        |                             |                |  |  |  |

Table 44. Total Marine Recreational Fishing Expenditures in Massachusetts by Resident Status in 2006 (in thousands of dollars)

| thousands of doll                  |   |                                 | Ī                      |                      | Desides              |                      |                     |                      |
|------------------------------------|---|---------------------------------|------------------------|----------------------|----------------------|----------------------|---------------------|----------------------|
|                                    | MA  |                                 |                        | Resident             | Resider              | nt Status<br>N       | on-Resident         |                      |
|                                    |   |                                 | Total Expenditure      | Lower Bound          |                      | Total Expenditure    | Lower Bound         |                      |
| Expenditure Type Trip Expenditures | Expenditure Category Private Transportation         | Fishing Mode<br>Party/Charter   | \$1,556                | \$896                | \$2,215              | \$2,749              | \$1,366             | \$4,132              |
| Trip Experiultures                 | riivate Iransportation                              | Private/Rental                  | \$14,018               | \$11,786             | \$16,250             | \$4,324              | \$3,095             | \$5,553              |
|                                    |   | Shore                           | \$13,836               | \$11,106             | \$16,566             | \$10,791             | \$6,406             | \$15,176             |
|                                    | Public Transportation                               | Party/Charter<br>Private/Rental | \$4<br>\$91            | \$0<br>\$0           | \$9<br>\$258         | \$209<br>\$11        | \$66<br>\$0         | \$351<br>\$34        |
|                                    |   | Shore                           | \$211                  | \$30                 | \$392                | \$11<br>\$3,892      | \$266               |                      |
|                                    | Auto Rental   | Party/Charter                   | \$0                    | \$0                  | \$0                  | \$366                | \$73                | \$659                |
|                                    |   | Private/Rental                  | \$0                    | \$0                  | \$0                  | \$22                 | \$0                 | \$64                 |
|                                    | Food from Grocery Stores                            | Shore<br>Party/Charter          | \$0<br>\$1,108         | \$0<br>\$565         | \$0<br>\$1,651       | \$863<br>\$1,191     | \$0<br>\$535        | \$1,881<br>\$1,846   |
|                                    | 1 dod from Grocery Stores                           | Private/Rental                  | \$5,884                | \$4,191              | \$7,577              | \$2,632              | \$1,302             | \$3,963              |
|                                    |   | Shore                           | \$6,211                | \$4,474              | \$7,948              | \$10,917             | \$4,478             | \$17,356             |
|                                    | Food from Restaurants                               | Party/Charter                   | \$664                  | \$347                | \$982                | \$2,674              | \$1,177             | \$4,171              |
|                                    |   | Private/Rental<br>Shore         | \$2,257<br>\$5,120     | \$1,750<br>\$3,610   | \$2,764<br>\$6,630   | \$1,046<br>\$17,816  | \$507<br>\$6,225    | \$1,585<br>\$29,406  |
|                                    | Lodging   | Party/Charter                   | \$397                  | \$105                | \$689                | \$5,018              | \$2,155             | \$7,881              |
|                                    |   | Private/Rental                  | \$968                  | \$441                | \$1,494              | \$2,821              | \$1,124             | \$4,518              |
|                                    | Boat Fuel   | Shore<br>Private/Bental         | \$4,854<br>\$21,439    | \$2,427<br>\$17,611  | \$7,282<br>\$25,267  | \$54,650<br>\$2,538  | \$20,571<br>\$1,553 | \$88,728<br>\$3,522  |
|                                    | Boat & Equipment Rental                             | Private/Rental<br>Party/Charter | \$21,439               | \$17,611             | \$25,267             | \$38                 | \$1,555             | \$114                |
|                                    |   | Private/Rental                  | \$60                   | \$0                  | \$138                | \$36                 | \$0                 | \$107                |
|                                    | 01  | Shore                           | \$0                    | \$0                  | \$0                  | \$0                  | \$0                 |                      |
|                                    | Charter Fees Charter Crew Tips                      | Party/Charter<br>Party/Charter  | \$8,287<br>\$381       | \$4,786<br>\$196     | \$11,788<br>\$565    | \$7,483<br>\$233     | \$3,764<br>\$105    | \$11,202<br>\$360    |
|                                    | Catch Processing                                    | Party/Charter<br>Party/Charter  | \$5<br>\$5             | \$196                | \$12                 | \$233                | \$105               | \$4                  |
|                                    | • • • • • •   | Private/Rental                  | \$0                    | \$0                  | \$0                  | \$0                  | \$0                 | \$0                  |
|                                    |   | Shore                           | \$0                    | \$0                  | \$0                  | \$0                  | \$0                 | \$0                  |
|                                    | Access & Parking                                    | Party/Charter<br>Private/Rental | \$41<br>\$3,125        | \$20<br>\$2,566      | \$61<br>\$3,685      | \$36<br>\$486        | \$12<br>\$306       | \$60<br>\$666        |
|                                    |   | Shore                           | \$1,923                | \$659                | \$3,187              | \$2,605              | \$506               | \$4,704              |
|                                    | Bait  | Party/Charter                   | \$8                    | \$1                  | \$15                 | \$10                 | \$1                 | \$19                 |
|                                    |   | Private/Rental<br>Shore         | \$3,879<br>\$3,685     | \$3,182<br>\$2,860   | \$4,575<br>\$4,511   | \$748<br>\$1,678     | \$514<br>\$780      | \$983<br>\$2,577     |
|                                    | Ice   | Party/Charter                   | \$3,065                | \$2,860              | \$55                 | \$1,676              | \$16                | \$66                 |
|                                    |   | Private/Rental                  | \$832                  | \$639                | \$1,025              | \$218                | \$111               | \$326                |
|                                    |   | Shore                           | \$341                  | \$185                | \$497                | \$352                | \$74                | \$629                |
|                                    | Tackle Used on Trip                                 | Party/Charter<br>Private/Rental | \$262<br>\$4,390       | \$110<br>\$2,740     | \$414<br>\$6,040     | \$332<br>\$811       | \$134<br>\$296      | \$531<br>\$1,326     |
|                                    |   | Shore                           | \$4,270                | \$2,796              | \$5,744              | \$3,530              | \$1,428             | \$5,632              |
|                                    | Tournament Fees                                     | Party/Charter                   | \$75                   | \$41                 | \$109                | \$31                 | \$13                | \$49                 |
|                                    |   | Private/Rental                  | \$230                  | \$0                  | \$527                | \$0                  | \$0                 | \$0                  |
|                                    | Gifts and Souvenirs                                 | Shore<br>Party/Charter          | \$0<br>\$110           | \$0<br>\$21          | \$0<br>\$199         | \$0<br>\$1,182       | \$329               | \$0<br>\$2,034       |
|                                    |   | Private/Rental                  | \$10                   | \$0                  | \$23                 | \$57                 | \$0                 | \$115                |
|                                    |   | Shore                           | \$271                  | \$38                 | \$504                | \$2,019              | \$501               | \$3,537              |
| Equipment Expenditures             | Trip Total  | Party/Charter<br>Private/Rental | \$12,935<br>\$57,183   | \$7,105<br>\$44,906  | \$18,769<br>\$69,625 | \$21,594<br>\$15,751 | \$9,748<br>\$8,808  | \$33,478<br>\$22,762 |
|                                    |   | Shore                           | \$40,722               | \$28,184             | \$53,261             | \$109,111            | \$41,235            | \$177,142            |
|                                    | Mode Sub-Total                                      | All                             | \$110,841              | \$80,196             | \$141,654            | \$146,456            | \$59,791            | \$233,382            |
|                                    | Tackle  |                                 | \$34,663               | \$24,230             | \$45,096             | \$9,640              | \$6,262             | \$13,019             |
|                                    | Rods & Reels Other Gear                             |                                 | \$60,190<br>\$20,097   | \$38,191<br>\$12,821 | \$82,189<br>\$27,373 | \$11,569<br>\$5,162  | \$6,021<br>\$2,206  | \$17,117<br>\$8,117  |
|                                    | Camping Equipment                                   |                                 | \$5,097                | \$657                | \$9,537              | \$526                | \$0                 |                      |
|                                    | Binnoculars   |                                 | \$550                  | \$0                  | \$1,110              | \$0                  | \$0                 |                      |
|                                    | Clothing<br>Taxidermy                               |                                 | \$12,950<br>\$1,199    | \$6,761<br>\$0       | \$19,140<br>\$2,660  | \$3,722<br>\$287     | \$1,121<br>\$0      | \$6,324<br>\$714     |
|                                    | Magazine Subscriptions                              |                                 | \$4,586                | \$2,606              | \$6,566              | \$2,917              | \$1,486             | \$4,348              |
|                                    | Club Dues   |                                 | \$2,280                | \$744                | \$3,817              | \$99                 | \$34                | \$164                |
|                                    | License Fees New Boat Purchase                      |                                 | \$2,716<br>\$32,028    | \$284                | \$5,147              | \$1,489<br>\$3,891   | \$353               | \$2,625<br>\$9,977   |
|                                    | Used Boat Purchase                                  |                                 | \$32,026               | \$0                  | \$64,118<br>\$2,480  | \$3,691              | \$0                 |                      |
|                                    | New Canoe Purchase                                  |                                 | \$676                  | \$0                  | \$2,012              | \$0                  | \$0                 | \$0                  |
|                                    | Used Canoe Purchase                                 |                                 | \$13                   | \$0                  | \$39                 | \$0                  |                     |                      |
|                                    | New Accessory Purchase Used Accessory Purchase      |                                 | \$12,872<br>\$0        | \$5,828<br>\$0       | \$19,915<br>\$0      | \$274<br>\$0         | \$0<br>\$0          |                      |
|                                    | Boat Insurance                                      |                                 | \$11,857               | \$4,843              | \$18,870             | \$521                | \$0                 |                      |
|                                    | Boat Maintenance                                    |                                 | \$14,042               | \$5,295              | \$22,789             | \$0                  | \$0                 | \$0                  |
|                                    | Boat Registration                                   |                                 | \$4,293<br>\$1,000     | \$2,029              | \$6,556<br>\$3,553   | \$0<br>\$12.396      | \$0                 |                      |
|                                    | Boat Storage Boat Purchase Fees                     |                                 | \$1,889<br>\$26        | \$225<br>\$0         | \$3,552<br>\$63      | \$12,396<br>\$0      | \$C<br>\$C          |                      |
|                                    | New Vehicle Purchase                                |                                 | \$38,012               | \$0                  | \$88,717             | \$130,743            | \$0                 | \$379,306            |
|                                    | Used Vehicle Purchase                               |                                 | \$7,238                | \$0                  | \$17,750             | \$0                  | \$0                 |                      |
|                                    | Vehicle Insurance Vehicle Maintenance               |                                 | \$26,515<br>\$18,503   | \$9,804<br>\$0       | \$43,226<br>\$37,211 | \$677<br>\$1,003     | \$0<br>\$0          |                      |
|                                    | Vehicle Purchase Fees                               |                                 | \$18,503<br>\$699      | \$0                  | \$37,211<br>\$1,761  | \$1,003<br>\$4,585   | \$0                 |                      |
|                                    | New Home Purchase                                   |                                 | \$0                    | \$0                  | \$0                  | \$0                  | \$0                 | \$0                  |
|                                    | Second Home Insurance                               |                                 | \$2,100                | \$0                  |                      | \$475                | \$0                 |                      |
|                                    | Second Home Maintenance<br>Second Home Property Tax |                                 | \$3,063<br>\$350       | \$0<br>\$0           | \$8,327<br>\$1,043   | \$3,677<br>\$298     | \$0<br>\$0          |                      |
|                                    | Second Home Purchase Fee                            |                                 | \$350<br>\$764         | \$0<br>\$0           | \$2,275              | \$290                | \$0                 |                      |
|                                    | Real Estate Commissions                             |                                 | \$0                    | \$0                  | \$0                  | \$0                  | \$0                 | \$0                  |
| State Total Evenediture            | Total Annual  |                                 | \$320,111<br>\$771,250 | \$241,043            | \$399,179            | \$193,952            | \$0                 | \$444,939            |
| State Total Expenditures           |   | l .                             | \$771,359              | \$381,029            | \$1,219,154          | L                    | 1                   | l                    |

Table 45. Total Economic Impacts Generated in Massachusetts from Marine Recreational Fishing Expenditures by Resident Status in 2006 (in thousands of dollars except employment is total jobs)

|                       |                        |              |               | oneept employing |                |              |
|-----------------------|------------------------|--------------|---------------|------------------|----------------|--------------|
| MA                    |                        | Expenditures | Direct Impact | Indirect Impact  | Induced Impact | Total Impact |
| Impact Type           | <b>Resident Status</b> | \$430,951    | \$267,984     | \$93,545         | \$104,694      | \$466,223    |
| Output (\$1,000)      | Resident               |              |               |                  |                |              |
|                       | Non-Resident           | \$340,407    | \$196,438     | \$69,111         | \$70,764       | \$336,313    |
|                       | Total                  | \$771,359    | \$464,422     | \$162,656        | \$175,458      | \$802,536    |
| Value Added (\$1,000) | Resident Status        | \$430,951    | \$136,159     | \$54,974         | \$64,929       | \$256,062    |
|                       | Resident               |              |               |                  |                |              |
|                       | Non-Resident           | \$340,407    | \$96,985      | \$38,991         | \$44,450       | \$180,426    |
|                       | Total                  | \$771,359    | \$233,144     | \$93,965         | \$109,379      | \$436,488    |
| Income (\$1,000)      | Resident Status        | \$430,951    | \$96,181      | \$34,943         | \$36,459       | \$167,583    |
|                       | Resident               |              |               |                  |                |              |
|                       | Non-Resident           | \$340,407    | \$61,308      | \$25,519         | \$25,491       | \$112,318    |
|                       | Total                  | \$771,359    | \$157,489     | \$60,463         | \$61,949       | \$279,901    |
| Employment (Jobs)     | Resident Status        | \$430,951    | 2,013         | 571              | 815            | 3,399        |
|                       | Resident               |              |               |                  |                |              |
|                       | Non-Resident           | \$340,407    | 1,674         | 449              | 559            | 2,682        |
|                       | Total                  | \$771,359    | 3,687         | 1,020            | 1,374          | 6,081        |

Table 46. Total Sales/Output Generated in Massachusetts from Marine Recreational Fishing in 2006 (in thousands of dollars)

|                 | MA                       | Expenditures   | Direct Impact | Indirect Impact | Induced Impact | Total Impact |
|-----------------|--------------------------|----------------|---------------|-----------------|----------------|--------------|
| Impact Type     | Impact Category          | \$47,274       | \$28,680      |                 |                |              |
| Trip Impacts    | Private Transportation   | Ī              | . ,           | . ,             | , ,            | . ,          |
|                 | Public Transportation    | \$4,418        | \$4,418       | \$1,243         | \$2,019        | \$7,681      |
|                 | Auto Rental              | \$1,250        | \$1,250       | \$529           | \$391          | \$2,170      |
|                 | Food from Grocery Stores | \$27,943       | \$12,041      | \$4,041         | \$4,546        |              |
|                 | Food from Restaurants    | \$29,577       | \$29,577      | \$10,628        | \$11,203       | \$51,408     |
|                 | Lodging                  | \$68,708       | \$68,708      | \$24,537        | \$25,735       | \$118,980    |
|                 | Boat Fuel                | \$23,977       | \$14,546      | \$4,193         | \$5,398        | \$24,137     |
|                 | Boat & Equipment Rental  | \$137          | \$137         | \$46            | \$51           | \$234        |
|                 | Charter Fees             | \$15,770       | \$15,770      | \$5,359         | \$5,828        | \$26,957     |
|                 | Charter Crew Tips        | \$613          | \$613         | \$208           | \$227          | \$1,049      |
|                 | Catch Processing         | \$6            | \$6           | \$2             | \$2            | \$11         |
|                 | Access & Parking         | \$8,216        | \$8,216       | \$3,102         | \$2,941        | \$14,259     |
|                 | Bait                     | \$10,009       | \$8,402       | \$2,954         | \$4,715        | \$16,070     |
|                 | Ice                      | \$1,820        | \$763         | \$251           | \$298          | \$1,313      |
|                 | Tackle Used on Trip      | \$13,595       | \$7,573       | \$2,475         | \$3,286        |              |
|                 | Tournament Fees          | \$336          | \$336         | \$114           | \$124          | \$574        |
|                 | Gifts and Souvenirs      | \$3,648        | \$1,421       | \$312           | \$712          | \$2,446      |
|                 | Trip Total               | \$257,296      | \$202,458     | \$68,263        | \$78,120       | \$348,841    |
| Durable Impacts | Tackle                   | \$44,303       | \$24,679      | \$9,459         | \$9,499        | \$43,637     |
|                 | Rods & Reels             | \$71,759       | \$39,973      | \$15,321        | \$15,385       | \$70,680     |
|                 | Other Gear               | \$25,259       | \$14,070      | \$5,393         | \$5,416        | \$24,879     |
|                 | Camping Equipment        | \$5,623        | \$2,724       | \$818           | \$1,097        | \$4,639      |
|                 | Binnoculars              | \$550          | \$458         | \$170           | \$168          | \$796        |
|                 | Clothing                 | \$16,673       | \$10,066      | \$3,364         | \$3,791        | \$17,222     |
|                 | Taxidermy                | \$1,487        | \$1,487       | \$837           | \$575          | \$2,899      |
|                 | Magazine Subscriptions   | \$7,503        | \$3,252       | \$1,076         | \$1,172        | \$5,499      |
|                 | Club Dues                | \$2,379        | \$2,379       | \$809           | \$879          | \$4,067      |
|                 | License Fees             | \$4,205        | \$2,716       | \$0             | \$4,539        | \$7,255      |
|                 | New Boat Purchase        | \$35,919       | \$9,767       | \$3,206         | \$4,226        | \$17,198     |
|                 | Used Boat Purchase       | \$841          | \$841         | \$248           | \$391          | \$1,481      |
|                 | New Canoe Purchase       | \$676          | \$184         | \$60            | \$80           |              |
|                 | Used Canoe Purchase      | \$13           | \$13          | \$4             | \$6            |              |
|                 | New Accessory Purchase   | \$13,146       | \$9,142       | \$4,650         | \$3,758        |              |
|                 | Used Accessory Purchase  | \$0            | \$0           | \$0             | \$0            |              |
|                 | Boat Insurance           | \$12,377       | \$12,377      | \$5,331         | \$4,765        |              |
|                 | Boat Maintenance         | \$14,042       | \$3,818       | \$1,615         | \$1,025        | \$6,458      |
|                 | Boat Registration        | \$4,293        | \$4,293       | \$0             | \$3,113        | \$7,406      |
|                 | Boat Storage             | \$14,284       | \$14,284      | \$7,840         | \$4,359        | \$26,484     |
|                 | Boat Purchase Fees       | \$26           | \$26          | \$8             | \$12           | \$45         |
|                 | New Vehicle Purchase     | \$168,755      | \$35,465      | \$10,421        | \$5,449        | \$51,335     |
|                 | Used Vehicle Purchase    | \$7,238        | \$7,238       | \$2,135         | \$3,363        | \$12,737     |
|                 | Vehicle Insurance        | \$27,192       | \$27,192      | \$11,711        | \$10,468       | \$49,371     |
|                 | Vehicle Maintenance      | \$19,506       | \$19,506      | \$4,992         | \$7,691        | \$32,189     |
|                 | Vehicle Purchase Fees    | \$5,285        | \$5,285       | \$1,534         | \$2,384        | \$9,203      |
|                 | New Home Purchase        | \$0<br>\$0.574 | \$0           | \$0<br>\$1.100  | \$0            | \$0          |
|                 | Second Home Insurance    | \$2,574        | \$2,574       | \$1,109         | \$991          | \$4,674      |
|                 | Second Home Maintenance  | \$6,740        | \$6,740       | \$2,149         | \$2,694        | \$11,583     |
|                 | Second Home Property Tax | \$649          | \$649         | \$61            | \$19           | \$728        |
|                 | Second Home Purchase Fee | \$764          | \$764         | \$72            | \$22           | \$858        |
|                 | Real Estate Commissions  | \$0            | \$0           | \$0             | \$0            |              |
| <b>-</b>        | Total Annual             | \$514,062      | \$261,964     | \$94,393        | \$97,339       |              |
| Total           |                          | \$771,359      | \$464,422     | \$162,656       | \$175,458      | \$802,536    |

Table 47. Total Value-Added Generated in Massachusetts from Marine Recreational Fishing in 2006 (in thousands of dollars)

| lilousalius of doi | MA                       | Expenditures | Direct Impact | Indirect Impact | Induced Impact | Total Impact |
|--------------------|--------------------------|--------------|---------------|-----------------|----------------|--------------|
| Impact Type        | Impact Category          | \$47,274     | \$19,119      |                 | \$6,601        |              |
| Trip Impacts       | Private Transportation   |              |               |                 |                |              |
|                    | Public Transportation    | \$4,418      | \$2,688       | \$740           | \$1,252        | \$4,680      |
|                    | Auto Rental              | \$1,250      | \$534         | \$311           | \$242          | \$1,088      |
|                    | Food from Grocery Stores | \$27,943     | \$6,659       | \$2,349         | \$2,820        |              |
|                    | Food from Restaurants    | \$29,577     | \$15,232      | \$5,558         | \$6,948        | \$27,738     |
|                    | Lodging                  | \$68,708     | \$41,564      | \$14,145        | \$15,960       | \$71,668     |
|                    | Boat Fuel                | \$23,977     | \$9,697       | \$2,509         | \$3,347        | \$15,553     |
|                    | Boat & Equipment Rental  | \$137        | \$82          | \$27            | \$31           | \$140        |
|                    | Charter Fees             | \$15,770     | \$9,413       | \$3,124         | \$3,614        | \$16,152     |
|                    | Charter Crew Tips        | \$613        | \$366         | \$122           | \$141          | \$628        |
|                    | Catch Processing         | \$6          | \$4           | \$1             | \$1            | \$7          |
|                    | Access & Parking         | \$8,216      | \$4,402       | \$1,828         | \$1,824        | \$8,053      |
|                    | Bait                     | \$10,009     | \$4,626       | \$1,665         | \$2,924        | \$9,215      |
|                    | Ice                      | \$1,820      | \$454         | \$149           | \$185          | \$788        |
|                    | Tackle Used on Trip      | \$13,595     | \$4,721       | \$1,490         | \$2,038        |              |
|                    | Tournament Fees          | \$336        | \$201         | \$67            | \$77           | \$344        |
|                    | Gifts and Souvenirs      | \$3,648      | \$1,067       | \$190           | \$442          | \$1,698      |
|                    | Trip Total               | \$257,296    | \$120,827     | \$39,222        | \$48,447       | \$208,496    |
| Durable Impacts    | Tackle                   | \$44,303     | \$10,062      | \$5,147         | \$5,891        | \$21,100     |
| ·                  | Rods & Reels             | \$71,759     | \$16,298      | \$8,336         | \$9,541        | \$34,176     |
|                    | Other Gear               | \$25,259     | \$5,737       | \$2,934         | \$3,359        | \$12,030     |
|                    | Camping Equipment        | \$5,623      | \$1,217       | \$444           | \$680          | \$2,342      |
|                    | Binnoculars              | \$550        | \$253         | \$93            | \$104          | \$450        |
|                    | Clothing                 | \$16,673     | \$4,227       | \$1,919         | \$2,351        | \$8,498      |
|                    | Taxidermy                | \$1,487      | \$477         | \$512           | \$357          | \$1,346      |
|                    | Magazine Subscriptions   | \$7,503      | \$1,591       | \$608           | \$727          | \$2,926      |
|                    | Club Dues                | \$2,379      | \$1,420       | \$471           | \$545          | \$2,437      |
|                    | License Fees             | \$4,205      | \$4,205       | \$0             | \$3,381        | \$7,585      |
|                    | New Boat Purchase        | \$35,919     | \$6,078       | \$1,935         | \$2,621        | \$10,634     |
|                    | Used Boat Purchase       | \$841        | \$560         | \$151           | \$242          | \$953        |
|                    | New Canoe Purchase       | \$676        | \$114         | \$36            | \$49           | \$200        |
|                    | Used Canoe Purchase      | \$13         | \$9           | \$2             | \$4            | \$15         |
|                    | New Accessory Purchase   | \$13,146     | \$4,327       | \$2,249         | \$2,330        | \$8,906      |
|                    | Used Accessory Purchase  | \$0          | \$0           | \$0             | \$0            |              |
|                    | Boat Insurance           | \$12,377     | \$5,675       | \$3,846         | \$2,955        |              |
|                    | Boat Maintenance         | \$14,042     | \$1,108       | \$703           | \$636          |              |
|                    | Boat Registration        | \$4,293      | \$4,293       | \$0             | \$1,931        | \$6,223      |
|                    | Boat Storage             | \$14,284     | \$3,674       | \$4,760         | \$2,704        | \$11,137     |
|                    | Boat Purchase Fees       | \$26         | \$17          | \$5             | \$7            | \$29         |
|                    | New Vehicle Purchase     | \$168,755    | \$4,889       | \$5,039         | \$3,379        | \$13,307     |
|                    | Used Vehicle Purchase    | \$7,238      | \$4,817       | \$1,298         | \$2,086        | . ,          |
|                    | Vehicle Insurance        | \$27,192     | \$12,467      | \$8,449         | \$6,492        | \$27,408     |
|                    | Vehicle Maintenance      | \$19,506     | \$10,182      | \$2,803         | \$4,770        |              |
|                    | Vehicle Purchase Fees    | \$5,285      | \$3,532       | \$948           | \$1,479        | \$5,959      |
|                    | New Home Purchase        | \$0          | \$0           | \$0             | \$0            |              |
|                    | Second Home Insurance    | \$2,574      | \$1,180       | \$800           | \$615          | \$2,595      |
|                    | Second Home Maintenance  | \$6,740      | \$2,645       | \$1,177         | \$1,671        | \$5,493      |
|                    | Second Home Property Tax | \$649        | \$579         | \$35            | \$12           | \$626        |
|                    | Second Home Purchase Fee | \$764        | \$682         | \$42            | \$14           |              |
|                    | Real Estate Commissions  | \$0          | \$0           | \$0             | \$0            |              |
|                    | Total Annual             | \$514,062    | \$112,317     | \$54,742        | \$60,932       |              |
| Total              |                          | \$771,359    | \$233,144     | \$93,965        | \$109,379      | \$436,488    |

Table 48. Total Income Generated in Massachusetts from Marine Recreational Fishing in 2006 (in thousands of dollars)

|                 | MA                       | Expenditures | Direct Impact | Indirect Impact | Induced Impact | Total Impact |
|-----------------|--------------------------|--------------|---------------|-----------------|----------------|--------------|
| Impact Type     | Impact Category          | \$47,274     | \$10,003      | \$3,282         | \$3,707        | \$16,991     |
| Trip Impacts    | Private Transportation   | İ            |               |                 |                |              |
|                 | Public Transportation    | \$4,418      | \$2,002       | \$527           | \$703          | \$3,232      |
|                 | Auto Rental              | \$1,250      | \$283         | \$207           | \$136          | \$626        |
|                 | Food from Grocery Stores | \$27,943     | \$4,182       | \$1,519         | \$1,583        | \$7,284      |
|                 | Food from Restaurants    | \$29,577     | \$10,733      | \$3,358         | \$3,902        | \$17,993     |
|                 | Lodging                  | \$68,708     | \$23,406      | \$8,881         | \$8,962        | \$41,249     |
|                 | Boat Fuel                | \$23,977     | \$5,073       | \$1,665         | \$1,880        | \$8,618      |
|                 | Boat & Equipment Rental  | \$137        | \$46          | \$18            | \$18           | \$81         |
|                 | Charter Fees             | \$15,770     | \$5,292       | \$2,027         | \$2,030        | \$9,349      |
|                 | Charter Crew Tips        | \$613        | \$206         | \$79            | \$79           | \$364        |
|                 | Catch Processing         | \$6          | \$2           | \$1             | \$1            | \$4          |
|                 | Access & Parking         | \$8,216      | \$2,460       | \$1,232         | \$1,024        | \$4,716      |
|                 | Bait                     | \$10,009     | \$4,751       | \$1,153         | \$1,642        | \$7,545      |
|                 | Ice                      | \$1,820      | \$278         | \$95            | \$104          | \$478        |
|                 | Tackle Used on Trip      | \$13,595     | \$3,172       | \$960           | \$1,144        | \$5,276      |
|                 | Tournament Fees          | \$336        | \$113         | \$43            | \$43           | \$199        |
|                 | Gifts and Souvenirs      | \$3,648      | \$769         | \$121           | \$248          | \$1,137      |
|                 | Trip Total               | \$257,296    | \$72,770      | \$25,167        | \$27,205       | \$125,142    |
| Durable Impacts | Tackle                   | \$44,303     | \$8,480       | \$3,382         | \$3,308        | \$15,170     |
|                 | Rods & Reels             | \$71,759     | \$13,736      | \$5,477         | \$5,358        | \$24,571     |
|                 | Other Gear               | \$25,259     | \$4,835       | \$1,928         | \$1,886        | \$8,649      |
|                 | Camping Equipment        | \$5,623      | \$1,061       | \$289           | \$382          | \$1,733      |
|                 | Binnoculars              | \$550        | \$147         | \$63            | \$58           | \$268        |
|                 | Clothing                 | \$16,673     | \$3,537       | \$1,208         | \$1,320        | \$6,066      |
|                 | Taxidermy                | \$1,487      | \$411         | \$302           | \$200          | \$914        |
|                 | Magazine Subscriptions   | \$7,503      | \$1,078       | \$396           | \$408          | \$1,882      |
|                 | Club Dues                | \$2,379      | \$799         | \$306           | \$306          | \$1,411      |
|                 | License Fees             | \$4,205      | \$3,856       | \$0             | \$2,428        | \$6,284      |
|                 | New Boat Purchase        | \$35,919     | \$4,067       | \$1,234         | \$1,472        | \$6,773      |
|                 | Used Boat Purchase       | \$841        | \$395         | \$96            | \$136          | \$627        |
|                 | New Canoe Purchase       | \$676        | \$77          | \$23            | \$28           | \$127        |
|                 | Used Canoe Purchase      | \$13         | \$6           | \$1             | \$2            | \$10         |
|                 | New Accessory Purchase   | \$13,146     | \$3,189       | \$1,534         | \$1,309        | \$6,032      |
|                 | Used Accessory Purchase  | \$0          | \$0           | \$0             | \$0            | \$0          |
|                 | Boat Insurance           | \$12,377     | \$3,788       | \$2,206         | \$1,659        | \$7,654      |
|                 | Boat Maintenance         | \$14,042     | \$833         | \$457           | \$357          | \$1,648      |
|                 | Boat Registration        | \$4,293      | \$3,936       | \$0             | \$1,084        | \$5,021      |
|                 | Boat Storage             | \$14,284     | \$1,918       | \$3,534         | \$1,518        | \$6,970      |
|                 | Boat Purchase Fees       | \$26         | \$11          | \$3             | \$4            | \$19         |
|                 | New Vehicle Purchase     | \$168,755    | \$3,399       | \$3,449         | \$1,898        | \$8,746      |
|                 | Used Vehicle Purchase    | \$7,238      | \$3,397       | \$824           | \$1,171        | \$5,393      |
|                 | Vehicle Insurance        | \$27,192     | \$8,323       | \$4,846         | \$3,645        | \$16,814     |
|                 | Vehicle Maintenance      | \$19,506     | \$7,790       | \$1,759         | \$2,678        | \$12,227     |
|                 | Vehicle Purchase Fees    | \$5,285      | \$2,313       | \$683           | \$830          | \$3,826      |
|                 | New Home Purchase        | \$0          | \$0           | \$0             | \$0            | \$0          |
|                 | Second Home Insurance    | \$2,574      | \$788         | \$459           | \$345          | \$1,592      |
|                 | Second Home Maintenance  | \$6,740      | \$2,549       | \$783           | \$938          | \$4,271      |
|                 | Second Home Property Tax | \$649        | \$0           | \$24            | \$7            | \$30         |
|                 | Second Home Purchase Fee | \$764        | \$0           | \$28            | \$8            | \$36         |
|                 | Real Estate Commissions  | \$0          | \$0           | \$0             | \$0            | \$(          |
|                 | Total Annual             | \$514,062    | \$84,719      | \$35,296        | \$34,744       | \$154,759    |
| Total           |                          | \$771,359    | \$157,489     | \$60,463        | \$61,949       | \$279,901    |

Table 49. Total Employment Generated in Massachusetts from Marine Recreational Fishing in 2006 (employment is total jobs, expenditures are in thousands of dollars)

| Impact Type  | Total Impact | Induced Impact                        | Indirect Impact |     |                | MA                      | <u> </u>        |
|--|--------------|---------------------------------------|-----------------|-----|----------------|-------------------------|-----------------|
| Private Transportation   Public Transportation   Public Transportation   S4.418   60   9   16  | 314          |                                       |                 |     |                | Impact Category         | Impact Type     |
| Public Transportation  | 311          |                                       | O.              | ',' | ¥ · · · ,= · · |                         |                 |
| Auto Rental   \$1,250   7  | 84           | 16                                    | 9               | 60  | \$4,418        |                         |                 |
| Food from Grocery Stores   \$27,943   120   26   35  | 14           |                                       |                 |     |                | ·                       |                 |
| Food from Restaurants  | 182          | 35                                    | 26              |     |                |                         |                 |
| Lodging   \$68,708   670   161   200   | 679          |                                       | 67              |     |                |                         |                 |
| Boat Fuel   \$23,977   88   29   42  | 1,032        | 200                                   | 161             | 670 |                |                         |                 |
| Boat & Equipment Rental   \$137  | 159          |                                       |                 |     |                |                         |                 |
| Charter Fees   | 3            |                                       |                 | 2   |                |                         |                 |
| Charter Crew Tips  | 294          |                                       |                 | 208 |                |                         |                 |
| Catch Processing   | 11           |                                       |                 |     |                |                         |                 |
| Access & Parking   \$8,216   92   23   23     Bait   \$10,009   149   20   37     Ice   \$1,820   8   2   2   2     Tackle Used on Trip   \$13,595   105   17   26     Tournament Fees   \$336   4   1   1     Gifts and Souvenirs   \$3,648   36   2   6     Trip Total   \$257,296   2,257   461   608     Trip Total   \$257,296   2,257   461   608     Tackle   \$44,303   97   52   74     Rods & Reels   \$71,759   157   85   120     Other Gear   \$25,259   55   30   42     Camping Equipment   \$5,623   15   5   9     Binnoculars   \$550   2   1   1     Clothing   \$16,673   71   19   30     Taxidermy   \$1,487   22   21   4     Magazine Subscriptions   \$7,503   12   6   9     Club Dues   \$2,379   31   6   7     License Fees   \$4,205   56   0   44     New Boat Purchase   \$35,919   191   21   33     Used Boat Purchase   \$41   7   2   3     New Canoe Purchase   \$41   7   2   3     New Canoe Purchase   \$13,146   94   23   29     Used Accessory Purchase   \$13,146   94   23   29     Used Accessory Purchase   \$13,146   94   23   29     Used Accessory Purchase   \$10,042   17   7   8     Boat Rejistration   \$4,293   58   0   2   4     Boat Storage   \$14,204   17   7   8     Boat Rejistration   \$4,293   58   0   2   4     Boat Storage   \$14,284   28   57   34     Boat Purchase   \$7,238   63   14   26     Vehicle Purchase   \$7,238   63   14   26     Vehicle Purchase   \$7,238   63   14   26     Vehicle Maintenance   \$19,506   207   34   60     Vehicle Maintenance   \$19,506   207   34   60     Vehicle Maintenance   \$19,506   207   34   60     Vehicle Maintenance   \$19,506   207   34   60     Vehicle Maintenance   \$19,506   207   34   60     Vehicle Maintenance   \$2,574   9   6   8   | C            |                                       |                 | 0   |                |                         |                 |
| Bait   | 138          |                                       |                 |     |                |                         |                 |
| Tackle Used on Trip  | 205          |                                       |                 |     |                |                         |                 |
| Tackle Used on Trip  | 12           |                                       |                 |     |                |                         |                 |
| Tournament Fees  | 147          |                                       |                 | 105 |                |                         |                 |
| Gifts and Souvenirs   \$3,648   36   2   6     Trip Total   \$257,296   2,257   461   608     Tackle   \$44,303   97   552   74     Rods & Reels   \$71,759   157   85   120     Other Gear   \$25,259   55   30   42     Camping Equipment   \$5,623   15   5   9     Binnoculars   \$550   2   1   1   1     Clothing   \$16,673   71   19   30     Taxidermy   \$1,487   22   21   4     Magazine Subscriptions   \$7,503   12   6   9     Club Dues   \$23,379   31   6   7     License Fees   \$4,205   56   0   44     New Boat Purchase   \$35,919   191   21   33     Used Boat Purchase   \$841   7   2   3     New Canoe Purchase   \$841   7   2   3     Used Canoe Purchase   \$13   0   0   0   0     New Accessory Purchase   \$13,146   94   23   29     Used Accessory Purchase   \$13,146   94   23   29     Used Accessory Purchase   \$13,146   94   23   29     Used Accessory Purchase   \$13,146   94   23   29     Used Accessory Purchase   \$13,146   94   23   29     Used Accessory Purchase   \$13,146   94   23   29     Used Accessory Purchase   \$13,146   94   23   29     Used Accessory Purchase   \$13,146   94   23   29     Used Accessory Purchase   \$13,146   94   23   29     Used Accessory Purchase   \$13,146   94   23   29     Used Accessory Purchase   \$13,146   94   23   29     Used Accessory Purchase   \$13,146   94   23   29     Used Accessory Purchase   \$13,146   94   23   29     Used Accessory Purchase   \$13,146   94   23   29     Used Accessory Purchase   \$13,146   94   23   28   37     Boat Insurance   \$12,377   43   28   37     Boat Purchase   \$14,042   17   7   8     Boat Purchase   \$168,755   30   54   42     Used Vehicle Purchase   \$168,755   30   54   42     Used Vehicle Purchase   \$168,755   30   54   42     Used Vehicle Purchase   \$19,506   207   34   60     Vehicle Maintenance   \$19,506   207   34   60     Vehicle Maintenance   \$19,506   207   34   60     Vehicle Purchase   \$60   0   0   0     New Home Purchase   \$60   0   0   0     Second Home Insurance   \$2,574   9   6   8 | 147          |                                       |                 |     |                |                         |                 |
| Trip Total   \$257,296   2,257   461   608   | 44           | · · · · · · · · · · · · · · · · · · · |                 |     |                |                         |                 |
| Tackle   | 3,325        |                                       |                 |     |                |                         |                 |
| Rods & Reels   \$71,759   157   85   120     Other Gear   \$25,259   55   30   42     Camping Equipment   \$5,623   15   5   9     Binnoculars   \$550   2   1   1     Clothing   \$16,673   71   19   30     Taxidermy   \$1,487   22   21   4     Magazine Subscriptions   \$7,503   12   6   9     Club Dues   \$2,379   31   6   7     License Fees   \$4,205   56   0   44     New Boat Purchase   \$35,919   191   21   33     Used Boat Purchase   \$841   7   2   3     New Canoe Purchase   \$676   4   0   1     Used Canoe Purchase   \$13,146   94   23   29     Used Accessory Purchase   \$13,146   94   23   29     Used Accessory Purchase   \$14,042   17   7   8     Boat Maintenance   \$14,042   17   7   8     Boat Registration   \$4,293   58   0   24     Boat Storage   \$14,284   28   57   34     Boat Purchase   \$168,755   30   54   42     Used Vehicle Purchase   \$7,238   63   14   26     Vehicle Maintenance   \$19,506   207   34   60     Vehicle Maintenance   \$5,2574   9   6   8   | 223          |                                       |                 |     |                |                         | Durable Impacts |
| Other Gear         \$25,259         55         30         42           Camping Equipment         \$5,623         15         5         9           Binnoculars         \$550         2         1         1           Clothing         \$16,673         71         19         30           Taxidermy         \$1,487         22         21         4           Magazine Subscriptions         \$7,503         12         6         9           Club Dues         \$2,379         31         6         7           License Fees         \$4,205         56         0         44           New Boat Purchase         \$35,919         191         21         33           Used Boat Purchase         \$841         7         2         3           New Canoe Purchase         \$676         4         0         1           Used Canoe Purchase         \$13         0         0         0           New Accessory Purchase         \$13,146         94         23         29           Used Accessory Purchase         \$0         0         0         0           Boat Insurance         \$12,377         43         28         37           Boat Regi   | 361          |                                       |                 |     |                |                         | Durable impacts |
| Camping Equipment         \$5,623         15         5         9           Binnoculars         \$550         2         1         1         1           Clothing         \$16,673         71         19         30           Taxidermy         \$1,487         22         21         4           Magazine Subscriptions         \$7,503         12         6         9           Club Dues         \$2,379         31         6         7           License Fees         \$4,205         56         0         44           New Boat Purchase         \$35,919         191         21         33           Used Boat Purchase         \$841         7         2         3           New Canoe Purchase         \$676         4         0         1           Used Canoe Purchase         \$13         0         0         0           New Accessory Purchase         \$13,146         94         23         29           Used Accessory Purchase         \$0         0         0         0           Boat Insurance         \$12,377         43         28         37           Boat Registration         \$4,293         58         0         24 <t< th=""><th>127</th><th></th><th></th><th></th><th></th><th></th><th></th></t<>  | 127          |                                       |                 |     |                |                         |                 |
| Binnoculars         \$550         2         1         1           Clothing         \$16,673         71         19         30           Taxidermy         \$1,487         22         21         4           Magazine Subscriptions         \$7,503         12         6         9           Club Dues         \$2,379         31         6         7           License Fees         \$4,205         56         0         44           New Boat Purchase         \$35,919         191         21         33           Used Boat Purchase         \$841         7         2         3           New Canoe Purchase         \$676         4         0         1           Used Canoe Purchase         \$13         0         0         0           New Accessory Purchase         \$13,146         94         23         29           Used Accessory Purchase         \$0         0         0         0           Boat Insurance         \$12,377         43         28         37           Boat Maintenance         \$14,042         17         7         8           Boat Storage         \$14,042         17         7         8           Boat Purc   | 28           |                                       |                 |     |                |                         |                 |
| Clothing   |              |                                       |                 | _   |                |                         |                 |
| Taxidermy  | 120          |                                       |                 |     |                |                         |                 |
| Magazine Subscriptions   \$7,503   12   6   9     Club Dues   \$2,379   31   6   7     License Fees   \$4,205   56   0   44     New Boat Purchase   \$35,919   191   21   33     Used Boat Purchase   \$841   7   2   3     New Canoe Purchase   \$676   4   0   1     Used Canoe Purchase   \$13   0   0   0     New Accessory Purchase   \$13,146   94   23   29     Used Accessory Purchase   \$0   0   0   0     Boat Insurance   \$12,377   43   28   37     Boat Maintenance   \$14,042   17   7   8     Boat Registration   \$4,293   58   0   24     Boat Storage   \$14,284   28   57   34     Boat Purchase   \$168,755   30   54   42     Used Vehicle Purchase   \$7,238   63   14   26     Vehicle Insurance   \$27,192   95   61   81     Vehicle Maintenance   \$19,506   207   34   60     Vehicle Purchase Fees   \$5,285   23   12   19     New Home Purchase   \$0   0   0     Second Home Insurance   \$2,574   9   6   8  | 47           |                                       |                 |     |                |                         |                 |
| Club Dues         \$2,379         31         6         7           License Fees         \$4,205         56         0         44           New Boat Purchase         \$35,919         191         21         33           Used Boat Purchase         \$841         7         2         3           New Canoe Purchase         \$676         4         0         1           Used Canoe Purchase         \$13         0         0         0           New Accessory Purchase         \$13,146         94         23         29           Used Accessory Purchase         \$0         0         0         0           Boat Insurance         \$12,377         43         28         37           Boat Maintenance         \$14,042         17         7         8           Boat Registration         \$4,293         58         0         24           Boat Storage         \$14,042         17         7         8           Boat Purchase Fees         \$26         0         0         0           New Vehicle Purchase         \$168,755         30         54         42           Used Vehicle Purchase         \$7,238         63         14         26   | 27           |                                       |                 |     |                |                         |                 |
| License Fees         \$4,205         56         0         44           New Boat Purchase         \$35,919         191         21         33           Used Boat Purchase         \$841         7         2         3           New Canoe Purchase         \$676         4         0         1           Used Canoe Purchase         \$13         0         0         0           New Accessory Purchase         \$13,146         94         23         29           Used Accessory Purchase         \$0         2         4         2         0         0 <th>44</th> <th></th> <th></th> <th></th> <th></th> <th></th> <th></th>  | 44           |                                       |                 |     |                |                         |                 |
| New Boat Purchase         \$35,919         191         21         33           Used Boat Purchase         \$841         7         2         3           New Canoe Purchase         \$676         4         0         1           Used Canoe Purchase         \$13         0         0         0           New Accessory Purchase         \$13,146         94         23         29           Used Accessory Purchase         \$0         0         0         0           Boat Insurance         \$12,377         43         28         37           Boat Maintenance         \$14,042         17         7         8           Boat Registration         \$4,293         58         0         24           Boat Storage         \$14,284         28         57         34           Boat Purchase Fees         \$26         0         0         0           New Vehicle Purchase         \$168,755         30         54         42           Used Vehicle Purchase         \$7,238         63         14         26           Vehicle Insurance         \$27,192         95         61         81           Vehicle Purchase Fees         \$5,285         23         12         <   | 100          |                                       |                 |     |                |                         |                 |
| Used Boat Purchase         \$841         7         2         3           New Canoe Purchase         \$676         4         0         1           Used Canoe Purchase         \$13         0         0         0           New Accessory Purchase         \$13,146         94         23         29           Used Accessory Purchase         \$0         0         0         0           Boat Insurance         \$12,377         43         28         37           Boat Maintenance         \$14,042         17         7         8           Boat Registration         \$4,293         58         0         24           Boat Storage         \$14,284         28         57         34           Boat Purchase Fees         \$26         0         0         0           New Vehicle Purchase         \$168,755         30         54         42           Used Vehicle Purchase         \$7,238         63         14         26           Vehicle Insurance         \$27,192         95         61         81           Vehicle Maintenance         \$19,506         207         34         60           Vehicle Purchase         \$5,285         23         12  | 246          |                                       |                 |     |                |                         |                 |
| New Canoe Purchase         \$676         4         0         1           Used Canoe Purchase         \$13         0         0         0           New Accessory Purchase         \$13,146         94         23         29           Used Accessory Purchase         \$0         0         0         0           Boat Insurance         \$12,377         43         28         37           Boat Maintenance         \$14,042         17         7         8           Boat Registration         \$4,293         58         0         24           Boat Purchase Fees         \$14,284         28         57         34           Boat Purchase Fees         \$26         0         0         0           New Vehicle Purchase         \$168,755         30         54         42           Used Vehicle Purchase         \$7,238         63         14         26           Vehicle Insurance         \$27,192         95         61         81           Vehicle Maintenance         \$19,506         207         34         60           Vehicle Purchase Fees         \$5,285         23         12         19           New Home Purchase         \$0         0         0   | 12           |                                       |                 |     | . ,            |                         |                 |
| Used Canoe Purchase         \$13         0         0         0           New Accessory Purchase         \$13,146         94         23         29           Used Accessory Purchase         \$0         0         0         0           Boat Insurance         \$12,377         43         28         37           Boat Maintenance         \$14,042         17         7         8           Boat Registration         \$4,293         58         0         24           Boat Storage         \$14,284         28         57         34           Boat Purchase Fees         \$26         0         0         0           New Vehicle Purchase         \$168,755         30         54         42           Used Vehicle Purchase         \$7,238         63         14         26           Vehicle Insurance         \$27,192         95         61         81           Vehicle Maintenance         \$19,506         207         34         60           Vehicle Purchase Fees         \$5,285         23         12         19           New Home Purchase         \$0         0         0         0           Second Home Insurance         \$2,574         9         6  | 5            |                                       |                 |     | · ·            |                         |                 |
| New Accessory Purchase         \$13,146         94         23         29           Used Accessory Purchase         \$0         0         0         0           Boat Insurance         \$12,377         43         28         37           Boat Maintenance         \$14,042         17         7         8           Boat Registration         \$4,293         58         0         24           Boat Storage         \$14,284         28         57         34           Boat Purchase Fees         \$26         0         0         0         0           New Vehicle Purchase         \$168,755         30         54         42<  | C            |                                       |                 |     |                |                         |                 |
| Used Accessory Purchase         \$0         0         0           Boat Insurance         \$12,377         43         28         37           Boat Maintenance         \$14,042         17         7         8           Boat Registration         \$4,293         58         0         24           Boat Storage         \$14,284         28         57         34           Boat Purchase Fees         \$26         0         0         0           New Vehicle Purchase         \$168,755         30         54         42           Used Vehicle Purchase         \$7,238         63         14         26           Vehicle Insurance         \$27,192         95         61         81           Vehicle Maintenance         \$19,506         207         34         60           Vehicle Purchase Fees         \$5,285         23         12         19           New Home Purchase         \$0         0         0         0           Second Home Insurance         \$2,574         9         6         8  | 146          |                                       |                 |     |                |                         |                 |
| Boat Insurance         \$12,377         43         28         37           Boat Maintenance         \$14,042         17         7         8           Boat Registration         \$4,293         58         0         24           Boat Storage         \$14,284         28         57         34           Boat Purchase Fees         \$26         0         0         0           New Vehicle Purchase         \$168,755         30         54         42           Used Vehicle Purchase         \$7,238         63         14         26           Vehicle Insurance         \$27,192         95         61         81           Vehicle Maintenance         \$19,506         207         34         60           Vehicle Purchase Fees         \$5,285         23         12         19           New Home Purchase         \$0         0         0         0           Second Home Insurance         \$2,574         9         6         8  |              |                                       |                 |     |                |                         |                 |
| Boat Maintenance         \$14,042         17         7         8           Boat Registration         \$4,293         58         0         24           Boat Storage         \$14,284         28         57         34           Boat Purchase Fees         \$26         0         0         0           New Vehicle Purchase         \$168,755         30         54         42           Used Vehicle Purchase         \$7,238         63         14         26           Vehicle Insurance         \$27,192         95         61         81           Vehicle Maintenance         \$19,506         207         34         60           Vehicle Purchase Fees         \$5,285         23         12         19           New Home Purchase         \$0         0         0         0           Second Home Insurance         \$2,574         9         6         8   | 108          |                                       |                 |     |                |                         |                 |
| Boat Registration         \$4,293         58         0         24           Boat Storage         \$14,284         28         57         34           Boat Purchase Fees         \$26         0         0         0           New Vehicle Purchase         \$168,755         30         54         42           Used Vehicle Purchase         \$7,238         63         14         26           Vehicle Insurance         \$27,192         95         61         81           Vehicle Maintenance         \$19,506         207         34         60           Vehicle Purchase Fees         \$5,285         23         12         19           New Home Purchase         \$0         0         0         0           Second Home Insurance         \$2,574         9         6         8  | 32           |                                       |                 |     |                |                         |                 |
| Boat Storage         \$14,284         28         57         34           Boat Purchase Fees         \$26         0         0         0           New Vehicle Purchase         \$168,755         30         54         42           Used Vehicle Purchase         \$7,238         63         14         26           Vehicle Insurance         \$27,192         95         61         81           Vehicle Maintenance         \$19,506         207         34         60           Vehicle Purchase Fees         \$5,285         23         12         19           New Home Purchase         \$0         0         0         0           Second Home Insurance         \$2,574         9         6         8  | 82           |                                       |                 |     |                |                         |                 |
| Boat Purchase Fees         \$26         0         0         0           New Vehicle Purchase         \$168,755         30         54         42           Used Vehicle Purchase         \$7,238         63         14         26           Vehicle Insurance         \$27,192         95         61         81           Vehicle Maintenance         \$19,506         207         34         60           Vehicle Purchase Fees         \$5,285         23         12         19           New Home Purchase         \$0         0         0         0           Second Home Insurance         \$2,574         9         6         8   | 119          |                                       |                 |     |                |                         |                 |
| New Vehicle Purchase         \$168,755         30         54         42           Used Vehicle Purchase         \$7,238         63         14         26           Vehicle Insurance         \$27,192         95         61         81           Vehicle Maintenance         \$19,506         207         34         60           Vehicle Purchase Fees         \$5,285         23         12         19           New Home Purchase         \$0         0         0         0           Second Home Insurance         \$2,574         9         6         8   | (            |                                       |                 |     |                |                         |                 |
| Used Vehicle Purchase         \$7,238         63         14         26           Vehicle Insurance         \$27,192         95         61         81           Vehicle Maintenance         \$19,506         207         34         60           Vehicle Purchase Fees         \$5,285         23         12         19           New Home Purchase         \$0         0         0         0           Second Home Insurance         \$2,574         9         6         8   | 126          |                                       |                 |     |                |                         |                 |
| Vehicle Insurance         \$27,192         95         61         81           Vehicle Maintenance         \$19,506         207         34         60           Vehicle Purchase Fees         \$5,285         23         12         19           New Home Purchase         \$0         0         0         0           Second Home Insurance         \$2,574         9         6         8  | 103          |                                       |                 |     |                |                         |                 |
| Vehicle Maintenance         \$19,506         207         34         60           Vehicle Purchase Fees         \$5,285         23         12         19           New Home Purchase         \$0         0         0         0           Second Home Insurance         \$2,574         9         6         8  | 237          |                                       |                 |     |                |                         |                 |
| Vehicle Purchase Fees         \$5,285         23         12         19           New Home Purchase         \$0         0         0         0           Second Home Insurance         \$2,574         9         6         8   | 300          |                                       |                 |     |                |                         |                 |
| New Home Purchase         \$0         0         0         0           Second Home Insurance         \$2,574         9         6         8  | 54           |                                       |                 |     |                |                         |                 |
| Second Home Insurance \$2,574 9 6 8  | (            |                                       |                 |     |                |                         |                 |
|  | 22           |                                       |                 |     |                |                         |                 |
| I Second Home Maintenance   \$6.740  44  14  21  | 79           |                                       | 14              |     | \$6,740        | Second Home Maintenance |                 |
| Second Home Property Tax \$649 0 0 0   | 1            |                                       |                 |     | . ,            |                         |                 |
| Second Home Purchase Fee \$764 0 1 0   | 1            |                                       |                 | _   |                |                         |                 |
| Real Estate Commissions \$0 0 0  |              |                                       |                 |     |                |                         |                 |
| Total Annual \$514,062 1,430 560 766   | 2,756        |                                       |                 | _   | 7 -            |                         |                 |
| Total \$771,359 3,687 1,020 1,374  | 6,081        |                                       |                 |     |                | i otal Alliuai          | Total           |

Table 50. Total Economic Impacts Generated in Massachusetts from Marine Recreational Fishing Trip Expenditures by Resident Status and Mode in 2006 (in thousands of dollars except employment is total jobs)

| M              | Α               | Expenditures (\$1,000) | Output (\$1,000) | Value Added (\$1,000) | Income (\$1,000) | Employment (Jobs) |
|----------------|-----------------|------------------------|------------------|-----------------------|------------------|-------------------|
| Fishing Mode   | Resident Status | \$12,935               | \$19,629         | \$11,754              | \$6,855          | 207               |
| Party/Charter  | Resident        |                        |                  |                       |                  |                   |
|                | Non-Resident    | \$21,594               | \$32,519         | \$19,359              | \$11,427         | 335               |
|                | Total           | \$34,529               | \$52,148         | \$31,112              | \$18,282         | 542               |
| Private/Rental | Resident Status | \$57,183               | \$62,854         | \$38,673              | \$23,113         | 533               |
|                | Resident        |                        |                  |                       |                  |                   |
|                | Non-Resident    | \$15,751               | \$18,711         | \$11,336              | \$6,756          | 165               |
|                | Total           | \$72,934               | \$81,565         | \$50,009              | \$29,869         | 697               |
| Shore          | Resident Status | \$40,722               | \$50,054         | \$29,834              | \$18,488         | 487               |
|                | Resident        |                        |                  |                       |                  |                   |
|                | Non-Resident    | \$109,111              | \$165,074        | \$97,541              | \$58,503         | 1,599             |
|                | Total           | \$149,833              | \$215,128        | \$127,374             | \$76,991         | 2,086             |
| Total          | Resident Status | \$110,841              | \$132,537        | \$80,261              | \$48,455         | 1,226             |
|                | Resident        |                        |                  |                       |                  |                   |
|                | Non-Resident    | \$146,456              | \$216,304        | \$128,235             | \$76,686         | 2,099             |
|                | Total           | \$257,296              | \$348,841        | \$208,496             | \$125,142        | 3,325             |

Table 51. Federal and State Tax Impacts Generated in Massachusetts from Marine Recreational Fishing in 2006 (in thousands of dollars)

|  | Tax Impacts Generated in N           |          |                    |                        |                            |                       | T-4-1     |
|--|--------------------------------------|----------|--------------------|------------------------|----------------------------|-----------------------|-----------|
| Category                                     | Entity                               |          | Proprietary income | Household Expenditures | Enterprises (Corporations) | Indirect Business Tax |           |
| Transfers                                    | Enterprises (Corporations)           | \$254    |                    | •                      |                            |                       | \$254     |
|  | Enterprises (Corporations)           | \$254    |                    |                        |                            |                       | \$254     |
|  | Federal Government Non-Defense       |          |                    | -                      | \$10,560                   |                       | \$10,560  |
|  | Federal Government Non-Defense       |          |                    |                        |                            | \$1,323               |           |
|  | Federal Government Non-Defense       |          |                    |                        |                            | \$3,566               |           |
|  | Federal Government Non-Defense       |          |                    |                        |                            | \$1,617               | \$1,617   |
|  | Federal Government Non-Defense       |          |                    |                        |                            |                       |           |
| Personal Tax:Income Tax                      | Federal Government Non-Defense       |          |                    | \$27,688               |                            |                       | \$27,688  |
| Personal Tax: Non Taxes (Fines-Fees)         | Federal Government Non-Defense       |          |                    |                        |                            | -                     |           |
| Social Insurance Tax-Employee Contribution   | Federal Government Non-Defense       | \$13,952 | \$1,185            |                        |                            |                       | \$15,137  |
| Social Insurance Tax-Employer Contribution   | Federal Government Non-Defense       | \$14,158 |                    |                        |                            |                       | \$779     |
| Federal Non Defense Sub-Total                | Federal Government Non-Defense       | \$28,110 | \$1,185            | \$27,688               | \$10,560                   | \$6,506               |           |
| Corporate Profit Tax                         | State/Local Government Non-Education |          |                    | •                      |                            |                       | \$2,313   |
| Dividends                                    | State/Local Government Non-Education |          |                    | •                      |                            |                       | \$2,573   |
| Indirect Business Tax: Motor Vehicle License | State/Local Government Non-Education |          |                    |                        |                            | \$313                 | \$313     |
| Indirect Business Tax: Other Taxes           | State/Local Government Non-Education |          |                    |                        |                            | \$1,861               | \$1,861   |
| Indirect Business Tax: Property Tax          | State/Local Government Non-Education |          |                    |                        |                            | \$22,315              | \$22,315  |
| Indirect Business Tax: S/L Non Taxes         | State/Local Government Non-Education |          |                    |                        |                            | \$1.878               | \$1,878   |
| Indirect Business Tax: Sales Tax             | State/Local Government Non-Education |          |                    |                        |                            | \$12.545              |           |
| Indirect Business Tax: Severance Tax         | State/Local Government Non-Education |          |                    |                        |                            | \$0                   |           |
| Personal Tax: Estate and Gift Tax            | State/Local Government Non-Education |          |                    |                        |                            |                       |           |
|  | State/Local Government Non-Education |          |                    | \$9,178                | Ĺ                          |                       | \$9,178   |
| Personal Tax: Motor Vehicle License          | State/Local Government Non-Education |          |                    | \$203                  |                            |                       | \$203     |
|  | State/Local Government Non-Education |          |                    | \$698                  |                            |                       | \$698     |
| Personal Tax: Other Tax (Fish/Hunt)          | State/Local Government Non-Education |          |                    | \$20                   | i.                         | i.                    | \$20      |
| Personal Tax: Property Tax                   | State/Local Government Non-Education |          |                    | \$150                  | i.                         | i.                    | \$150     |
| Social Insurance Tax-Employee Contribution   |                                      | \$195    |                    |                        |                            |                       | \$195     |
| Social Insurance Tax-Employer Contribution   | State/Local Government Non-Education | \$779    |                    |                        |                            |                       | \$779     |
| State/Local Sub-Total                        | State/Local Government Non-Education | \$974    |                    | \$10,249               |                            | \$38,911              | \$55,019  |
| Total  | All                                  | \$29,338 | \$1,185            | \$37,937               | \$15,446                   | \$45,416              | \$129,323 |

Table 52. Mean Expenditures by Mode and Resident Status in New Hampshire in 2006

|                      | NH                       |  | D14                                     | Resider        |                             | lata and     |  |
|----------------------|--------------------------|--|---|----------------|-----------------------------|--------------|--|
|                      |                          |  | Reside<br>Mean Expenditure              | Standard Error | Non-Res<br>Mean Expenditure |              |  |
| Expenditure Type     | Expenditure Category     | Fishing Mode                                     | \$11.19                                 | 0.46           | \$16.28                     | Otanidard En |  |
| Trip Expenditures    | Private Transportation   | Party/Charter                                    | • | 0.10           | Ų10.20                      | ,            |  |
|                      |                          | Private/Rental                                   | \$9.48                                  | 0.33           | \$11.60                     | 1            |  |
|                      |                          | Shore  | \$8.38                                  | 0.44           | \$11.71                     | (            |  |
|                      | Public Transportation    | Party/Charter                                    | \$0.00                                  | 0              | \$0.45                      | (            |  |
|                      | . abile Transportation   | Private/Rental                                   | \$0.00                                  | 0              |                             | ·            |  |
|                      |                          | Shore  | \$0.00                                  | 0              | \$0.00                      |              |  |
|                      | Auto Rental              | Party/Charter                                    | \$0.06                                  | 0.06           |                             |              |  |
|                      | Auto Rental              | Private/Rental                                   |   | 0.00           |                             |              |  |
|                      |                          |  | \$0.00                                  | 0              | \$0.00                      |              |  |
|                      | F16 0 01                 | Shore  | \$0.00                                  |                | 74                          | (            |  |
|                      | Food from Grocery Stores | Party/Charter                                    | \$5.30                                  | 0.46           | \$5.72                      |              |  |
|                      |                          | Private/Rental                                   | \$4.12                                  | 0.39           | \$3.09                      |              |  |
|                      |                          | Shore  | \$1.84                                  | 0.31           | \$4.20                      |              |  |
|                      | Food from Restaurants    | Party/Charter                                    | \$2.23                                  | 0.33           | \$6.11                      |              |  |
|                      |                          | Private/Rental                                   | \$1.00                                  | 0.25           | \$0.61                      |              |  |
|                      |                          | Shore  | \$2.16                                  | 0.56           | \$4.40                      |              |  |
|                      | Lodging                  | Party/Charter                                    | \$0.84                                  | 0.39           | \$5.88                      |              |  |
|                      |                          | Private/Rental                                   | \$0.00                                  | 0              | \$0.00                      |              |  |
|                      |                          | Shore  | \$1.49                                  | 0.85           | \$5.15                      |              |  |
|                      | Boat Fuel                | Private/Rental                                   | \$8.89                                  | 0.83           | \$4.44                      |              |  |
|                      | Boat & Equipment Rental  | Party/Charter                                    | \$0.21                                  | 0.06           | \$0.06                      |              |  |
|                      | Zout a Zquipinoni itomai | Private/Rental                                   | \$0.03                                  | 0.03           | \$0.00                      |              |  |
|                      |                          | Shore  |   | 0.03           |                             |              |  |
|                      | Charter Fees             |  | \$0.00<br>\$57.51                       | 3.52           | \$0.00<br>\$43.77           |              |  |
|                      |                          | Party/Charter                                    |   |                |                             |              |  |
|                      | Charter Crew Tips        | Party/Charter                                    | \$3.46                                  | 0.37           | \$2.92                      |              |  |
|                      | Catch Processing         | Party/Charter                                    | \$0.00                                  | 0              | \$0.00                      |              |  |
|                      |                          | Private/Rental                                   | \$0.00                                  | 0              |                             |              |  |
|                      |                          | Shore  | \$0.00                                  | 0              | \$0.00                      |              |  |
|                      | Access & Parking         | Party/Charter                                    | \$0.97                                  | 0.11           | \$0.88                      |              |  |
|                      |                          | Private/Rental                                   | \$3.62                                  | 0.6            | \$2.15                      |              |  |
|                      |                          | Shore  | \$0.38                                  | 0.1            | \$0.41                      |              |  |
|                      | Bait                     | Party/Charter                                    | \$0.08                                  | 0.04           | \$0.03                      |              |  |
|                      |                          | Private/Rental                                   | \$2.94                                  | 0.41           | \$1.90                      |              |  |
|                      |                          | Shore  | \$3.22                                  | 0.51           | \$3.32                      |              |  |
|                      | Ice                      | Party/Charter                                    | \$0.34                                  | 0.07           | \$0.15                      |              |  |
|                      |                          | Private/Rental                                   | \$0.46                                  | 0.08           | \$0.17                      |              |  |
|                      |                          | Shore  | \$0.16                                  | 0.06           | \$0.17                      |              |  |
|                      | Tackle Used on Trip      | Party/Charter                                    | \$0.91                                  | 0.24           | \$0.50                      |              |  |
|                      | rackie osea on mp        | Private/Rental                                   | \$1.96                                  | 0.44           | \$0.61                      |              |  |
|                      |                          |  | \$2.20                                  | 0.44           | \$4.45                      |              |  |
|                      | T F                      | Shore  |   |                |                             |              |  |
|                      | Tournament Fees          | Party/Charter                                    | \$0.46                                  | 0.09           | \$0.30                      |              |  |
|                      |                          | Private/Rental                                   | \$0.00                                  | 0              |                             |              |  |
|                      | 0.00                     | Shore  | \$0.00                                  | 0              |                             |              |  |
|                      | Gifts and Souvenirs      | Party/Charter                                    | \$0.00                                  | 0              |                             |              |  |
|                      |                          | Private/Rental                                   | \$0.00                                  | 0              |                             |              |  |
|                      |                          | Shore  | \$0.00                                  | 0              |                             |              |  |
|                      | Trip Total               | Party/Charter                                    | \$83.56                                 | 6.19           | \$83.71                     |              |  |
|                      |                          | Private/Rental                                   | \$32.49                                 | 3.36           | \$24.57                     |              |  |
|                      |                          | Shore  | \$19.83                                 | 3.33           | \$34.28                     |              |  |
| uipment Expenditures | Tackle                   |  | \$20.12                                 | 4.32           | \$18.45                     |              |  |
|                      | Rods & Reels             |  | \$39.47                                 | 11.01          | \$69.25                     | 2            |  |
|                      | Other Gear               |  | \$11.71                                 | 2.74           | \$21.69                     |              |  |
|                      | Camping Equipment        |  | \$1.49                                  | 0.82           | \$12.67                     |              |  |
|                      | Binnoculars              |  | \$0.50                                  | 0.24           | \$0.21                      |              |  |
|                      | Clothing                 |  | \$9.35                                  | 2.49           | \$8.09                      |              |  |
|                      | Taxidermy                | 1  | \$2.64                                  | 2.68           |                             |              |  |
|                      | Magazine Subscriptions   | 1  | \$4.65                                  | 1.47           | \$3.80                      |              |  |
|                      | Club Dues                | 1  | \$1.35                                  | 1.12           | \$0.27                      |              |  |
|                      | License Fees             | <del>                                     </del> | \$1.35<br>\$1.45                        | 0.88           | \$2.82                      |              |  |
|                      | New Boat Purchase        | 1  | \$1.45                                  | 11.28          |                             |              |  |
|                      |                          | <del>                                     </del> | \$12.30                                 | 11.28          |                             |              |  |
|                      | Used Boat Purchase       | <del> </del>                                     |   |                |                             |              |  |
|                      | New Canoe Purchase       | <u> </u>   | \$2.48                                  | 2.53           |                             |              |  |
|                      | Used Canoe Purchase      | <del>                                     </del> | \$0.00                                  | 0              |                             |              |  |
|                      | New Accessory Purchase   | <b>.</b>   | \$4.34                                  | 1.9            |                             |              |  |
|                      | Used Accessory Purchase  | <b></b>  | \$0.00                                  | 0              |                             |              |  |
|                      | Boat Insurance           |  | \$17.96                                 | 6.94           | \$1.79                      |              |  |
|                      | Boat Maintenance         | ļ  | \$12.20                                 | 4.96           | \$0.90                      |              |  |
|                      | Boat Registration        |  | \$9.36                                  | 4.3            | \$0.22                      |              |  |
|                      | Boat Storage             |  | \$4.47                                  | 2.5            | \$0.00                      |              |  |
|                      | Boat Purchase Fees       |  | \$0.13                                  | 0.1            | \$0.00                      |              |  |
|                      | New Vehicle Purchase     |  | \$101.58                                | 65.14          |                             |              |  |
|                      | Used Vehicle Purchase    |  | \$6.71                                  | 6.83           | \$0.00                      |              |  |
|                      | Vehicle Insurance        | 1  | \$5.24                                  | 2.47           | \$8.25                      |              |  |
|                      | Vehicle Maintenance      | 1  | \$2.05                                  | 1.16           |                             |              |  |
|                      | Vehicle Purchase Fees    | <del>                                     </del> | \$2.60                                  | 1.10           |                             |              |  |
|                      |                          | <del>                                     </del> |   |                | \$0.00                      |              |  |
|                      | New Home Purchase        | <b> </b>   | \$0.00                                  | 0              |                             |              |  |
|                      | Second Home Insurance    |  | \$0.00                                  | 0              |                             |              |  |
|                      | Second Home Maintenance  | ļ  | \$0.00                                  | 0              |                             |              |  |
|                      | Second Home Property Tax |  | \$0.00                                  | 0              |                             |              |  |
|                      | Second Home Purchase Fee |  | \$0.00                                  | 0              | \$0.00                      |              |  |
|                      | Real Estate Commissions  |  | \$0.00                                  | 0              |                             |              |  |
|                      | Total Annual             | T .  | \$274.16                                | 68.57          |                             |              |  |

Table 53. Total Marine Recreational Fishing Expenditures in New Hampshire by Resident Status in 2006 (in thousands of dollars)

| Private Transportation   Party (Enertex   1   1   1   1   1   1   1   1   1   | ousands of dollars)      |                          |               |                      |                      | Resider  |          |         |                |  |
|---|--------------------------|--------------------------|---------------|----------------------|----------------------|----------|----------|---------|----------------|--|
| Expenditure   Expenditure   Expenditure   First-Ing Mod  |                          |                          |               | T. (15 15)           |                      | l        |          |         |                |  |
| Private Transportation   Petry (Charter)   Private Transportation   P  | Expenditure Type         | Expenditure Category     | Fishing Mode  |                      |                      |          |          |         | \$1,05         |  |
| Public Transportation   |                          |                          | Party/Charter |                      |                      |          |          |         |                |  |
| Public Transportation   Party/Charter   50   30   50   50   50   50   50   50   |                          |                          |               |                      |                      |          |          |         | \$55<br>\$1,85 |  |
| Shore   Si   Si   Si   Si   Si   Si   Si   S  |                          | Public Transportation    |               |                      |                      |          |          |         |                |  |
| Auto Rental Party/Charter Prod from Grozery Stores Prod from Grozery Stores Party/Charter Prod from Grozery Stores Party/Charter Prod from Restaurants Pro  |                          |                          |               |                      |                      |          |          |         |                |  |
| Frood from Orocary Stores   |                          | Auto Rental              |               |                      |                      |          |          |         |                |  |
| Shore   \$3   \$5   \$5   \$5   \$5   \$5   \$5   \$5   |                          | Auto Rental              |               |                      |                      |          |          |         |                |  |
| PrivateRental   56:3   \$4:0   \$900   \$104   \$2:0   \$5   \$5   \$5   \$5   \$5   \$5   \$5   \$   |                          |                          | Shore         |                      |                      |          |          |         | \$6            |  |
| Shore   Sinc  |                          | Food from Grocery Stores |               |                      |                      |          |          |         | \$39<br>\$17   |  |
| Food from Realaurants   |                          |                          |               |                      |                      |          |          |         | \$7            |  |
| Shore   |                          | Food from Restaurants    | Party/Charter | \$97                 | \$44                 | \$150    | \$268    |         | \$41           |  |
| Lodging   |                          |                          |               |                      |                      |          |          |         | \$5<br>\$79    |  |
| Boat Fuel   |                          | Lodaina                  |               |                      |                      |          |          |         | \$42           |  |
| Boat Equal   PrivatePrinatal   \$1,405   \$308   \$1,173   \$1,505   \$348   \$3   \$3   \$3   \$3   \$3   \$3   \$3   \$   |                          |                          |               | \$0                  | \$0                  | \$0      | \$0      | \$0     |                |  |
| Boat & Equipment Rental   Petry/Charter   \$9   \$3   \$15   \$5   \$5   \$5   \$5   \$5   \$5   \$   |                          | B (F )                   |               |                      |                      |          |          |         | \$1,08         |  |
| Private/Rental   Se   Si   Si   Si   Si   Si   Si   Si  |                          |                          |               |                      |                      |          |          |         | \$25           |  |
| Charter Fees  |                          | Boat & Equipment Kentai  |               |                      |                      |          |          |         | 9              |  |
| Charter Crew Tips Party/Charter 5100 \$74 \$227 \$128 \$61 \$ Catch Processing Party/Charter 50 \$0 \$0 \$0 \$0 \$0 \$0 \$0 \$0 \$0 \$0 \$0 \$0 \$0   |                          |                          | Shore         | \$0                  | \$0                  |          | \$0      | \$0     | \$             |  |
| Catch Processing  |                          |                          |               |                      |                      |          |          |         | \$2,83<br>\$10 |  |
| Private/Rental  |                          |                          |               |                      |                      |          |          |         | \$19<br>\$     |  |
| Access & Parking  |                          |                          |               | \$0                  | \$0                  | \$0      | \$0      | \$0     | 9              |  |
| PrivateRental   \$5772   \$3296   \$614   \$73   \$30   \$5   \$1   \$80   \$1   \$80   \$1   \$80   \$1   \$1   \$1   \$1   \$1   \$1   \$1   \$   |                          |                          |               |                      |                      |          |          |         | \$             |  |
| Bait  |                          | Access & Parking         |               |                      |                      |          |          |         | \$5<br>\$11    |  |
| Bait  |                          |                          |               |                      |                      |          |          |         |                |  |
| Shore   |                          | Bait                     |               | \$4                  | \$0                  | \$7      | \$1      | \$0     | 9              |  |
| Tackle Used on Trip   |                          |                          |               |                      |                      |          |          |         | \$10           |  |
| Private/Rental   \$73   \$4-1   \$105   \$6   \$1   \$1   \$150   \$10   \$1   \$1   \$1   \$10   \$1   \$1   |                          | Ice                      |               |                      |                      |          |          |         | \$56<br>\$1    |  |
| Tackle Used on Trip   |                          | 100                      |               |                      |                      |          |          |         |                |  |
| Private/Rental   \$3:0   \$1:1   \$470   \$2!   \$0   \$1.50   \$3.00   \$3. |                          |                          |               |                      |                      |          |          |         |                |  |
| Shore   \$3.46   \$155   \$537   \$448   \$143   \$5     Tournament Fees   PartyCharter   \$20   \$8   \$32   \$13   \$55     Shore   \$0   \$0   \$0   \$0   \$0   \$0     Gifts and Souvenirs   PartyCharter   \$0   \$0   \$0   \$0   \$0   \$0     Private/Rental   \$0   \$0   \$0   \$0   \$0   \$0     Private/Rental   \$0   \$0   \$0   \$0   \$0   \$0     Private/Rental   \$0   \$0   \$0   \$0   \$0   \$0     Shore   \$0   \$0   \$0   \$0   \$0   \$0     Shore   \$0   \$0   \$0   \$0   \$0     Shore   \$0   \$0   \$0   \$0   \$0   \$0     Shore   \$0   \$0   \$0   \$0   \$0   \$0     Shore   \$30   \$0   \$0   \$0   \$0     Shore   \$3.64   \$1,850   \$5,433   \$3,360   \$1,818   \$5,540     Shore   \$3.171   \$1,600   \$4,661   \$3,770   \$1,470   \$3     Mode Sub-Total   All   \$11,894   \$6,773   \$17,060   \$82,78   \$3,651   \$12, \$70     Tackle   \$2,109   \$1,171   \$1,600   \$3,278   \$3,651   \$12, \$70     Tackle   \$2,109   \$1,171   \$3,100   \$1,516   \$3,770   \$3,000     Other Gear   \$1,227   \$600   \$1,171   \$3,010   \$1,516   \$400   \$5,200     Other Gear   \$1,227   \$600   \$3,171   \$3,101   \$1,516   \$400   \$5,200     Glinnoculars   \$157   \$0   \$328   \$1,041   \$0   \$2,200     Binnoculars   \$530   \$3   \$3,000   \$3,177   \$3,000   \$3,000   \$3,000   \$3,000   \$3,000   \$3,000   \$3,000   \$3,000   \$3,000   \$3,000   \$3,000   \$3,000   \$3,000   \$3,000   \$3,000   \$3                               |                          | Tackle Used on Trip      |               |                      |                      |          |          |         | \$3<br>\$4     |  |
| Tournament Fees   |                          |                          |               |                      |                      |          |          |         |                |  |
| Shore   Silvand Souvenirs   Shore   Silvand Souvenirs   Party(Charter   Silvand Souvenirs   Private/Rental   Silvand Solvand   Silvand Solvand   Silvand Solvand   Silvand Solvand   Silvand Solvand   Silvand Solvand   Silvand Solvand   Silvand Solvand   Silvand Solvand   Silvand Solvand   Silvand Solvand   Silvand Solvand Solvand   Silvand Solvand Solvand   Silvand Solvand Solvand Solvand Solvand Solvand   Silvand Solvand Solvand Solvand Solvand Solvand Solvand Solvand   Silvand Solvand   Silvand Solvand  |                          | Tournament Fees          |               |                      |                      |          |          |         | \$2            |  |
| Gifts and Souvenirs   |                          |                          |               |                      |                      |          |          |         | \$             |  |
| Private/Rental   So   SO   SO   SO   SO   SO   SO   SO  |                          | Gifts and Souvenire      |               |                      |                      |          |          |         |                |  |
| Shore   So   So   So   So   So   So   So   S  |                          | Onto and Souvening       |               |                      |                      |          |          |         | \$             |  |
| Private/Rental   \$5,138   \$3,315   \$6,966   \$828   \$363   \$1.   |                          |                          |               |                      |                      | \$0      |          |         | \$6            |  |
| Mode Sub-Total   Ali   \$11,894   \$5,773   \$17,060   \$8,278   \$3,651   \$12, \$12, \$13,000   \$1,117   \$3,101   \$1,516   \$4,000   \$2,100   \$1,117   \$3,101   \$1,516   \$4,000   \$2,200   \$1,117   \$3,101   \$1,516   \$4,000   \$2,200   \$1,117   \$3,101   \$1,516   \$4,000   \$2,200   \$1,117   \$3,101   \$1,516   \$4,000   \$2,200   \$1,000   \$                              | Equipment Expenditures   | Trip Total               |               |                      |                      |          |          |         |                |  |
| Tackle  |                          |                          |               |                      |                      |          |          |         | \$6,09         |  |
| Rods & Reels  |                          |                          |               | \$11,894             | \$6,773              | \$17,060 | \$8,278  | \$3,651 | \$12,96        |  |
| Other Gear         \$1,227         \$600         \$1,846         \$1,782         \$523         \$3,           Camping Equipment         \$157         \$0         \$328         \$1,041         \$0         \$2,           Binnoculars         \$53         \$3         \$102         \$18         \$0           Clothing         \$980         \$429         \$1,531         \$665         \$0         \$1           Taxidermy         \$276         \$0         \$827         \$0         \$0           Magazine Subscriptions         \$488         \$170         \$805         \$312         \$18         \$           Club Dues         \$142         \$0         \$372         \$22         \$0         \$           License Fees         \$142         \$0         \$335         \$232         \$0         \$           License Fees         \$1,52         \$0         \$335         \$233         \$0 <td></td> <td></td> <td></td> <td></td> <td></td> <td></td> <td></td> <td></td> <td>\$2,62</td>   |                          |                          |               |                      |                      |          |          |         | \$2,62         |  |
| Camping Equipment   |                          |                          |               |                      |                      |          |          |         | \$3,04         |  |
| Clothing  |                          | Camping Equipment        |               | \$157                | \$0                  | \$328    | \$1,041  | \$0     | \$2,63         |  |
| Taxidermy   \$276   |                          |                          |               |                      |                      |          |          |         |                |  |
| Magazine Subscriptions  |                          |                          | +             |                      |                      |          |          |         | \$1,38<br>\$   |  |
| Club Dues   |                          |                          |               |                      |                      |          |          |         |                |  |
| New Boat Purchase   |                          | Club Dues                |               |                      |                      |          |          |         | \$6            |  |
| Used Boat Purchase   \$0   \$0   \$0   \$0   \$0   \$0   \$0   \$   |                          |                          | 1             |                      |                      |          | \$232    |         |                |  |
| New Canoe Purchase   \$260  |                          |                          |               |                      | Ψ                    |          | \$0      |         |                |  |
| New Accessory Purchase  |                          | New Canoe Purchase       |               | \$260                | \$0                  | \$779    | \$0      | \$0     | Ç              |  |
| Used Accessory Purchase   \$0   |                          |                          |               |                      |                      |          |          |         |                |  |
| Boat Insurance  |                          |                          | +             |                      |                      |          |          |         |                |  |
| Boat Maintenance         \$1,279         \$229         \$2,329         \$74         \$0         \$           Boat Registration         \$980         \$78         \$1,883         \$18         \$0           Boat Storage         \$468         \$0         \$989         \$0         \$0           Boat Purchase Fees         \$14         \$0         \$35         \$0         \$0           New Vehicle Purchase         \$10,646         \$0         \$24,143         \$0         \$0           Vehicle Insurance         \$704         \$0         \$2,105         \$0         \$0           Vehicle Insurance         \$549         \$32         \$1,066         \$678         \$0         \$1           Vehicle Purchase Fees         \$2215         \$0         \$456         \$382         \$0         \$0           Vehicle Purchase Fees         \$2273         \$0         \$670         \$0         \$0           New Home Purchase         \$0         \$0         \$0         \$0         \$0           Second Home Insurance         \$0         \$0         \$0         \$0         \$0           Second Home Insurance         \$0         \$0         \$0         \$0         \$0           Second Home Maintenance <td< td=""><td></td><td></td><td></td><td>\$1,882</td><td>\$408</td><td></td><td></td><td>\$0</td><td>\$44</td></td<>  |                          |                          |               | \$1,882              | \$408                |          |          | \$0     | \$44           |  |
| Boat Storage         \$468         \$0         \$989         \$0         \$0           Boat Purchase Fees         \$14         \$0         \$35         \$0         \$0           New Vehicle Purchase         \$10,646         \$0         \$24,143         \$0         \$0           Used Vehicle Purchase         \$704         \$0         \$2,105         \$0         \$0           Vehicle Insurance         \$549         \$32         \$1,066         \$678         \$0         \$1           Vehicle Maintenance         \$215         \$0         \$456         \$382         \$0         \$1           Vehicle Purchase Fees         \$273         \$0         \$670         \$0         \$0           New Home Purchase         \$0         \$0         \$0         \$0         \$0           Second Home Insurance         \$0         \$0         \$0         \$0         \$0           Second Home Maintenance         \$0         \$0         \$0         \$0         \$0           Second Home Property Tax         \$0         \$0         \$0         \$0         \$0           Second Home Purchase Fee         \$0         \$0         \$0         \$0         \$0           Real Estate Commissions         \$0   |                          | Boat Maintenance         |               |                      |                      |          |          |         |                |  |
| Boat Purchase Fees  |                          |                          | 1             |                      |                      |          |          |         |                |  |
| New Vehicle Purchase   \$10,646   \$0   \$24,143   \$0   \$0   \$0   \$24,143   \$0   \$0   \$0   \$0   \$0   \$0   \$0   \$  |                          |                          |               |                      |                      |          |          |         |                |  |
| Vehicle Insurance         \$549         \$32         \$1,066         \$678         \$0         \$1,           Vehicle Maintenance         \$215         \$0         \$456         \$382         \$0         \$0           Vehicle Purchase Fees         \$273         \$0         \$670         \$0         \$0           New Home Purchase         \$0         \$0         \$0         \$0         \$0           Second Home Insurance         \$0         \$0         \$0         \$0         \$0           Second Home Maintenance         \$0         \$0         \$0         \$0         \$0           Second Home Property Tax         \$0         \$0         \$0         \$0         \$0           Second Home Purchase Fee         \$0         \$0         \$0         \$0         \$0           Real Estate Commissions         \$0         \$0         \$0         \$0         \$0           Total Annual         \$28,733         \$13,421         \$44,045         \$13,017         \$6,968         \$19,  |                          | New Vehicle Purchase     |               | \$10,646             | \$0                  | \$24,143 | \$0      | \$0     | ,              |  |
| Vehicle Maintenance         \$215         \$0         \$456         \$382         \$0         \$           Vehicle Purchase Fees         \$273         \$0         \$670         \$0         \$0           New Home Purchase         \$0         \$0         \$0         \$0         \$0           Second Home Insurance         \$0         \$0         \$0         \$0         \$0           Second Home Maintenance         \$0         \$0         \$0         \$0         \$0           Second Home Property Tax         \$0         \$0         \$0         \$0         \$0           Second Home Purchase Fee         \$0         \$0         \$0         \$0         \$0           Real Estate Commissions         \$0         \$0         \$0         \$0         \$0           Total Annual         \$28,733         \$13,421         \$44,045         \$13,017         \$6,968         \$19,00   |                          |                          |               |                      |                      |          |          |         |                |  |
| Vehicle Purchase Fees         \$273         \$0         \$670         \$0         \$0           New Home Purchase         \$0         \$0         \$0         \$0         \$0         \$0           Second Home Insurance         \$0         \$0         \$0         \$0         \$0         \$0           Second Home Maintenance         \$0         \$0         \$0         \$0         \$0         \$0           Second Home Property Tax         \$0         \$0         \$0         \$0         \$0           Second Home Purchase Fee         \$0         \$0         \$0         \$0         \$0           Real Estate Commissions         \$0         \$0         \$0         \$0         \$0           Total Annual         \$28,733         \$13,421         \$44,045         \$13,017         \$6,968         \$19,00  |                          |                          | <del> </del>  |                      |                      |          |          |         |                |  |
| New Home Purchase   \$0   \$0   \$0   \$0   \$0   \$0   \$0   \$  |                          |                          | 1             |                      |                      |          |          |         |                |  |
| Second Home Maintenance         \$0         \$0         \$0         \$0           Second Home Property Tax         \$0         \$0         \$0         \$0         \$0           Second Home Purchase Fee         \$0         \$0         \$0         \$0         \$0           Real Estate Commissions         \$0         \$0         \$0         \$0         \$0           Total Annual         \$28,733         \$13,421         \$44,045         \$13,017         \$6,968         \$19,00  |                          | New Home Purchase        |               | \$0                  | \$0                  | \$0      | \$0      | \$0     |                |  |
| Second Home Property Tax         \$0         \$0         \$0         \$0           Second Home Purchase Fee         \$0         \$0         \$0         \$0           Real Estate Commissions         \$0         \$0         \$0         \$0         \$0           Total Annual         \$28,733         \$13,421         \$44,045         \$13,017         \$6,968         \$19,  |                          |                          | 1             |                      |                      |          |          |         |                |  |
| Second Home Purchase Fee         \$0         \$0         \$0         \$0           Real Estate Commissions         \$0         \$0         \$0         \$0         \$0           Total Annual         \$28,733         \$13,421         \$44,045         \$13,017         \$6,968         \$19,   |                          |                          | +             |                      |                      |          |          |         |                |  |
| Real Estate Commissions         \$0         \$0         \$0         \$0           Total Annual         \$28,733         \$13,421         \$44,045         \$13,017         \$6,968         \$19,  |                          |                          |               |                      |                      |          |          |         |                |  |
|   |                          | Real Estate Commissions  |               | \$0                  | \$0                  | \$0      | \$0      | \$0     |                |  |
|   | State Total Expenditures | Total Annual             | 1             | \$28,733<br>\$61,922 | \$13,421<br>\$30,814 |          | \$13,017 | \$6,968 | \$19,06        |  |

112

Table 54. Total Economic Impacts Generated in New Hampshire from Marine Recreational Fishing Expenditures by Resident Status in 2006 (in thousands of dollars except employment is total jobs)

| NH                    |                 | Expenditures | Direct Impact | Indirect Impact | Induced Impact | Total Impact |
|-----------------------|-----------------|--------------|---------------|-----------------|----------------|--------------|
| Impact Type           | Resident Status | \$40,627     | \$20,115      |                 | \$7,087        |              |
| Output (\$1,000)      | Resident        |              |               |                 |                |              |
|                       | Non-Resident    | \$21,295     | \$13,674      | \$4,414         | \$4,851        | \$22,939     |
|                       | Total           | \$61,922     | \$33,789      | \$10,580        | \$11,938       | \$56,307     |
| Value Added (\$1,000) | Resident Status | \$40,627     | \$10,496      | \$3,626         | \$4,341        | \$18,463     |
|                       | Resident        |              |               |                 |                |              |
|                       | Non-Resident    | \$21,295     | \$6,668       | \$2,465         | \$3,069        | \$12,201     |
|                       | Total           | \$61,922     | \$17,164      | \$6,090         | \$7,409        | \$30,664     |
| Income (\$1,000)      | Resident Status | \$40,627     | \$7,173       | \$2,226         | \$2,349        | \$11,747     |
|                       | Resident        |              |               |                 |                |              |
|                       | Non-Resident    | \$21,295     | \$4,581       | \$1,513         | \$1,755        | \$7,849      |
|                       | Total           | \$61,922     | \$11,754      | \$3,738         | \$4,104        | \$19,596     |
| Employment (Jobs)     | Resident Status | \$40,627     | 184           | 46              | 64             | 294          |
|                       | Resident        |              |               |                 |                |              |
|                       | Non-Resident    | \$21,295     | 126           | 31              | 46             | 203          |
|                       | Total           | \$61,922     | 311           | 77              | 110            | 497          |

Table 55. Total Sales/Output Generated in New Hampshire from Marine Recreational Fishing in 2006 (in thousands of dollars)

| thousands of dol | NH                       | Expenditures | Direct Impact | Indirect Impact        | Induced Impact | Total Impact                |
|------------------|--------------------------|--------------|---------------|------------------------|----------------|-----------------------------|
| Impact Type      | Impact Category          | \$5,698      | \$3,454       | \$814                  | \$1,143        | \$5,410                     |
| Trip Impacts     | Private Transportation   | ψ0,000       | ψ0,-10-1      | ΨΟΙΨ                   | ψ1,140         | ψ0,+10                      |
| Trip illipacts   | Public Transportation    | \$20         | \$20          | \$5                    | \$8            | \$33                        |
|                  | Auto Rental              | \$26         | \$26          | \$10                   | \$7            | \$43                        |
|                  | Food from Grocery Stores | \$1,989      | \$784         | \$233                  | \$266          | \$1,283                     |
|                  | Food from Restaurants    | \$1,366      | \$1,366       | \$412                  | \$445          | \$2,223                     |
|                  | Lodging                  | \$1,094      | \$1,094       | \$361                  | \$358          | \$1,813                     |
|                  | Boat Fuel                | \$1,556      | \$943         | \$222                  | \$312          | \$1,477                     |
|                  | Boat & Equipment Rental  | \$17         | \$17          | <del>ψ222</del><br>\$5 | \$6            | \$28                        |
|                  | Charter Fees             | \$4,430      | \$4,430       | \$1,337                | \$1,435        | \$7,201                     |
|                  | Charter Crew Tips        | \$279        | \$279         | \$84                   | \$90           | \$453                       |
|                  | Catch Processing         | \$0          | \$0           | \$0                    | \$0            | \$0                         |
|                  | Access & Parking         | \$829        | \$829         | \$296                  | \$256          | \$1,381                     |
|                  | Bait                     | \$1,405      | \$659         | \$200                  | \$277          | \$1,136                     |
|                  | Ice                      | \$144        | \$57          | \$16                   | \$20           | \$93                        |
|                  | Tackle Used on Trip      | \$1,228      | \$664         | \$184                  | \$257          | \$1,104                     |
|                  | Tournament Fees          | \$33         | \$33          | \$104                  | \$237<br>\$11  | \$1,10 <del>4</del><br>\$54 |
|                  | Gifts and Souvenirs      | \$58<br>\$58 | \$23          | \$10                   | \$11<br>\$11   | \$37                        |
|                  | Trip Total               | \$20,173     |               | \$4,191                | \$4,901        | \$23,770                    |
| Durable Impacts  | Tackle                   | \$3,625      | \$1,959       | \$699                  | \$615          | \$3,273                     |
| Durable Impacts  | Rods & Reels             | \$9,826      | \$5,311       | \$1,895                | \$1,667        | \$8,873                     |
|                  | Other Gear               | \$3,009      | \$1,626       | \$580                  | \$511          | \$2,717                     |
|                  | Camping Equipment        | \$1,197      | \$576         | \$167                  | \$161          | \$904                       |
|                  | Binnoculars              | \$70         | \$47          | \$14                   | \$15           | \$76                        |
|                  | Clothing                 | \$1,645      | \$931         | \$306                  | \$253          | \$1,490                     |
|                  | Taxidermy                | \$276        | \$276         | \$66                   | \$125          | \$468                       |
|                  | Magazine Subscriptions   | \$800        | \$297         | \$94                   | \$87           | \$479                       |
|                  | Club Dues                | \$164        | \$164         | \$49                   | \$53           | \$266                       |
|                  | License Fees             | \$384        | \$152         | \$0                    | \$495          | \$647                       |
|                  | New Boat Purchase        | \$1,289      | \$351         | \$97                   | \$136          | \$585                       |
|                  | Used Boat Purchase       | \$0          | \$0           | \$0                    | \$0            | \$0                         |
|                  | New Canoe Purchase       | \$260        | T -           | \$20                   | \$27           | \$118                       |
|                  | Used Canoe Purchase      | \$0          | \$0           | \$0                    | \$0            | \$0                         |
|                  | New Accessory Purchase   | \$896        | \$628         | \$210                  | \$223          | \$1,061                     |
|                  | Used Accessory Purchase  | \$0          | \$0           | \$0                    | \$0            | \$0                         |
|                  | Boat Insurance           | \$2,029      | \$2,029       | \$899                  | \$700          | \$3,628                     |
|                  | Boat Maintenance         | \$1,352      | \$369         | \$70                   | \$103          | \$542                       |
|                  | Boat Registration        | \$999        | \$980         | \$0                    | \$703          | \$1,683                     |
|                  | Boat Storage             | \$468        | \$468         | \$281                  | \$113          | \$862                       |
|                  | Boat Purchase Fees       | \$14         | \$14          | \$4                    | \$5            | \$23                        |
|                  | New Vehicle Purchase     | \$10,646     | \$61          | \$15                   | \$11           | \$86                        |
|                  | Used Vehicle Purchase    | \$704        | \$704         | \$174                  | \$296          | \$1,174                     |
|                  | Vehicle Insurance        | \$1,227      | \$1,227       | \$544                  | \$423          | \$2,194                     |
|                  | Vehicle Maintenance      | \$597        | \$597         | \$136                  | \$206          | \$939                       |
|                  | Vehicle Purchase Fees    | \$273        | \$273         | \$69                   | \$108          | \$450                       |
|                  | New Home Purchase        | \$0          | \$0           | \$0                    | \$0            | \$0<br>\$0                  |
|                  | Second Home Insurance    | \$0          | \$0           | \$0                    | \$0            | \$0                         |
|                  | Second Home Maintenance  | \$0          | \$0           | \$0                    | \$0            | \$0                         |
|                  | Second Home Property Tax | \$0          | \$0           | \$0                    | \$0            | \$0                         |
|                  | Second Home Purchase Fee | \$0          | \$0           | \$0                    | \$0            | \$0                         |
|                  | Real Estate Commissions  | \$0          | \$0           | \$0                    | \$0            | \$0                         |
|                  | Total Annual             | \$41,750     | \$19,111      | \$6,389                | \$7,037        | \$32,537                    |
| Total            | i otal Alliidai          | \$61,922     | \$33,789      | \$10,580               | \$11,938       | \$56,307                    |
| i Ulai           |                          | φυ1,922      | φου,709       | φ10,360                | क् । 1,930     | φυυ,307                     |

Table 56. Total Value-Added Generated in New Hampshire from Marine Recreational Fishing in 2006 (in thousands of dollars)

| thousands of dol | NH   | Expenditures         | Direct Impact       | Indirect Impact    | Induced Impact     | Total Impact  |
|------------------|--|----------------------|---------------------|--------------------|--------------------|---------------|
| Impact Type      | Impact Category                                    | \$5,698              | \$2,303             | \$485              | \$700              | \$3,488       |
| Trip Impacts     | Private Transportation                             | ψ0,000               | Ψ2,000              | φ+οο               | φίου               | ψ0,400        |
| Trip illipacts   | Public Transportation                              | \$20                 | \$11                | \$3                | \$5                | \$19          |
|                  | Auto Rental  | \$26                 | \$11                | \$5                | \$4                | \$21          |
|                  | Food from Grocery Stores                           | \$1,989              | \$434               | \$131              | \$163              | \$728         |
|                  | Food from Restaurants                              | \$1,366              | \$676               | \$207              | \$273              | \$1,156       |
|                  | Lodging  | \$1,094              | \$632               | \$205              | \$220              | \$1,057       |
|                  | Boat Fuel  | \$1,556              |                     | \$132              | \$191              | \$952         |
|                  | Boat & Equipment Rental                            | \$17                 | \$10                | \$3                | \$3                | \$16          |
|                  | Charter Fees                                       | \$4,430              | \$2,563             | \$762              | \$879              | \$4,204       |
|                  | Charter Crew Tips                                  | \$279                | \$161               | \$48               | \$55               | \$265         |
|                  | Catch Processing                                   | \$0                  | \$0                 | \$0                | \$0                | \$0           |
|                  | Access & Parking                                   | \$829                | \$402               | \$173              | \$157              | \$732         |
|                  | Bait   | \$1,405              | \$368               | \$173<br>\$116     | \$137<br>\$170     | \$653         |
|                  | Ice  | \$1,403              | \$35<br>\$35        | \$9                | \$170<br>\$12      | \$56          |
|                  | Tackle Used on Trip                                | \$1,228              | \$412               | \$110              | \$157              | \$679         |
|                  | Tournament Fees                                    | \$33                 | \$19                | \$6                | \$157<br>\$7       | \$32          |
|                  | Gifts and Souvenirs                                | \$33<br>\$58         | \$19<br>\$17        | \$3                | \$7<br>\$6         | \$32<br>\$26  |
|                  | Trip Total   | \$20,173             |                     | \$2,399            | \$3,002            | \$14,084      |
| Durable Impacts  | Tackle   | \$3,625              | \$688               | \$364              | \$3,002<br>\$377   | \$14,064      |
| Durable Impacts  | Rods & Reels                                       | \$9,826              |                     | \$987              | \$1,021            | \$3,874       |
|                  | Other Gear   | \$3,009              | \$1,866<br>\$571    | \$302              | \$313              | \$1,186       |
|                  |  | \$1,197              | \$180               | \$88<br>\$88       | \$99               | \$366         |
|                  | Camping Equipment                                  | \$7,197              | \$26                | φοο<br>\$8         | φ99<br>\$9         | \$300<br>\$42 |
|                  | Binnoculars<br>Clothing                            | \$1,645              | \$278               | \$169              |                    | \$602         |
|                  | Taxidermy  | \$276                | \$160               | \$40               | \$76               | \$276         |
|                  | Magazine Subscriptions                             | \$800                | \$100<br>\$125      | \$51               | \$53               | \$270         |
|                  | Club Dues  | \$164                | \$125<br>\$95       | \$28               | \$32               | \$155         |
|                  | License Fees                                       | \$384                | \$384               | \$0                | \$393              | \$777         |
|                  | New Boat Purchase                                  | \$1,289              | \$217               | \$59               | \$83               | \$359         |
|                  | Used Boat Purchase                                 | \$1,289              | \$0                 | \$0<br>\$0         | φος<br>\$0         | \$359         |
|                  | New Canoe Purchase                                 | \$260                | T -                 | \$12               | \$17               | \$72          |
|                  | Used Canoe Purchase                                | \$200                | \$0                 | \$12               | \$17<br>\$0        | \$12          |
|                  | New Accessory Purchase                             | \$896                | \$305               | \$108              | \$137              | \$549         |
|                  | Used Accessory Purchase                            | \$0                  | \$303<br>\$0        | \$100              | \$137              | \$049         |
|                  | Boat Insurance                                     | \$2,029              | \$871               | \$643              | \$429              | \$1,943       |
|                  | Boat Maintenance                                   | \$1,352              | \$152               | \$37               | \$63               | \$252         |
|                  | Boat Maintenance  Boat Registration                | \$999                | \$999               | \$0                | \$437              | \$1,436       |
|                  | Boat Storage                                       | \$468                | \$32                | \$174              | \$69               | \$275         |
|                  | Boat Purchase Fees                                 | \$14                 | \$9<br>\$9          | \$2                | \$3                | \$273<br>\$14 |
|                  | New Vehicle Purchase                               | \$10,646             |                     | \$8                | \$5<br>\$7         | \$32          |
|                  | Used Vehicle Purchase                              | \$70,040             |                     | \$106              | \$181              | \$754         |
|                  | Vehicle Insurance                                  | \$1,227              | \$527               | \$389              | \$259              | \$1,175       |
|                  | Vehicle Maintenance                                | \$597                | \$293               | \$369<br>\$77      | \$259<br>\$126     | \$1,175       |
|                  | Vehicle Purchase Fees                              | \$273                | \$176               | \$41               | \$126<br>\$66      | \$283         |
|                  | New Home Purchase                                  | \$0                  | \$176               | \$0                | \$0<br>\$0         | \$203<br>\$0  |
|                  | Second Home Insurance                              | \$0                  | \$0<br>\$0          | \$0                | \$0<br>\$0         | \$0           |
|                  | Second Home Maintenance                            | \$0                  | \$0<br>\$0          | \$0                | \$0<br>\$0         | \$0           |
|                  | Second Home Property Tax                           | \$0                  | \$0<br>\$0          | \$0                | \$0<br>\$0         | \$0           |
|                  | Second Home Property Tax  Second Home Purchase Fee | \$0                  | \$0<br>\$0          | \$0                | \$0<br>\$0         | \$0           |
|                  | Real Estate Commissions                            | \$0                  | \$0<br>\$0          | \$0<br>\$0         | \$0<br>\$0         | \$0           |
|                  |  | \$41,750             | + -                 | + -                | \$0<br>\$4,407     | \$16,580      |
| Total            | Total Annual                                       | \$41,750<br>\$61,922 | \$8,481<br>\$17,164 | \$3,691<br>\$6,000 | \$4,407<br>\$7,409 | \$10,580      |
| i otai           |  | \$61,922             | \$17,164            | \$6,090            | \$7,409            | \$30,664      |

Table 57. Total Income Generated in New Hampshire from Marine Recreational Fishing in 2006 (in thousands of dollars)

|                 | NH                       | Expenditures         | Direct Impact | Indirect Impact | Induced Impact     | Total Impac      |
|-----------------|--------------------------|----------------------|---------------|-----------------|--------------------|------------------|
| Impact Type     | Impact Category          | \$5,698              | \$1,205       | \$307           | \$379              | \$1,89           |
| Trip Impacts    | Private Transportation   |                      |               |                 |                    |                  |
|                 | Public Transportation    | \$20                 | \$8           | \$2             | \$3                | \$1              |
| [               | Auto Rental              | \$26                 | \$6           | \$3             | \$2                | \$               |
| [               | Food from Grocery Stores | \$1,989              | \$272         | \$80            | \$88               | \$44             |
| ĺ               | Food from Restaurants    | \$1,366              | \$476         | \$116           | \$148              | \$74             |
|                 | Lodging                  | \$1,094              | \$356         | \$120           | \$119              | \$59             |
|                 | Boat Fuel                | \$1,556              | \$329         | \$84            | \$103              | \$5              |
|                 | Boat & Equipment Rental  | \$17                 | \$6           | \$2             | \$2                |                  |
| ľ               | Charter Fees             | \$4,430              |               | \$467           | \$476              | \$2,3            |
| ľ               | Charter Crew Tips        | \$279                |               | \$29            | \$30               | \$1:             |
|                 | Catch Processing         | \$0                  | 7 -           | \$0             | \$0                |                  |
|                 | Access & Parking         | \$829                |               | \$114           | \$85               | \$4:             |
| ŀ               | Bait                     | \$1,405              | \$287         | \$75            | \$92               | \$4              |
| ŀ               | Ice                      | \$144                |               | \$6             | \$7                | \$               |
| ŀ               | Tackle Used on Trip      | \$1,228              |               | \$67            | \$85               | \$4              |
| ŀ               | Tournament Fees          | \$33                 |               | \$4             | \$65<br>\$4        | \$               |
| ŀ               | Gifts and Souvenirs      | \$58<br>\$58         |               | \$2             | \$3                | \$               |
|                 | Trip Total               | \$20,173             |               | Ψ2<br>\$1,478   | φ3<br>\$1,625      | \$8,1            |
| Durable Impacts | Tackle                   | \$3,625              |               | \$232           | \$204              | \$1,0            |
| Durable Impacts | Rods & Reels             | \$9,826              |               | \$628           | \$553              | \$2,7            |
| ŀ               |                          |                      |               | \$192           | \$169              | \$8              |
| ŀ               | Other Gear               | \$3,009              |               |                 |                    |                  |
| ŀ               | Camping Equipment        | \$1,197              | \$157         | \$55<br>*F      | \$53               | \$2              |
|                 | Binnoculars              | \$70                 |               | \$5<br>\$400    | \$5                | \$               |
|                 | Clothing                 | \$1,645              |               | \$102           | \$84               | \$4              |
|                 | Taxidermy                | \$276                |               | \$23            | \$41               | \$2              |
|                 | Magazine Subscriptions   | \$800                |               | \$32            | \$29               | \$1              |
|                 | Club Dues                | \$164                | \$53          | \$17            | \$18               | \$               |
| ļ               | License Fees             | \$384                | \$352         | \$0             | \$300              | \$6              |
|                 | New Boat Purchase        | \$1,289              |               | \$35            | \$45               | \$2              |
| ļ               | Used Boat Purchase       | \$0                  | T -           | \$0             | \$0                | :                |
| ļ               | New Canoe Purchase       | \$260                |               | \$7             | \$9                | \$               |
| ļ               | Used Canoe Purchase      | \$0                  |               | \$0             | \$0                |                  |
|                 | New Accessory Purchase   | \$896                | \$227         | \$69            | \$74               | \$3              |
|                 | Used Accessory Purchase  | \$0                  | \$0           | \$0             | \$0                |                  |
|                 | Boat Insurance           | \$2,029              | \$582         | \$351           | \$232              | \$1,1            |
|                 | Boat Maintenance         | \$1,352              | \$115         | \$23            | \$34               | \$1              |
|                 | Boat Registration        | \$999                | \$916         | \$0             | \$244              | \$1,1            |
| [               | Boat Storage             | \$468                | \$16          | \$131           | \$37               | \$1              |
|                 | Boat Purchase Fees       | \$14                 | \$6           | \$1             | \$2                |                  |
|                 | New Vehicle Purchase     | \$10,646             | \$9           | \$5             | \$4                | \$               |
|                 | Used Vehicle Purchase    | \$704                |               | \$63            | \$98               | \$4              |
|                 | Vehicle Insurance        | \$1,227              | \$352         | \$212           | \$140              | \$7              |
|                 | Vehicle Maintenance      | \$597                | \$224         | \$46            | \$68               | \$3              |
| ľ               | Vehicle Purchase Fees    | \$273                |               | \$28            | \$36               | \$1              |
| ľ               | New Home Purchase        | \$0                  |               | \$0             | \$0                | Ψ.               |
| ŀ               | Second Home Insurance    | \$0                  |               |                 | \$0                |                  |
| ŀ               | Second Home Maintenance  | \$0                  |               | \$0             | \$0                |                  |
| ŀ               | Second Home Property Tax | \$0                  |               | \$0             | \$0<br>\$0         |                  |
| ŀ               | Second Home Purchase Fee | \$0                  | T -           | \$0             | \$0<br>\$0         |                  |
| ŀ               | Real Estate Commissions  | \$0                  | \$0           | \$0<br>\$0      | \$0<br>\$0         |                  |
| -               | Total Annual             | \$41,750             |               | \$2,261         | \$2,480            | \$11,4           |
|                 | i Otal Allitual          | \$41,750<br>\$61,922 |               |                 | \$2,480<br>\$4,104 | \$11,4<br>\$19,5 |

Table 58. Total Employment Generated in New Hampshire from Marine Recreational Fishing in 2006 (employment is total jobs, expenditures are in thousands of dollars)

| ` •             | total jobs, expenditures are |            |     | Indiract Impact | Induced Impact | Total Impact |
|-----------------|------------------------------|------------|-----|-----------------|----------------|--------------|
| Impact Tune     |                              |            |     | munect impact   | Induced Impact | TOTAL IMPACT |
| Impact Type     | Impact Category              | \$5,698    | 24  | ·               | 10             | 41           |
| Trip Impacts    | Private Transportation       | <b>#20</b> | 0   | 0               | 0              | 0            |
|                 | Public Transportation        | \$20       |     | 0               |                | 0            |
|                 | Auto Rental                  | \$26       |     | 0               |                | 14           |
|                 | Food from Grocery Stores     | \$1,989    |     | 2               |                |              |
|                 | Food from Restaurants        | \$1,366    |     | 3               | 4              | 33           |
|                 | Lodging                      | \$1,094    |     | 3               | 3              | 21           |
|                 | Boat Fuel                    | \$1,556    |     | 2               | 3              | 11           |
|                 | Boat & Equipment Rental      | \$17       | 0   | 0               | -              | 0            |
|                 | Charter Fees                 | \$4,430    |     | 12              |                | 92           |
|                 | Charter Crew Tips            | \$279      | 4   | 1               | 1              | 6            |
|                 | Catch Processing             | \$0        |     | 0               |                | 0            |
|                 | Access & Parking             | \$829      |     | 3               |                | 15           |
|                 | Bait                         | \$1,405    |     | 2               | 3              | 16           |
|                 | Ice                          | \$144      |     | 0               |                | 1            |
|                 | Tackle Used on Trip          | \$1,228    | 10  | 1               | 2              | 14           |
|                 | Tournament Fees              | \$33       | 1   | 0               | -              | 1            |
|                 | Gifts and Souvenirs          | \$58       | 1   | 0               |                | 1            |
|                 | Trip Total                   | \$20,173   |     | 35              |                | 266          |
| Durable Impacts | Tackle                       | \$3,625    |     | 4               |                | 19           |
|                 | Rods & Reels                 | \$9,826    |     | 12              |                | 50           |
|                 | Other Gear                   | \$3,009    |     | 4               | 5              | 15           |
|                 | Camping Equipment            | \$1,197    | 4   | 1               | 1              | 6            |
|                 | Binnoculars                  | \$70       |     | 0               | 0              | 0            |
|                 | Clothing                     | \$1,645    |     | 2               | 2              | 12           |
|                 | Taxidermy                    | \$276      |     | 1               | 1              | 5            |
|                 | Magazine Subscriptions       | \$800      |     | 1               | 1              | 3            |
|                 | Club Dues                    | \$164      | 2   | 0               |                | 3            |
|                 | License Fees                 | \$384      |     | 0               | 6              | 12           |
|                 | New Boat Purchase            | \$1,289    |     | 1               | 1              | 9            |
|                 | Used Boat Purchase           | \$0        |     | 0               |                | 0            |
|                 | New Canoe Purchase           | \$260      |     | 0               |                | 2            |
|                 | Used Canoe Purchase          | \$0        |     | 0               |                | 0            |
|                 | New Accessory Purchase       | \$896      | 7   | 1               | 2              | 10           |
|                 | Used Accessory Purchase      | \$0        | 0   | 0               | 0              | 0            |
|                 | Boat Insurance               | \$2,029    | 8   | 5               | 6              | 19           |
|                 | Boat Maintenance             | \$1,352    | 1   | 0               |                | 3            |
|                 | Boat Registration            | \$999      | 16  | 0               | 6              | 22           |
|                 | Boat Storage                 | \$468      | 1   | 2               | 1              | 4            |
|                 | Boat Purchase Fees           | \$14       |     | 0               |                | 0            |
|                 | New Vehicle Purchase         | \$10,646   | 0   | 0               |                | 0            |
|                 | Used Vehicle Purchase        | \$704      |     | 1               | 3              | 10           |
|                 | Vehicle Insurance            | \$1,227    | 5   | 3               | 4              | 12           |
|                 | Vehicle Maintenance          | \$597      | 7   | 1               | 2              | 10           |
|                 | Vehicle Purchase Fees        | \$273      | 2   | 1               | 1              | 3            |
|                 | New Home Purchase            | \$0        |     | 0               | 0              | 0            |
|                 | Second Home Insurance        | \$0        | 0   | 0               | 0              | 0            |
|                 | Second Home Maintenance      | \$0        | 0   | 0               | 0              | 0            |
|                 | Second Home Property Tax     | \$0        | 0   | 0               | 0              | C            |
|                 | Second Home Purchase Fee     | \$0        | 0   | 0               | 0              | C            |
|                 | Real Estate Commissions      | \$0        |     | 0               | 0              | C            |
|                 | Total Annual                 | \$41,750   | 124 | 42              | 65             | 231          |
| Total           |                              | \$61,922   |     | 77              | 110            | 497          |

Table 59. Total Economic Impacts Generated in New Hampshire from Marine Recreational Fishing Trip Expenditures by Resident Status and Mode in 2006 (in thousands of dollars except employment is total jobs)

| N              | Н               | Expenditures (\$1,000) | Output (\$1,000) | Value Added (\$1,000) | Income (\$1,000) | Employment (Jobs) |
|----------------|-----------------|------------------------|------------------|-----------------------|------------------|-------------------|
| Fishing Mode   | Resident Status | \$3,640                | \$5,318          | \$3,118               | \$1,771          | 65                |
| Party/Charter  | Resident        |                        |                  |                       |                  |                   |
|                | Non-Resident    | \$3,680                | \$5,211          | \$3,052               | \$1,743          | 63                |
|                | Total           | \$7,320                | \$10,529         | \$6,169               | \$3,515          | 128               |
| Private/Rental | Resident Status | \$5,138                | \$5,096          | \$3,075               | \$1,763          | 49                |
|                | Resident        |                        |                  |                       |                  |                   |
|                | Non-Resident    | \$828                  | \$809            | \$494                 | \$280            | 7                 |
|                | Total           | \$5,966                | \$5,905          | \$3,569               | \$2,043          | 57                |
| Shore          | Resident Status | \$3,117                | \$3,212          | \$1,914               | \$1,132          | 35                |
|                | Resident        |                        |                  |                       |                  |                   |
|                | Non-Resident    | \$3,770                | \$4,124          | \$2,432               | \$1,433          | 46                |
|                | Total           | \$6,887                | \$7,336          | \$4,346               | \$2,565          | 81                |
| Total          | Resident Status | \$11,894               | \$13,626         | \$8,106               | \$4,667          | 149               |
|                | Resident        |                        |                  |                       |                  |                   |
|                | Non-Resident    | \$8,278                | \$10,144         | \$5,978               | \$3,456          | 116               |
|                | Total           | \$20,173               | \$23,770         | \$14,084              | \$8,123          | 266               |

Table 60. Federal and State Tax Impacts Generated in New Hampshire from Marine Recreational Fishing in 2006 (in thousands of dollars)

| Table ov. Federal and State 1                |                                      |         |       |                        |                            |                       |         |
|--|--------------------------------------|---------|-------|------------------------|----------------------------|-----------------------|---------|
| Category                                     | Entity                               |         |       | Household Expenditures | Enterprises (Corporations) | Indirect Business Tax |         |
| Transfers                                    | Enterprises (Corporations)           | \$17    |       |                        |                            |                       | \$17    |
| Enterprise Sub-Total                         | Enterprises (Corporations)           | \$17    |       |                        |                            |                       | \$17    |
| Corporate Profits Tax                        | Federal Government Non-Defense       |         |       |                        | \$746                      |                       | \$746   |
| Indirect Business Tax: Custom Duty           | Federal Government Non-Defense       |         |       |                        |                            | \$98                  |         |
| Indirect Business Tax: Excixe Tax            | Federal Government Non-Defense       |         |       |                        |                            | \$265                 |         |
| Indirect Business Tax: Fed Non Taxes         | Federal Government Non-Defense       |         |       |                        |                            | \$120                 | \$120   |
| Personal Tax: Estate and Gift Tax            | Federal Government Non-Defense       |         |       |                        |                            |                       |         |
| Personal Tax:Income Tax                      | Federal Government Non-Defense       |         |       | \$1,853                |                            |                       | \$1,853 |
| Personal Tax: Non Taxes (Fines-Fees)         | Federal Government Non-Defense       |         |       |                        |                            |                       |         |
| Social Insurance Tax-Employee Contribution   | Federal Government Non-Defense       | \$977   | \$103 |                        |                            |                       | \$1,080 |
| Social Insurance Tax-Employer Contribution   | Federal Government Non-Defense       | \$991   |       |                        |                            |                       | \$33    |
| Federal Non Defense Sub-Total                | Federal Government Non-Defense       | \$1,968 | \$103 | \$1,853                | \$746                      | \$484                 | \$5,154 |
| Corporate Profit Tax                         | State/Local Government Non-Education |         |       |                        |                            |                       | \$337   |
| Dividends                                    | State/Local Government Non-Education |         |       |                        |                            |                       | \$79    |
| Indirect Business Tax: Motor Vehicle License | State/Local Government Non-Education |         |       |                        |                            | \$29                  | \$29    |
| Indirect Business Tax: Other Taxes           | State/Local Government Non-Education |         |       |                        |                            | \$284                 | \$284   |
| Indirect Business Tax: Property Tax          | State/Local Government Non-Education |         |       |                        |                            | \$2,327               | \$2,327 |
| Indirect Business Tax: S/L Non Taxes         | State/Local Government Non-Education |         |       |                        |                            | \$80                  | \$80    |
| Indirect Business Tax: Sales Tax             | State/Local Government Non-Education |         |       |                        |                            | \$0                   | \$0     |
| Indirect Business Tax: Severance Tax         | State/Local Government Non-Education |         |       |                        |                            | \$0                   | \$0     |
| Personal Tax: Estate and Gift Tax            | State/Local Government Non-Education |         |       |                        |                            |                       |         |
| Personal Tax: Income Tax                     | State/Local Government Non-Education |         |       | \$27                   | 1.                         |                       | \$27    |
| Personal Tax: Motor Vehicle License          | State/Local Government Non-Education |         |       | \$20                   |                            |                       | \$20    |
| Personal Tax: Non Taxes (Fines-Fees)         | State/Local Government Non-Education |         |       | \$82                   |                            |                       | \$82    |
| Personal Tax: Other Tax (Fish/Hunt)          | State/Local Government Non-Education |         |       | \$12                   |                            |                       | \$12    |
| Personal Tax: Property Tax                   | State/Local Government Non-Education |         |       | \$18                   |                            |                       | \$18    |
| Social Insurance Tax-Employee Contribution   | State/Local Government Non-Education | \$8     |       |                        |                            |                       | \$8     |
| Social Insurance Tax-Employer Contribution   | State/Local Government Non-Education | \$33    |       |                        |                            |                       | \$33    |
| State/Local Sub-Total                        | State/Local Government Non-Education | \$41    |       | \$158                  | \$416                      |                       | \$3,335 |
| Total  | All                                  | \$2,027 | \$103 | \$2,011                | \$1,161                    | \$3,204               | \$8,506 |

|                        | xpenditures by Mode                              | and Neside                                       | ni Siaius III IV   |                | Resident Status    |        |  |  |
|------------------------|--|--|--------------------|----------------|--------------------|--------|--|--|
|                        | NJ   |  | Reside             |                | Non-Resident       |        |  |  |
|                        |  | T=   | Mean Expenditure   | Standard Error |                    |        |  |  |
| Expenditure Type       | Expenditure Category                             | Fishing Mode                                     | \$9.38             | 0.31           | \$18.10            | 0.88   |  |  |
| Trip Expenditures      | Private Transportation                           | Party/Charter<br>Private/Rental                  | \$8.47             | 0.31           | \$17.62            | 1.13   |  |  |
|                        |  | Shore  | \$8.72             | 0.46           |                    |        |  |  |
|                        | Public Transportation                            | Party/Charter                                    | \$0.02             | 0.01           |                    |        |  |  |
|                        |  | Private/Rental                                   | \$0.03             | 0.02           | \$0.00             |        |  |  |
|                        |  | Shore  | \$0.00             | 0              | \$0.00             |        |  |  |
|                        | Auto Rental                                      | Party/Charter                                    | \$0.01             | 0.01           | \$0.04             |        |  |  |
|                        |  | Private/Rental                                   | \$0.00             | 0              |                    |        |  |  |
|                        | Food from Crosswy Stores                         | Shore  | \$0.00             | 0 20           |                    |        |  |  |
|                        | Food from Grocery Stores                         | Party/Charter<br>Private/Rental                  | \$7.08<br>\$5.40   | 0.38<br>0.28   |                    |        |  |  |
|                        |  | Shore  | \$3.40<br>\$4.65   | 0.58           |                    |        |  |  |
|                        | Food from Restaurants                            | Party/Charter                                    | \$4.00             | 0.69           |                    |        |  |  |
|                        |  | Private/Rental                                   | \$2.42             | 0.36           |                    |        |  |  |
|                        |  | Shore  | \$2.70             | 0.35           | \$5.43             |        |  |  |
|                        | Lodging  | Party/Charter                                    | \$0.75             | 0.19           |                    |        |  |  |
|                        |  | Private/Rental                                   | \$0.34             | 0.2            |                    |        |  |  |
|                        | 5 15 1   | Shore  | \$1.44             | 0.47           |                    |        |  |  |
|                        | Boat Fuel  | Private/Rental                                   | \$16.12            | 0.91<br>0.02   |                    |        |  |  |
|                        | Boat & Equipment Rental                          | Party/Charter<br>Private/Rental                  | \$0.02<br>\$0.04   | 0.02           |                    |        |  |  |
|                        |  | Shore  | \$0.04             | 0.03           | \$0.23             |        |  |  |
|                        | Charter Fees                                     | Party/Charter                                    | \$54.19            | 4.78           |                    |        |  |  |
|                        | Charter Crew Tips                                | Party/Charter                                    | \$3.10             | 0.45           |                    |        |  |  |
|                        | Catch Processing                                 | Party/Charter                                    | \$0.02             | 0.01           |                    |        |  |  |
|                        |  | Private/Rental                                   | \$0.00             | 0              |                    |        |  |  |
|                        | A C D  | Shore  | \$0.00             | 0              |                    |        |  |  |
|                        | Access & Parking                                 | Party/Charter                                    | \$0.00             | 0.3            |                    |        |  |  |
|                        |  | Private/Rental<br>Shore                          | \$2.38<br>\$0.24   | 0.07           |                    |        |  |  |
|                        | Bait   | Party/Charter                                    | \$1.03             | 0.15           |                    |        |  |  |
|                        | 24.1   | Private/Rental                                   | \$7.04             | 0.34           |                    |        |  |  |
|                        |  | Shore  | \$5.72             | 1.06           |                    |        |  |  |
|                        | Ice  | Party/Charter                                    | \$0.54             | 0.05           | \$0.52             |        |  |  |
|                        |  | Private/Rental                                   | \$1.07             | 0.1            |                    |        |  |  |
|                        |  | Shore  | \$0.65             | 0.09           |                    |        |  |  |
|                        | Tackle Used on Trip                              | Party/Charter                                    | \$4.25             | 0.56           |                    |        |  |  |
|                        |  | Private/Rental                                   | \$3.20             | 0.4<br>0.5     |                    |        |  |  |
|                        | Tournament Fees                                  | Shore<br>Party/Charter                           | \$3.85<br>\$1.22   | 0.09           |                    |        |  |  |
|                        | Tournament rees                                  | Private/Rental                                   | \$0.01             | 0.01           |                    |        |  |  |
|                        |  | Shore  | \$0.07             | 0.04           |                    |        |  |  |
|                        | Gifts and Souvenirs                              | Party/Charter                                    | \$0.10             | 0.03           | \$1.31             | 0.29   |  |  |
|                        |  | Private/Rental                                   | \$0.03             | 0.02           |                    |        |  |  |
|                        |  | Shore  | \$0.01             | 0.01           |                    |        |  |  |
|                        | Trip Total                                       | Party/Charter                                    | \$85.71            | 7.74           |                    |        |  |  |
|                        |  | Private/Rental<br>Shore                          | \$46.54<br>\$28.05 | 3.27<br>3.63   | \$69.13<br>\$48.15 |        |  |  |
| Equipment Expenditures | Tackle   | Silore   | \$104.35           | 25.19          |                    |        |  |  |
| =quipinoni =xponunuio  | Rods & Reels                                     |  | \$162.83           | 22.67          |                    |        |  |  |
|                        | Other Gear                                       |  | \$64.71            | 10.62          |                    |        |  |  |
|                        | Camping Equipment                                |  | \$1.17             | 0.38           |                    |        |  |  |
|                        | Binnoculars                                      |  | \$1.69             | 0.47           | \$0.49             |        |  |  |
|                        | Clothing   | <b></b>  | \$34.53            | 4.93           |                    |        |  |  |
|                        | Taxidermy Magazina Subscriptions                 | <del> </del>                                     | \$3.67<br>\$15.88  | 1.39           | ψ0.10              |        |  |  |
|                        | Magazine Subscriptions Club Dues                 |  | \$7.60             | 1.00           |                    |        |  |  |
|                        | License Fees                                     | <del> </del>                                     | \$1.56             |                |                    |        |  |  |
|                        | New Boat Purchase                                |  | \$51.88            |                |                    |        |  |  |
|                        | Used Boat Purchase                               |  | \$0.80             | 0.41           | \$0.00             | (      |  |  |
|                        | New Canoe Purchase                               |  | \$0.00             | 0              |                    |        |  |  |
|                        | Used Canoe Purchase                              | <b>_</b>   | \$0.00             | 0              |                    |        |  |  |
|                        | New Accessory Purchase                           | <del>                                     </del> | \$34.44            | 5.77           |                    |        |  |  |
|                        | Used Accessory Purchase<br>Boat Insurance        | <del>                                     </del> | \$0.00<br>\$62.73  | 0<br>11.05     |                    |        |  |  |
|                        | Boat Insurance Boat Maintenance                  | <del>                                     </del> | \$44.79            |                |                    |        |  |  |
|                        | Boat Registration                                | <u> </u>   | \$14.53            | 2.9            |                    |        |  |  |
|                        | Boat Storage                                     | 1  | \$115.57           | 32.59          |                    |        |  |  |
|                        | Boat Purchase Fees                               |  | \$0.73             | 0.37           |                    | 0.0    |  |  |
|                        | New Vehicle Purchase                             |  | \$179.32           | 68.89          | \$183.80           | 107.94 |  |  |
|                        | Used Vehicle Purchase                            |  | \$66.22            | 53.99          |                    |        |  |  |
|                        | Vehicle Insurance                                | ļ  | \$68.47            | 23.12          |                    |        |  |  |
|                        | Vehicle Maintenance                              | <b>.</b>   | \$55.66            | 25.04          |                    |        |  |  |
|                        | Vehicle Purchase Fees                            | <b>_</b>   | \$14.39            | 9.58           |                    |        |  |  |
|                        | New Home Purchase                                | <del>                                     </del> | \$8.65<br>\$2.79   | 8.69<br>1.24   |                    |        |  |  |
|                        | Second Home Insurance<br>Second Home Maintenance | <del>                                     </del> | \$2.79             | 1.24<br>4.6    |                    |        |  |  |
|                        | Second Home Property Tax                         | <del>                                     </del> | \$6.32<br>\$1.04   | 0.88           |                    |        |  |  |
|                        | Second Home Purchase Fee                         | <del>                                     </del> | \$0.00             |                |                    |        |  |  |
|                        | Real Estate Commissions                          | <u> </u>   | \$0.52             | 0.52           |                    |        |  |  |
|                        | Total Annual                                     |  | \$1,128.84         |                |                    |        |  |  |

Table 62. Total Marine Recreational Fishing Expenditures in New Jersey by Resident Status in 2006 (in thousands of dollars)

| <del></del>              | ars)<br>NJ   |                                 | I  |  | Resider  | nt Status   |   |  |
|--------------------------|--|---------------------------------|--|--|--|---|---|--|
|                          |  |                                 |  | Resident   |  | N   | on-Resident   | 1  |
| Expenditure Type         | Expenditure Category   | Fishing Mode                    | Total Expenditure<br>\$3,245   | Lower Bound<br>\$1,985   | Upper Bound<br>\$4,504   | Total Expenditure<br>\$5,056  | Lower Bound<br>\$2,662  | Upper Bound<br>\$7,44  |
| Trip Expenditures        | Private Transportation   | Party/Charter                   | ψ0,2 10  | ψ1,000   | ψ1,00 i  | φο,οσο  | Ψ2,002  | Ψ.,  |
|                          |  | Private/Rental                  | \$25,072   | \$21,263   | \$28,881   | \$15,843  | \$12,386  | \$19,30  |
|                          | Public Transportation  | Shore<br>Party/Charter          | \$18,586<br>\$6  | \$15,095<br>\$0  | \$22,077<br>\$13   | \$9,445<br>\$9  | \$6,851<br>\$0  | \$12,03<br>\$2   |
|                          | r ubile Transportation   | Private/Rental                  | \$88   | \$0  | \$205  | \$0   | \$0   |  |
|                          |  | Shore                           | \$0  | \$0  | \$0  | \$0   | \$0   | \$   |
|                          | Auto Rental  | Party/Charter                   | \$2  | \$0  | \$6  | \$12  | \$0   | \$2  |
|                          |  | Private/Rental<br>Shore         | \$0<br>\$0   | \$0<br>\$0   | \$0<br>\$0   | \$0<br>\$18   | \$0<br>\$0  | \$<br>\$5  |
|                          | Food from Grocery Stores   | Party/Charter                   | \$2,447  | \$1,476  | \$3,419  | \$3,794   | \$1,896   | \$5,69   |
|                          | -  | Private/Rental                  | \$15,973   | \$13,280   | \$18,665   | \$8,993   | \$6,256   | \$11,73  |
|                          | Food from Restaurants  | Shore<br>Party/Charter          | \$9,908<br>\$1,381   | \$7,026<br>\$680   | \$12,790<br>\$2,083  | \$4,126<br>\$4,021  | \$2,533<br>\$1,680  | \$5,71<br>\$6,36   |
|                          | rood from Restaurants  | Private/Rental                  | \$7,155  | \$4,849  | \$9,461  | \$5,658   | \$3,479   | \$7,83   |
|                          |  | Shore                           | \$5,751  | \$4,054  | \$7,447  | \$3,642   | \$1,615   | \$5,67   |
|                          | Lodging  | Party/Charter                   | \$259  | \$96   | \$423  | \$4,270   | \$1,705   | \$6,83   |
|                          |  | Private/Rental                  | \$999<br>\$3,078   | \$0<br>\$1,056   | \$2,165<br>\$5,100   | \$2,352<br>\$7,895  | \$895<br>\$3,438  | \$3,80<br>\$12,35  |
|                          | Boat Fuel  | Shore<br>Private/Rental         | \$47,721   | \$39,429   | \$56,014   | \$16,458  | \$11,565  | \$21,35  |
|                          | Boat & Equipment Rental  | Party/Charter                   | \$8  | \$0  | \$21   | \$0   | \$0   | 9  |
|                          |  | Private/Rental                  | \$113  | \$0  | \$264  | \$228   | \$0   | \$49   |
|                          | Charter Food   | Shore<br>Party/Charter          | \$0<br>\$19.726  | \$0<br>\$10.800  | \$0<br>\$26.592  | \$0<br>\$16.204   | \$0   | \$24.03  |
|                          | Charter Fees Charter Crew Tips   | Party/Charter<br>Party/Charter  | \$18,736<br>\$1,073  | \$10,890<br>\$566  | \$26,582<br>\$1,579  | \$16,204<br>\$807   | \$8,384<br>\$408  | \$24,02<br>\$1,20  |
|                          | Catch Processing   | Party/Charter                   | \$5  | \$0  | \$11   | \$007   | \$0   | \$1,20   |
|                          | •  | Private/Rental                  | \$0  | \$0  | \$0  | \$0   | \$0   | \$   |
|                          | A C D . ! !  | Shore                           | \$0  | \$0  | \$0  | \$0   | \$0   | \$   |
|                          | Access & Parking   | Party/Charter<br>Private/Rental | \$1<br>\$7,058   | \$0<br>\$5,100   | \$2<br>\$9,015   | \$9<br>\$2,195  | \$1<br>\$1,301  | \$1<br>\$3,08  |
|                          |  | Shore                           | \$517  | \$210  | \$824  | \$117   | \$1,301   | \$23   |
|                          | Bait   | Party/Charter                   | \$357  | \$189  | \$526  | \$182   | \$78  | \$28   |
|                          |  | Private/Rental                  | \$20,849   | \$17,449   | \$24,248   | \$6,541   | \$4,900   | \$8,18   |
|                          | Ice  | Shore<br>Party/Charter          | \$12,195<br>\$188  | \$7,399<br>\$109   | \$16,990<br>\$266  | \$3,418<br>\$146  | \$2,331<br>\$68   | \$4,50<br>\$22   |
|                          | ice  | Private/Rental                  | \$3,166  | \$2,459  | \$3,873  | \$1,262   | \$832   | \$1,69   |
|                          |  | Shore                           | \$1,389  | \$951  | \$1,827  | \$351   | \$179   | \$52   |
|                          | Tackle Used on Trip  | Party/Charter                   | \$1,469  | \$793  | \$2,146  | \$738   | \$326   | \$1,15   |
|                          |  | Private/Rental<br>Shore         | \$9,457<br>\$8,203   | \$6,798<br>\$5,754   | \$12,117<br>\$10,652   | \$2,432<br>\$2,920  | \$1,523<br>\$1,557  | \$3,34<br>\$4,28   |
|                          | Tournament Fees  | Party/Charter                   | \$423  | \$250  | \$596  | \$2,920   | \$1,557   | \$31   |
|                          |  | Private/Rental                  | \$22   | \$0  | \$67   | \$24  | \$0   | \$7  |
|                          | Gifts and Souvenirs  | Shore                           | \$151  | \$0  | \$303  | \$0   | \$0   | \$   |
|                          |  | Party/Charter<br>Private/Rental | \$33<br>\$75   | \$7<br>\$0   | \$60<br>\$169  | \$367<br>\$154  | \$136<br>\$17   | \$59<br>\$29   |
|                          |  | Shore                           | \$29   | \$0  | \$70   | \$392   | \$0   | \$80   |
| quipment Expenditures    | Trip Total   | Party/Charter                   | \$29,635   | \$17,042   | \$42,235   | \$35,827  | \$17,453  | \$54,21  |
|                          |  | Private/Rental                  | \$137,749  | \$110,627  | \$165,144  | \$62,141  | \$43,155  | \$81,18  |
|                          | Mode Sub-Total   | Shore<br>All                    | \$59,807<br>\$227,190  | \$41,545<br>\$169,214  | \$78,082<br>\$285,461  | \$32,324<br>\$130,292   | \$18,505<br>\$79,113  | \$46,17<br>\$181,57  |
|                          | Tackle   |                                 | \$74,914   | \$38,465   | \$111,363  | \$22,142  | \$13,254  | \$31,03  |
|                          | Rods & Reels   |                                 | \$116,906  | \$82,270   | \$151,541  | \$28,769  | \$13,370  | \$44,16  |
|                          | Other Gear   |                                 | \$46,460   | \$30,594   | \$62,325   | \$11,025  | \$6,812   | \$15,23  |
|                          | Camping Equipment Binnoculars  |                                 | \$839<br>\$1,212   | \$299<br>\$535   | \$1,380<br>\$1,889   | \$799<br>\$236  | \$0<br>\$55   | \$1,78<br>\$41   |
|                          | Clothing   |                                 | \$24,792   | \$17,293   | \$32,290   | \$5,389   | \$2,683   | \$8,09   |
|                          | Taxidermy  |                                 | \$2,636  | \$664  | \$4,608  | \$50  | \$0   | \$14   |
|                          | Magazine Subscriptions   | 1                               | \$11,399<br>\$5,456  | \$8,440<br>\$2,571   | \$14,357   | \$6,591<br>\$495  | \$3,880<br>\$201  | \$9,30   |
|                          | Club Dues<br>License Fees  | 1                               | \$5,456<br>\$1,119   | \$2,571<br>\$62  | \$8,341<br>\$2,176   | \$485<br>\$1,267  | \$201<br>\$361  | \$77<br>\$2,17   |
|                          | New Boat Purchase  |                                 | \$37,250   | \$14,388   | \$60,111   | \$0   | \$0   | Ψ2,17  |
|                          | Used Boat Purchase   |                                 | \$578  | \$5  | \$1,151  | \$0   | \$0   |  |
|                          | New Canoe Purchase   |                                 | \$0<br>\$0   | \$0<br>\$0   | \$0<br>\$0   | \$347   | \$0   |  |
|                          | Used Canoe Purchase<br>New Accessory Purchase  | +                               | \$0<br>\$24,729  | \$0<br>\$16,133  | \$0<br>\$33,325  | \$0<br>\$908  | \$0<br>\$282  |  |
|                          | Used Accessory Purchase  | 1                               | \$0  | \$10,133   | \$0  | \$0   | \$0   |  |
|                          | Boat Insurance   |                                 | \$45,034   | \$28,651   | \$61,418   | \$1,652   | \$37  | \$3,26   |
|                          |  |                                 | \$32,157   | \$14,864   | \$49,450   | \$532<br>\$267  | \$0   |  |
|                          | Boat Maintenance   |                                 |  |  |  |   |   |  |
|                          | Boat Maintenance<br>Boat Registration  |                                 | \$10,433   | \$6,179<br>\$36,185  | \$14,688<br>\$129,759  |   | \$5<br>\$0  |  |
|                          | Boat Maintenance   |                                 |  | \$6,179<br>\$36,185<br>\$9   | \$14,688<br>\$129,759<br>\$1,042   | \$16,208<br>\$15,208  | \$0<br>\$0  | \$38,39  |
|                          | Boat Maintenance<br>Boat Registration<br>Boat Storage<br>Boat Purchase Fees<br>New Vehicle Purchase  |                                 | \$10,433<br>\$82,972<br>\$526<br>\$128,744   | \$36,185<br>\$9<br>\$30,819  | \$129,759<br>\$1,042<br>\$226,669  | \$16,208<br>\$5<br>\$88,385   | \$0<br>\$0<br>\$0   | \$38,39<br>\$190,72  |
|                          | Boat Maintenance Boat Registration Boat Storage Boat Purchase Fees New Vehicle Purchase Used Vehicle Purchase  |                                 | \$10,433<br>\$82,972<br>\$526<br>\$128,744<br>\$47,542   | \$36,185<br>\$9<br>\$30,819<br>\$0   | \$129,759<br>\$1,042<br>\$226,669<br>\$123,581   | \$16,208<br>\$5<br>\$88,385<br>\$577  | \$0<br>\$0<br>\$0<br>\$0  | \$38,39<br>\$7<br>\$190,72<br>\$1,77   |
|                          | Boat Maintenance Boat Registration Boat Storage Boat Purchase Fees New Vehicle Purchase Used Vehicle Purchase Vehicle Insurance  |                                 | \$10,433<br>\$82,972<br>\$526<br>\$128,744<br>\$47,542<br>\$49,160   | \$36,185<br>\$9<br>\$30,819<br>\$0<br>\$16,183   | \$129,759<br>\$1,042<br>\$226,669<br>\$123,581<br>\$82,136   | \$16,208<br>\$5<br>\$88,385<br>\$577<br>\$576   | \$0<br>\$0<br>\$0<br>\$0<br>\$0   | \$38,39<br>\$190,72<br>\$1,77<br>\$1,58  |
|                          | Boat Maintenance Boat Registration Boat Storage Boat Purchase Fees New Vehicle Purchase Used Vehicle Purchase Vehicle Insurance Vehicle Maintenance  |                                 | \$10,433<br>\$82,972<br>\$526<br>\$128,744<br>\$47,542<br>\$49,160<br>\$39,961   | \$36,185<br>\$9<br>\$30,819<br>\$0<br>\$16,183<br>\$4,484  | \$129,759<br>\$1,042<br>\$226,669<br>\$123,581<br>\$82,136<br>\$75,439   | \$16,208<br>\$5<br>\$88,385<br>\$577<br>\$576<br>\$1,889  | \$0<br>\$0<br>\$0<br>\$0<br>\$0<br>\$0  | \$38,39<br>\$190,72<br>\$1,77<br>\$1,58<br>\$4,50  |
|                          | Boat Maintenance Boat Registration Boat Storage Boat Purchase Fees New Vehicle Purchase Used Vehicle Purchase Vehicle Insurance Vehicle Maintenance Vehicle Purchase Fees New Home Purchase  |                                 | \$10,433<br>\$82,972<br>\$526<br>\$128,744<br>\$47,542<br>\$49,160<br>\$39,961<br>\$10,329<br>\$6,207                                | \$36,185<br>\$9<br>\$30,819<br>\$0<br>\$16,183<br>\$4,484<br>\$0                                       | \$129,759<br>\$1,042<br>\$226,669<br>\$123,581<br>\$82,136<br>\$75,439<br>\$23,844<br>\$18,442   | \$16,208<br>\$5<br>\$88,385<br>\$577<br>\$576<br>\$1,888<br>\$3,064<br>\$7,438                                  | \$0<br>\$0<br>\$0<br>\$0<br>\$0<br>\$0<br>\$0<br>\$0  | \$38,39<br>\$190,72<br>\$1,7<br>\$1,5<br>\$4,5<br>\$6,6<br>\$22,12   |
|                          | Boat Maintenance Boat Registration Boat Storage Boat Purchase Fees New Vehicle Purchase Used Vehicle Purchase Vehicle Insurance Vehicle Maintenance Vehicle Purchase Fees New Home Purchase Second Home Insurance  |                                 | \$10,433<br>\$82,972<br>\$526<br>\$128,744<br>\$47,542<br>\$49,160<br>\$39,961<br>\$10,329<br>\$6,207                                | \$36,185<br>\$9<br>\$30,819<br>\$0<br>\$116,183<br>\$4,484<br>\$0<br>\$0                               | \$129,759<br>\$1,042<br>\$226,669<br>\$123,581<br>\$82,136<br>\$75,439<br>\$23,844<br>\$18,442   | \$16,208<br>\$5<br>\$88,385<br>\$577<br>\$576<br>\$1,888<br>\$3,064<br>\$7,438<br>\$1,886                       | \$0<br>\$0<br>\$0<br>\$0<br>\$0<br>\$0<br>\$0<br>\$0<br>\$0<br>\$0<br>\$0<br>\$0<br>\$0<br>\$ | \$38,39<br>\$190,72<br>\$1,7<br>\$1,5<br>\$4,5<br>\$6,6<br>\$22,12<br>\$3,9                                      |
|                          | Boat Maintenance Boat Registration Boat Storage Boat Purchase Fees New Vehicle Purchase Used Vehicle Insurance Vehicle Maintenance Vehicle Purchase Fees New Home Purchase Second Home Insurance   |                                 | \$10,433<br>\$82,972<br>\$526<br>\$128,744<br>\$47,542<br>\$49,160<br>\$39,961<br>\$10,329<br>\$6,207<br>\$2,000                     | \$36,185<br>\$9<br>\$30,819<br>\$0<br>\$16,183<br>\$4,484<br>\$0<br>\$0<br>\$237<br>\$0                | \$129,759<br>\$1,042<br>\$226,669<br>\$123,581<br>\$82,136<br>\$75,439<br>\$23,844<br>\$18,442<br>\$3,763<br>\$12,473                        | \$16,208<br>\$5<br>\$88,385<br>\$577<br>\$576<br>\$1,889<br>\$3,064<br>\$7,438<br>\$1,886<br>\$5,443            | \$0<br>\$0<br>\$0<br>\$0<br>\$0<br>\$0<br>\$0<br>\$0<br>\$0<br>\$0<br>\$0<br>\$0<br>\$0<br>\$ | \$38,39<br>\$190,77<br>\$1,77<br>\$1,56<br>\$4,50<br>\$6,60<br>\$22,12<br>\$3,90<br>\$10,82                      |
|                          | Boat Maintenance Boat Registration Boat Storage Boat Purchase Fees New Vehicle Purchase Used Vehicle Purchase Vehicle Insurance Vehicle Maintenance Vehicle Maintenance Vehicle Purchase Fees New Home Purchase Second Home Insurance Second Home Maintenance Second Home Property Tax |                                 | \$10,433<br>\$82,972<br>\$526<br>\$128,744<br>\$47,542<br>\$49,160<br>\$39,961<br>\$10,329<br>\$6,207<br>\$2,000<br>\$5,973<br>\$744 | \$36,185<br>\$9<br>\$30,819<br>\$0<br>\$16,183<br>\$4,484<br>\$0<br>\$0<br>\$237<br>\$0                | \$129,759<br>\$1,042<br>\$226,669<br>\$123,581<br>\$82,136<br>\$75,439<br>\$23,844<br>\$18,442<br>\$3,763<br>\$12,473                        | \$16,208<br>\$5<br>\$88,385<br>\$577<br>\$576<br>\$1,889<br>\$3,064<br>\$7,438<br>\$1,886<br>\$5,411<br>\$6,630 | \$0<br>\$0<br>\$0<br>\$0<br>\$0<br>\$0<br>\$0<br>\$0<br>\$0<br>\$0<br>\$0<br>\$0<br>\$0<br>\$ | \$38,35<br>\$190,72<br>\$1,71<br>\$1,56<br>\$4,50<br>\$6,61<br>\$22,12<br>\$3,91<br>\$10,82<br>\$15,38           |
|                          | Boat Maintenance Boat Registration Boat Storage Boat Purchase Fees New Vehicle Purchase Used Vehicle Insurance Vehicle Maintenance Vehicle Purchase Fees New Home Purchase Second Home Insurance   |                                 | \$10,433<br>\$82,972<br>\$526<br>\$128,744<br>\$47,542<br>\$49,160<br>\$39,961<br>\$10,329<br>\$6,207<br>\$2,000                     | \$36,185<br>\$9<br>\$30,819<br>\$0<br>\$16,183<br>\$4,484<br>\$0<br>\$0<br>\$237<br>\$0                | \$129,759<br>\$1,042<br>\$226,669<br>\$123,581<br>\$82,136<br>\$75,439<br>\$23,844<br>\$18,442<br>\$3,763<br>\$12,473                        | \$16,208<br>\$5<br>\$88,385<br>\$577<br>\$576<br>\$1,889<br>\$3,064<br>\$7,438<br>\$1,886<br>\$5,443            | \$0<br>\$0<br>\$0<br>\$0<br>\$0<br>\$0<br>\$0<br>\$0<br>\$0<br>\$0<br>\$0<br>\$0<br>\$0<br>\$ | \$38,39<br>\$190,72<br>\$1,71<br>\$1,58<br>\$4,50<br>\$6,61<br>\$22,12<br>\$3,91<br>\$10,82<br>\$15,38<br>\$8,78 |
| state Total Expenditures | Boat Maintenance Boat Registration Boat Storage Boat Purchase Fees New Vehicle Purchase Used Vehicle Purchase Vehicle Insurance Vehicle Maintenance Vehicle Purchase Fees New Home Purchase Second Home Insurance Second Home Purchase   |                                 | \$10,433<br>\$82,972<br>\$526<br>\$128,744<br>\$47,542<br>\$49,160<br>\$39,961<br>\$10,329<br>\$6,207<br>\$2,000<br>\$5,973<br>\$744 | \$36,185<br>\$39<br>\$30,819<br>\$0<br>\$16,183<br>\$4,484<br>\$0<br>\$0<br>\$0<br>\$237<br>\$0<br>\$0 | \$129,759<br>\$1,042<br>\$226,669<br>\$123,581<br>\$82,136<br>\$75,439<br>\$23,844<br>\$18,442<br>\$3,763<br>\$12,473<br>\$1,986<br>\$90,584 | \$16,208<br>\$5<br>\$88,385<br>\$577<br>\$576<br>\$1,889<br>\$3,064<br>\$7,438<br>\$1,886<br>\$5,413<br>\$6,630 | \$0<br>\$0<br>\$0<br>\$0<br>\$0<br>\$0<br>\$0<br>\$0<br>\$0<br>\$0<br>\$0<br>\$0<br>\$0<br>\$ | \$38,39<br>\$190,72<br>\$1,71<br>\$1,58<br>\$4,50<br>\$6,61<br>\$22,12<br>\$3,91<br>\$10,82<br>\$15,38<br>\$8,78 |

121

Table 63. Total Economic Impacts Generated in New Jersey from Marine Recreational Fishing Expenditures by Resident Status in 2006 (in thousands of dollars except employment is total jobs)

| NJ                    | ·                      | Expenditures | Direct Impact | Indirect Impact | Induced Impact | Total Impact |
|-----------------------|------------------------|--------------|---------------|-----------------|----------------|--------------|
| Impact Type           | Resident Status        | \$1,037,634  | \$716,289     | \$261,593       | \$245,337      | \$1,223,218  |
| Output (\$1,000)      | Resident               |              |               |                 |                |              |
|                       | Non-Resident           | \$354,097    | \$234,699     | \$79,528        | \$71,257       | \$385,483    |
|                       | Total                  | \$1,391,731  | \$950,988     | \$341,120       | \$316,593      | \$1,608,701  |
| Value Added (\$1,000) | Resident Status        | \$1,037,634  | \$331,105     | \$150,890       | \$150,486      | \$632,481    |
|                       | Resident               |              |               |                 |                |              |
|                       | Non-Resident           | \$354,097    | \$110,178     | \$43,403        | \$44,294       | \$197,875    |
|                       | Total                  | \$1,391,731  | \$441,282     | \$194,293       | \$194,780      | \$830,356    |
| Income (\$1,000)      | Resident Status        | \$1,037,634  | \$227,725     | \$97,047        | \$81,738       | \$406,510    |
|                       | Resident               |              |               |                 |                |              |
|                       | Non-Resident           | \$354,097    | \$63,963      | \$28,163        | \$24,636       | \$116,762    |
|                       | Total                  | \$1,391,731  | \$291,688     | \$125,210       | \$106,374      | \$523,272    |
| Employment (Jobs)     | <b>Resident Status</b> | \$1,037,634  | 4,139         | 1,484           | 1,792          | 7,415        |
|                       | Resident               |              |               |                 |                |              |
|                       | Non-Resident           | \$354,097    | 1,402         | 471             | 527            | 2,399        |
|                       | Total                  | \$1,391,731  | 5,541         | 1,955           | 2,318          | 9,814        |

Table 64. Total Sales/Output Generated in New Jersey from Marine Recreational Fishing in 2006 (in thousands of dollars)

|                 | NJ                       | Expenditures        | Direct Impact | Indirect Impact  | Induced Impact   | Total Impact        |
|-----------------|--------------------------|---------------------|---------------|------------------|------------------|---------------------|
| Impact Type     | Impact Category          | \$77,246            | \$72,990      | \$20,852         | \$17,690         | \$111,532           |
| Trip Impacts    | Private Transportation   |                     |               |                  |                  |                     |
|                 | Public Transportation    | \$104               | \$104         | \$38             | \$45             | \$187               |
|                 | Auto Rental              | \$32                | \$32          | \$13             | \$10             | \$54                |
|                 | Food from Grocery Stores | \$45,241            | \$20,778      | \$7,691          | \$7,386          | \$35,856            |
|                 | Food from Restaurants    | \$27,609            | \$27,609      | \$10,321         | \$9,720          | \$47,650            |
|                 | Lodging                  | \$18,854            | \$18,854      | \$6,891          | \$6,670          | \$32,415            |
|                 | Boat Fuel                | \$64,180            |               | \$17,326         | \$14,695         | \$92,664            |
|                 | Boat & Equipment Rental  | \$349               |               | \$120            | \$124            | \$593               |
|                 | Charter Fees             | \$34,940            | \$34,940      | \$12,024         | \$12,382         | \$59,346            |
|                 | Charter Crew Tips        | \$1,880             |               | \$647            | \$666            | \$3,193             |
|                 | Catch Processing         | \$5                 | \$5           | \$2              | \$2              | \$9                 |
|                 | Access & Parking         | \$9,896             |               | \$3,722          | \$3,409          | \$17,026            |
|                 | Bait                     | \$43,542            | \$19,316      | \$7,719          | \$8,448          | \$35,483            |
|                 | Ice                      | \$6,502             | \$2,587       | \$891            | \$989            | \$4,468             |
|                 | Tackle Used on Trip      | \$25,221            | \$13,637      | \$4,632          | \$5,634          | \$23,902            |
|                 | Tournament Fees          | \$833               |               | \$287            | \$295            | \$1,416             |
|                 | Gifts and Souvenirs      | \$1,050             | \$363         | \$84             | \$172            | \$619               |
|                 | Trip Total               | \$357,483           | \$284,816     | \$93,260         | \$88,337         | \$466,413           |
| Durable Impacts | Tackle                   | \$97,056            |               | \$20,760         |                  | \$92,999            |
|                 | Rods & Reels             | \$145,675           |               | \$31,160         | \$29,657         | \$139,585           |
|                 | Other Gear               | \$57,485            |               | \$12,296         | \$11,703         | \$55,081            |
|                 | Camping Equipment        | \$1,639             |               | \$299<br>\$422   | \$259            | \$1,354             |
|                 | Binnoculars              | \$1,448             |               | \$433<br>\$8,365 | \$393<br>\$6,520 | \$1,960<br>\$34,939 |
|                 | Clothing<br>Taxidermy    | \$30,180<br>\$2,686 |               | \$1,634          | \$878            | \$5,198             |
|                 | Magazine Subscriptions   | \$17,989            |               | \$2,712          | \$2,666          | \$12,927            |
|                 | Club Dues                | \$5,941             | \$5,941       | \$2,045          | \$2,000          | \$10,091            |
|                 | License Fees             | \$2,386             |               | \$0              | \$2,899          | \$4,018             |
|                 | New Boat Purchase        | \$37,250            |               | \$3,493          | \$4,311          | \$18,398            |
|                 | Used Boat Purchase       | \$578               |               | \$174            | \$257            | \$1,008             |
|                 | New Canoe Purchase       | \$347               | \$99          | \$33             | \$40             | \$172               |
|                 | Used Canoe Purchase      | \$0                 | \$0           | \$0              | \$0              | \$0                 |
|                 | New Accessory Purchase   | \$25,637            | \$17,865      | \$7,606          | \$6,764          | \$32,236            |
|                 | Used Accessory Purchase  | \$0                 |               | \$0              | \$0              | \$0                 |
|                 | Boat Insurance           | \$46,687            | \$46,687      | \$19,434         | \$17,191         | \$83,312            |
|                 | Boat Maintenance         | \$32,690            | \$9,297       | \$3,243          | \$2,302          | \$14,842            |
|                 | Boat Registration        | \$10,701            | \$10,433      | \$0              | \$7,582          | \$18,015            |
|                 | Boat Storage             | \$99,180            | \$99,180      | \$52,051         | \$29,649         | \$180,881           |
|                 | Boat Purchase Fees       | \$531               | \$531         | \$154            | \$223            | \$908               |
|                 | New Vehicle Purchase     | \$217,129           | \$68,264      | \$17,904         | \$9,020          | \$95,187            |
|                 | Used Vehicle Purchase    | \$48,119            |               | \$14,466         | \$21,371         | \$83,957            |
|                 | Vehicle Insurance        | \$49,736            |               | \$20,703         | \$18,313         | \$88,752            |
|                 | Vehicle Maintenance      | \$41,851            | \$41,851      | \$10,423         | \$15,609         | \$67,882            |
|                 | Vehicle Purchase Fees    | \$13,393            | \$13,393      | \$3,883          | \$5,635          | \$22,911            |
|                 | New Home Purchase        | \$13,646            |               | \$5,513          | \$5,324          | \$24,483            |
|                 | Second Home Insurance    | \$3,886             |               | \$1,618          | \$1,432          | \$6,935             |
|                 | Second Home Maintenance  | \$11,386            |               | \$4,223          | \$4,496          | \$20,105            |
|                 | Second Home Property Tax | \$7,374             | \$7,374       | \$693            | \$202            | \$8,268             |
|                 | Second Home Purchase Fee | \$3,966             |               |                  | \$108            | \$4,447             |
|                 | Real Estate Commissions  | \$7,679             |               | \$2,173          | \$1,587          | \$11,439            |
| T-4 1           | Total Annual             | \$1,034,248         |               | \$247,860        | \$228,256        | \$1,142,289         |
| Total           |                          | \$1,391,731         | \$950,988     | \$341,120        | \$316,593        | \$1,608,701         |

Table 65. Total Value-Added Generated in New Jersey from Marine Recreational Fishing in 2006 (in thousands of dollars)

|                 | NJ                       | Expenditures | Direct Impact | Indirect Impact | Induced Impact | Total Impact |
|-----------------|--------------------------|--------------|---------------|-----------------|----------------|--------------|
| Impact Type     | Impact Category          | \$77,246     | \$32,677      | \$10,130        | \$10,850       | \$53,657     |
| Trip Impacts    | Private Transportation   |              |               |                 |                |              |
|                 | Public Transportation    | \$104        |               | \$19            | \$27           | \$109        |
|                 | Auto Rental              | \$32         | \$17          | \$7             | \$6            | \$30         |
|                 | Food from Grocery Stores | \$45,241     | \$11,358      | \$4,240         | \$4,530        | . ,          |
|                 | Food from Restaurants    | \$27,609     | \$14,066      | \$5,255         | \$5,962        | \$25,283     |
|                 | Lodging                  | \$18,854     | \$11,470      | \$3,981         | \$4,091        | \$19,541     |
|                 | Boat Fuel                | \$64,180     | \$27,149      | \$8,417         | \$9,014        | \$44,580     |
|                 | Boat & Equipment Rental  | \$349        | \$215         | \$68            | \$76           | \$359        |
|                 | Charter Fees             | \$34,940     | \$21,489      | \$6,812         | \$7,594        | \$35,895     |
|                 | Charter Crew Tips        | \$1,880      | \$1,156       | \$367           | \$409          | \$1,931      |
|                 | Catch Processing         | \$5          | \$3           | \$1             | \$1            | \$5          |
|                 | Access & Parking         | \$9,896      | \$5,569       | \$2,126         | \$2,091        | \$9,786      |
|                 | Bait                     | \$43,542     | \$11,314      | \$4,075         | \$5,182        | \$20,571     |
|                 | Ice                      | \$6,502      | \$1,614       | \$514           | \$607          | \$2,735      |
|                 | Tackle Used on Trip      | \$25,221     | \$8,637       | \$2,729         | \$3,455        | \$14,821     |
|                 | Tournament Fees          | \$833        | \$513         | \$162           | \$181          | \$856        |
|                 | Gifts and Souvenirs      | \$1,050      | \$272         | \$50            | \$106          | \$428        |
|                 | Trip Total               | \$357,483    | \$147,582     | \$48,951        | \$54,181       | \$250,715    |
| Durable Impacts | Tackle                   | \$97,056     | \$21,820      | \$11,234        | \$12,120       | \$45,174     |
|                 | Rods & Reels             | \$145,675    | \$32,750      | \$16,862        | \$18,191       | \$67,803     |
|                 | Other Gear               | \$57,485     | \$12,923      | \$6,654         | \$7,178        | \$26,756     |
|                 | Camping Equipment        | \$1,639      | \$273         | \$164           | \$159          | \$596        |
|                 | Binnoculars              | \$1,448      | \$619         | \$235           | \$241          | \$1,096      |
|                 | Clothing                 | \$30,180     | \$6,878       | \$4,731         | \$3,999        | \$15,608     |
|                 | Taxidermy                | \$2,686      | \$665         | \$1,014         | \$539          | \$2,217      |
|                 | Magazine Subscriptions   | \$17,989     | \$3,848       | \$1,502         | \$1,635        | \$6,985      |
|                 | Club Dues                | \$5,941      | \$3,654       | \$1,158         | \$1,291        | \$6,103      |
|                 | License Fees             | \$2,386      | \$2,386       | \$0             | \$2,268        | \$4,654      |
|                 | New Boat Purchase        | \$37,250     | \$6,646       | \$2,036         | \$2,644        | \$11,326     |
|                 | Used Boat Purchase       | \$578        | \$391         | \$103           | \$157          | \$651        |
|                 | New Canoe Purchase       | \$347        | \$62          | \$19            | \$25           | \$106        |
|                 | Used Canoe Purchase      | \$0          | \$0           | \$0             | \$0            | \$0          |
|                 | New Accessory Purchase   | \$25,637     | \$8,626       | \$3,993         | \$4,149        | \$16,768     |
|                 | Used Accessory Purchase  | \$0          | \$0           | \$0             | \$0            | \$0          |
|                 | Boat Insurance           | \$46,687     | \$22,545      | \$14,109        | \$10,545       | \$47,199     |
|                 | Boat Maintenance         | \$32,690     | \$2,798       | \$1,587         | \$1,412        | \$5,798      |
|                 | Boat Registration        | \$10,701     | \$10,701      | \$0             | \$4,754        | \$15,455     |
|                 | Boat Storage             | \$99,180     |               | \$30,469        | \$18,186       |              |
|                 | Boat Purchase Fees       | \$531        | \$354         | \$94            | \$137          | \$585        |
|                 | New Vehicle Purchase     | \$217,129    | \$8,540       | \$9,207         | \$5,532        | \$23,279     |
|                 | Used Vehicle Purchase    | \$48,119     |               | \$8,578         | \$13,109       | \$54,256     |
|                 | Vehicle Insurance        | \$49,736     |               | \$15,030        | \$11,233       | \$50,281     |
|                 | Vehicle Maintenance      | \$41,851     | \$22,243      | \$5,873         | \$9,574        | \$37,689     |
|                 | Vehicle Purchase Fees    | \$13,393     | \$8,945       | \$2,373         | \$3,456        | \$14,774     |
|                 | New Home Purchase        | \$13,646     |               | \$3,067         | \$3,266        |              |
|                 | Second Home Insurance    | \$3,886      |               |                 | \$878          |              |
|                 | Second Home Maintenance  | \$11,386     |               | \$2,140         | \$2,758        | \$9,569      |
|                 | Second Home Property Tax | \$7,374      | \$6,584       | \$402           | \$124          | \$7,110      |
|                 | Second Home Purchase Fee | \$3,966      |               | \$216           | \$67           | \$3,824      |
|                 | Real Estate Commissions  | \$7,679      | \$5,389       | \$1,317         | \$973          | \$7,679      |
|                 | Total Annual             | \$1,034,248  |               |                 | \$140,598      | \$579,641    |
| Total           |                          | \$1,391,731  | \$441,282     | \$194,293       | \$194,780      | \$830,356    |

Table 66. Total Income Generated in New Jersey from Marine Recreational Fishing in 2006 (in thousands of dollars)

| ĺ               | NJ                       | Expenditures         | Direct Impact      | Indirect Impact                       | Induced Impact        | Total Impact       |
|-----------------|--------------------------|----------------------|--------------------|---------------------------------------|-----------------------|--------------------|
| Impact Type     | Impact Category          | \$77,246             | \$16,969           | \$6,482                               | \$5,894               | \$29,345           |
| Trip Impacts    | Private Transportation   | 1                    | + -,               | , , , , , , , , , , , , , , , , , , , | +-,,,,                | , .,               |
|                 | Public Transportation    | \$104                | \$47               | \$13                                  | \$15                  | \$74               |
|                 | Auto Rental              | \$32                 | \$9                | \$4                                   | \$3                   | \$17               |
|                 | Food from Grocery Stores | \$45,241             | \$7,116            | \$2,698                               | \$2,461               | \$12,275           |
|                 | Food from Restaurants    | \$27,609             | \$9,910            | \$3,050                               | \$3,238               | \$16,198           |
|                 | Lodging                  | \$18,854             | \$6,463            | \$2,430                               | \$2,222               | \$11,115           |
|                 | Boat Fuel                | \$64,180             | \$14,099           | \$5,386                               | \$4,896               | \$24,381           |
|                 | Boat & Equipment Rental  | \$349                | \$121              | \$43                                  | \$41                  | \$205              |
|                 | Charter Fees             | \$34,940             | \$12,074           | \$4,346                               | \$4,125               | \$20,545           |
|                 | Charter Crew Tips        | \$1,880              | \$650              | \$234                                 | \$222                 | \$1,105            |
|                 | Catch Processing         | \$5                  | \$2                | \$1                                   | \$1                   | \$3                |
|                 | Access & Parking         | \$9,896              | \$3,105            | \$1,415                               | \$1,136               | \$5,656            |
|                 | Bait                     | \$43,542             | \$8,496            | \$2,680                               | \$2,815               | \$13,991           |
|                 | Ice                      | \$6,502              | \$990              | \$324                                 | \$330                 | \$1,644            |
|                 | Tackle Used on Trip      | \$25,221             | \$5,773            | \$1,734                               | \$1,877               | \$9,384            |
|                 | Tournament Fees          | \$833                | \$288              | \$104                                 | \$98                  | \$490              |
|                 | Gifts and Souvenirs      | \$1,050              | \$196              | \$31                                  | \$57                  | \$285              |
|                 | Trip Total               | \$357,483            | \$86,308           | \$30,974                              | \$29,431              | \$146,713          |
| Durable Impacts | Tackle                   | \$97,056             | \$18,484           | \$7,292                               | \$6,583               | \$32,360           |
|                 | Rods & Reels             | \$145,675            | \$27,744           | \$10,945                              | \$9,881               | \$48,569           |
|                 | Other Gear               | \$57,485             | \$10,948           | \$4,319                               | \$3,899               | \$19,166           |
|                 | Camping Equipment        | \$1,639              | \$240              | \$105                                 | \$86                  | \$432              |
|                 | Binnoculars              | \$1,448              | \$356              | \$158                                 | \$131                 | \$645              |
|                 | Clothing                 | \$30,180             | \$5,726            | \$2,931                               | \$2,172               | \$10,829           |
|                 | Taxidermy                | \$2,686              | \$573              | \$580                                 | \$293                 | \$1,446            |
|                 | Magazine Subscriptions   | \$17,989             | \$2,571            | \$948                                 | \$888                 | \$4,407            |
|                 | Club Dues                | \$5,941              | \$2,053            | \$739                                 | \$701                 | \$3,493            |
|                 | License Fees             | \$2,386              | \$2,188            | \$0                                   | \$1,705               | \$3,893            |
|                 | New Boat Purchase        | \$37,250             | \$4,456            | \$1,283                               | \$1,436               | \$7,176            |
|                 | Used Boat Purchase       | \$578                | \$276              | \$65                                  | \$85                  | \$426              |
|                 | New Canoe Purchase       | \$347                | \$42               | \$12                                  | \$13                  | \$67               |
|                 | Used Canoe Purchase      | \$0                  | \$0                | \$0                                   | \$0                   | \$0                |
|                 | New Accessory Purchase   | \$25,637             | \$6,393            | \$2,619                               | \$2,254               | \$11,266           |
|                 | Used Accessory Purchase  | \$0                  | \$0                | \$0                                   | \$0                   | \$0                |
|                 | Boat Insurance           | \$46,687             | \$15,051           | \$7,879                               | \$5,727               | \$28,657           |
|                 | Boat Maintenance         | \$32,690             | \$2,050            | \$1,015                               | \$767                 | \$3,832            |
|                 | Boat Registration        | \$10,701             | \$9,813            | \$0                                   | \$2,682               | \$12,495           |
|                 | Boat Storage             | \$99,180             | \$16,437           | \$22,785                              | \$9,878               | \$49,100           |
|                 | Boat Purchase Fees       | \$531                | \$232              | \$66<br>\$60                          | \$74                  | \$373              |
|                 | New Vehicle Purchase     | \$217,129            | \$5,912            | \$6,087                               | \$3,005               | \$15,004           |
|                 | Used Vehicle Purchase    | \$48,119             | \$22,953           | \$5,381                               | \$7,120               | \$35,454           |
|                 | Vehicle Insurance        | \$49,736             | \$16,034           | \$8,393                               | \$6,101<br>\$5,200    | \$30,528           |
|                 | Vehicle Maintenance      | \$41,851             | \$17,024           | \$3,643<br>\$1,660                    | \$5,200               | \$25,867           |
|                 | Vehicle Purchase Fees    | \$13,393<br>\$13,646 | \$5,857            | \$1,669<br>\$2,065                    | \$1,877<br>\$1,774    | \$9,404<br>\$9,777 |
|                 | New Home Purchase        | \$13,646             | \$4,938<br>\$1,252 | \$2,065<br>\$656                      | \$1,774<br>\$477      | \$8,777            |
|                 | Second Home Insurance    | \$3,886<br>\$11,386  | \$1,253<br>\$4,501 | \$656<br>\$1,412                      | \$477<br>\$1,498      | \$2,385<br>\$7,412 |
|                 | Second Home Maintenance  | \$11,386             |                    |                                       |                       |                    |
|                 | Second Home Property Tax | \$7,374              | \$0<br>\$0         | \$267                                 | \$67                  | \$335<br>\$190     |
|                 | Second Home Purchase Fee | \$3,966<br>\$7,670   | \$0<br>\$1.275     | \$144<br>\$770                        | \$36<br>\$520         | \$180<br>\$2.590   |
|                 | Real Estate Commissions  | \$7,679              | \$1,275            | \$778                                 | \$529                 | \$2,582            |
| T-1-1           | Total Annual             | \$1,034,248          | \$205,380          | \$94,236                              | \$76,943<br>\$400,374 | \$376,559          |
| Total           |                          | \$1,391,731          | \$291,688          | \$125,210                             | \$106,374             | \$523,272          |

Table 67. Total Employment Generated in New Jersey from Marine Recreational Fishing in 2006 (employment is total jobs, expenditures are in thousands of dollars)

|                 | NJ                       |                      | Direct Impact | Indirect Impact | Induced Impact | Total Impact |
|-----------------|--------------------------|----------------------|---------------|-----------------|----------------|--------------|
| Impact Type     | Impact Category          | \$77.246             |               | 109             | 129            | 543          |
| Trip Impacts    | Private Transportation   | ψ11,240              | 303           | 109             | 123            | 340          |
| Trip illipacts  | Public Transportation    | \$104                | 1             | 0               | 0              | 2            |
|                 | Auto Rental              | \$32                 | 0             | 0               | 0              |              |
| }               | Food from Grocery Stores | \$45,241             | 187           | 47              | 54             | 287          |
| ŀ               |                          | \$27,609             | 499           | 62              | 71             | 631          |
| ,               | Food from Restaurants    |                      | 174           |                 |                |              |
|                 | Lodging                  | \$18,854<br>\$64,180 | 254           | 45<br>91        | 49<br>107      | 267<br>451   |
|                 | Boat Fuel                | \$349                | 204           | 91              | 107            | 401          |
| ,               | Boat & Equipment Rental  | *                    | 202           | 1               | 00             | <u></u>      |
|                 | Charter Fees             | \$34,940             |               | 89              | 90<br>5        | 572          |
| ļ               | Charter Crew Tips        | \$1,880              | 21            | 5               | 0              | 31           |
| ļ               | Catch Processing         | \$5<br>\$0,000       | 0             | 0               |                | 4.45         |
|                 | Access & Parking         | \$9,896              | 95            | 26              | 25             | 145          |
|                 | Bait                     | \$43,542             | 294           | 45              | 62             | 400          |
| ļ               | lce                      | \$6,502              | 27            | 6               | 7              | 40           |
| ļ               | Tackle Used on Trip      | \$25,221             | 187           | 30              | 41             | 258          |
| ļ               | Tournament Fees          | \$833                | 9             | 2               | 2              | 14           |
| ļ               | Gifts and Souvenirs      | \$1,050              | 9             | 1               | 1              | 11           |
|                 | Trip Total               | \$357,483            | 2,458         | 557             | 645            | 3,660        |
| Durable Impacts | Tackle                   | \$97,056             | 202           | 111             | 144            | 458          |
|                 | Rods & Reels             | \$145,675            | 303           | 167             | 217            | 687          |
|                 | Other Gear               | \$57,485             | 120           | 66              | 85             | 271          |
|                 | Camping Equipment        | \$1,639              | 5             | 2               | 2              | 9            |
|                 | Binnoculars              | \$1,448              | 5             | 2               | 3              | 11           |
|                 | Clothing                 | \$30,180             | 163           | 46              | 48             | 256          |
|                 | Taxidermy                | \$2,686              | 45            | 15              | 6              | 67           |
|                 | Magazine Subscriptions   | \$17,989             | 25            | 14              | 19             | 59           |
|                 | Club Dues                | \$5,941              | 67            | 15              | 15             | 97           |
|                 | License Fees             | \$2,386              | 27            | 0               | 26             | 54           |
|                 | New Boat Purchase        | \$37,250             | 169           | 22              | 31             | 222          |
|                 | Used Boat Purchase       | \$578                | 4             | 1               | 2              | 7            |
|                 | New Canoe Purchase       | \$347                | 2             | 0               | 0              | 2            |
|                 | Used Canoe Purchase      | \$0                  | 0             | 0               | 0              | 0            |
|                 | New Accessory Purchase   | \$25,637             | 178           | 40              | 49             | 267          |
|                 | Used Accessory Purchase  | \$0                  | 0             | 0               | 0              | O            |
|                 | Boat Insurance           | \$46,687             | 152           | 96              | 126            | 374          |
|                 | Boat Maintenance         | \$32,690             | 40            | 15              | 17             | 72           |
| •               | Boat Registration        | \$10,701             | 123           | 0               | 56             | 179          |
|                 | Boat Storage             | \$99,180             | 174           | 292             | 217            | 682          |
| ļ               | Boat Purchase Fees       | \$531                | 2             | 1               | 2              | 5            |
| ļ               | New Vehicle Purchase     | \$217,129            | 55            | 98              | 66             | 219          |
| ļ               | Used Vehicle Purchase    | \$48,119             | 362           | 94              | 156            | 612          |
| j               | Vehicle Insurance        | \$49,736             |               | 102             | 134            | 398          |
| j               | Vehicle Maintenance      | \$41,851             | 429           | 70              | 114            | 613          |
| j               | Vehicle Purchase Fees    | \$13,393             | 59            | 31              | 41             | 131          |
| ļ               | New Home Purchase        | \$13,646             | 78            | 39              | 39             | 156          |
| ŀ               | Second Home Insurance    | \$3,886              | 13            | 8               |                | 31           |
| ŀ               | Second Home Maintenance  | \$11,386             |               | 25              | 33             | 129          |
| ŀ               | Second Home Property Tax | \$7,374              | 0             | 5               | 1              | 7            |
| ŀ               | Second Home Purchase Fee | \$3,966              | 0             | 3               | 1              |              |
| ŀ               | Real Estate Commissions  | \$7,679              | 46            | <u>3</u><br>17  | 12             | 74           |
| ł               | Total Annual             | \$1,034,248          | 3,083         | 1,398           | 1,673          | 6,155        |
| Total           | i Otal Allitual          | \$1,391,731          | 5,541         | 1,955           | 2,318          | 9,814        |

126

Table 68. Total Economic Impacts Generated in New Jersey from Marine Recreational Fishing Trip Expenditures by Resident Status and Mode in 2006 (in thousands of dollars except employment is total jobs)

| 1              |                 |                        |                  |                       | - I - J - J      |                   |
|----------------|-----------------|------------------------|------------------|-----------------------|------------------|-------------------|
| N              | J               | Expenditures (\$1,000) | Output (\$1,000) | Value Added (\$1,000) | Income (\$1,000) | Employment (Jobs) |
| Fishing Mode   | Resident Status | \$29,635               | \$45,686         | \$26,807              | \$15,487         | 425               |
| Party/Charter  | Resident        |                        |                  |                       |                  |                   |
|                | Non-Resident    | \$35,827               | \$55,064         | \$31,765              | \$18,443         | 508               |
|                | Total           | \$65,462               | \$100,750        | \$58,572              | \$33,931         | 934               |
| Private/Rental | Resident Status | \$137,749              | \$172,525        | \$89,234              | \$51,987         | 1,207             |
|                | Resident        |                        |                  |                       |                  |                   |
|                | Non-Resident    | \$62,141               | \$80,380         | \$41,604              | \$24,190         | 578               |
|                | Total           | \$199,889              | \$252,905        | \$130,838             | \$76,177         | 1,785             |
| Shore          | Resident Status | \$59,807               | \$69,730         | \$37,617              | \$22,650         | 584               |
|                | Resident        |                        |                  |                       |                  |                   |
|                | Non-Resident    | \$32,324               | \$43,027         | \$23,687              | \$13,956         | 357               |
|                | Total           | \$92,131               | \$112,758        | \$61,304              | \$36,606         | 941               |
| Total          | Resident Status | \$227,190              | \$287,942        | \$153,658             | \$90,124         | 2,216             |
|                | Resident        |                        |                  |                       |                  |                   |
|                | Non-Resident    | \$130,292              | \$178,471        | \$97,056              | \$56,589         | 1,443             |
|                | Total           | \$357,483              | \$466,413        | \$250,715             | \$146,713        | 3,660             |

Table 69. Federal and State Tax Impacts Generated in New Jersey from Marine Recreational Fishing in 2006 (in thousands of dollars)

| Category                                     | Entity                               | Employee Compensation | Proprietary Income | Household Expenditures | Enterprises (Corporations) | Indirect Business Tax | Total     |
|--|--------------------------------------|-----------------------|--------------------|------------------------|----------------------------|-----------------------|-----------|
| Transfers                                    | Enterprises (Corporations)           | \$449                 |                    |                        |                            |                       | \$449     |
| Enterprise Sub-Total                         | Enterprises (Corporations)           | \$449                 |                    |                        |                            |                       | \$449     |
| Corporate Profits Tax                        | Federal Government Non-Defense       |                       |                    |                        | \$21,006                   |                       | \$21,006  |
| Indirect Business Tax: Custom Duty           | Federal Government Non-Defense       |                       |                    |                        |                            | \$2.155               |           |
| Indirect Business Tax: Excixe Tax            | Federal Government Non-Defense       |                       |                    |                        |                            | \$5,809               |           |
| Indirect Business Tax: Fed Non Taxes         | Federal Government Non-Defense       |                       |                    | •                      |                            | \$2,634               | \$2,634   |
| Personal Tax: Estate and Gift Tax            | Federal Government Non-Defense       |                       |                    | •                      |                            |                       |           |
| Personal Tax:Income Tax                      | Federal Government Non-Defense       |                       |                    | \$52,016               |                            |                       | \$52,016  |
| Personal Tax: Non Taxes (Fines-Fees)         | Federal Government Non-Defense       |                       |                    | •                      |                            |                       |           |
| Social Insurance Tax-Employee Contribution   | Federal Government Non-Defense       | \$26,654              | \$3,456            |                        |                            |                       | \$30,110  |
| Social Insurance Tax-Employer Contribution   | Federal Government Non-Defense       | \$27,049              |                    |                        |                            |                       | \$848     |
| Federal Non Defense Sub-Total                | Federal Government Non-Defense       | \$53,703              | \$3,456            | \$52,016               | \$21,006                   | \$10,598              | \$140,780 |
| Corporate Profit Tax                         | State/Local Government Non-Education |                       |                    | •                      |                            |                       | \$5,062   |
| Dividends                                    | State/Local Government Non-Education |                       |                    |                        |                            |                       | \$4,063   |
| Indirect Business Tax: Motor Vehicle License | State/Local Government Non-Education |                       |                    |                        |                            | \$396                 | \$396     |
| Indirect Business Tax: Other Taxes           | State/Local Government Non-Education |                       |                    |                        |                            | \$4,513               | \$4,513   |
| Indirect Business Tax: Property Tax          | State/Local Government Non-Education |                       |                    | •                      |                            | \$47,102              | \$47,102  |
| Indirect Business Tax: S/L Non Taxes         | State/Local Government Non-Education |                       |                    | •                      |                            | \$835                 | \$835     |
| Indirect Business Tax: Sales Tax             | State/Local Government Non-Education |                       |                    | •                      |                            | \$23,806              | \$23,806  |
| Indirect Business Tax: Severance Tax         | State/Local Government Non-Education |                       |                    |                        |                            | \$0                   | \$0       |
| Personal Tax: Estate and Gift Tax            | State/Local Government Non-Education |                       |                    |                        |                            | -                     |           |
| Personal Tax: Income Tax                     | State/Local Government Non-Education |                       |                    | \$10,742               |                            |                       | \$10,742  |
| Personal Tax: Motor Vehicle License          | State/Local Government Non-Education |                       |                    | \$297                  |                            |                       | \$297     |
| Personal Tax: Non Taxes (Fines-Fees)         | State/Local Government Non-Education |                       |                    | \$1,969                |                            |                       | \$1,969   |
| Personal Tax: Other Tax (Fish/Hunt)          | State/Local Government Non-Education |                       |                    | \$58                   |                            |                       | \$58      |
| Personal Tax: Property Tax                   | State/Local Government Non-Education |                       |                    | \$380                  |                            |                       | \$380     |
| Social Insurance Tax-Employee Contribution   | State/Local Government Non-Education | \$212                 |                    |                        |                            |                       | \$212     |
| Social Insurance Tax-Employer Contribution   | State/Local Government Non-Education | \$848                 |                    |                        |                            |                       | \$848     |
| State/Local Sub-Total                        | State/Local Government Non-Education | \$1,060               |                    | \$13,447               | \$9,126                    | \$76,652              | \$100,285 |
| Total  | All                                  | \$55,212              | \$3,456            | \$65,463               | \$30,132                   | \$87,250              | \$241,514 |

|                                    | NY  |  | nt Status in N      |                        | nt Status          |    |
|------------------------------------|---|--|---------------------|------------------------|--------------------|----|
|                                    |   |  | Reside              |                        | Non-Res            |    |
| Evener diture Ture                 | Funanditura Catagoni                        | Fishing Made                                     | Mean Expenditure    | Standard Error<br>0.41 | Mean Expenditure   |    |
| Expenditure Type Trip Expenditures | Expenditure Category Private Transportation | Fishing Mode<br>Party/Charter                    | \$8.83              | 0.41                   | \$7.81             | 1. |
| Trip Experiorures                  | Frivate Transportation                      | Private/Rental                                   | \$5.03              | 0.19                   | \$6.93             | 1. |
|                                    |   | Shore  | \$6.46              | 0.56                   | \$10.31            | 2. |
|                                    | Public Transportation                       | Party/Charter                                    | \$0.00              | 0.30                   | *                  | 0. |
|                                    | r ubile rransportation                      | Private/Rental                                   | \$0.00              | 0                      | \$1.32             | 0. |
|                                    |   | Shore  | \$0.00              | 0.03                   | \$0.00             | 0. |
|                                    | Auto Rental                                 |  |                     | 0.03                   |                    |    |
|                                    | Auto Rentai                                 | Party/Charter                                    | \$0.00              | 0.00                   | \$0.00             |    |
|                                    |   | Private/Rental                                   | \$0.13              | 0.09                   | \$0.00             |    |
|                                    | - 11 0 0                                    | Shore  | \$0.02              | 0.02                   | \$0.00             |    |
|                                    | Food from Grocery Stores                    | Party/Charter                                    | \$6.79              | 0.94                   | \$5.41             | 1. |
|                                    |   | Private/Rental                                   | \$2.86              | 0.18                   | \$3.02             | 0. |
|                                    |   | Shore  | \$2.59              | 0.32                   | \$7.30             |    |
|                                    | Food from Restaurants                       | Party/Charter                                    | \$4.04              | 0.8                    | \$8.42             | 2  |
|                                    |   | Private/Rental                                   | \$0.29              | 0.05                   | \$4.47             | 2  |
|                                    |   | Shore  | \$1.18              | 0.28                   | \$2.51             | 2  |
|                                    | Lodging                                     | Party/Charter                                    | \$1.31              | 0.34                   | \$16.70            |    |
|                                    |   | Private/Rental                                   | \$0.45              | 0.29                   | \$0.82             | 0. |
|                                    |   | Shore  | \$0.32              | 0.24                   | \$0.76             | 0  |
|                                    | Boat Fuel                                   | Private/Rental                                   | \$10.94             | 0.56                   | \$2.88             | 0  |
|                                    | Boat & Equipment Rental                     | Party/Charter                                    | \$0.00              | 0                      | \$0.07             | 0  |
|                                    |   | Private/Rental                                   | \$0.19              | 0.07                   | \$0.78             | 0  |
|                                    |   | Shore  | \$0.00              | 0                      | \$0.00             |    |
|                                    | Charter Fees                                | Party/Charter                                    | \$56.09             | 2.71                   | \$61.97            | 11 |
|                                    | Charter Crew Tips                           | Party/Charter                                    | \$5.10              | 0.66                   | \$1.85             | 0  |
|                                    | Catch Processing                            | Party/Charter                                    | \$0.01              | 0.01                   | \$0.00             | -  |
|                                    |   | Private/Rental                                   | \$0.00              | 0.01                   | \$0.00             |    |
|                                    |   | Shore  | \$0.00              | 0                      |                    |    |
|                                    | Access & Parking                            | Party/Charter                                    | \$0.00              | 0.03                   | \$0.40             | O  |
|                                    | Access & Parking                            |  | \$0.19              | 0.03                   | \$0.40             | 0  |
|                                    |   | Private/Rental                                   |                     |                        |                    |    |
|                                    | D-it  | Shore  | \$0.65              | 0.11                   | \$0.24             | 0  |
|                                    | Bait  | Party/Charter                                    | \$0.07              | 0.02                   | \$0.04             |    |
|                                    |   | Private/Rental                                   | \$3.98              | 0.18                   | \$2.04             | C  |
|                                    |   | Shore  | \$2.95              | 0.22                   | \$0.74             |    |
|                                    | Ice   | Party/Charter                                    | \$0.28              | 0.05                   | \$0.06             | C  |
|                                    |   | Private/Rental                                   | \$0.61              | 0.06                   | \$0.30             |    |
|                                    |   | Shore  | \$0.22              | 0.05                   | \$0.69             | C  |
|                                    | Tackle Used on Trip                         | Party/Charter                                    | \$0.83              | 0.12                   | \$0.00             |    |
|                                    |   | Private/Rental                                   | \$1.49              | 0.22                   | \$0.22             | C  |
|                                    |   | Shore  | \$2.75              | 0.45                   | \$9.97             | 5  |
|                                    | Tournament Fees                             | Party/Charter                                    | \$1.23              | 0.06                   | \$0.31             | 0  |
|                                    |   | Private/Rental                                   | \$0.00              | 0                      | \$0.00             |    |
|                                    |   | Shore  | \$0.00              | 0                      |                    |    |
|                                    | Gifts and Souvenirs                         | Party/Charter                                    | \$0.27              | 0.1                    | \$2.81             | 1  |
|                                    |   | Private/Rental                                   | \$0.21              | 0.19                   |                    |    |
|                                    |   | Shore  | \$0.00              | 0                      | \$0.00             |    |
|                                    | Trip Total                                  | Party/Charter                                    | \$85.03             | 6.24                   | \$106.06           | 27 |
|                                    | mp rotal                                    | Private/Rental                                   | \$26.57             | 2.14                   | \$23.21            | 8  |
|                                    |   | Shore  | \$17.19             | 2.28                   | \$32.51            | 14 |
| ipment Expenditures                | Tackle                                      | Onore  | \$67.76             | 10.8                   | \$40.45            | 24 |
| iipiiieiit Experiuitures           |   |  |                     | 13.75                  | \$40.43<br>\$42.97 | 21 |
|                                    | Rods & Reels                                |  | \$112.01<br>\$29.27 |                        |                    | 20 |
|                                    | Other Gear                                  |  |                     | 3.73                   | \$31.59            |    |
|                                    | Camping Equipment                           | <del> </del>                                     | \$6.97              | 3.51                   | \$0.44<br>\$0.51   |    |
|                                    | Binnoculars                                 | 1  | \$2.16              | 0.58                   | \$0.51             | 20 |
|                                    | Clothing                                    | <del>                                     </del> | \$43.81             | 6.84                   | \$28.85            | 22 |
|                                    | Taxidermy                                   | 1  | \$3.43              | 1.65                   | \$0.00             |    |
|                                    | Magazine Subscriptions                      |  | \$19.25             | 3.42                   |                    | 7  |
|                                    | Club Dues                                   |  | \$6.48              | 1.44                   | \$0.01             | C  |
|                                    | License Fees                                |  | \$1.41              | 0.44                   | \$3.50             |    |
|                                    | New Boat Purchase                           |  | \$113.08            |                        | \$0.00             |    |
|                                    | Used Boat Purchase                          |  | \$1.64              | 0.76                   | \$0.00             |    |
|                                    | New Canoe Purchase                          |  | \$1.33              | 1.33                   | \$0.00             |    |
|                                    | Used Canoe Purchase                         |  | \$0.00              | 0                      | \$0.00             |    |
|                                    | New Accessory Purchase                      |  | \$22.63             | 5.05                   | \$4.29             | 4  |
|                                    | Used Accessory Purchase                     |  | \$0.00              | 0                      | \$0.00             |    |
|                                    | Boat Insurance                              |  | \$34.29             | 11.97                  | \$29.14            |    |
|                                    | Boat Maintenance                            |  | \$17.43             | 3.08                   | \$0.00             |    |
|                                    | Boat Registration                           |  | \$5.01              | 1.36                   | \$0.00             |    |
|                                    | Boat Storage                                | 1  | \$63.49             | 25.25                  | \$40.00            | 4  |
|                                    | Boat Purchase Fees                          | 1  | \$4.41              | 2.92                   | \$0.00             |    |
|                                    | New Vehicle Purchase                        | 1  | \$120.97            | 64.27                  | \$0.00             |    |
|                                    |   | 1  | \$0.93              | 0.94                   |                    |    |
|                                    | Used Vehicle Purchase                       | 1  |                     |                        |                    |    |
|                                    | Vehicle Insurance                           | <del>                                     </del> | \$21.79             | 5.78                   | \$0.00             |    |
|                                    | Vehicle Maintenance                         | -  | \$8.25              | 3.03                   | \$0.00             |    |
|                                    | Vehicle Purchase Fees                       |  | \$3.07              | 1.78                   | \$0.00             |    |
|                                    | New Home Purchase                           |  | \$0.00              | 0                      |                    |    |
|                                    | Second Home Insurance                       | ļ  | \$2.09              | 1.19                   |                    |    |
|                                    | Second Home Maintenance                     |  | \$67.14             |                        | \$0.00             |    |
|                                    | Second Home Property Tax                    |  | \$0.41              | 0.41                   | \$0.00             |    |
|                                    | Second Home Purchase Fee                    |  | \$0.63              | 0.64                   |                    |    |
|                                    | Real Estate Commissions                     |  | \$0.00              | 0                      |                    |    |
|                                    |   |  | \$781.15            |                        |                    |    |

Table 71. Total Marine Recreational Fishing Expenditures in New York by Resident Status in 2006 (in thousands of dollars)

| thousands of doll                  |  |  | 1                          |                      | Desides               |                    |              |                    |
|------------------------------------|--|--|----------------------------|----------------------|-----------------------|--------------------|--------------|--------------------|
|                                    | NY   |  |                            | Resident             | Residen               | Non-Resident       |              |                    |
|                                    |  |  | Total Expenditure          | Lower Bound          | Upper Bound           | Total Expenditure  | Lower Bound  |                    |
| Expenditure Type Trip Expenditures | Expenditure Category Private Transportation      | Fishing Mode<br>Party/Charter                    | \$3,152                    | \$2,471              | \$3,834               | \$303              | \$0          | \$832              |
| Trip Expenditures                  | Private Transportation                           | Private/Rental                                   | \$14,815                   | \$11,926             | \$17,705              | \$791              | \$412        | \$1,169            |
|                                    |  | Shore  | \$11,861                   | \$8,583              | \$15,139              | \$1,092            | \$327        | \$1,858            |
|                                    | Public Transportation                            | Party/Charter                                    | \$1                        | \$0                  | \$3                   | \$9                | \$0          |                    |
|                                    |  | Private/Rental                                   | \$7<br>\$123               | \$0                  | \$22                  | \$151              | \$0<br>\$0   |                    |
|                                    | Auto Rental                                      | Shore<br>Party/Charter                           | \$123                      | \$11<br>\$0          | \$235<br>\$0          | \$0<br>\$0         | \$0          |                    |
|                                    | Auto Rental                                      | Private/Rental                                   | \$370                      | \$0                  | \$919                 | \$0                |              | \$0                |
|                                    |  | Shore  | \$37                       | \$0                  | \$110                 | \$0                | \$0          | \$0                |
|                                    | Food from Grocery Stores                         | Party/Charter                                    | \$2,423                    | \$1,611              | \$3,235               | \$210              | \$0          | \$577              |
|                                    |  | Private/Rental                                   | \$8,410                    | \$6,563              | \$10,257              | \$344              | \$108        | \$581              |
|                                    | Food from Restaurants                            | Shore<br>Party/Charter                           | \$4,750<br>\$1,443         | \$3,207<br>\$815     | \$6,294<br>\$2,070    | \$773<br>\$327     | \$180<br>\$0 | \$1,366<br>\$904   |
|                                    | rood from Restaurants                            | Private/Rental                                   | \$860                      | \$536                | \$2,070<br>\$1,184    | \$527<br>\$510     | \$0          |                    |
|                                    |  | Shore  | \$2,160                    | \$1,046              | \$3,273               | \$266              | \$0          |                    |
|                                    | Lodging  | Party/Charter                                    | \$466                      | \$212                | \$720                 | \$649              | \$0          |                    |
|                                    |  | Private/Rental                                   | \$1,312                    | \$0                  | \$2,979               | \$94               | \$0          | \$202              |
|                                    | Dont Front                                       | Shore  | \$587                      | \$0                  | \$1,458               | \$80               | \$0          |                    |
|                                    | Boat Fuel Boat & Equipment Rental                | Private/Rental<br>Party/Charter                  | \$32,207<br>\$0            | \$25,567<br>\$0      | \$38,847<br>\$0       | \$329<br>\$3       | \$95<br>\$0  |                    |
|                                    | Boat & Equipment Kentai                          | Private/Rental                                   | \$568                      | \$143                | \$993                 | \$89               | \$0          |                    |
|                                    |  | Shore  | \$0                        | \$0                  | \$0                   | \$0                | \$0          |                    |
|                                    | Charter Fees                                     | Party/Charter                                    | \$20,017                   | \$15,650             | \$24,384              | \$2,408            | \$0          | \$6,608            |
|                                    | Charter Crew Tips                                | Party/Charter                                    | \$1,819                    | \$1,239              | \$2,399               | \$72               | \$0          | \$198              |
|                                    | Catch Processing                                 | Party/Charter                                    | \$4<br>\$0                 | \$0<br>\$0           | \$10<br>\$0           | \$0<br>\$0         | \$0          | \$0                |
|                                    |  | Private/Rental<br>Shore                          | \$0                        | \$0                  | \$0<br>\$0            | \$0                | \$0          | \$0                |
|                                    | Access & Parking                                 | Party/Charter                                    | \$67                       | \$43                 | \$92                  | \$15               | \$0          |                    |
|                                    |  | Private/Rental                                   | \$1,088                    | \$785                | \$1,391               | \$49               | \$0          | \$112              |
|                                    |  | Shore  | \$1,192                    | \$715                | \$1,670               | \$26               | \$0          |                    |
|                                    | Bait   | Party/Charter                                    | \$25                       | \$11                 | \$39                  | \$2                | \$0          | \$5                |
|                                    |  | Private/Rental<br>Shore                          | \$11,728<br>\$5,412        | \$9,371<br>\$3,978   | \$14,085<br>\$6,846   | \$232<br>\$78      | \$79<br>\$0  |                    |
|                                    | Ice  | Party/Charter                                    | \$101                      | \$63                 | \$140                 | \$2                | \$0          | \$100              |
|                                    |  | Private/Rental                                   | \$1,791                    | \$1,336              | \$2,246               | \$34               | \$3          | \$65               |
|                                    |  | Shore  | \$409                      | \$223                | \$596                 | \$73               | \$0          |                    |
|                                    | Tackle Used on Trip                              | Party/Charter                                    | \$295                      | \$195                | \$394                 | \$0                | \$0          |                    |
|                                    |  | Private/Rental                                   | \$4,400                    | \$2,906              | \$5,894               | \$25               | \$0          |                    |
|                                    | Tournament Fees                                  | Shore<br>Party/Charter                           | \$5,049<br>\$437           | \$3,098<br>\$342     | \$7,000<br>\$532      | \$1,056<br>\$12    | \$C<br>\$C   |                    |
|                                    | roumament rees                                   | Private/Rental                                   | \$11                       | \$0                  | \$27                  | \$0                | \$0          |                    |
|                                    |  | Shore  | \$0                        | \$0                  | \$0                   | \$0                | \$0          |                    |
|                                    | Gifts and Souvenirs                              | Party/Charter                                    | \$96                       | \$22                 | \$170                 | \$109              | \$0          |                    |
|                                    |  | Private/Rental                                   | \$631                      | \$0                  | \$1,732               | \$0                | \$0          | \$0                |
| Equipment Expenditures             | Trip Total                                       | Shore<br>Party/Charter                           | \$0<br>\$30,347            | \$0<br>\$22,674      | \$0<br>\$38,023       | \$0<br>\$4,122     | \$0<br>\$0   |                    |
| Equipment Expenditures             | Trip Total                                       | Private/Rental                                   | \$78,198                   | \$59,131             | \$98,282              | \$2,648            | \$697        | \$4,742            |
|                                    |  | Shore  | \$31,581                   | \$20,860             | \$42,621              | \$3,444            | \$507        | \$6,856            |
|                                    | Mode Sub-Total                                   | All  | \$140,126                  | \$102,666            | \$178,927             | \$10,214           | \$1,204      | \$22,952           |
|                                    | Tackle   |  | \$51,489                   | \$33,712             | \$69,266              | \$4,619            | \$0          | \$10,175           |
|                                    | Rods & Reels Other Gear                          |  | \$85,114<br>\$22,239       | \$61,089<br>\$15,785 | \$109,140<br>\$28,694 | \$4,907<br>\$3,608 | \$0          | \$9,871<br>\$8,247 |
|                                    | Camping Equipment                                |  | \$5,297                    | \$29                 | \$10,566              | \$5,000            | \$0          |                    |
|                                    | Binnoculars                                      |  | \$1,642                    | \$741                | \$2,542               | \$58               | \$0          |                    |
|                                    | Clothing   |  | \$33,287                   | \$21,992             | \$44,582              | \$3,295            | \$0          |                    |
|                                    | Taxidermy  |  | \$2,605                    | \$126                | \$5,084               | \$0                | \$0          |                    |
|                                    | Magazine Subscriptions Club Dues                 | <b>_</b>   | \$14,630<br>\$4,927        | \$9,099<br>\$2,667   | \$20,161<br>\$7,187   | \$1,759<br>\$1     | \$0<br>\$0   | \$3,597            |
|                                    | License Fees                                     | <del> </del>                                     | \$4,92 <i>1</i><br>\$1,068 | \$2,667              | \$1,745               | \$400              | \$0          |                    |
|                                    | New Boat Purchase                                |  | \$85,926                   | \$0                  | \$188,688             | \$0                | \$0          |                    |
|                                    | Used Boat Purchase                               |  | \$1,243                    | \$101                | \$2,385               | \$0                | \$0          | \$0                |
|                                    | New Canoe Purchase                               |  | \$1,009                    | \$0                  | \$2,998               | \$0                | \$0          |                    |
|                                    | Used Canoe Purchase New Accessory Purchase       | ļ  | \$0<br>\$17,197            | \$0<br>\$9,278       | \$0<br>\$25,117       | \$0<br>\$489       | \$0          |                    |
|                                    | Used Accessory Purchase                          |  | \$17,197                   | \$9,278              | \$23,117              | \$0                | \$0          |                    |
|                                    | Boat Insurance                                   |  | \$26,054                   | \$7,858              | \$44,250              | \$3,328            | \$0          |                    |
|                                    | Boat Maintenance                                 |  | \$13,243                   | \$8,259              | \$18,227              | \$0                | \$0          | \$0                |
|                                    | Boat Registration                                |  | \$3,810                    | \$1,709              | \$5,912               | \$0                | \$0          |                    |
|                                    | Boat Storage                                     | 1  | \$48,243                   | \$10,059             | \$86,427              | \$4,568            | \$0          |                    |
|                                    | Boat Purchase Fees New Vehicle Purchase          | <del> </del>                                     | \$3,349<br>\$91,916        | \$0<br>\$0           | \$7,711<br>\$188,332  | \$0<br>\$0         | \$0<br>\$0   |                    |
|                                    | Used Vehicle Purchase                            |  | \$707                      | \$0                  | \$2,100               | \$0                | \$0          |                    |
|                                    | Vehicle Insurance                                |  | \$16,561                   | \$7,626              | \$25,495              | \$0                | \$0          | \$0                |
|                                    | Vehicle Maintenance                              |  | \$6,272                    | \$1,683              | \$10,862              | \$0                | \$0          | \$0                |
|                                    | Vehicle Purchase Fees                            | ļ  | \$2,332                    | \$0                  | \$4,999               | \$0                |              | \$0                |
|                                    | New Home Purchase                                | <del>                                     </del> | \$0                        | \$0                  | \$0                   | \$0                | \$0          |                    |
|                                    | Second Home Insurance<br>Second Home Maintenance | <del>                                     </del> | \$1,588<br>\$51,017        | \$0<br>\$0           | \$3,379<br>\$144,004  | \$0<br>\$0         |              |                    |
|                                    | Second Home Property Tax                         |  | \$309                      | \$0                  | \$919                 | \$0                | \$0          |                    |
|                                    | Second Home Purchase Fee                         |  | \$481                      | \$0                  | \$1,431               | \$0                | \$0          | \$0                |
|                                    | Real Estate Commissions                          |  | \$0                        | \$0                  | \$0                   | \$0                |              | \$0                |
| Ctota Tatal F                      | Total Annual                                     | 1  | \$593,559<br>\$770,093     | \$396,841            | \$790,277             | \$27,084           | \$9,799      | \$44,369           |
| State Total Expenditures           |  | 1  | \$770,983                  | \$510,510            | \$1,036,525           |                    |              |                    |

Table 72. Total Economic Impacts Generated in New York from Marine Recreational Fishing Expenditures by Resident Status in 2006 (in thousands of dollars except employment is total jobs)

|                       | •               |              |               |                 | ,              |              |
|-----------------------|-----------------|--------------|---------------|-----------------|----------------|--------------|
| NY                    |                 | Expenditures | Direct Impact | Indirect Impact | Induced Impact | Total Impact |
| Impact Type           | Resident Status | \$733,685    | \$443,217     | \$166,592       | \$155,412      | \$765,221    |
| Output (\$1,000)      | Resident        |              |               |                 |                |              |
|                       | Non-Resident    | \$37,298     | \$26,447      | \$10,702        | \$9,899        | \$47,048     |
|                       | Total           | \$770,983    | \$469,664     | \$177,294       | \$165,310      | \$812,269    |
| Value Added (\$1,000) | Resident Status | \$733,685    | \$200,977     | \$100,250       | \$97,643       | \$398,869    |
|                       | Resident        |              |               |                 |                |              |
|                       | Non-Resident    | \$37,298     | \$12,307      | \$6,525         | \$6,368        | \$25,199     |
|                       | Total           | \$770,983    | \$213,283     | \$106,775       | \$104,010      | \$424,069    |
| Income (\$1,000)      | Resident Status | \$733,685    | \$140,943     | \$65,244        | \$53,596       | \$259,783    |
|                       | Resident        |              |               |                 |                |              |
|                       | Non-Resident    | \$37,298     | \$8,356       | \$4,250         | \$3,643        | \$16,248     |
|                       | Total           | \$770,983    | \$149,299     | \$69,494        | \$57,239       | \$276,032    |
| Employment (Jobs)     | Resident Status | \$733,685    | 2,984         | 947             | 1,129          | 5,060        |
|                       | Resident        |              |               |                 |                |              |
|                       | Non-Resident    | \$37,298     | 170           | 60              | 74             | 304          |
|                       | Total           | \$770,983    | 3,154         | 1,008           | 1,203          | 5,364        |

Table 73. Total Sales/Output Generated in New York from Marine Recreational Fishing in 2006 (in thousands of dollars)

|                 | NY                       | Expenditures | Direct Impact    | Indirect Impact        | Induced Impact | Total Impact |
|-----------------|--------------------------|--------------|------------------|------------------------|----------------|--------------|
| Impact Type     | Impact Category          | \$32,015     |                  |                        |                |              |
| Trip Impacts    | Private Transportation   |              |                  |                        |                |              |
|                 | Public Transportation    | \$291        | \$291            | \$89                   | \$123          | \$503        |
|                 | Auto Rental              | \$407        | \$407            | \$168                  | \$123          | \$697        |
|                 | Food from Grocery Stores | \$16,911     | \$7,470          | \$2,929                | \$2,653        | \$13,052     |
|                 | Food from Restaurants    | \$5,565      | \$5,565          | \$2,090                | \$2,002        | \$9,657      |
|                 | Lodging                  | \$3,189      | \$3,189          | \$1,163                | \$1,136        | \$5,487      |
|                 | Boat Fuel                | \$32,536     | \$20,209         | \$6,142                | \$7,082        | \$33,434     |
|                 | Boat & Equipment Rental  | \$660        | \$660            | \$231                  | \$234          | \$1,125      |
|                 | Charter Fees             | \$22,425     | \$22,425         | \$7,859                | \$7,959        | \$38,242     |
|                 | Charter Crew Tips        | \$1,891      | \$1,891          | \$663                  | \$671          | \$3,225      |
|                 | Catch Processing         | \$4          | \$4              | \$1                    | \$1            | \$6          |
|                 | Access & Parking         | \$2,438      | \$2,438          | \$922                  | \$844          | \$4,204      |
|                 | Bait                     | \$17,477     | \$6,787          | \$2,341                | \$2,797        | \$11,925     |
|                 | Ice                      | \$2,411      | \$1,051          | \$376                  | \$386          | \$1,813      |
|                 | Tackle Used on Trip      | \$10,825     | \$5,862          | \$1,959                | \$2,406        | \$10,227     |
|                 | Tournament Fees          | \$461        | \$461            | \$161                  | \$163          | \$785        |
|                 | Gifts and Souvenirs      | \$836        | \$325            | \$73                   | \$155          | \$553        |
|                 | Trip Total               | \$150,340    | \$98,920         | \$33,212               | \$35,703       | \$167,835    |
| Durable Impacts | Tackle                   | \$56,109     | \$30,383         | \$12,647               | \$10,267       | \$53,298     |
|                 | Rods & Reels             | \$90,022     | \$48,748         | \$20,291               | \$16,473       | \$85,512     |
|                 | Other Gear               | \$25,847     | \$13,996         | \$5,826                | \$4,730        | \$24,552     |
|                 | Camping Equipment        | \$5,348      | \$2,592          | \$952                  | \$831          | \$4,375      |
|                 | Binnoculars              | \$1,699      | \$1,415          | \$483                  | \$496          | \$2,394      |
|                 | Clothing                 | \$36,582     | \$27,027         | \$9,848                | \$9,979        | \$46,854     |
|                 | Taxidermy                | \$2,605      | \$2,605          | \$993                  | \$1,340        | \$4,938      |
|                 | Magazine Subscriptions   | \$16,389     | \$8,242          | \$2,403                | \$3,068        | \$13,714     |
|                 | Club Dues                | \$4,929      |                  | \$1,727                | \$1,749        | \$8,405      |
|                 | License Fees             | \$1,468      |                  | \$0                    | \$1,393        | \$2,461      |
|                 | New Boat Purchase        | \$85,926     |                  | \$7,707                | \$9,590        |              |
|                 | Used Boat Purchase       | \$1,243      |                  | \$377                  | \$548          | \$2,167      |
|                 | New Canoe Purchase       | \$1,009      |                  | \$91                   | \$113          |              |
|                 | Used Canoe Purchase      | \$0          |                  | \$0                    | \$0            | \$0          |
|                 | New Accessory Purchase   | \$17,687     | \$12,312         | \$6,070                | \$4,638        | \$23,020     |
|                 | Used Accessory Purchase  | \$0          |                  | \$0                    | \$0            | 4 -          |
|                 | Boat Insurance           | \$29,382     | \$29,382         | \$12,695               |                | \$53,132     |
|                 | Boat Maintenance         | \$13,243     |                  | \$1,754                | \$865          | \$6,210      |
|                 | Boat Registration        | \$3,810      |                  | \$0                    | \$2,576        |              |
|                 | Boat Storage             | \$52,811     | \$52,811         | \$26,535               | \$16,196       |              |
|                 | Boat Purchase Fees       | \$3,349      |                  | \$932                  | \$1,453        | \$5,735      |
|                 | New Vehicle Purchase     | \$91,916     |                  | \$5,912                | \$2,793        | \$29,100     |
|                 | Used Vehicle Purchase    | \$707        | \$707            | \$214                  | \$312          | \$1,232      |
|                 | Vehicle Insurance        | \$16,561     | \$16,561         | \$7,155                | \$6,231        | \$29,947     |
|                 | Vehicle Maintenance      | \$6,272      | \$6,272          | \$1,799                | \$2,178        | \$10,249     |
|                 | Vehicle Purchase Fees    | \$2,332      | \$2,332          | \$649                  | \$1,012        | \$3,993      |
|                 | New Home Purchase        | \$0          |                  | \$0                    | \$0            | \$0          |
|                 | Second Home Insurance    | \$1,588      |                  | \$686<br>\$16.363      |                | \$2,872      |
|                 | Second Home Maintenance  | \$51,017     | \$51,017         | \$16,262               | \$19,102       | \$86,381     |
|                 | Second Home Property Tax | \$309        |                  | \$29                   | \$9            | \$347        |
|                 | Second Home Purchase Fee | \$481        | \$481            | \$45                   | \$14           | \$541        |
|                 | Real Estate Commissions  | \$0          | \$0<br>\$270,744 | \$0                    | \$0            | \$0          |
| Ta ( - !        | Total Annual             | \$620,643    |                  | \$144,082<br>\$177,204 | \$129,607      | \$644,434    |
| Total           |                          | \$770,983    | \$469,664        | \$177,294              | \$165,310      | \$812,269    |

Table 74. Total Value-Added Generated in New York from Marine Recreational Fishing in 2006 (in thousands of dollars)

|                 | NY                       | Expenditures | Direct Impact | Indirect Impact | Induced Impact | Total Impact |
|-----------------|--------------------------|--------------|---------------|-----------------|----------------|--------------|
| Impact Type     | Impact Category          | \$32,015     | \$13,134      | \$3,759         | \$4,379        | \$21,271     |
| Trip Impacts    | Private Transportation   | 1            | . ,           | . ,             |                | . ,          |
|                 | Public Transportation    | \$291        | \$170         | \$55            | \$77           | \$302        |
|                 | Auto Rental              | \$407        | \$184         | \$102           | \$77           | \$362        |
|                 | Food from Grocery Stores | \$16,911     | \$3,994       | \$1,629         | \$1,667        | \$7,290      |
|                 | Food from Restaurants    | \$5,565      | \$2,923       | \$1,088         | \$1,258        | \$5,268      |
|                 | Lodging                  | \$3,189      | \$1,947       | \$695           | \$714          | \$3,356      |
|                 | Boat Fuel                | \$32,536     | \$13,348      | \$3,820         | \$4,450        | \$21,617     |
|                 | Boat & Equipment Rental  | \$660        | \$396         | \$141           | \$147          | \$684        |
|                 | Charter Fees             | \$22,425     | \$13,458      | \$4,797         | \$5,000        | \$23,255     |
|                 | Charter Crew Tips        | \$1,891      | \$1,135       | \$405           | \$422          | \$1,961      |
|                 | Catch Processing         | \$4          | \$2           | \$1             | \$1            | \$4          |
|                 | Access & Parking         | \$2,438      | \$1,341       | \$568           | \$530          | \$2,439      |
|                 | Bait                     | \$17,477     | \$4,057       | \$1,449         | \$1,757        | \$7,263      |
|                 | Ice                      | \$2,411      | \$610         | \$226           | \$242          | \$1,078      |
|                 | Tackle Used on Trip      | \$10,825     | \$3,668       | \$1,232         | \$1,512        | \$6,411      |
|                 | Tournament Fees          | \$461        | \$276         | \$99            | \$103          | \$478        |
|                 | Gifts and Souvenirs      | \$836        | \$244         | \$46            | \$97           | \$388        |
|                 | Trip Total               | \$150,340    | \$60,886      | \$20,111        | \$22,432       | \$103,429    |
| Durable Impacts | Tackle                   | \$56,109     | \$10,463      | \$7,116         | \$6,451        | \$24,030     |
|                 | Rods & Reels             | \$90,022     | \$16,787      | \$11,418        | \$10,350       | \$38,554     |
|                 | Other Gear               | \$25,847     | \$4,820       | \$3,278         | \$2,972        | \$11,069     |
|                 | Camping Equipment        | \$5,348      | \$876         | \$538           | \$522          | \$1,935      |
|                 | Binnoculars              | \$1,699      | \$813         | \$273           | \$312          | \$1,397      |
|                 | Clothing                 | \$36,582     | \$11,728      | \$5,745         | \$6,270        | \$23,742     |
|                 | Taxidermy                | \$2,605      | \$1,597       | \$644           | \$842          | \$3,082      |
|                 | Magazine Subscriptions   | \$16,389     | \$4,695       | \$1,432         | \$1,928        | \$8,055      |
|                 | Club Dues                | \$4,929      | \$2,958       | \$1,054         | \$1,099        | \$5,111      |
|                 | License Fees             | \$1,468      | \$1,468       | \$0             | \$1,024        | \$2,492      |
|                 | New Boat Purchase        | \$85,926     | \$14,609      | \$4,845         | \$6,025        | \$25,479     |
|                 | Used Boat Purchase       | \$1,243      | \$824         | \$238           | \$344          | \$1,406      |
|                 | New Canoe Purchase       | \$1,009      | \$172         | \$57            | \$71           | \$299        |
|                 | Used Canoe Purchase      | \$0          | \$0           | \$0             | \$0            | \$0          |
|                 | New Accessory Purchase   | \$17,687     | \$5,694       | \$3,105         | \$2,914        | \$11,713     |
|                 | Used Accessory Purchase  | \$0          | \$0           | \$0             | \$0            | \$0          |
|                 | Boat Insurance           | \$29,382     | \$13,979      | \$9,287         | \$6,946        | \$30,211     |
|                 | Boat Maintenance         | \$13,243     | \$881         | \$796           | \$543          | \$2,220      |
|                 | Boat Registration        | \$3,810      | \$3,810       | \$0             | \$1,618        | \$5,429      |
|                 | Boat Storage             | \$52,811     | \$17,346      | \$16,756        | \$10,176       | \$44,279     |
|                 | Boat Purchase Fees       | \$3,349      | \$2,333       | \$599           | \$913          | \$3,845      |
|                 | New Vehicle Purchase     | \$91,916     | \$2,439       | \$3,005         | \$1,755        | \$7,199      |
|                 | Used Vehicle Purchase    | \$707        | \$468         | \$136           | \$196          | \$800        |
|                 | Vehicle Insurance        | \$16,561     | \$7,879       | \$5,234         | \$3,915        | \$17,028     |
|                 | Vehicle Maintenance      | \$6,272      | \$2,914       | \$1,039         | \$1,368        | \$5,321      |
|                 | Vehicle Purchase Fees    | \$2,332      | \$1,625       | \$417           | \$636          | \$2,677      |
|                 | New Home Purchase        | \$0          | \$0           | \$0             | \$0            | \$0          |
|                 | Second Home Insurance    | \$1,588      | \$756         | \$502           | \$375          | \$1,633      |
|                 | Second Home Maintenance  | \$51,017     | \$19,759      | \$9,106         | \$12,001       | \$40,867     |
|                 | Second Home Property Tax | \$309        | \$276         | \$18            | \$6            | \$299        |
|                 | Second Home Purchase Fee | \$481        | \$430         | \$27            | \$9            | \$466        |
|                 | Real Estate Commissions  | \$0          | \$0           | \$0             | \$0            | \$0          |
|                 | Total Annual             | \$620,643    | \$152,397     | \$86,664        | \$81,579       | \$320,640    |
| Total           |                          | \$770,983    | \$213,283     | \$106,775       | \$104,010      | \$424,069    |

Table 75. Total Income Generated in New York from Marine Recreational Fishing in 2006 (in thousands of dollars)

|                   | NY                       | Expenditures | Direct Impact  | Indirect Impact | Induced Impact | Total Impact |
|-------------------|--------------------------|--------------|----------------|-----------------|----------------|--------------|
| Impact Type       | Impact Category          | \$32,015     | \$6.865        | \$2,396         | \$2,403        | \$11,664     |
| Trip Impacts      | Private Transportation   | Ψ02,010      | ψ0,000         | φ2,000          | Ψ2, 100        | ψ11,00       |
|                   | Public Transportation    | \$291        | \$127          | \$37            | \$42           | \$205        |
| <u> </u>          | Auto Rental              | \$407        | \$97           | \$66            | \$42           | \$205        |
| <u> </u>          | Food from Grocery Stores | \$16,911     | \$2,508        | \$1,029         | \$915          | \$4,452      |
| <u> </u>          | Food from Restaurants    | \$5,565      | \$2,060        | \$627           | \$690          | \$3,377      |
| <u> </u>          | Lodging                  | \$3,189      | \$1,095        | \$416           | \$392          | \$1,903      |
| <b> </b>          | Boat Fuel                | \$32,536     |                | \$2,435         | \$2,443        | \$11,854     |
| <b> </b>          | Boat & Equipment Rental  | \$660        | \$222          | \$90            | \$81           | \$393        |
| <b> </b>          | Charter Fees             | \$22,425     | \$7,565        | \$3,068         | \$2,745        | \$13,378     |
| <b> </b>          | Charter Crew Tips        | \$1,891      | \$638          | \$259           | \$231          | \$1,128      |
| <u> </u>          | Catch Processing         | \$4          | \$1            | \$0             | \$0            | \$2          |
| <del> </del>      | Access & Parking         | \$2,438      | \$748          | \$378           | \$291          | \$1,416      |
| <del> </del>      | Bait                     | \$17,477     | \$2,790        | \$933           | \$964          | \$4,687      |
|                   | Ice                      | \$2,411      | \$374          | \$141           | \$133          | \$647        |
| <del> </del>      | Tackle Used on Trip      | \$10,825     | \$2,451        | \$778           | \$830          | \$4,059      |
|                   | Tournament Fees          | \$461        | \$155          | \$63            | \$56           | \$275        |
| -                 | Gifts and Souvenirs      | \$836        | \$135<br>\$176 | \$29            | \$53           | \$258        |
| <del> </del>      | Trip Total               | \$150,340    | \$34,848       | \$12,743        | \$12,313       | \$59,904     |
| Durable Impacts   | Tackle                   | \$56,109     |                | \$4,608         | \$3,541        | \$16,986     |
| Durable illipacts | Rods & Reels             | \$90,022     | \$14,179       | \$7,393         | \$5,681        | \$27,253     |
|                   | Other Gear               | \$25,847     | \$4,071        | \$2,123         | \$1,631        | \$7,825      |
| -                 | Camping Equipment        | \$5,348      | \$769          | \$340           | \$287          | \$1,395      |
| <del> </del>      | Binnoculars              | \$1,699      | \$470          | \$182           | \$171          | \$823        |
| <del> </del>      | Clothing                 | \$36,582     | \$9,763        | \$3,549         | \$3,441        | \$16,753     |
| <del> </del>      | Taxidermy                | \$2,605      | \$1,378        | \$356           | \$462          | \$2,196      |
| <del> </del>      | Magazine Subscriptions   | \$16,389     | \$3,117        | \$895           | \$1,058        | \$5,071      |
| <del> </del>      | Club Dues                | \$4,929      | \$1,663        | \$674           | \$603          | \$2,940      |
| <del> </del>      | License Fees             | \$1,468      | \$1,346        | \$0             | \$709          | \$2,056      |
| <u> </u>          | New Boat Purchase        | \$85,926     | \$9,772        | \$3,029         | \$3,307        | \$16,108     |
| <del> </del>      | Used Boat Purchase       | \$1,243      | . ,            | \$148           | \$189          | \$918        |
| <b> </b>          | New Canoe Purchase       | \$1,009      | \$115          | \$36            | \$39           | \$189        |
| <u> </u>          | Used Canoe Purchase      | \$0          | \$0            | \$0             | \$0            | \$0          |
| <u> </u>          | New Accessory Purchase   | \$17,687     | \$4,175        | \$2,035         | \$1,600        | \$7,810      |
|                   | Used Accessory Purchase  | \$0          | \$0            | \$0             | \$0            | \$0          |
|                   | Boat Insurance           | \$29,382     | \$9,332        | \$5,500         | \$3,812        | \$18,645     |
| <u> </u>          | Boat Maintenance         | \$13,243     | \$664          | \$498           | \$298          | \$1,460      |
|                   | Boat Registration        | \$3,810      | \$3,494        | \$0             | \$888          | \$4,382      |
|                   | Boat Storage             | \$52,811     | \$9,013        | \$12,427        | \$5,585        | \$27,026     |
| _                 | Boat Purchase Fees       | \$3,349      | \$1,528        | \$423           | \$501          | \$2,452      |
|                   | New Vehicle Purchase     | \$91,916     |                | \$1,995         | \$963          | \$4,712      |
|                   | Used Vehicle Purchase    | \$707        | \$330          | \$84            | \$107          | \$522        |
|                   | Vehicle Insurance        | \$16,561     | \$5,260        | \$3,100         | \$2,149        | \$10,509     |
|                   | Vehicle Maintenance      | \$6,272      | \$2,230        | \$642           | \$751          | \$3,623      |
| F                 | Vehicle Purchase Fees    | \$2,332      | \$1,064        | \$295           | \$349          | \$1,707      |
|                   | New Home Purchase        | \$0          | \$0            | \$0             | \$0            | \$0          |
|                   | Second Home Insurance    | \$1,588      | \$505          | \$297           | \$206          | \$1,008      |
|                   | Second Home Maintenance  | \$51,017     | \$19,044       | \$6,091         | \$6,587        | \$31,722     |
|                   | Second Home Property Tax | \$309        | \$0            | \$12            | \$3            | \$15         |
|                   | Second Home Purchase Fee | \$481        | \$0            | \$18            | \$5            | \$23         |
| -                 | Real Estate Commissions  | \$0          | \$0            | \$0             | \$0            | \$0          |
| <b>–</b>          | Total Annual             | \$620,643    | T -            | \$56,751        | \$44,926       | \$216,128    |
| Total             | i Vidi Alliudi           | \$770,983    |                | \$69,494        | \$57,239       | \$276,032    |

Table 76. Total Employment Generated in New York from Marine Recreational Fishing in 2006 (employment is total jobs, expenditures are in thousands of dollars)

| <b>y</b> - · - · , <b>r</b> | enditures are in thousands<br>NY |                      | Direct Impact | Indirect Impact | Induced Impact | Total Impact |
|-----------------------------|----------------------------------|----------------------|---------------|-----------------|----------------|--------------|
| Impact Type                 | Impact Category                  | \$32,015             |               | 36              | 51             | 234          |
| Trip Impacts                | Private Transportation           | ψ02,010              | 147           | 50              | 01             | 20-          |
| Trip illipaoto              | Public Transportation            | \$291                | 4             | 1               | 1              | 6            |
|                             | Auto Rental                      | \$407                | 2             | 1               | 1              | 4            |
|                             | Food from Grocery Stores         | \$16,911             | 75            | 18              | 19             | 112          |
|                             | Food from Restaurants            | \$5,565              | _             | 12              | 15             | 122          |
|                             | Lodging                          | \$3,189              |               | 7               | 8              | 42           |
|                             | Boat Fuel                        | \$32,536             |               | 36              | 51             | 237          |
|                             | Boat & Equipment Rental          | \$660                |               | 1               | 2              | 12           |
|                             | Charter Fees                     | \$22,425             | 288           | 51              | 58             | 396          |
|                             | Charter Crew Tips                | \$1,891              | 24            | 4               | 5              | 33           |
|                             | Catch Processing                 | \$1,891              | 0             | 0               | 0              | 0            |
|                             | Access & Parking                 | \$2,438              | 26            | 6               | 6              | 38           |
|                             | Bait                             | \$17,477             | 102           | 14              | 20             | 137          |
|                             | Ice                              | \$2,411              | 102           | 2               | 3              | 16           |
|                             |                                  | . ,                  |               | 12              | 17             | 114          |
|                             | Tackle Used on Trip              | \$10,825             | 85            | 12              | 17             |              |
|                             | Tournament Fees                  | \$461<br>\$936       | 6             | 0               | 1              | 8            |
|                             | Gifts and Souvenirs Trip Total   | \$836<br>\$150,340   |               | 203             | 259            | 1,522        |
| Durable Immedia             |                                  |                      |               |                 |                |              |
| Durable Impacts             | Tackle                           | \$56,109<br>\$90,022 |               | 66<br>106       | 75<br>120      | 277<br>444   |
|                             | Rods & Reels                     |                      | 62            | 31              | 34             | 127          |
|                             | Other Gear                       | \$25,847             | 17            |                 |                | 28           |
|                             | Camping Equipment                | \$5,348              |               | 5<br>3          | 6              |              |
|                             | Binnoculars                      | \$1,699              |               | 52              | 72             | 11<br>308    |
|                             | Clothing                         | \$36,582             | 184           | 52<br>8         | 10             |              |
|                             | Taxidermy                        | \$2,605              | 17            |                 |                | 34           |
|                             | Magazine Subscriptions           | \$16,389             | 22            | 12              | 22             | 57           |
|                             | Club Dues                        | \$4,929              |               | 11              | 13<br>12       | 87           |
|                             | License Fees                     | \$1,468              |               |                 |                | 30           |
|                             | New Boat Purchase                | \$85,926             |               | 46              | 70             | 557          |
|                             | Used Boat Purchase               | \$1,243              |               | 2               | 4              | 17           |
|                             | New Canoe Purchase               | \$1,009              |               |                 |                | 7            |
|                             | Used Canoe Purchase              | \$0                  | 0             | 0               | 0              | 0            |
|                             | New Accessory Purchase           | \$17,687             | 124           | 28              | 34             | 186          |
|                             | Used Accessory Purchase          | \$0                  |               | 0               | 0              | 0            |
|                             | Boat Insurance                   | \$29,382             | 98            | 57              | 80             | 235          |
|                             | Boat Maintenance                 | \$13,243             |               | 7               | 6              | 30           |
|                             | Boat Registration                | \$3,810              | 47<br>91      |                 | 19             | 66           |
|                             | Boat Storage                     | \$52,811             | _             | 174             | 118            | 383          |
|                             | Boat Purchase Fees               | \$3,349              |               | 6               | 11             | 27           |
|                             | New Vehicle Purchase             | \$91,916             |               | 30              | 20             | 70           |
|                             | Used Vehicle Purchase            | \$707                | 6             | 1               | 2              | 10           |
|                             | Vehicle Insurance                | \$16,561             | 55            | 32              | 45             | 133          |
|                             | Vehicle Maintenance              | \$6,272              | 80            | 11              | 16             | 107          |
|                             | Vehicle Purchase Fees            | \$2,332              | 7             | 4               | 7              | 19           |
|                             | New Home Purchase                | \$0                  |               | 0               | 0              | 0            |
|                             | Second Home Insurance            | \$1,588              |               | <u>3</u>        | 4              | 13           |
|                             | Second Home Maintenance          | \$51,017             |               |                 | 139            | 579          |
|                             | Second Home Property Tax         | \$309                |               | 0               | 0              |              |
|                             | Second Home Purchase Fee         | \$481                | 0             |                 | 0              |              |
|                             | Real Estate Commissions          | \$0                  |               | 0               | 0              | 0.046        |
|                             | Total Annual                     | \$620,643            |               | 805             | 943            | 3,843        |
| Total                       |                                  | \$770,983            | 3,154         | 1,008           | 1,203          | 5,364        |

Table 77. Total Economic Impacts Generated in New York from Marine Recreational Fishing Trip Expenditures by Resident Status and Mode in 2006 (in thousands of dollars except employment is total jobs)

| 1              |                 |                        |                  |                       | T                |                   |
|----------------|-----------------|------------------------|------------------|-----------------------|------------------|-------------------|
| N              | Υ               | Expenditures (\$1,000) | Output (\$1,000) | Value Added (\$1,000) | Income (\$1,000) | Employment (Jobs) |
| Fishing Mode   | Resident Status | \$30,347               | \$46,958         | \$28,441              | \$16,443         | 477               |
| Party/Charter  | Resident        |                        |                  |                       |                  |                   |
|                | Non-Resident    | \$4,122                | \$6,530          | \$3,949               | \$2,290          | 65                |
|                | Total           | \$34,468               | \$53,488         | \$32,389              | \$18,733         | 542               |
| Private/Rental | Resident Status | \$78,198               | \$75,995         | \$47,662              | \$27,290         | 624               |
|                | Resident        |                        |                  |                       |                  |                   |
|                | Non-Resident    | \$2,648                | \$3,167          | \$1,898               | \$1,133          | 31                |
|                | Total           | \$80,847               | \$79,162         | \$49,561              | \$28,423         | 654               |
| Shore          | Resident Status | \$31,581               | \$31,717         | \$19,368              | \$11,486         | 293               |
|                | Resident        |                        |                  |                       |                  |                   |
|                | Non-Resident    | \$3,444                | \$3,468          | \$2,111               | \$1,262          | 33                |
|                | Total           | \$35,025               | \$35,185         | \$21,479              | \$12,747         | 326               |
| Total          | Resident Status | \$140,126              | \$154,670        | \$95,471              | \$55,219         | 1,393             |
|                | Resident        |                        |                  |                       |                  |                   |
|                | Non-Resident    | \$10,214               | \$13,165         | \$7,958               | \$4,684          | 128               |
|                | Total           | \$150,340              | \$167,835        | \$103,429             | \$59,904         | 1,522             |

Table 78. Federal and State Tax Impacts Generated in New York from Marine Recreational Fishing in 2006 (in thousands of dollars)

| Catanani                                     | Entity                               |                |                    |                        | `                          | Indirect Business Tax | Total     |
|--|--------------------------------------|----------------|--------------------|------------------------|----------------------------|-----------------------|-----------|
| Category Transfers                           | Entity Enterprises (Corporations)    | \$241          | Proprietary income | Household Expenditures | Enterprises (Corporations) | indirect business rax |           |
|  |                                      | \$241<br>\$241 |                    | •                      |                            | •                     | \$241     |
| Enterprise Sub-Total                         | Enterprises (Corporations)           | \$241          |                    |                        |                            |                       | \$241     |
| Corporate Profits Tax                        | Federal Government Non-Defense       |                |                    |                        | \$10,275                   |                       | \$10,275  |
| Indirect Business Tax: Custom Duty           | Federal Government Non-Defense       |                |                    |                        |                            | \$886                 | \$886     |
| Indirect Business Tax: Excixe Tax            | Federal Government Non-Defense       |                |                    |                        |                            | \$2,389               | \$2,389   |
| Indirect Business Tax: Fed Non Taxes         | Federal Government Non-Defense       |                |                    |                        |                            | \$1,083               | \$1,083   |
| Personal Tax: Estate and Gift Tax            | Federal Government Non-Defense       |                |                    |                        |                            | -                     |           |
| Personal Tax:Income Tax                      | Federal Government Non-Defense       |                |                    | \$24,593               |                            |                       | \$24,593  |
|  | Federal Government Non-Defense       |                |                    |                        |                            |                       | 1-        |
| Social Insurance Tax-Employee Contribution   | Federal Government Non-Defense       | \$13,335       | \$1,647            |                        |                            |                       | \$14,982  |
| Social Insurance Tax-Employer Contribution   | Federal Government Non-Defense       | \$13,533       |                    |                        |                            |                       | \$821     |
| Federal Non Defense Sub-Total                | Federal Government Non-Defense       | \$26,868       | \$1,647            | \$24,593               | \$10,275                   | \$4,358               | \$67,741  |
| Corporate Profit Tax                         | State/Local Government Non-Education |                |                    | •                      |                            |                       | \$3,741   |
| Dividends                                    | State/Local Government Non-Education |                |                    | •                      |                            |                       | \$4,191   |
| Indirect Business Tax: Motor Vehicle License | State/Local Government Non-Education |                |                    |                        |                            | \$189                 | \$189     |
| Indirect Business Tax: Other Taxes           | State/Local Government Non-Education |                |                    |                        |                            | \$2,844               | \$2,844   |
| Indirect Business Tax: Property Tax          | State/Local Government Non-Education |                |                    |                        |                            | \$17,307              | \$17,307  |
| Indirect Business Tax: S/L Non Taxes         | State/Local Government Non-Education |                |                    |                        |                            | \$445                 | \$445     |
| Indirect Business Tax: Sales Tax             | State/Local Government Non-Education |                |                    |                        |                            | \$15,349              | \$15,349  |
| Indirect Business Tax: Severance Tax         | State/Local Government Non-Education |                |                    |                        |                            | \$0                   | \$0       |
| Personal Tax: Estate and Gift Tax            | State/Local Government Non-Education |                |                    |                        |                            |                       | i         |
| Personal Tax: Income Tax                     | State/Local Government Non-Education |                |                    | \$10,648               |                            |                       | \$10,648  |
| Personal Tax: Motor Vehicle License          | State/Local Government Non-Education |                |                    | \$166                  |                            |                       | \$166     |
| Personal Tax: Non Taxes (Fines-Fees)         | State/Local Government Non-Education |                |                    | \$1,993                |                            |                       | \$1,993   |
| Personal Tax: Other Tax (Fish/Hunt)          | State/Local Government Non-Education |                |                    | \$5                    |                            |                       | \$5       |
| Personal Tax: Property Tax                   | State/Local Government Non-Education |                |                    | \$171                  |                            |                       | \$171     |
| Social Insurance Tax-Employee Contribution   | State/Local Government Non-Education | \$205          |                    |                        |                            |                       | \$205     |
| Social Insurance Tax-Employer Contribution   | State/Local Government Non-Education | \$821          |                    |                        |                            |                       | \$821     |
| State/Local Sub-Total                        | State/Local Government Non-Education | \$1,026        |                    | \$12,984               | \$7,932                    | \$36,135              | \$58,077  |
| Total  | All                                  | \$28,135       | \$1,647            | \$37,577               | \$18,207                   | \$40,493              | \$126,059 |

|                        | rpenditures by Mode                               | and Reside                                       | ni Status III K    |                | nt Status        |                |
|------------------------|---|--|--------------------|----------------|------------------|----------------|
|                        | KI  |  | Reside             |                | Non-Res          | ident          |
|                        |   |  | Mean Expenditure   | Standard Error | Mean Expenditure | Standard Error |
| Expenditure Type       | Expenditure Category                              | Fishing Mode                                     | \$6.58             | 0.28           | \$16.95          | 0.6            |
| Trip Expenditures      | Private Transportation                            | Party/Charter<br>Private/Rental                  | \$5.89             | 0.27           | \$15.76          | 1.2            |
|                        |   | Shore  | \$6.06             | 0.27           |                  |                |
|                        | Public Transportation                             | Party/Charter                                    | \$0.00             | 0.27           |                  |                |
|                        |   | Private/Rental                                   | \$0.01             | 0.01           |                  |                |
|                        |   | Shore  | \$0.16             | 0.16           | \$0.05           | 0.0            |
|                        | Auto Rental                                       | Party/Charter                                    | \$0.00             | 0              |                  |                |
|                        |   | Private/Rental                                   | \$0.00             | 0              |                  |                |
|                        | Food from Crosswy Stores                          | Shore  | \$0.03             | 0.03           |                  |                |
|                        | Food from Grocery Stores                          | Party/Charter<br>Private/Rental                  | \$5.44<br>\$3.10   | 0.48<br>0.27   | \$7.70<br>\$5.89 |                |
|                        |   | Shore  | \$2.09             | 0.27           |                  |                |
|                        | Food from Restaurants                             | Party/Charter                                    | \$2.73             | 0.41           | \$7.75           |                |
|                        |   | Private/Rental                                   | \$1.27             | 0.21           |                  |                |
|                        |   | Shore  | \$1.53             | 0.2            | \$10.33          |                |
|                        | Lodging   | Party/Charter                                    | \$0.00             | 0              |                  |                |
|                        |   | Private/Rental                                   | \$0.00             | 0              |                  |                |
|                        | 5 15 1  | Shore  | \$0.05             | 0.05           |                  |                |
|                        | Boat Fuel   | Private/Rental                                   | \$11.01            | 1.24<br>0      |                  |                |
|                        | Boat & Equipment Rental                           | Party/Charter<br>Private/Rental                  | \$0.00<br>\$0.00   | 0              |                  |                |
|                        |   | Shore  | \$0.00             | 0              |                  |                |
|                        | Charter Fees                                      | Party/Charter                                    | \$56.76            | 6.17           |                  |                |
|                        | Charter Crew Tips                                 | Party/Charter                                    | \$3.24             | 0.46           | \$5.20           |                |
|                        | Catch Processing                                  | Party/Charter                                    | \$0.02             | 0.02           |                  |                |
|                        |   | Private/Rental                                   | \$0.00             | 0              |                  |                |
|                        |   | Shore  | \$0.00             | 0              |                  |                |
|                        | Access & Parking                                  | Party/Charter                                    | \$0.00             | 0.02           |                  |                |
|                        |   | Private/Rental<br>Shore                          | \$0.02<br>\$0.12   | 0.02           |                  |                |
|                        | Bait  | Party/Charter                                    | \$0.04             | 0.03           |                  |                |
|                        | 24.1  | Private/Rental                                   | \$2.33             | 0.3            |                  |                |
|                        |   | Shore  | \$2.14             | 0.24           |                  |                |
|                        | Ice   | Party/Charter                                    | \$0.48             | 0.09           | \$0.64           | 0.0            |
|                        |   | Private/Rental                                   | \$0.56             | 0.08           |                  |                |
|                        |   | Shore  | \$0.12             | 0.03           |                  |                |
|                        | Tackle Used on Trip                               | Party/Charter                                    | \$2.19             | 0.35           |                  |                |
|                        |   | Private/Rental                                   | \$1.59<br>\$2.25   | 0.3<br>0.42    |                  |                |
|                        | Tournament Fees                                   | Shore<br>Party/Charter                           | \$1.28             | 0.42           |                  |                |
|                        | rournament rees                                   | Private/Rental                                   | \$0.00             | 0.21           |                  |                |
|                        |   | Shore  | \$0.00             | 0              |                  |                |
|                        | Gifts and Souvenirs                               | Party/Charter                                    | \$0.05             | 0.05           | \$0.35           | 0.1            |
|                        |   | Private/Rental                                   | \$0.00             | 0              |                  |                |
|                        |   | Shore  | \$0.00             | 0              |                  |                |
|                        | Trip Total  | Party/Charter                                    | \$78.81            | 8.54           |                  |                |
|                        |   | Private/Rental<br>Shore                          | \$25.78<br>\$14.54 | 2.68<br>1.7    |                  |                |
| Equipment Expenditures | Tackle  | Silore   | \$51.76            | 17.9           |                  | 6.3            |
| =quipinoni =xponunuio  | Rods & Reels                                      |  | \$60.86            | 18.78          |                  |                |
|                        | Other Gear  |  | \$22.07            | 5.64           |                  |                |
|                        | Camping Equipment                                 |  | \$17.53            | 16.05          |                  |                |
|                        | Binnoculars                                       |  | \$0.40             | 0.21           | \$1.87           |                |
|                        | Clothing  |  | \$9.46             | 3.66           |                  |                |
|                        | Taxidermy Magazina Subscriptions                  | -  | \$2.69<br>\$6.37   | 2.67           |                  |                |
|                        | Magazine Subscriptions Club Dues                  | <del> </del>                                     | \$6.37<br>\$2.37   | 2.19<br>1.12   |                  |                |
|                        | License Fees                                      | <del>                                     </del> | \$2.37<br>\$1.60   | 1.35           |                  |                |
|                        | New Boat Purchase                                 | İ  | \$2.00             |                |                  |                |
|                        | Used Boat Purchase                                |  | \$0.10             | 0.07           |                  | 0.0            |
|                        | New Canoe Purchase                                |  | \$8.61             | 6.83           |                  |                |
|                        | Used Canoe Purchase                               | <u> </u>   | \$0.00             | 0              |                  |                |
|                        | New Accessory Purchase                            | <b>.</b>   | \$28.07            | 11.97          |                  |                |
|                        | Used Accessory Purchase                           | <del>                                     </del> | \$0.03<br>\$15.84  | 0.04           |                  |                |
|                        | Boat Insurance Boat Maintenance                   | <del>                                     </del> | \$15.84<br>\$7.37  | 6.23<br>2.48   |                  |                |
|                        | Boat Maintenance Boat Registration                |  | \$7.37<br>\$6.66   | 2.48           |                  |                |
|                        | Boat Storage                                      | 1  | \$15.76            | 11.09          |                  |                |
|                        | Boat Purchase Fees                                |  | \$0.57             | 0.47           |                  |                |
|                        | New Vehicle Purchase                              |  | \$6.39             | 6.55           |                  |                |
|                        | Used Vehicle Purchase                             |  | \$1.60             | 1.64           | \$0.00           |                |
|                        | Vehicle Insurance                                 |  | \$31.03            | 15.85          |                  |                |
|                        | Vehicle Maintenance                               |  | \$20.46            | 8.29           |                  |                |
|                        | Vehicle Purchase Fees                             |  | \$0.22             | 0.22           |                  |                |
|                        | New Home Purchase                                 | -  | \$0.00             |                |                  |                |
|                        | Second Home Insurance                             |  | \$1.01<br>\$2.52   | 1.03           |                  |                |
|                        | Second Home Property Tay                          | <del>                                     </del> | \$2.52<br>\$0.00   | 2.58           |                  |                |
|                        | Second Home Property Tax Second Home Purchase Fee | <del>                                     </del> | \$0.00<br>\$0.00   | 0              |                  |                |
|                        | Real Estate Commissions                           | <del>                                     </del> | \$0.00             |                |                  |                |
|                        | iveal Estate Collillissions                       |  | \$323.35           |                |                  | 1              |

Table 80. Total Marine Recreational Fishing Expenditures in Rhode Island by Resident Status in 2006 (in thousands of dollars)

| ousands of dollars)                |   |  |                     | Resider            | t Status            |                      |                     |                     |
|------------------------------------|---|--|---------------------|--------------------|---------------------|----------------------|---------------------|---------------------|
|                                    | •••   |  |                     | Resident           |                     | N                    | on-Resident         |                     |
| F                                  | F   | Fishing Made                                     | Total Expenditure   | Lower Bound        |                     | Total Expenditure    | Lower Bound         | Upper Bound<br>\$87 |
| Expenditure Type Trip Expenditures | Expenditure Category Private Transportation         | Fishing Mode<br>Party/Charter                    | \$80                | \$9                | \$151               | \$680                | \$487               | \$87                |
|                                    |   | Private/Rental                                   | \$2,544             | \$2,044            | \$3,045             | \$3,768              | \$2,706             | \$4,83              |
|                                    |   | Shore  | \$2,766             | \$2,214            | \$3,318             | \$7,142              | \$5,332             | \$8,95              |
|                                    | Public Transportation                               | Party/Charter                                    | \$0<br>\$4          | \$0<br>\$0         | \$0<br>\$12         | \$3<br>\$0           | \$0<br>\$0          |                     |
|                                    |   | Private/Rental<br>Shore                          | \$75                | \$0                | \$222               | \$27                 | \$0                 |                     |
|                                    | Auto Rental   | Party/Charter                                    | \$0                 | \$0                | \$0                 | \$0                  | \$0                 |                     |
|                                    |   | Private/Rental                                   | \$0                 | \$0                | \$0                 | \$0                  | \$0                 | \$                  |
|                                    | Food from Grocery Stores                            | Shore  | \$12                | \$0                | \$35                | \$10                 | \$0                 |                     |
|                                    | Food from Grocery Stores                            | Party/Charter<br>Private/Rental                  | \$66<br>\$1,338     | \$7<br>\$1,011     | \$126<br>\$1,665    | \$309<br>\$1,408     | \$173<br>\$713      | \$44<br>\$2,10      |
|                                    |   | Shore  | \$952               | \$687              | \$1,218             | \$3,848              | \$2,221             | \$5,47              |
|                                    | Food from Restaurants                               | Party/Charter                                    | \$33                | \$3                | \$64                | \$311                | \$205               | \$41                |
|                                    |   | Private/Rental                                   | \$550               | \$348              | \$751               | \$1,563              | \$624               | \$2,50              |
|                                    | Lodging   | Shore<br>Party/Charter                           | \$700<br>\$0        | \$479<br>\$0       | \$921<br>\$0        | \$5,426<br>\$321     | \$3,216<br>\$166    |                     |
|                                    |   | Private/Rental                                   | \$0                 | \$0                | \$0                 | \$1,050              | \$273               | \$1,82              |
|                                    |   | Shore  | \$24                | \$0                | \$72                | \$5,085              | \$2,920             | \$7,24              |
|                                    | Boat Fuel   | Private/Rental                                   | \$4,753             | \$3,416            | \$6,091             | \$2,606              | \$1,300             | \$3,91              |
|                                    | Boat & Equipment Rental                             | Party/Charter<br>Private/Rental                  | \$0<br>\$0          | \$0<br>\$0         | \$0<br>\$0          | \$3<br>\$0           | \$0<br>\$0          |                     |
|                                    |   | Shore  | \$0                 | \$0                | \$0                 | \$0                  | \$0                 |                     |
|                                    | Charter Fees  | Party/Charter                                    | \$694               | \$69               | \$1,318             | \$2,261              | \$1,612             | \$2,91              |
|                                    | Charter Crew Tips                                   | Party/Charter                                    | \$40                | \$3                | \$76                | \$209                | \$140               | \$27                |
|                                    | Catch Processing                                    | Party/Charter                                    | \$0<br>\$0          | \$0<br>\$0         | \$1<br>\$0          | \$0<br>\$0           | \$0<br>\$0          |                     |
|                                    |   | Private/Rental<br>Shore                          | \$0                 | \$0                | \$0                 | \$0                  | \$0                 |                     |
|                                    | Access & Parking                                    | Party/Charter                                    | \$0                 | \$0                | \$0                 | \$2                  | \$0                 |                     |
|                                    | _   | Private/Rental                                   | \$7                 | \$0                | \$20                | \$56                 | \$0                 |                     |
|                                    | D. 11   | Shore  | \$53                | \$0                | \$110               | \$711                | \$232               | \$1,19              |
|                                    | Bait  | Party/Charter<br>Private/Rental                  | \$0<br>\$1,007      | \$0<br>\$701       | \$1<br>\$1,312      | \$1<br>\$518         | \$0<br>\$253        | \$<br>\$78          |
|                                    |   | Shore  | \$975               | \$700              | \$1,251             | \$811                | \$541               |                     |
|                                    | Ice   | Party/Charter                                    | \$6                 | \$0                | \$11                | \$26                 | \$17                | \$3                 |
|                                    |   | Private/Rental                                   | \$241               | \$163              | \$320               | \$108                | \$50                |                     |
|                                    | Tackle Hood on Trin                                 | Shore<br>Porty/Charter                           | \$53                | \$25               | \$82                | \$108                | \$54                |                     |
|                                    | Tackle Used on Trip                                 | Party/Charter<br>Private/Rental                  | \$27<br>\$685       | \$2<br>\$408       | \$52<br>\$963       | \$105<br>\$781       | \$60<br>\$240       | \$15<br>\$1,32      |
|                                    |   | Shore  | \$1,025             | \$609              | \$1,440             | \$2,234              | \$1,308             |                     |
|                                    | Tournament Fees                                     | Party/Charter                                    | \$16                | \$1                | \$30                | \$62                 | \$42                | \$8                 |
|                                    |   | Private/Rental                                   | \$0<br>\$0          | \$0                | \$0                 | \$0                  | \$0                 |                     |
|                                    | Gifts and Souvenirs                                 | Shore<br>Party/Charter                           | \$1                 | \$0<br>\$0         | \$0<br>\$2          | \$0<br>\$14          | \$0<br>\$4          |                     |
|                                    | Onto and Oddvering                                  | Private/Rental                                   | \$0                 | \$0                | \$0                 | \$0                  | \$0                 |                     |
|                                    |   | Shore  | \$0                 | \$0                | \$0                 | \$120                | \$27                | \$21                |
| quipment Expenditures              | Trip Total  | Party/Charter                                    | \$963               | \$95               | \$1,832             | \$4,305              | \$2,907             | \$5,70              |
|                                    |   | Private/Rental<br>Shore                          | \$11,130<br>\$6,634 | \$8,091<br>\$4,714 | \$14,179<br>\$8,666 | \$11,858<br>\$25,522 | \$6,160<br>\$15,851 | \$17,61<br>\$35,21  |
|                                    | Mode Sub-Total                                      | All  | \$18,727            | \$12,899           | \$24,677            | \$41,685             | \$24,918            |                     |
|                                    | Tackle  |  | \$9,140             | \$2,811            | \$15,469            | \$9,716              | \$5,720             | \$13,71             |
|                                    | Rods & Reels  |  | \$10,746            | \$4,065            | \$17,427            | \$18,647             | \$10,680            | \$26,61             |
|                                    | Other Gear<br>Camping Equipment                     |  | \$3,897<br>\$3,095  | \$1,864<br>\$0     | \$5,930<br>\$8,652  | \$3,180<br>\$146     | \$1,762<br>\$0      | \$4,59<br>\$34      |
|                                    | Binnoculars   |  | \$5,093<br>\$71     | \$0                | \$145               | \$544                | \$0                 |                     |
|                                    | Clothing  |  | \$1,671             | \$383              | \$2,959             | \$2,825              | \$1,235             | \$4,41              |
|                                    | Taxidermy   | ļ  | \$475               | \$0                | \$1,399             | \$115                | \$0                 |                     |
|                                    | Magazine Subscriptions Club Dues                    | <del>                                     </del> | \$1,125<br>\$419    | \$349<br>\$27      | \$1,900<br>\$811    | \$6,214<br>\$133     | \$3,719<br>\$16     | \$8,71<br>\$25      |
|                                    | License Fees  | 1  | \$282               | \$0                | \$751               | \$252                | \$10                |                     |
|                                    | New Boat Purchase                                   |  | \$353               | \$0                | \$883               | \$69                 | \$0                 | \$20                |
|                                    | Used Boat Purchase                                  |  | \$17                | \$0                | \$43                | \$4                  | \$0                 |                     |
|                                    | New Canoe Purchase                                  | ļ  | \$1,521             | \$0<br>\$0         | \$3,890             | \$5,289              | \$0                 |                     |
|                                    | Used Canoe Purchase<br>New Accessory Purchase       | <del> </del>                                     | \$0<br>\$4,956      | \$0<br>\$760       | \$0<br>\$9,153      | \$0<br>\$1,305       | \$0<br>\$0          |                     |
|                                    | Used Accessory Purchase                             |  | \$6                 | \$0                | \$18                | \$0                  | \$0                 |                     |
|                                    | Boat Insurance                                      |  | \$2,797             | \$606              | \$4,988             | \$167                | \$0                 | \$33                |
|                                    | Boat Maintenance                                    |  | \$1,301             | \$423              | \$2,179             | \$61                 | \$1                 |                     |
|                                    | Boat Registration Boat Storage                      | <del> </del>                                     | \$1,176<br>\$2,782  | \$250<br>\$0       | \$2,103<br>\$6,631  | \$60<br>\$0          | \$2<br>\$0          |                     |
|                                    | Boat Purchase Fees                                  | <del> </del>                                     | \$100               | \$0                | \$262               | \$78                 |                     |                     |
|                                    | New Vehicle Purchase                                |  | \$1,129             | \$0                | \$3,395             | \$13,965             | \$0                 |                     |
|                                    | Used Vehicle Purchase                               |  | \$282               | \$0                | \$849               | \$0                  | \$0                 | \$                  |
|                                    | Vehicle Insurance                                   | ļ  | \$5,479             | \$0                | \$11,011            | \$671                | \$0                 |                     |
|                                    | Vehicle Maintenance<br>Vehicle Purchase Fees        | <del> </del>                                     | \$3,613<br>\$38     | \$702<br>\$0       | \$6,524<br>\$116    | \$257<br>\$226       | \$0<br>\$0          |                     |
|                                    | New Home Purchase                                   | <b> </b>   | \$38                | \$0                | \$116               | \$226                | \$0                 |                     |
|                                    | Second Home Insurance                               |  | \$178               | \$0                | \$536               | \$119                | \$0                 |                     |
|                                    | Second Home Maintenance                             |  | \$446               | \$0                | \$1,340             | \$1,056              | \$0                 | \$2,61              |
|                                    | Second Home Property Tax                            | ļ  | \$0                 | \$0                | \$0                 | \$0                  | \$0                 |                     |
|                                    | Second Home Purchase Fee<br>Real Estate Commissions | <del> </del>                                     | \$0<br>\$0          | \$0<br>\$0         | \$0<br>\$0          | \$0<br>\$0           | \$0<br>\$0          |                     |
|                                    |   |  |                     |                    |                     |                      |                     |                     |
|                                    | Total Annual  |  | \$57,096            | \$40,350           | \$73,843            | \$65,098             | \$40,900            | \$89,29             |

Table 81. Total Economic Impacts Generated in Rhode Island from Marine Recreational Fishing Expenditures by Resident Status in 2006 (in thousands of dollars except employment is total jobs)

|                       |                 |              |               | chreept chipioj |                | ,                   |
|-----------------------|-----------------|--------------|---------------|-----------------|----------------|---------------------|
| RI                    |                 | Expenditures | Direct Impact | Indirect Impact | Induced Impact | <b>Total Impact</b> |
| Impact Type           | Resident Status | \$75,823     | \$50,586      | \$14,411        | \$13,688       | \$78,684            |
| Output (\$1,000)      | Resident        |              |               |                 |                |                     |
|                       | Non-Resident    | \$106,783    | \$57,765      | \$14,913        | \$15,506       | \$88,184            |
|                       | Total           | \$182,606    | \$108,351     | \$29,324        | \$29,194       | \$166,869           |
| Value Added (\$1,000) | Resident Status | \$75,823     | \$21,312      | \$8,261         | \$8,394        | \$37,967            |
|                       | Resident        |              |               |                 |                |                     |
|                       | Non-Resident    | \$106,783    | \$26,535      | \$7,916         | \$9,628        | \$44,079            |
|                       | Total           | \$182,606    | \$47,847      | \$16,177        | \$18,022       | \$82,046            |
| Income (\$1,000)      | Resident Status | \$75,823     | \$15,247      | \$4,964         | \$4,503        | \$24,714            |
|                       | Resident        |              |               |                 |                |                     |
|                       | Non-Resident    | \$106,783    | \$17,588      | \$4,834         | \$5,285        | \$27,707            |
|                       | Total           | \$182,606    | \$32,836      | \$9,798         | \$9,787        | \$52,422            |
| Employment (Jobs)     | Resident Status | \$75,823     | 414           | 102             | 123            | 639                 |
|                       | Resident        |              |               |                 |                |                     |
|                       | Non-Resident    | \$106,783    | 587           | 110             | 140            | 836                 |
|                       | Total           | \$182 606    | 1 001         | 212             | 263            | 1 476               |

Table 82. Total Sales/Output Generated in Rhode Island from Marine Recreational Fishing in 2006 (in thousands of dollars)

|                 | RI                       | Expenditures | Direct Impact | Indirect Impact | Induced Impact | Total Impact |
|-----------------|--------------------------|--------------|---------------|-----------------|----------------|--------------|
| Impact Type     | Impact Category          | \$16,980     | \$10,293      | \$1,741         | \$2,857        | \$14,891     |
| Trip Impacts    | Private Transportation   | Ī            |               |                 |                |              |
|                 | Public Transportation    | \$109        | \$109         | \$22            | \$37           | \$167        |
|                 | Auto Rental              | \$21         | \$21          | \$6             | \$4            | \$32         |
|                 | Food from Grocery Stores | \$7,922      | \$3,027       | \$638           | \$856          | \$4,520      |
|                 | Food from Restaurants    | \$8,583      | \$8,583       | \$2,289         | \$2,421        | \$13,293     |
|                 | Lodging                  | \$6,480      | \$6,480       | \$1,559         | \$1,810        | \$9,850      |
|                 | Boat Fuel                | \$7,360      | \$4,462       | \$755           | \$1,238        | \$6,454      |
|                 | Boat & Equipment Rental  | \$3          | \$3           | \$1             | \$1            | \$4          |
|                 | Charter Fees             | \$2,955      | \$2,955       | \$664           | \$832          | \$4,451      |
|                 | Charter Crew Tips        | \$248        | \$248         | \$56            | \$70           | \$374        |
|                 | Catch Processing         | \$0          | \$0           | \$0             | \$0            | \$0          |
|                 | Access & Parking         | \$828        | \$828         | \$195           | \$209          | \$1,233      |
|                 | Bait                     | \$3,312      | \$3,312       | \$885           | \$1,290        | \$5,487      |
|                 | Ice                      | \$542        | \$213         | \$42            | \$64           | \$319        |
|                 | Tackle Used on Trip      | \$4,857      | \$2,617       | \$514           | \$860          | \$3,992      |
|                 | Tournament Fees          | \$77         | \$77          | \$17            | \$22           | \$116        |
|                 | Gifts and Souvenirs      | \$135        | \$31          | \$4             | \$12           | \$47         |
|                 | Trip Total               | \$60,412     | \$43,259      | \$9,388         | \$12,585       | \$65,232     |
| Durable Impacts | Tackle                   | \$18,856     | \$10,161      | \$3,312         | \$2,064        | \$15,537     |
| ·               | Rods & Reels             | \$29,393     | \$15,839      | \$5,162         | \$3,218        | \$24,219     |
|                 | Other Gear               | \$7,077      | \$3,814       | \$1,243         | \$775          | \$5,831      |
|                 | Camping Equipment        | \$3,241      | \$1,574       | \$428           | \$406          | \$2,408      |
|                 | Binnoculars              | \$615        | \$512         | \$125           | \$132          | \$769        |
|                 | Clothing                 | \$4,496      | \$2,773       | \$681           | \$645          | \$4,099      |
|                 | Taxidermy                | \$590        | \$590         | \$222           | \$158          | \$969        |
|                 | Magazine Subscriptions   | \$7,339      | \$2,596       | \$581           | \$605          | \$3,782      |
|                 | Club Dues                | \$552        | \$552         | \$124           | \$155          | \$831        |
|                 | License Fees             | \$534        | \$282         | \$0             | \$581          | \$863        |
|                 | New Boat Purchase        | \$422        | \$125         | \$25            | \$39           | \$189        |
|                 | Used Boat Purchase       | \$21         | \$21          | \$4             | \$7            | \$32         |
|                 | New Canoe Purchase       | \$6,810      | \$2,012       | \$408           | \$627          | \$3,046      |
|                 | Used Canoe Purchase      | \$0          | \$0           | \$0             | \$0            | \$0          |
|                 | New Accessory Purchase   | \$6,261      | \$4,368       | \$1,197         | \$1,258        | \$6,822      |
|                 | Used Accessory Purchase  | \$6          | \$6           | \$1             | \$2            | \$9          |
|                 | Boat Insurance           | \$2,963      | \$2,963       | \$1,378         | \$890          | \$5,232      |
|                 | Boat Maintenance         | \$1,362      | \$402         | \$66            | \$77           | \$546        |
|                 | Boat Registration        | \$1,236      | \$1,176       | \$0             | \$820          | \$1,996      |
|                 | Boat Storage             | \$2,782      | \$2,782       | \$792           | \$354          | \$3,928      |
|                 | Boat Purchase Fees       | \$178        | \$178         | \$37            | \$62           | \$276        |
|                 | New Vehicle Purchase     | \$15,094     | \$0           | \$0             | \$0            | \$0          |
|                 | Used Vehicle Purchase    | \$282        | \$282         | \$53            | \$100          | \$434        |
|                 | Vehicle Insurance        | \$6,150      | \$6,150       | \$2,860         | \$1,848        | \$10,858     |
|                 | Vehicle Maintenance      | \$3,870      | \$3,870       | \$686           | \$1,166        | \$5,723      |
|                 | Vehicle Purchase Fees    | \$264        | \$264         | \$54            | \$91           | \$410        |
|                 | New Home Purchase        | \$0          | \$0           | \$0             | \$0            | \$0          |
|                 | Second Home Insurance    | \$298        | \$298         | \$138           | \$89           | \$525        |
|                 | Second Home Maintenance  | \$1,502      | \$1,502       | \$360           | \$438          | \$2,300      |
|                 | Second Home Property Tax | \$0          | \$0           | \$0             | \$0            | \$0          |
|                 | Second Home Purchase Fee | \$0          | \$0           | \$0             | \$0            | \$0          |
|                 | Real Estate Commissions  | \$0          | \$0           | \$0             | \$0            | \$0          |
|                 | Total Annual             | \$122,195    | \$65,091      | \$19,936        | \$16,609       | \$101,636    |
| Total           |                          | \$182,606    | \$108,351     | \$29,324        | \$29,194       | \$166,869    |

Table 83. Total Value-Added Generated in Rhode Island from Marine Recreational Fishing in 2006 (in thousands of dollars)

|                 | RI                       | Expenditures | Direct Impact | Indirect Impact | Induced Impact | Total Impact |
|-----------------|--------------------------|--------------|---------------|-----------------|----------------|--------------|
| Impact Type     | Impact Category          | \$16,980     | \$6,864       | \$1,011         | \$1,752        | \$9,627      |
| Trip Impacts    | Private Transportation   | Ī            |               |                 |                |              |
|                 | Public Transportation    | \$109        | \$62          | \$13            | \$23           | \$97         |
|                 | Auto Rental              | \$21         | \$8           | \$4             | \$3            | \$14         |
|                 | Food from Grocery Stores | \$7,922      | \$1,665       | \$357           | \$525          | \$2,546      |
|                 | Food from Restaurants    | \$8,583      | \$4,183       | \$1,112         | \$1,485        | \$6,780      |
|                 | Lodging                  | \$6,480      | \$3,861       | \$868           | \$1,110        | \$5,840      |
|                 | Boat Fuel                | \$7,360      | \$2,975       | \$438           | \$759          | \$4,172      |
|                 | Boat & Equipment Rental  | \$3          | \$2           | \$0             | \$0            | \$3          |
|                 | Charter Fees             | \$2,955      | \$1,805       | \$366           | \$510          | \$2,681      |
|                 | Charter Crew Tips        | \$248        | \$152         | \$31            | \$43           | \$225        |
|                 | Catch Processing         | \$0          | \$0           | \$0             | \$0            | \$0          |
|                 | Access & Parking         | \$828        | \$435         | \$108           | \$128          | \$671        |
|                 | Bait                     | \$3,312      | \$1,525       | \$463           | \$791          | \$2,779      |
|                 | Ice                      | \$542        | \$131         | \$24            | \$39           | \$195        |
|                 | Tackle Used on Trip      | \$4,857      | \$1,641       | \$305           | \$528          | \$2,474      |
|                 | Tournament Fees          | \$77         | \$47          | \$10            | \$13           | \$70         |
|                 | Gifts and Souvenirs      | \$135        | \$23          | \$2             | \$8            | \$33         |
|                 | Trip Total               | \$60,412     | \$25,380      | \$5,111         | \$7,717        | \$38,208     |
| Durable Impacts | Tackle                   | \$18,856     | \$2,361       | \$1,654         | \$1,266        | \$5,281      |
| •               | Rods & Reels             | \$29,393     | \$3,680       | \$2,579         | \$1,973        | \$8,232      |
|                 | Other Gear               | \$7,077      | \$886         | \$621           | \$475          | \$1,982      |
|                 | Camping Equipment        | \$3,241      | \$523         | \$215           | \$249          | \$988        |
|                 | Binnoculars              | \$615        | \$267         | \$62            | \$81           | \$411        |
|                 | Clothing                 | \$4,496      | \$879         | \$365           | \$396          | \$1,639      |
|                 | Taxidermy                | \$590        | \$177         | \$136           | \$97           | \$410        |
|                 | Magazine Subscriptions   | \$7,339      | \$1,026       | \$325           | \$371          | \$1,723      |
|                 | Club Dues                | \$552        | \$337         | \$68            | \$95           | \$501        |
|                 | License Fees             | \$534        | \$534         | \$0             | \$454          | \$988        |
|                 | New Boat Purchase        | \$422        | \$73          | \$15            | \$24           | \$111        |
|                 | Used Boat Purchase       | \$21         | \$14          | \$2             | \$4            | \$20         |
|                 | New Canoe Purchase       | \$6,810      | \$1,172       | \$240           | \$384          | \$1,797      |
|                 | Used Canoe Purchase      | \$0          | \$0           | \$0             | \$0            | \$0          |
|                 | New Accessory Purchase   | \$6,261      | \$2,043       | \$565           | \$771          | \$3,380      |
|                 | Used Accessory Purchase  | \$6          | \$4           | \$1             | \$1            | \$6          |
|                 | Boat Insurance           | \$2,963      | \$1,181       | \$975           | \$546          | \$2,702      |
|                 | Boat Maintenance         | \$1,362      | \$125         | \$33            | \$47           | \$205        |
|                 | Boat Registration        | \$1,236      | \$1,236       | \$0             | \$526          | \$1,762      |
|                 | Boat Storage             | \$2,782      | \$424         | \$441           | \$217          | \$1,082      |
|                 | Boat Purchase Fees       | \$178        | \$117         | \$21            | \$38           | \$176        |
|                 | New Vehicle Purchase     | \$15,094     | \$0           | \$0             | \$0            | \$0          |
|                 | Used Vehicle Purchase    | \$282        | \$184         | \$31            | \$61           | \$276        |
|                 | Vehicle Insurance        | \$6,150      | \$2,451       | \$2,023         | \$1,133        | \$5,607      |
|                 | Vehicle Maintenance      | \$3,870      | \$1,944       | \$375           | \$715          | \$3,034      |
|                 | Vehicle Purchase Fees    | \$264        | \$173         | \$32            | \$56           | \$261        |
|                 | New Home Purchase        | \$0          | \$0           | \$0             | \$0            | \$0          |
|                 | Second Home Insurance    | \$298        | \$119         | \$98            | \$55           | \$271        |
|                 | Second Home Maintenance  | \$1,502      | \$538         | \$185           | \$269          | \$991        |
|                 | Second Home Property Tax | \$0          | \$0           | \$0             | \$0            | \$0          |
|                 | Second Home Purchase Fee | \$0          | \$0           | \$0             | \$0            | \$0          |
|                 | Real Estate Commissions  | \$0          | \$0           | \$0             | \$0            | \$0          |
|                 | Total Annual             | \$122,195    | \$22,467      | \$11,066        | \$10,306       | \$43,838     |
| Total           |                          | \$182,606    | \$47,847      | \$16,177        | \$18,022       | \$82,046     |

Table 84. Total Income Generated in Rhode Island from Marine Recreational Fishing in 2006 (in thousands of dollars)

| of dollars)       | RI                       | Expenditures   | Direct Impact | Indirect Impact | Induced Impact | Total Impact |
|-------------------|--------------------------|----------------|---------------|-----------------|----------------|--------------|
| Impact Type       | Impact Category          | \$16,980       |               | \$609           | \$940          | \$5,140      |
| Trip Impacts      | Private Transportation   | ψ10,500        | ΨΟ,ΟΘΊ        | Ψουσ            | ΨΟΨΟ           | ψο, ι το     |
| 111p illipaots    | Public Transportation    | \$109          | \$47          | \$8             | \$12           | \$67         |
|                   | Auto Rental              | \$21           | \$4           | \$2             | \$1            | \$8          |
|                   | Food from Grocery Stores | \$7,922        | \$1,051       | \$213           | \$282          | \$1,545      |
|                   | Food from Restaurants    | \$8,583        | \$2,948       | \$645           | \$797          | \$4,390      |
|                   | Lodging                  | \$6,480        |               | \$503           | \$596          | \$3,271      |
|                   | Boat Fuel                | \$7,360        | \$1,557       | \$264           | \$407          | \$2,228      |
|                   | Boat & Equipment Rental  | \$3            |               | \$0             | \$0            | \$1          |
| 1                 | Charter Fees             | \$2,955        |               | \$218           | \$274          | \$1,507      |
| 1                 | Charter Crew Tips        | \$248          | \$85          | \$18            | \$23           | \$127        |
|                   | Catch Processing         | \$0            | \$0           | \$0             | \$0            | \$0          |
| 1                 | Access & Parking         | \$828          |               | \$67            | \$69           | \$379        |
| 1                 | Bait                     | \$3,312        | \$1,571       | \$317           | \$424          | \$2,312      |
| 1                 | Ice                      | \$542          | \$80          | \$14            | \$21           | \$115        |
| 1                 | Tackle Used on Trip      | \$4,857        | \$1,096       | \$176           | \$283          | \$1,555      |
| <br>              | Tournament Fees          | \$77           | \$1,090       | \$6             | \$203<br>\$7   | \$39         |
|                   | Gifts and Souvenirs      | \$135          |               | \$0<br>\$1      | \$4            | \$22         |
|                   | Trip Total               | \$60,412       |               | \$3,060         | \$4,140        | \$22,706     |
| Durable Impacts   | Tackle                   | \$18,856       |               | \$1,058         | \$679          | \$3,725      |
| Durable Illipacts | Rods & Reels             | \$29,393       |               | \$1,650         | \$1,059        | \$5,807      |
|                   | Other Gear               | \$7,077        | \$746         | \$397           | \$255          | \$1,398      |
|                   | Camping Equipment        | \$3,241        | \$459         | \$141           | \$134          | \$734        |
|                   | Binnoculars              | \$615          |               | \$40            | \$43           | \$239        |
|                   | Clothing                 | \$4,496        |               | \$219           | \$212          | \$1,164      |
|                   | Taxidermy                | \$590          | \$153         | \$75            | \$52           | \$280        |
|                   | Magazine Subscriptions   | \$7,339        |               | \$202           | \$199          | \$1,092      |
|                   | Club Dues                | \$552<br>\$552 | \$189         | \$202<br>\$41   | \$51           | \$281        |
|                   | License Fees             | \$532<br>\$534 | \$490         | \$0             | \$340          | \$830        |
|                   | New Boat Purchase        | \$422          | \$49          | \$9             | \$13           | \$70         |
| 1                 | Used Boat Purchase       | \$21           | \$10          | \$3<br>\$1      | \$2            | \$13         |
|                   | New Canoe Purchase       | \$6,810        |               | \$138           | \$206          | \$1,132      |
| 1                 | Used Canoe Purchase      | \$0,510        |               | \$0             | \$0            | \$1,132      |
| 1                 | New Accessory Purchase   | \$6,261        | \$1,502       | \$359           | \$414          | \$2,274      |
| 1                 | Used Accessory Purchase  | \$6            |               | \$0<br>\$0      | \$1            | \$4          |
| 1                 | Boat Insurance           | \$2,963        | _             | \$531           | \$293          | \$1,613      |
|                   | Boat Maintenance         | \$1,362        | \$93          | \$21            | \$25           | \$140        |
| 1                 | Boat Registration        | \$1,236        |               | \$0             | \$305          | \$1,439      |
|                   | Boat Storage             | \$2,782        | \$221         | \$301           | \$116          | \$639        |
|                   | Boat Purchase Fees       | \$178          | · ·           | \$15            | \$20           | \$111        |
|                   | New Vehicle Purchase     | \$15,094       |               | \$0             | \$0            | \$0          |
|                   | Used Vehicle Purchase    | \$282          | \$130         | \$18            | \$33           | \$180        |
|                   | Vehicle Insurance        | \$6,150        |               | \$1,103         | \$608          | \$3,347      |
|                   | Vehicle Maintenance      | \$3,870        |               | \$221           | \$384          | \$2,093      |
|                   | Vehicle Purchase Fees    | \$264          |               | \$22            | \$30           | \$165        |
|                   | New Home Purchase        | \$0            |               | \$0             | \$0            | \$0          |
|                   | Second Home Insurance    | \$298          |               | \$53            | \$29           | \$162        |
| · •               | Second Home Maintenance  | \$1,502        | \$518         | \$122           | \$144          | \$785        |
| · •               | Second Home Property Tax | \$0            |               | \$0             | \$0            | \$0          |
| ŀ                 | Second Home Purchase Fee | \$0            |               | \$0             | \$0            | \$0          |
| ŀ                 | Real Estate Commissions  | \$0            | \$0           | \$0             | \$0<br>\$0     | \$0          |
| ŀ                 | Total Annual             | \$122,195      |               | \$6,738         | \$5,647        | \$29,716     |
| Total             | i otai Ailiidai          | \$182,606      |               | \$9,798         | \$9,787        | \$52,422     |
| i otai            |                          | ψ102,000       | ψυ2,000       | ψυ, ε υ         | ψυ,101         | ΨυΖ, ΤΖΖ     |

Table 85. Total Employment Generated in Rhode Island from Marine Recreational Fishing in 2006 (employment is total jobs, expenditures are in thousands of dollars)

|                 | RI   | Expenditures     | Direct Impact | Indirect Impact | Induced Impact | Total Impact |
|-----------------|--|------------------|---------------|-----------------|----------------|--------------|
| Impact Type     | Impact Category                                | \$16,980         |               | 14              | 26             | 116          |
| Trip Impacts    | Private Transportation                         | , ,              |               |                 |                |              |
|                 | Public Transportation                          | \$109            | 2             | 0               | 0              | 2            |
|                 | Auto Rental                                    | \$21             | 0             | 0               | 0              |              |
|                 | Food from Grocery Stores                       | \$7,922          | 35            | 5               | 8              | 48           |
|                 | Food from Restaurants                          | \$8,583          |               | 19              | 22             | 206          |
|                 | Lodging  | \$6,480          |               | 12              | 16             | 104          |
|                 | Boat Fuel                                      | \$7,360          | 33            | 6               | 11             | 50           |
|                 | Boat & Equipment Rental                        | \$3              | 0             | 0               | 0              | C            |
|                 | Charter Fees                                   | \$2,955          | 35            | 6               | 7              | 48           |
|                 | Charter Crew Tips                              | \$248            |               | 1               | 1              | 4            |
|                 | Catch Processing                               | \$0              |               | 0               | 0              | C            |
|                 | Access & Parking                               | \$828            | -             | 2               | 2              | 12           |
|                 | Bait   | \$3,312          | 75            | 7               | 12             | 94           |
|                 | lce  | \$542            | 3             | 0               | 1              | 4            |
|                 | Tackle Used on Trip                            | \$4,857          | 39            | 4               | 8              | 51           |
|                 | Tournament Fees                                | \$77             | 1             | 0               | 0              | 1            |
|                 | Gifts and Souvenirs                            | \$135            | 1             | 0               | 0              | 1            |
|                 | Trip Total                                     | \$60,412         | 552           | 77              | 113            | 741          |
| Durable Impacts | Tackle   | \$18,856         |               | 21              | 113            | 95           |
| Durable Impacts | Rods & Reels                                   | \$29,393         |               | 33              | 29             | 148          |
|                 | Other Gear                                     | \$7,077          | 21            | 8               | 7              | 36           |
|                 | Camping Equipment                              | \$3,241          | 10            | 3               | 4              | 17           |
|                 | Binnoculars                                    | \$615            | 3             | 1               | 1              | 5            |
|                 | Clothing                                       | \$4,496          |               | 5               | 6              | 34           |
|                 | Taxidermy                                      | \$590            |               | 5               | 1              | 15           |
|                 | Magazine Subscriptions                         | \$7,339          | 12            | 4               | 5              | 22           |
|                 | Club Dues                                      | \$552            | 6             | 1               | 1              | 9            |
|                 | License Fees                                   | \$532<br>\$534   |               | 0               |                | 13           |
|                 | New Boat Purchase                              | \$422            | 3             | 0               | 0              | 3            |
|                 | Used Boat Purchase                             | \$21             | 0             | 0               | 0              | C            |
|                 | New Canoe Purchase                             | \$6,810          | _             | 3               | 6              | 51           |
|                 | Used Canoe Purchase                            | \$0,810          |               | 0               | 0              | (            |
|                 |  | \$6,261          | 49            | 7               | 11             | 68           |
|                 | New Accessory Purchase Used Accessory Purchase | \$6,261          |               | 0               | 0              | 00           |
|                 | Boat Insurance                                 | \$2,963          |               | 9               | 8              | 29           |
|                 | Boat Maintenance                               | \$1,362          | 2             | 0               | 1              | 3            |
|                 | Boat Registration                              | \$1,362          |               | 0               |                | 24           |
|                 |  | \$2,782          | 6             |                 | 3              | 16           |
|                 | Boat Storage Boat Purchase Fees                | \$2,762<br>\$178 |               | 0               | 1              | 2            |
|                 | New Vehicle Purchase                           | \$15,094         |               | 0               | 0              | 0            |
|                 | Used Vehicle Purchase                          | \$15,094         | 3             | 0               | 1              | 4            |
|                 | Vehicle Insurance                              | \$6,150          |               | 19              | 17             | 60           |
|                 | Vehicle Maintenance                            | \$3,870          |               | 6               | 10             | 60           |
|                 | Vehicle Purchase Fees                          | \$3,670<br>\$264 | 1             | 0               | 10             |              |
|                 |  |                  | -             | 0               | 0              | 3            |
|                 | New Home Purchase                              | \$0<br>\$298     |               | 1               | 1              | 3            |
|                 | Second Home Insurance                          |                  | 10            | 3               | 4              | 17           |
| ļ               | Second Home Maintenance                        | \$1,502          | -             | 0               | 0              |              |
|                 | Second Home Property Tax                       | \$0              |               |                 | -              | (            |
|                 | Second Home Purchase Fee                       | \$0              |               |                 | 0              |              |
|                 | Real Estate Commissions                        | \$0              |               | 0               | 0              | (            |
| <del>-</del>    | Total Annual                                   | \$122,195        |               | 135             | 150            | 735          |
| Total           |  | \$182,606        | 1,001         | 212             | 263            | 1,476        |

Table 86. Total Economic Impacts Generated in Rhode Island from Marine Recreational Fishing Trip Expenditures by Resident Status and Mode in 2006 (in thousands of dollars except employment is total jobs)

| <u> </u>       | •               |                        |                  |                       | -ppy             | <b>U</b> /        |
|----------------|-----------------|------------------------|------------------|-----------------------|------------------|-------------------|
| R              | l               | Expenditures (\$1,000) | Output (\$1,000) | Value Added (\$1,000) | Income (\$1,000) | Employment (Jobs) |
| Fishing Mode   | Resident Status | \$963                  | \$1,315          | \$789                 | \$446            | 14                |
| Party/Charter  | Resident        |                        |                  |                       |                  |                   |
|                | Non-Resident    | \$4,305                | \$5,673          | \$3,389               | \$1,924          | 62                |
|                | Total           | \$5,267                | \$6,988          | \$4,178               | \$2,370          | 76                |
| Private/Rental | Resident Status | \$11,130               | \$10,403         | \$6,291               | \$3,730          | 108               |
|                | Resident        |                        |                  |                       |                  |                   |
|                | Non-Resident    | \$11,858               | \$12,058         | \$7,164               | \$4,194          | 131               |
|                | Total           | \$22,988               | \$22,461         | \$13,455              | \$7,924          | 239               |
| Shore          | Resident Status | \$6,634                | \$6,790          | \$3,926               | \$2,488          | 83                |
|                | Resident        |                        |                  |                       |                  |                   |
|                | Non-Resident    | \$25,522               | \$28,993         | \$16,649              | \$9,924          | 343               |
|                | Total           | \$32,156               | \$35,783         | \$20,575              | \$12,412         | 426               |
| Total          | Resident Status | \$18,727               | \$18,508         | \$11,006              | \$6,664          | 206               |
|                | Resident        |                        |                  |                       |                  |                   |
|                | Non-Resident    | \$41,685               | \$46,725         | \$27,202              | \$16,042         | 535               |
|                | Total           | \$60,412               | \$65,232         | \$38,208              | \$22,706         | 741               |

Table 87. Federal and State Tax Impacts Generated in Rhode Island from Marine Recreational Fishing in 2006 (in thousands of dollars)

|  | Entity   Employee Compensation   Proprietary Income   Household Expenditures   Enterprises (Corporations)   Indirect Business Tax   Total |         |       |                        |                            |                       |                  |  |
|--|---|---------|-------|------------------------|----------------------------|-----------------------|------------------|--|
| Category                                     | Entity  |         |       | Household Expenditures | Enterprises (Corporations) | Indirect Business Tax | Total            |  |
| Transfers                                    | Enterprises (Corporations)  | \$47    |       |                        | -                          |                       | \$47             |  |
| Enterprise Sub-Total                         | Enterprises (Corporations)  | \$47    |       | <b>].</b>              |                            |                       | \$47             |  |
| Corporate Profits Tax                        | Federal Government Non-Defense  |         |       |                        | \$1,957                    |                       | \$1,957          |  |
| Indirect Business Tax: Custom Duty           | Federal Government Non-Defense  |         |       |                        |                            | \$175                 |                  |  |
| Indirect Business Tax: Excixe Tax            | Federal Government Non-Defense  |         |       |                        |                            | \$472                 | \$472            |  |
| Indirect Business Tax: Fed Non Taxes         | Federal Government Non-Defense  |         |       |                        |                            | \$214                 | \$214            |  |
| Personal Tax: Estate and Gift Tax            | Federal Government Non-Defense  |         |       |                        |                            |                       |                  |  |
| Personal Tax:Income Tax                      | Federal Government Non-Defense  |         |       | \$4,052                |                            |                       | \$4,052          |  |
| Personal Tax: Non Taxes (Fines-Fees)         | Federal Government Non-Defense  |         |       |                        |                            |                       |                  |  |
| Social Insurance Tax-Employee Contribution   | Federal Government Non-Defense  | \$2,928 | \$239 |                        |                            |                       | \$3,167          |  |
|  |   |         |       |                        |                            |                       |                  |  |
| Social Insurance Tax-Employer Contribution   | Federal Government Non-Defense  | \$2,972 | •     |                        |                            |                       | \$194            |  |
| Federal Non Defense Sub-Total                | Federal Government Non-Defense  | \$5,900 | \$239 | \$4,052                | \$1,957                    | \$861                 | \$13,009         |  |
| Corporate Profit Tax                         | State/Local Government Non-Education  |         |       |                        | i.                         |                       | \$315            |  |
| Dividends                                    | State/Local Government Non-Education  |         |       | Ĺ                      | Ĺ                          |                       | \$631            |  |
| Indirect Business Tax: Motor Vehicle License |   |         |       | ĺ.                     | Ĺ                          | \$47                  |                  |  |
|  |   |         |       |                        |                            | ·                     | ,                |  |
| Indirect Business Tax: Other Taxes           | State/Local Government Non-Education  |         |       |                        |                            | \$256                 | \$256            |  |
| Indirect Business Tax: Property Tax          | State/Local Government Non-Education  |         |       |                        |                            | \$4,607               |                  |  |
| Indirect Business Tax: S/L Non Taxes         | State/Local Government Non-Education  |         |       |                        | i.                         | \$128                 |                  |  |
| Indirect Business Tax: Sales Tax             | State/Local Government Non-Education  |         |       | i.                     | i.                         | \$3,087               | \$3,087          |  |
| Indirect Business Tax: Severance Tax         | State/Local Government Non-Education  |         |       | ĺ.                     | ĺ.                         | \$0                   |                  |  |
| Personal Tax: Estate and Gift Tax            | State/Local Government Non-Education  |         |       |                        |                            |                       |                  |  |
| Personal Tax: Income Tax                     | State/Local Government Non-Education  |         |       | \$1,282                |                            |                       | \$1,282          |  |
| Personal Tax: Motor Vehicle License          | State/Local Government Non-Education  |         |       | \$36                   |                            |                       | \$36             |  |
| Personal Tax: Non Taxes (Fines-Fees)         | State/Local Government Non-Education  |         |       | \$256                  |                            |                       | \$256            |  |
| Personal Tax: Other Tax (Fish/Hunt)          | State/Local Government Non-Education  |         |       | \$8                    |                            |                       | \$8              |  |
| Personal Tax: Property Tax                   | State/Local Government Non-Education  |         |       | \$40                   |                            |                       | \$40             |  |
| Social Insurance Tax-Employee Contribution   |   | \$48    | •     |                        |                            |                       | \$48             |  |
|  |   |         |       |                        |                            |                       |                  |  |
| Social Insurance Tax-Employer Contribution   | State/Local Government Non-Education  | \$194   |       |                        |                            |                       | \$194            |  |
| State/Local Sub-Total                        | State/Local Government Non-Education  | \$242   |       | \$1.622                | \$946                      | \$8 124               | \$10,935         |  |
| Total  | All   | \$6,189 |       |                        |                            |                       | \$23,991         |  |
| rotai  | /NII  | \$0,109 | \$239 | \$3,073                | y \$2,903                  | \$6,960               | ψ <u>2</u> 3,391 |  |

|                        | xpenditures by Mode              |                        |                  |                | nt Status        |                |
|------------------------|----------------------------------|------------------------|------------------|----------------|------------------|----------------|
|                        |                                  |                        | Reside           | ent            | Non-Res          |                |
|                        |                                  |                        | Mean Expenditure | Standard Error | Mean Expenditure | Standard Error |
| Expenditure Type       | Expenditure Category             | Fishing Mode           | \$8.46           | 0.68           | \$25.93          | 2.8            |
| Trip Expenditures      | Private Transportation           | Party/Charter          | \$9.59           | 0.54           | \$25.50          | 3.0            |
|                        |                                  | Private/Rental         | \$7.87           | 0.54           | \$25.43          | 8.55           |
|                        | Public Transportation            | Shore<br>Party/Charter | \$0.16           | 0.08           |                  | 0.48           |
|                        | Fublic Transportation            | Private/Rental         | \$0.00           | 0.08           |                  |                |
|                        |                                  | Shore                  | \$0.00           | 0              |                  |                |
|                        | Auto Rental                      | Party/Charter          | \$0.00           | 0              |                  | 0.06           |
|                        | Auto Kentai                      | Private/Rental         | \$0.01           | 0.01           | \$0.06           | 0.06           |
|                        |                                  | Shore                  | \$0.00           | 0.01           |                  | 0.00           |
|                        | Food from Grocery Stores         | Party/Charter          | \$4.92           | 0.79           |                  | 1.69           |
|                        |                                  | Private/Rental         | \$4.92           | 0.89           |                  | 1.98           |
|                        |                                  | Shore                  | \$2.17           | 0.41           | \$10.72          | 5.57           |
|                        | Food from Restaurants            | Party/Charter          | \$3.22           | 0.71           |                  |                |
|                        |                                  | Private/Rental         | \$1.88           | 0.34           | \$15.88          | 2.62           |
|                        |                                  | Shore                  | \$1.50           | 0.39           | \$10.71          | 7.2            |
|                        | Lodging                          | Party/Charter          | \$1.39           | 0.48           | \$32.14          | 6.71           |
|                        |                                  | Private/Rental         | \$3.13           | 0.86           | \$23.33          | 3.9            |
|                        |                                  | Shore                  | \$1.78           | 0.78           | \$10.08          | 5.64           |
|                        | Boat Fuel                        | Private/Rental         | \$14.90          | 1.28           | \$14.11          | 2.39           |
|                        | Boat & Equipment Rental          | Party/Charter          | \$0.00           | 0              |                  | (              |
|                        |                                  | Private/Rental         | \$0.00           | 0              |                  | 1.29           |
|                        |                                  | Shore                  | \$0.61           | 0.61           |                  |                |
|                        | Charter Fees                     | Party/Charter          | \$41.55          | 3.7            | \$73.59          | 12.97          |
|                        | Charter Crew Tips                | Party/Charter          | \$0.58           | 0.16           |                  | 1.73           |
|                        | Catch Processing                 | Party/Charter          | \$0.00           | 0              |                  |                |
|                        |                                  | Private/Rental         | \$0.00           | 0              |                  |                |
|                        |                                  | Shore                  | \$0.00           | 0              | 70.00            | <u> </u>       |
|                        | Access & Parking                 | Party/Charter          | \$1.11           | 0.25           |                  | 0.08           |
|                        |                                  | Private/Rental         | \$0.88           | 0.09           |                  | 0.33           |
|                        | Deit                             | Shore                  | \$2.96           | 0.37           | \$4.56           | 1.74           |
|                        | Bait                             | Party/Charter          | \$1.94           | 0.22           | \$0.24           | 0.12           |
|                        |                                  | Private/Rental         | \$4.65<br>\$4.37 | 0.52<br>0.49   | \$6.37<br>\$2.77 | 1.19<br>1.07   |
|                        | Ice                              | Shore<br>Party/Charter | \$0.77           | 0.49           |                  |                |
|                        | ice                              | Private/Rental         | \$0.77<br>\$1.48 | 0.11           | \$1.13           | 0.19           |
|                        |                                  | Shore                  | \$0.49           | 0.09           |                  | 0.15           |
|                        | Tackle Used on Trip              | Party/Charter          | \$1.78           | 0.33           | \$1.07           | 0.44           |
|                        | Tackie Osed Oil Trip             | Private/Rental         | \$2.78           | 0.54           |                  |                |
|                        |                                  | Shore                  | \$2.22           | 0.76           |                  | 0.74           |
|                        | Tournament Fees                  | Party/Charter          | \$0.64           | 0.09           |                  | 0.12           |
|                        |                                  | Private/Rental         | \$0.00           | 0              |                  | 0.06           |
|                        |                                  | Shore                  | \$0.02           | 0.02           |                  | C              |
|                        | Gifts and Souvenirs              | Party/Charter          | \$0.00           | 0              |                  | 1.16           |
|                        |                                  | Private/Rental         | \$0.00           | 0              | \$0.35           | 0.17           |
|                        |                                  | Shore                  | \$0.18           | 0.11           | \$0.03           | 0.03           |
|                        | Trip Total                       | Party/Charter          | \$66.52          | 7.6            | \$166.07         | 31.41          |
|                        |                                  | Private/Rental         | \$44.21          | 5.29           | \$104.99         |                |
|                        |                                  | Shore                  | \$24.17          | 4.84           | \$65.98          | 30.79          |
| Equipment Expenditures | Tackle                           |                        | \$43.43          | 5.59           | \$16.65          | 3.72           |
|                        | Rods & Reels                     |                        | \$73.18          | 10.46          |                  | 10.22          |
|                        | Other Gear                       |                        | \$32.35          | 4.71           | \$10.88          | 3.25           |
|                        | Camping Equipment                | <u> </u>               | \$3.57           | 1.79           | \$2.29           | 2.29           |
|                        | Binnoculars                      |                        | \$1.25           | 0.58           | \$0.00           | 2.05           |
|                        | Clothing                         |                        | \$12.47          | 3.5            |                  | 2.95<br>0.06   |
|                        | Taxidermy Magazine Subscriptions | 1                      | \$2.21<br>\$6.15 | 2.05<br>1.17   |                  | 2.89           |
|                        | Club Dues                        |                        | \$1.62           | 0.62           |                  |                |
|                        | License Fees                     |                        | \$12.95          | 1.88           |                  |                |
|                        | New Boat Purchase                |                        | \$242.24         | 177.65         |                  |                |
|                        | Used Boat Purchase               |                        | \$4.87           | 4.24           |                  |                |
|                        | New Canoe Purchase               |                        | \$1.87           | 1.3            |                  |                |
|                        | Used Canoe Purchase              |                        | \$0.00           |                |                  | (              |
|                        | New Accessory Purchase           |                        | \$28.41          | 14.73          |                  |                |
|                        | Used Accessory Purchase          |                        | \$0.70           | 0.7            |                  | (              |
|                        | Boat Insurance                   |                        | \$22.80          | 6.46           |                  | C              |
|                        | Boat Maintenance                 |                        | \$19.09          | 6.09           |                  | 0.48           |
|                        | Boat Registration                |                        | \$6.04           | 1.52           | \$1.44           | 0.82           |
|                        | Boat Storage                     |                        | \$0.81           | 0.45           |                  | 0.15           |
|                        | Boat Purchase Fees               |                        | \$2.30           | 1.66           |                  | 0.33           |
|                        | New Vehicle Purchase             |                        | \$208.42         | 205.87         |                  |                |
|                        | Used Vehicle Purchase            |                        | \$2.32           | 1.81           | \$0.00           | C              |
|                        | Vehicle Insurance                |                        | \$55.40          | 30.91          |                  | 1.69           |
|                        | Vehicle Maintenance              |                        | \$9.07           | 3.86           |                  | 0.37           |
|                        | Vehicle Purchase Fees            |                        | \$8.29           | 7.89           |                  |                |
|                        | New Home Purchase                |                        | \$3.69           | 3.72           | \$99.44          |                |
|                        | Second Home Insurance            |                        | \$0.54           | 0.41           |                  |                |
|                        | Second Home Maintenance          |                        | \$2.26           | 1.98           |                  | 0.85           |
|                        | Second Home Property Tax         |                        | \$0.42           | 0.31           |                  |                |
|                        | Second Home Purchase Fee         |                        | \$1.47           | 1.17           |                  |                |
|                        | Real Estate Commissions          |                        | \$1.95           |                |                  |                |
|                        | Total Annual                     | ı                      | \$812.15         | 274.8          | \$290.56         | 112.35         |

Table 89. Total Marine Recreational Fishing Expenditures in Virginia by Resident Status in 2006 (in thousands of dollars)

| thousands of doll        | Ousands of dollars)  VA                          |                                 |                        |                        |                          | t Status            |                     |                      |
|--------------------------|--|---------------------------------|------------------------|------------------------|--------------------------|---------------------|---------------------|----------------------|
|                          | VA   |                                 |                        | Resident               | Resider                  | nt Status<br>N      | on-Resident         |                      |
|                          |  |                                 | Total Expenditure      | Lower Bound            |                          | Total Expenditure   | Lower Bound         | Upper Bound          |
| Expenditure Type         | Expenditure Category                             | Fishing Mode                    | \$259                  | \$161                  | \$357                    | \$306               | \$27                | \$585                |
| Trip Expenditures        | Private Transportation                           | Party/Charter<br>Private/Rental | \$18,652               | \$15,814               | \$21,489                 | \$15,545            | \$10,978            | \$20,113             |
|                          |  | Shore                           | \$9,098                | \$6,702                | \$11,494                 | \$3,939             | \$923               | \$6,956              |
|                          | Public Transportation                            | Party/Charter                   | \$5                    | \$0                    | \$10                     | \$10                | \$0                 | \$24                 |
|                          |  | Private/Rental<br>Shore         | \$0<br>\$0             | \$0<br>\$0             | \$0<br>\$0               | \$0<br>\$0          | \$0<br>\$0          | \$0<br>\$0           |
|                          | Auto Rental                                      | Party/Charter                   | \$0                    | \$0                    | \$0                      | \$1                 | \$0                 | \$2                  |
|                          |  | Private/Rental                  | \$15                   | \$0                    | \$44                     | \$38                | \$0                 | \$113                |
|                          |  | Shore<br>Party/Charter          | \$0                    | \$0<br>\$81            | \$0<br>\$221             | \$0<br>\$87         | \$0<br>\$2          | \$0<br>\$172         |
|                          | Food from Grocery Stores                         | Private/Rental                  | \$151<br>\$9,579       | \$6,057                | \$13,101                 | \$6,865             | \$4,199             | \$9,531              |
|                          |  | Shore                           | \$2,503                | \$1,488                | \$3,519                  | \$1,660             | \$0                 | \$3,451              |
|                          | Food from Restaurants                            | Party/Charter                   | \$99                   | \$45                   | \$153                    | \$177               | \$9                 | \$346                |
|                          |  | Private/Rental                  | \$3,666                | \$2,310                | \$5,022                  | \$9,680             | \$6,096             | \$13,263             |
|                          | Lodging  | Shore<br>Party/Charter          | \$1,730<br>\$43        | \$804<br>\$10          | \$2,656<br>\$75          | \$1,659<br>\$379    | \$0<br>\$14         | \$3,902<br>\$744     |
|                          |  | Private/Rental                  | \$6,090                | \$2,735                | \$9,446                  | \$14,224            | \$8,909             | \$19,540             |
|                          |  | Shore                           | \$2,053                | \$252                  | \$3,853                  | \$1,562             | \$0                 | \$3,358              |
|                          | Boat Fuel  | Private/Rental                  | \$28,987               | \$23,236               | \$34,739                 | \$8,599             | \$5,352             | \$11,846             |
|                          | Boat & Equipment Rental                          | Party/Charter<br>Private/Rental | \$0<br>\$0             | \$0<br>\$0             | \$0<br>\$0               | \$0<br>\$788        | \$0<br>\$0          | \$0<br>\$2,333       |
|                          |  | Shore                           | \$706                  | \$0                    | \$2,090                  | \$0                 | \$0                 | \$0                  |
|                          | Charter Fees                                     | Party/Charter                   | \$1,272                | \$781                  | \$1,762                  | \$868               | \$49                | \$1,686              |
|                          | Charter Crew Tips                                | Party/Charter                   | \$18<br>\$0            | \$6<br>\$0             | \$29                     | \$59                | \$0                 | \$122<br>\$0         |
|                          | Catch Processing                                 | Party/Charter<br>Private/Rental | \$0<br>\$0             | \$0<br>\$0             | \$0<br>\$0               | \$0<br>\$0          | \$0<br>\$0          | \$0<br>\$0           |
|                          |  | Shore                           | \$0                    | \$0                    | \$0                      | \$0                 | \$0                 | \$0                  |
|                          | Access & Parking                                 | Party/Charter                   | \$34                   | \$15                   | \$53                     | \$2                 | \$0                 | \$5                  |
|                          |  | Private/Rental                  | \$1,713<br>\$3,425     | \$1,338<br>\$2,413     | \$2,088<br>\$4,438       | \$1,000<br>\$706    | \$563<br>\$114      | \$1,437<br>\$1,299   |
|                          | Bait   | Shore<br>Party/Charter          | \$5,425<br>\$59        | \$2,413                | \$4,436<br>\$84          | \$700               | \$114               | \$1,299              |
|                          | Juli   | Private/Rental                  | \$9,041                | \$6,858                | \$11,224                 | \$3,883             | \$2,302             | \$5,465              |
|                          |  | Shore                           | \$5,048                | \$3,646                | \$6,449                  | \$429               | \$65                | \$793                |
|                          | Ice  | Party/Charter<br>Private/Rental | \$23<br>\$2,875        | \$13<br>\$1,905        | \$34<br>\$3,844          | \$8<br>\$688        | \$0<br>\$434        | \$15<br>\$943        |
|                          |  | Shore                           | \$568                  | \$351                  | \$3,644<br>\$785         | \$92                | \$9                 | \$175                |
|                          | Tackle Used on Trip                              | Party/Charter                   | \$55                   | \$27                   | \$82                     | \$13                | \$0                 | \$27                 |
|                          |  | Private/Rental                  | \$5,406                | \$3,286                | \$7,527                  | \$2,415             | \$1,238             | \$3,591              |
|                          | Tournament Fees                                  | Shore<br>Party/Charter          | \$2,569<br>\$20        | \$789<br>\$11          | \$4,349<br>\$28          | \$171<br>\$8        | \$0<br>\$0          | \$403<br>\$16        |
|                          | Tournament rees                                  | Private/Rental                  | \$20                   | \$0                    | \$20<br>\$0              | \$65                | \$0                 | \$134                |
|                          | Gifts and Souvenirs                              | Shore                           | \$24                   | \$0                    | \$72                     | \$0                 | \$0                 | \$0                  |
|                          |  | Party/Charter                   | \$0                    | \$0                    | \$0                      | \$38                | \$0                 | \$80                 |
|                          |  | Private/Rental<br>Shore         | \$2<br>\$204           | \$0<br>\$0             | \$5<br>\$444             | \$214<br>\$4        | \$6<br>\$0          | \$422<br>\$13        |
| Equipment Expenditures   | Trip Total                                       | Party/Charter                   | \$2,036                | \$1,186                | \$2,886                  | \$1,958             | \$100               | \$3,830              |
|                          | •  | Private/Rental                  | \$86,027               | \$63,539               | \$108,530                | \$64,006            | \$40,077            | \$88,732             |
|                          | Made Cub Tatal                                   | Shore                           | \$27,928               | \$16,445               | \$40,148                 | \$10,223            | \$1,110             | \$20,348             |
|                          | Mode Sub-Total<br>Tackle                         | All                             | \$115,991<br>\$29,030  | \$81,170<br>\$21,056   | \$151,564<br>\$37,003    | \$76,186<br>\$6,068 | \$41,288<br>\$3,206 | \$112,910<br>\$8,931 |
|                          | Rods & Reels                                     |                                 | \$48,911               | \$34,226               | \$63,596                 | \$12,165            | \$4,574             | \$19,756             |
|                          | Other Gear                                       |                                 | \$21,620               | \$15,026               | \$28,213                 | \$3,966             | \$1,545             | \$6,387              |
|                          | Camping Equipment                                |                                 | \$2,388<br>\$833       | \$37<br>\$75           | \$4,739<br>\$1,591       | \$835<br>\$0        | \$0<br>\$0          | \$2,473<br>\$0       |
|                          | Binnoculars<br>Clothing                          |                                 | \$8,334                | \$3,669                | \$12,999                 | \$2,289             | \$152               | \$4,427              |
|                          | Taxidermy  |                                 | \$1,476                | \$0                    | \$4,161                  | \$21                | \$0                 | \$62                 |
|                          | Magazine Subscriptions                           |                                 | \$4,109                | \$2,517                | \$5,700                  | \$4,239             | \$2,048             | \$6,430              |
|                          | Club Dues<br>License Fees                        |                                 | \$1,083<br>\$8,655     | \$257<br>\$6,020       | \$1,909<br>\$11,289      | \$327<br>\$9,176    | \$0<br>\$5,790      | \$808<br>\$12,562    |
|                          | New Boat Purchase                                |                                 | \$161,899              | \$0,020                | \$394,924                | \$3,917             | \$0,790             | \$11,535             |
|                          | Used Boat Purchase                               |                                 | \$3,257                | \$0                    | \$8,815                  | \$93                | \$0                 | \$277                |
|                          | New Canoe Purchase                               |                                 | \$1,248                | \$0                    | \$2,953                  | \$402               | \$0                 | \$1,200              |
|                          | Used Canoe Purchase New Accessory Purchase       |                                 | \$0<br>\$18,991        | \$0<br>\$0             | \$0<br>\$38,371          | \$0<br>\$228        | \$0<br>\$0          | \$0<br>\$531         |
|                          | Used Accessory Purchase                          |                                 | \$468                  | \$0                    | \$1,384                  | \$0                 | \$0                 | \$0                  |
|                          | Boat Insurance                                   |                                 | \$15,241               | \$6,624                | \$23,858                 | \$0                 | \$0                 | \$0                  |
|                          | Boat Maintenance                                 |                                 | \$12,758<br>\$4,026    | \$4,668<br>\$1,995     | \$20,848<br>\$6,077      | \$320<br>\$526      | \$0                 | \$664<br>\$1.115     |
|                          | Boat Registration Boat Storage                   | -                               | \$4,036<br>\$543       | \$1,995<br>\$0         | \$6,077<br>\$1,133       | \$526<br>\$77       | \$0                 | \$1,115<br>\$182     |
|                          | Boat Purchase Fees                               |                                 | \$1,540                | \$0                    | \$3,719                  |                     | \$0                 | \$381                |
|                          | New Vehicle Purchase                             |                                 | \$139,297              | \$0                    | \$408,995                | \$16,656            | \$0                 | \$49,656             |
|                          | Used Vehicle Purchase                            |                                 | \$1,549<br>\$27,024    | \$0                    | \$3,925                  | \$0                 | \$0                 | \$0<br>\$1.974       |
|                          | Vehicle Insurance Vehicle Maintenance            |                                 | \$37,024<br>\$6,059    | \$0<br>\$970           | \$77,654<br>\$11,147     | \$666<br>\$210      | \$0<br>\$0          | \$1,874<br>\$478     |
|                          | Vehicle Purchase Fees                            |                                 | \$5,543                | \$0                    | \$15,882                 | \$638               | \$0                 | \$1,901              |
|                          | New Home Purchase                                |                                 | \$2,467                | \$0                    | \$7,338                  | \$36,238            | \$0                 | \$108,140            |
|                          | Second Home Insurance                            |                                 | \$362<br>\$1,512       | \$0<br>\$0             | \$901<br>\$4.111         | \$467<br>\$400      | \$0                 | \$1,091<br>\$1,101   |
|                          | Second Home Maintenance Second Home Property Tax |                                 | \$1,512<br>\$282       | \$0<br>\$0             | \$4,111<br>\$691         | \$490<br>\$677      | \$0                 | \$1,101<br>\$1,515   |
|                          | Second Home Purchase Fee                         |                                 | \$979                  | \$0                    | \$2,511                  |                     | \$0                 | \$5,142              |
|                          | Real Estate Commissions                          |                                 | \$1,306                | \$0                    | \$3,886                  | \$2,933             | \$0                 | \$7,536              |
| State Total Expenditures | Total Annual                                     |                                 | \$542,799<br>\$840,866 | \$178,533<br>\$324,719 | \$907,065<br>\$1,359,591 | \$105,890           | \$23,729            | \$188,051            |
| Grare Total Experiorures |  | I                               | φο <del>4</del> υ,866  | φ3 <b>∠4</b> ,719      | φ1,309,09T               | l                   | l .                 | l .                  |

Table 90. Total Economic Impacts Generated in Virginia from Marine Recreational Fishing Expenditures by Resident Status in 2006 (in thousands of dollars except employment is total jobs)

| VA                    | •                      | Expenditures | Direct Impact | Indirect Impact | Induced Impact | <b>Total Impact</b> |
|-----------------------|------------------------|--------------|---------------|-----------------|----------------|---------------------|
| Impact Type           | <b>Resident Status</b> | \$658,790    | \$336,752     | \$109,592       | \$104,820      | \$551,164           |
| Output (\$1,000)      | Resident               |              |               |                 |                |                     |
|                       | Non-Resident           | \$182,077    | \$124,688     | \$44,124        | \$54,403       | \$223,216           |
|                       | Total                  | \$840,866    | \$461,441     | \$153,716       | \$159,223      | \$774,380           |
| Value Added (\$1,000) | Resident Status        | \$658,790    | \$153,407     | \$62,108        | \$63,379       | \$278,894           |
|                       | Resident               |              |               |                 |                |                     |
|                       | Non-Resident           | \$182,077    | \$67,934      | \$23,825        | \$36,729       | \$128,489           |
|                       | Total                  | \$840,866    | \$221,341     | \$85,934        | \$100,108      | \$407,383           |
| Income (\$1,000)      | Resident Status        | \$658,790    | \$104,963     | \$38,397        | \$33,188       | \$176,548           |
|                       | Resident               |              |               |                 |                |                     |
|                       | Non-Resident           | \$182,077    | \$45,972      | \$15,071        | \$23,051       | \$84,094            |
|                       | Total                  | \$840,866    | \$150,935     | \$53,469        | \$56,239       | \$260,643           |
| Employment (Jobs)     | <b>Resident Status</b> | \$658,790    | 3,009         | 763             | 931            | 4,703               |
|                       | Resident               |              |               |                 |                |                     |
|                       | Non-Resident           | \$182,077    | 1,255         | 338             | 543            | 2,136               |
|                       | Total                  | \$840,866    | 4,264         | 1,101           | 1,473          | 6,839               |

Table 91. Total Sales/Output Generated in Virginia from Marine Recreational Fishing in 2006 (in thousands of dollars)

|                 | VA                       | Expenditures | Direct Impact | Indirect Impact | Induced Impact | Total Impact |
|-----------------|--------------------------|--------------|---------------|-----------------|----------------|--------------|
| Impact Type     | Impact Category          | \$47,799     |               |                 | \$9.747        | \$49,256     |
| Trip Impacts    | Private Transportation   | <b>4</b> ,   | ψο 1, σ 1 1   | φο, .σο         | Ψο,            | ψ.0,200      |
|                 | Public Transportation    | \$15         | \$15          | \$4             | \$6            | \$25         |
|                 | Auto Rental              | \$54         |               | \$24            | \$15           | \$93         |
|                 | Food from Grocery Stores | \$20,845     | · ·           | \$4,010         |                | \$16,995     |
|                 | Food from Restaurants    | \$17,010     |               |                 | \$5,511        | \$29,334     |
|                 | Lodging                  | \$24,351     | \$24,351      | \$8,955         | \$7,983        | \$41,289     |
|                 | Boat Fuel                | \$37,586     |               | \$6,657         | \$7,664        | \$38,732     |
|                 | Boat & Equipment Rental  | \$1,495      |               | \$525           | \$481          | \$2,500      |
|                 | Charter Fees             | \$2,139      |               | \$751           | \$688          | \$3,578      |
|                 | Charter Crew Tips        | \$76         |               | \$27            | \$25           | \$128        |
|                 | Catch Processing         | \$0          |               | \$0             | \$0            | \$0          |
|                 | Access & Parking         | \$6,881      | \$6,881       | \$2,447         | \$2,152        | \$11,481     |
|                 | Bait                     | \$18,463     |               | \$2,567         | \$2,959        | \$13,148     |
|                 | Ice                      | \$4,254      |               | \$624           | \$633          | \$3,111      |
|                 | Tackle Used on Trip      | \$10,628     |               | \$1,889         | \$2,227        | \$9,902      |
|                 | Tournament Fees          | \$117        | \$117         | \$41            | \$38           | \$196        |
|                 | Gifts and Souvenirs      | \$462        | \$152         | \$32            | \$69           | \$253        |
|                 | Trip Total               | \$192,177    | \$132,838     | \$43,831        | \$43,353       | \$220,022    |
| Durable Impacts | Tackle                   | \$35,098     |               |                 | \$5,618        | \$32,119     |
| Durable Impacts | Rods & Reels             | \$61,076     |               | \$12,865        | \$9,777        | \$55,893     |
| 1               | Other Gear               | \$25,586     |               | \$5,389         | \$4,096        | \$23,414     |
|                 | Camping Equipment        | \$3,223      |               | \$517           | \$422          | \$2,495      |
|                 | Binnoculars              | \$833        |               | \$258           | \$209          | \$1,151      |
|                 | Clothing                 | \$10,623     |               | \$2,082         | \$1,521        | \$9,200      |
|                 | Taxidermy                | \$1,496      |               | \$738           | \$438          | \$2,672      |
|                 | Magazine Subscriptions   | \$8,347      | \$3,433       | \$1,175         | \$1,057        | \$5,665      |
|                 | Club Dues                | \$1,410      |               | \$495           | \$453          | \$2,358      |
|                 | License Fees             | \$17,830     |               | \$0             | \$21,054       | \$29,709     |
|                 | New Boat Purchase        | \$165,816    |               | \$15,006        | \$17,190       | \$77,092     |
|                 | Used Boat Purchase       | \$3,350      | ' '           |                 | \$1,399        | \$5,724      |
| 1               | New Canoe Purchase       | \$1,650      |               | \$149           | \$171          | \$767        |
|                 | Used Canoe Purchase      | \$0          |               | \$0             | \$0            | \$0          |
|                 | New Accessory Purchase   | \$19,219     |               | \$5,878         | \$4,905        | \$24,044     |
|                 | Used Accessory Purchase  | \$468        |               | \$136           | \$195          | \$799        |
|                 | Boat Insurance           | \$15,241     | \$15,241      | \$5,980         | \$4,613        | \$25,834     |
|                 | Boat Maintenance         | \$13,078     |               | \$1,130         | \$713          | \$5,384      |
|                 | Boat Registration        | \$4,563      |               | \$0             | \$3,565        | \$7,602      |
|                 | Boat Storage             | \$620        |               | \$232           | \$170          | \$1,022      |
|                 | Boat Purchase Fees       | \$1,683      | \$1,683       | \$457           | \$685          | \$2,826      |
|                 | New Vehicle Purchase     | \$155,953    |               | \$12,339        | \$6,040        | \$68,794     |
|                 | Used Vehicle Purchase    | \$1,549      |               | \$451           | \$647          | \$2,647      |
|                 | Vehicle Insurance        | \$37,689     | \$37,689      | \$14,789        | \$11,409       | \$63,887     |
|                 | Vehicle Maintenance      | \$6,269      |               | \$1,542         | \$2,141        | \$9,952      |
|                 | Vehicle Purchase Fees    | \$6,181      | \$6,181       | \$1,680         | \$2,518        | \$10,379     |
|                 | New Home Purchase        | \$38,704     |               | \$15,687        | \$13,027       | \$67,418     |
|                 | Second Home Insurance    | \$829        |               | \$325           | \$251          | \$1,405      |
|                 | Second Home Maintenance  | \$2,002      |               | \$752           | \$680          | \$3,433      |
|                 | Second Home Property Tax | \$958        |               | \$85            | \$23           | \$1,066      |
|                 | Second Home Purchase Fee | \$3,105      |               | \$274           |                | \$3,454      |
| ŀ               | Real Estate Commissions  | \$4,239      |               | \$1,105         | \$808          | \$6,152      |
| ŀ               | Total Annual             | \$648,689    |               | \$109,885       | \$115,870      | \$554,358    |
| Total           | i otal Alliidai          | \$840,866    |               | \$153,716       | \$159,223      | \$774,380    |

Table 92. Total Value-Added Generated in Virginia from Marine Recreational Fishing in 2006 (in thousands of dollars)

| ,               | VA                       | Expenditures              | Direct Impact  | Indirect Impact | Induced Impact | Total Impact |
|-----------------|--------------------------|---------------------------|----------------|-----------------|----------------|--------------|
| Impact Type     | Impact Category          | \$47,799                  | \$19,554       | \$4,910         | \$5,894        |              |
| Trip Impacts    | Private Transportation   | 1 , , , , , , , , , , , , | + -,           | , ,,,,,         | + = 1 = -      |              |
|                 | Public Transportation    | \$15                      | \$9            | \$2             | \$4            | \$15         |
|                 | Auto Rental              | \$54                      | \$21           | \$14            | \$9            | \$43         |
|                 | Food from Grocery Stores | \$20,845                  | \$4,908        | \$2,002         | \$1,908        | \$8,818      |
|                 | Food from Restaurants    | \$17,010                  | \$8,138        | \$3,194         | \$3,332        | \$14,664     |
|                 | Lodging                  | \$24,351                  | \$14,067       | \$5,050         | \$4,827        | \$23,944     |
|                 | Boat Fuel                | \$37,586                  | \$15,376       | \$3,861         | \$4,634        | \$23,871     |
|                 | Boat & Equipment Rental  | \$1,495                   | \$845          | \$295           | \$291          | \$1,430      |
|                 | Charter Fees             | \$2,139                   | \$1,209        | \$422           | \$416          | \$2,047      |
|                 | Charter Crew Tips        | \$76                      | \$43           | \$15            | \$15           | \$73         |
|                 | Catch Processing         | \$0                       | \$0            | \$0             | \$0            | \$0          |
|                 | Access & Parking         | \$6,881                   | \$3,682        | \$1,389         | \$1,301        | \$6,372      |
|                 | Bait                     | \$18,463                  | \$4,382        | \$1,463         | \$1,789        | \$7,634      |
|                 | Ice                      | \$4,254                   | \$1,062        | \$351           | \$383          | \$1,796      |
|                 | Tackle Used on Trip      | \$10,628                  | \$3,536        | \$1,113         | \$1,346        | \$5,995      |
|                 | Tournament Fees          | \$117                     | \$66           | \$23            | \$23           | \$112        |
|                 | Gifts and Souvenirs      | \$462                     | \$114          | \$19            | \$42           | \$175        |
|                 | Trip Total               | \$192,177                 | \$77,011       | \$24,123        | \$26,213       | \$127,347    |
| Durable Impacts | Tackle                   | \$35,098                  | \$6,103        | \$3,808         | \$3,397        | \$13,308     |
| •               | Rods & Reels             | \$61,076                  | \$10,621       | \$6,627         | \$5,911        | \$23,159     |
|                 | Other Gear               | \$25,586                  | \$4,449        | \$2,776         | \$2,476        | \$9,701      |
|                 | Camping Equipment        | \$3,223                   | \$465          | \$267           | \$255          | \$987        |
|                 | Binnoculars              | \$833                     | \$334          | \$136           | \$126          | \$596        |
|                 | Clothing                 | \$10,623                  | \$1,659        | \$1,135         | \$920          | \$3,713      |
|                 | Taxidermy                | \$1,496                   | \$390          | \$448           | \$265          | \$1,103      |
|                 | Magazine Subscriptions   | \$8,347                   | \$1,538        | \$646           | \$639          | \$2,823      |
|                 | Club Dues                | \$1,410                   | \$797          | \$278           | \$274          | \$1,349      |
|                 | License Fees             | \$17,830                  | \$17,830       | \$0             | \$16,358       | \$34,188     |
|                 | New Boat Purchase        | \$165,816                 | \$27,037       | \$8,870         | \$10,394       | \$46,301     |
|                 | Used Boat Purchase       | \$3,350                   | \$2,209        | \$579           | \$846          | \$3,634      |
|                 | New Canoe Purchase       | \$1,650                   | \$269          | \$88            | \$103          | \$461        |
|                 | Used Canoe Purchase      | \$0                       | \$0            | \$0             | \$0            | \$0          |
|                 | New Accessory Purchase   | \$19,219                  | \$6,515        | \$2,827         | \$2,966        | \$12,308     |
|                 | Used Accessory Purchase  | \$468                     | \$308          | \$81            | \$118          | \$507        |
|                 | Boat Insurance           | \$15,241                  | \$6,009        | \$4,155         | \$2,789        | \$12,953     |
|                 | Boat Maintenance         | \$13,078                  | \$856          | \$526           | \$431          | \$1,813      |
|                 | Boat Registration        | \$4,563                   | \$4,563        | \$0             | \$2,364        | \$6,927      |
|                 | Boat Storage             | \$620                     | \$249          | \$138           | \$103          | \$489        |
|                 | Boat Purchase Fees       | \$1,683                   | \$1,140        | \$273           | \$414          | \$1,827      |
|                 | New Vehicle Purchase     | \$155,953                 | \$6,313        | \$5,787         | \$3,652        | \$15,752     |
|                 | Used Vehicle Purchase    | \$1,549                   | \$1,021        | \$268           | \$391          | \$1,680      |
|                 | Vehicle Insurance        | \$37,689                  | \$14,860       | \$10,274        | \$6,898        | \$32,033     |
|                 | Vehicle Maintenance      | \$6,269                   | \$3,136        | \$845           | \$1,294        | \$5,275      |
|                 | Vehicle Purchase Fees    | \$6,181                   | \$4,186        | \$1,005         | \$1,522        | \$6,713      |
|                 | New Home Purchase        | \$38,704                  | \$13,840       | \$8,509         | \$7,876        | \$30,224     |
|                 | Second Home Insurance    | \$829                     | \$327<br>\$703 | \$226           | \$152          | \$705        |
|                 | Second Home Maintenance  | \$2,002                   | \$703          | \$376           | \$411          | \$1,490      |
|                 | Second Home Property Tax | \$958                     | \$856          | \$47            | \$14<br>\$46   | \$917        |
|                 | Second Home Purchase Fee | \$3,105                   | \$2,772        | \$153           | \$46           | \$2,97       |
|                 | Real Estate Commissions  | \$4,239                   | \$2,975        | \$664           | \$489          | \$4,127      |
| T-/ !           | Total Annual             | \$648,689                 | \$144,330      | \$61,810        | \$73,896       | \$280,036    |
| Total           |                          | \$840,866                 | \$221,341      | \$85,934        | \$100,108      | \$407,383    |

Table 93. Total Income Generated in Virginia from Marine Recreational Fishing in 2006 (in thousands of dollars)

| <u> </u>        | VA                                    | Expenditures         | Direct Impact          | Indirect Impact  | Induced Impact   | Total Impact        |
|-----------------|---------------------------------------|----------------------|------------------------|------------------|------------------|---------------------|
| Impact Type     | Impact Category                       | \$47,799             | \$10,223               | \$3.103          | \$3.086          |                     |
| Trip Impacts    | Private Transportation                | 1,                   | <b>*</b> · · · · · · · | <b>4</b> 2,100   | 40,000           | 1                   |
|                 | Public Transportation                 | \$15                 | \$6                    | \$2              | \$2              | \$10                |
|                 | Auto Rental                           | \$54                 | \$11                   | \$9              | \$5              | \$24                |
|                 | Food from Grocery Stores              | \$20,845             | \$3,071                | \$1,245          | \$999            | \$5,315             |
|                 | Food from Restaurants                 | \$17,010             | \$5,735                | \$1,821          | \$1,745          | \$9,301             |
|                 | Lodging                               | \$24,351             | \$7,924                | \$3,000          | \$2,528          | \$13,451            |
|                 | Boat Fuel                             | \$37,586             | \$8,039                | \$2,440          | \$2,427          | \$12,906            |
|                 | Boat & Equipment Rental               | \$1,495              | \$475                  | \$184            | \$152            | \$811               |
|                 | Charter Fees                          | \$2,139              | \$679                  | \$263            | \$218            | \$1,160             |
|                 | Charter Crew Tips                     | \$76                 | \$24                   | \$9              | \$8              | \$41                |
|                 | Catch Processing                      | \$0                  | \$0                    | \$0              | \$0              | \$0                 |
|                 | Access & Parking                      | \$6,881              | \$2,050                | \$899            | \$681            | \$3,630             |
|                 | Bait                                  | \$18,463             | \$3,097                | \$940            | \$937            | \$4,974             |
|                 | Ice                                   | \$4,254              | \$650                  | \$216            | \$201            | \$1,067             |
|                 | Tackle Used on Trip                   | \$10,628             | \$2,363                | \$692            | \$705            | \$3,760             |
|                 | Tournament Fees                       | \$117                | \$37                   | \$14             | \$12             | \$64                |
|                 | Gifts and Souvenirs                   | \$462                | \$82                   | \$12             | \$22             | \$116               |
|                 | Trip Total                            | \$192,177            | \$44,467               | \$14,850         | \$13,726         |                     |
| Durable Impacts | Tackle                                | \$35,098             | \$5,152                | \$2,481          | \$1,779          | \$9,412             |
|                 | Rods & Reels                          | \$61,076             | \$8,966                | \$4,317          | \$3,096          | \$16,379            |
|                 | Other Gear                            | \$25,586             | \$3,756                | \$1,809          | \$1,297          | \$6,861             |
|                 | Camping Equipment                     | \$3,223              | \$408                  | \$170            | \$134            | \$711               |
|                 | Binnoculars                           | \$833                | \$193                  | \$91             | \$66             | \$350               |
|                 | Clothing                              | \$10,623             | \$1,390                | \$694            | \$482            | \$2,566             |
|                 | Taxidermy                             | \$1,496              | \$336                  | \$257            | \$139            | \$733               |
|                 | Magazine Subscriptions                | \$8,347              | \$1,038                | \$407            | \$335            | \$1,780             |
|                 | Club Dues                             | \$1,410              | \$448                  | \$173            | \$144            | \$765               |
|                 | License Fees                          | \$17,830             | \$16,351               | \$0<br>\$5,461   | \$12,176         |                     |
|                 | New Boat Purchase                     | \$165,816<br>\$3,350 | \$18,081<br>\$1,557    | \$5,461<br>\$355 | \$5,443<br>\$443 | \$28,984<br>\$2,355 |
|                 | Used Boat Purchase New Canoe Purchase | \$1,650              | \$1,557<br>\$180       | \$505<br>\$54    | \$54<br>\$54     | \$2,330             |
|                 | Used Canoe Purchase                   | \$1,030              | \$100                  | \$0              | \$0<br>\$0       | \$200               |
|                 | New Accessory Purchase                | \$19,219             | \$4,858                | \$1,864          | \$1,553          | \$8,275             |
|                 | Used Accessory Purchase               | \$468                | \$217                  | \$50             | \$62             | \$329               |
|                 | Boat Insurance                        | \$15,241             | \$4,011                | \$2,301          | \$1,461          | \$7,773             |
|                 | Boat Maintenance                      | \$13,078             | \$644                  | \$336            | \$226            | \$1,205             |
|                 | Boat Registration                     | \$4,563              | \$4,184                | \$0              | \$1,445          | \$5,629             |
|                 | Boat Storage                          | \$620                | \$130                  | \$102            | \$54             | \$286               |
|                 | Boat Purchase Fees                    | \$1,683              | \$745                  | \$191            | \$217            | \$1,154             |
|                 | New Vehicle Purchase                  | \$155,953            | \$4,388                | \$3,899          | \$1,912          | \$10,200            |
|                 | Used Vehicle Purchase                 | \$1,549              | \$720                  | \$164            | \$205            | \$1,089             |
|                 | Vehicle Insurance                     | \$37,689             | \$9,920                | \$5,691          | \$3,612          | \$19,223            |
|                 | Vehicle Maintenance                   | \$6,269              | \$2,401                | \$518            | \$678            | \$3,597             |
|                 | Vehicle Purchase Fees                 | \$6,181              | \$2,738                | \$702            | \$797            | \$4,238             |
|                 | New Home Purchase                     | \$38,704             | \$12,054               | \$5,649          | \$4,125          | \$21,828            |
|                 | Second Home Insurance                 | \$829                | \$218                  | \$125            | \$79             | \$423               |
|                 | Second Home Maintenance               | \$2,002              | \$678                  | \$246            | \$215            | \$1,139             |
|                 | Second Home Property Tax              | \$958                | \$0                    | \$32             | \$7              | \$39                |
|                 | Second Home Purchase Fee              | \$3,105              | \$0                    | \$103            | \$24             | \$127               |
|                 | Real Estate Commissions               | \$4,239              | \$704                  | \$375            | \$256            | \$1,335             |
|                 | Total Annual                          | \$648,689            | \$106,468              | \$38,618         | \$42,512         | \$187,599           |
| Total           |                                       | \$840,866            | \$150,935              | \$53,469         | \$56,239         | \$260,643           |

Table 94. Total Employment Generated in Virginia from Marine Recreational Fishing in 2006 (employment is total jobs, expenditures are in thousands of dollars)

|                 | VA thousands             | ·         | Direct Impact | Indirect Impact | Induced Impact | Total Impact |
|-----------------|--------------------------|-----------|---------------|-----------------|----------------|--------------|
| Impact Type     | Impact Category          | \$47,799  |               | 63              | 87             | 381          |
| Trip Impacts    | Private Transportation   | ţ ,. s s  |               |                 |                | ]            |
|                 | Public Transportation    | \$15      | 0             | 0               | 0              | C            |
| ľ               | Auto Rental              | \$54      | 0             | 0               | 0              | 1            |
|                 | Food from Grocery Stores | \$20,845  | 97            | 33              | 28             | 158          |
|                 | Food from Restaurants    | \$17,010  | 336           | 48              | 49             | 433          |
|                 | Lodging                  | \$24,351  | 317           | 65              | 71             | 454          |
|                 | Boat Fuel                | \$37,586  |               | 49              | 68             | 300          |
|                 | Boat & Equipment Rental  | \$1,495   | 25            | 4               | 4              | 33           |
|                 | Charter Fees             | \$2,139   | 35            | 6               | 6              | 48           |
|                 | Charter Crew Tips        | \$76      |               | 0               | 0              | 2            |
|                 | Catch Processing         | \$0       | 0             | 0               | 0              | C            |
|                 | Access & Parking         | \$6,881   | 95            | 21              | 19             | 135          |
|                 | Bait                     | \$18,463  | 127           | 19              | 26             | 172          |
|                 | Ice                      | \$4,254   | 21            | 4               | 6              | 31           |
|                 | Tackle Used on Trip      | \$10,628  | 92            | 14              | 20             | 126          |
| ŀ               | Tournament Fees          | \$117     | 2             | 0               |                | .20          |
| ŀ               | Gifts and Souvenirs      | \$462     | 5             | 0               | 1              | 6            |
|                 | Trip Total               | \$192,177 | 1,568         | 329             | 385            | 2,282        |
| Durable Impacts | Tackle                   | \$35,098  |               | 47              | 50             | 186          |
| Darabio impaoto | Rods & Reels             | \$61,076  |               | 81              | 87             | 324          |
|                 | Other Gear               | \$25,586  |               | 34              | 36             | 136          |
| ,               | Camping Equipment        | \$3,223   | 11            | 3               | 4              | 18           |
|                 | Binnoculars              | \$833     | 5             | 2               | 2              |              |
|                 | Clothing                 | \$10,623  | 49            | 13              | 14             | 76           |
|                 | Taxidermy                | \$1,496   | 25            | 14              | 4              | 43           |
| 1               | Magazine Subscriptions   | \$8,347   | 14            | 7               | 9              | 31           |
|                 | Club Dues                | \$1,410   |               | 4               | 4              | 32           |
| 1               | License Fees             | \$17,830  | 268           | 0               | 243            | 512          |
| 1               | New Boat Purchase        | \$165,816 |               | 112             | 153            | 1,298        |
| 1               | Used Boat Purchase       | \$3,350   |               | 7               | 12             | 51           |
| 1               | New Canoe Purchase       | \$1,650   | 10            | 1               | 2              | 13           |
| ,               | Used Canoe Purchase      | \$0       | 0             | 0               | 0              | C            |
| ı               | New Accessory Purchase   | \$19,219  |               | 33              | 44             | 234          |
| ,               | Used Accessory Purchase  | \$468     | 4             | 1               | 2              | 7            |
| ŀ               | Boat Insurance           | \$15,241  | 62            | 40              | 41             | 143          |
| ,               | Boat Maintenance         | \$13,078  |               | 6               | 6              | 29           |
| ,               | Boat Registration        | \$4,563   |               | 0               | 35             | 104          |
|                 | Boat Storage             | \$620     |               | 2               | 2              | 4            |
|                 | Boat Purchase Fees       | \$1,683   | 7             | 4               | 6              | 17           |
| ľ               | New Vehicle Purchase     | \$155,953 | 45            | 75              | 54             | 174          |
| ļ               | Used Vehicle Purchase    | \$1,549   | 14            | 3               | 6              | 24           |
| ľ               | Vehicle Insurance        | \$37,689  | 154           | 99              | 101            | 353          |
| ľ               | Vehicle Maintenance      | \$6,269   | 71            | 12              | 19             | 103          |
| ľ               | Vehicle Purchase Fees    | \$6,181   | 24            | 15              | 22             | 62           |
| ľ               | New Home Purchase        | \$38,704  | 250           | 134             | 116            | 500          |
| ľ               | Second Home Insurance    | \$829     | 3             | 2               | 2              | 8            |
| ľ               | Second Home Maintenance  | \$2,002   | 14            | 6               |                | 26           |
|                 | Second Home Property Tax | \$958     | 0             | 1               | 0              | 1            |
|                 | Second Home Purchase Fee | \$3,105   | 0             | 2               | 1              | 3            |
| ŀ               | Real Estate Commissions  | \$4,239   |               | 9               |                | 38           |
|                 | Total Annual             | \$648,689 |               | 772             | 1,089          | 4,557        |
| Total           | i otal Allifuul          | \$840,866 | 4,264         | 1,101           | 1,473          | 6,839        |

Table 95. Total Economic Impacts Generated in Virginia from Marine Recreational Fishing Trip Expenditures by Resident Status and Mode in 2006 (in thousands of dollars except employment is total jobs)

| ٧              | Α               | Expenditures (\$1,000) | Output (\$1,000) | Value Added (\$1,000) | Income (\$1,000) | Employment (Jobs) |
|----------------|-----------------|------------------------|------------------|-----------------------|------------------|-------------------|
| Fishing Mode   | Resident Status | \$2,036                | \$2,997          | \$1,709               | \$977            | 38                |
| Party/Charter  | Resident        |                        |                  |                       |                  |                   |
|                | Non-Resident    | \$1,958                | \$2,960          | \$1,689               | \$965            | 37                |
|                | Total           | \$3,994                | \$5,956          | \$3,398               | \$1,942          | 75                |
| Private/Rental | Resident Status | \$86,027               | \$90,009         | \$53,056              | \$30,149         | 863               |
|                | Resident        |                        |                  |                       |                  |                   |
|                | Non-Resident    | \$64,006               | \$80,090         | \$45,684              | \$26,327         | 868               |
|                | Total           | \$150,032              | \$170,099        | \$98,740              | \$56,476         | 1,730             |
| Shore          | Resident Status | \$27,928               | \$31,331         | \$18,070              | \$10,507         | 341               |
|                | Resident        |                        |                  |                       |                  |                   |
|                | Non-Resident    | \$10,223               | \$12,635         | \$7,139               | \$4,119          | 136               |
|                | Total           | \$38,151               | \$43,966         | \$25,209              | \$14,626         | 477               |
| Total          | Resident Status | \$115,991              | \$124,337        | \$72,835              | \$41,633         | 1,242             |
|                | Resident        |                        |                  |                       |                  |                   |
|                | Non-Resident    | \$76,186               | \$95,685         | \$54,512              | \$31,411         | 1,040             |
|                | Total           | \$192,177              | \$220,022        | \$127,347             | \$73,044         | 2.282             |

Table 96. Federal and State Tax Impacts Generated in Virginia from Marine Recreational Fishing in 2006 (in thousands of dollars)

| Category Entity Employee Compensation Proprietary Income Household Expenditures   Enterprises (Corporations)   Indirect Business Tax   Total |                                      |          |                    |                        |                            |                       |           |
|--|--------------------------------------|----------|--------------------|------------------------|----------------------------|-----------------------|-----------|
| Category   | Entity                               |          | Proprietary Income | Household Expenditures | Enterprises (Corporations) | Indirect Business Tax | Total     |
| Transfers  | Enterprises (Corporations)           | \$229    |                    |                        |                            |                       | \$229     |
| Enterprise Sub-Total   | Enterprises (Corporations)           | \$229    |                    |                        |                            |                       | \$229     |
| Corporate Profits Tax  | Federal Government Non-Defense       |          |                    |                        | \$9,799                    | -                     | \$9,799   |
| Indirect Business Tax: Custom Duty   | Federal Government Non-Defense       |          |                    |                        |                            | \$1,375               | \$1,375   |
| Indirect Business Tax: Excixe Tax  | Federal Government Non-Defense       |          |                    |                        |                            | \$3,707               | \$3,707   |
| Indirect Business Tax: Fed Non Taxes   | Federal Government Non-Defense       |          |                    | •                      |                            | \$1,680               | \$1,680   |
| Personal Tax: Estate and Gift Tax  | Federal Government Non-Defense       |          |                    | •                      |                            |                       |           |
| Personal Tax:Income Tax  | Federal Government Non-Defense       |          |                    | \$23,281               |                            |                       | \$23,281  |
| Personal Tax: Non Taxes (Fines-Fees)   | Federal Government Non-Defense       |          |                    | •                      |                            |                       |           |
| Social Insurance Tax-Employee Contribution   | Federal Government Non-Defense       | \$12,217 | \$1,093            |                        |                            |                       | \$13,310  |
| Social Insurance Tax-Employer Contribution   | Federal Government Non-Defense       | \$12,398 |                    |                        |                            |                       | \$445     |
| Federal Non Defense Sub-Total  | Federal Government Non-Defense       | \$24,615 | \$1,093            | \$23,281               | \$9,799                    | \$6,763               | \$65,550  |
| Corporate Profit Tax   | State/Local Government Non-Education |          |                    | •                      |                            |                       | \$916     |
| Dividends  | State/Local Government Non-Education |          |                    | •                      |                            |                       | \$1,995   |
| Indirect Business Tax: Motor Vehicle License   | State/Local Government Non-Education |          |                    |                        |                            | \$376                 | \$376     |
| Indirect Business Tax: Other Taxes   | State/Local Government Non-Education |          |                    |                        |                            | \$4,386               | \$4,386   |
| Indirect Business Tax: Property Tax  | State/Local Government Non-Education |          |                    |                        |                            | \$17,506              | \$17,506  |
| Indirect Business Tax: S/L Non Taxes   | State/Local Government Non-Education |          |                    | •                      |                            | \$1,764               | \$1,764   |
| Indirect Business Tax: Sales Tax   | State/Local Government Non-Education |          |                    |                        |                            | \$12,229              | \$12,229  |
| Indirect Business Tax: Severance Tax   | State/Local Government Non-Education |          |                    |                        |                            | \$4                   | \$4       |
| Personal Tax: Estate and Gift Tax  | State/Local Government Non-Education |          |                    |                        |                            |                       |           |
| Personal Tax: Income Tax   | State/Local Government Non-Education |          |                    | \$7,147                |                            |                       | \$7,147   |
| Personal Tax: Motor Vehicle License  | State/Local Government Non-Education |          |                    | \$232                  |                            |                       | \$232     |
| Personal Tax: Non Taxes (Fines-Fees)   | State/Local Government Non-Education |          |                    | \$811                  |                            |                       | \$811     |
| Personal Tax: Other Tax (Fish/Hunt)  | State/Local Government Non-Education |          |                    | \$61                   |                            |                       | \$61      |
| Personal Tax: Property Tax   | State/Local Government Non-Education |          |                    | \$116                  |                            |                       | \$116     |
| Social Insurance Tax-Employee Contribution   | State/Local Government Non-Education | \$111    |                    | •                      |                            |                       | \$111     |
| Social Insurance Tax-Employer Contribution   | State/Local Government Non-Education | \$445    |                    |                        |                            |                       | \$445     |
| State/Local Sub-Total  | State/Local Government Non-Education | \$556    |                    | \$8,367                | \$2,911                    | \$36,265              | \$48,099  |
| Total  | All                                  | \$25,400 | \$1,093            | \$31,648               |                            | \$43,028              | \$113,878 |

## **SOUTHEAST REGION TABLES**

Alabama
East Florida
West Florida
Florida (all)
Georgia
Louisiana
Mississippi
North Carolina
South Carolina
Texas

|                      | AL  | <u> </u>   | ent Status in Alabama in 2006 Resident Status |                        |                             |    |  |
|----------------------|---|--|---|------------------------|-----------------------------|----|--|
|                      |   |  | Reside  |                        | Non-Res                     |    |  |
| Expenditure Type     | Expanditure Category                              | Fishing Mode                                     | Mean Expenditure<br>\$20.89                   | Standard Error<br>2.01 | Mean Expenditure<br>\$35.16 |    |  |
| Trip Expenditures    | Expenditure Category Private Transportation       | Party/Charter                                    | \$20.09                                       | 2.01                   | φ33.10                      | 4. |  |
| Trip Experiorures    | Filvate Transportation                            | Private/Rental                                   | \$10.04                                       | 0.75                   | \$29.19                     | 4. |  |
|                      |   | Shore  | \$9.93  | 0.92                   | \$26.73                     |    |  |
|                      | Public Transportation                             | Party/Charter                                    | \$0.00  | 0                      | \$1.09                      | 0. |  |
|                      |   | Private/Rental                                   | \$0.00  | 0                      | \$0.00                      |    |  |
|                      |   | Shore  | \$0.00  | 0                      | \$0.00                      |    |  |
|                      | Auto Rental                                       | Party/Charter                                    | \$0.00  | 0                      |                             | 1  |  |
|                      |   | Private/Rental                                   | \$0.00  | 0                      |                             |    |  |
|                      |   | Shore  | \$0.00  | 0                      | 7                           |    |  |
|                      | Food from Grocery Stores                          | Party/Charter                                    | \$16.78                                       | 3.35                   | \$29.05                     |    |  |
|                      |   | Private/Rental                                   | \$9.33  | 1.59                   | \$10.09                     |    |  |
|                      |   | Shore  | \$4.96  | 0.66                   | \$19.81                     | 4  |  |
|                      | Food from Restaurants                             | Party/Charter                                    | \$10.33                                       | 1.83                   | \$33.02                     |    |  |
|                      |   | Private/Rental                                   | \$2.80  | 0.62                   | \$15.88                     |    |  |
|                      | Lodging   | Shore<br>Party/Charter                           | \$3.48<br>\$23.52                             | 0.57<br>3.63           | \$20.67<br>\$99.31          | 2  |  |
|                      | Loaging   | Party/Charter<br>Private/Rental                  | \$23.52<br>\$1.67                             | 0.55                   | \$8.03                      | 2  |  |
|                      |   | Shore  | \$4.90  | 1.18                   | \$39.48                     |    |  |
|                      | Boat Fuel   | Private/Rental                                   | \$13.15                                       | 1.09                   | \$5.60                      |    |  |
|                      | Boat & Equipment Rental                           | Party/Charter                                    | \$0.00  | 0                      |                             |    |  |
|                      | Boat a Equipment Nortal                           | Private/Rental                                   | \$0.03  | 0.02                   | \$0.00                      |    |  |
|                      |   | Shore  | \$0.00  | 0.02                   | \$0.00                      |    |  |
|                      | Charter Fees                                      | Party/Charter                                    | \$193.30                                      | 32.69                  | \$132.26                    |    |  |
|                      | Charter Crew Tips                                 | Party/Charter                                    | \$22.82                                       | 3.47                   | \$13.44                     |    |  |
|                      | Catch Processing                                  | Party/Charter                                    | \$0.00  | 0.47                   | \$0.00                      |    |  |
|                      | 3   | Private/Rental                                   | \$0.00  | 0                      |                             |    |  |
|                      |   | Shore  | \$0.00  | 0                      | \$0.00                      |    |  |
|                      | Access & Parking                                  | Party/Charter                                    | \$0.00  | 0                      | \$0.00                      |    |  |
|                      | · ·   | Private/Rental                                   | \$0.04  | 0.01                   | \$0.00                      |    |  |
|                      |   | Shore  | \$1.24  | 0.18                   | \$0.22                      |    |  |
|                      | Bait  | Party/Charter                                    | \$0.00  | 0                      | \$0.11                      | (  |  |
|                      |   | Private/Rental                                   | \$6.04  | 0.42                   | \$3.39                      | (  |  |
|                      |   | Shore  | \$4.30  | 0.42                   | \$3.64                      | (  |  |
|                      | Ice   | Party/Charter                                    | \$0.11  | 0.06                   | \$0.69                      | (  |  |
|                      |   | Private/Rental                                   | \$1.73  | 0.2                    | \$0.99                      | (  |  |
|                      |   | Shore  | \$0.87  | 0.16                   | \$0.94                      |    |  |
|                      | Tackle Used on Trip                               | Party/Charter                                    | \$0.05  | 0.05                   | \$0.49                      | (  |  |
|                      |   | Private/Rental                                   | \$1.75  | 0.32                   | \$1.62                      |    |  |
|                      |   | Shore  | \$3.77  | 0.59                   | \$4.13                      |    |  |
|                      | Tournament Fees                                   | Party/Charter                                    | \$0.09  | 0.09                   | \$0.51                      |    |  |
|                      |   | Private/Rental                                   | \$0.00  | 0                      |                             |    |  |
|                      | 016 10 1  | Shore  | \$0.00  | 0                      |                             |    |  |
|                      | Gifts and Souvenirs                               | Party/Charter                                    | \$0.00  | 0                      |                             |    |  |
|                      |   | Private/Rental                                   | \$1.50  | 1.07                   | \$0.00                      |    |  |
|                      | Trin Total  | Shore  | \$0.00<br>\$287.90                            | 47.19                  | \$0.38                      | 66 |  |
|                      | Trip Total  | Party/Charter<br>Private/Rental                  |   | 6.63                   | \$348.43<br>\$74.78         |    |  |
|                      |   | Shore  | \$48.07<br>\$33.46                            | 4.68                   | \$116.01                    | 33 |  |
| ipment Expenditures  | Tackle  | Silore   | \$42.82                                       | 8.19                   | \$7.85                      |    |  |
| ipinent Expenditures | Rods & Reels                                      |  | \$78.82                                       | 17.2                   | \$12.74                     |    |  |
|                      | Other Gear  |  | \$48.20                                       | 10.75                  | \$3.85                      |    |  |
|                      | Camping Equipment                                 |  | \$7.17  | 3.8                    | \$32.34                     | 32 |  |
|                      | Binnoculars                                       |  | \$0.70  | 0.46                   | \$0.00                      |    |  |
|                      | Clothing  |  | \$12.91                                       | 3.98                   | \$0.00                      |    |  |
|                      | Taxidermy   |  | \$2.36  |                        | \$0.00                      |    |  |
|                      | Magazine Subscriptions                            |  | \$4.89  | 1.09                   | \$3.92                      | 1  |  |
|                      | Club Dues   |  | \$0.87  | 0.31                   | \$0.00                      |    |  |
|                      | License Fees                                      |  | \$17.48                                       | 2.76                   | \$14.05                     | 3  |  |
|                      | New Boat Purchase                                 |  | \$530.50                                      | 422.79                 | \$0.00                      |    |  |
|                      | Used Boat Purchase                                |  | \$4.04  | 2.92                   | \$0.00                      |    |  |
|                      | New Canoe Purchase                                |  | \$2.86  | 1.84                   | \$0.00                      |    |  |
|                      | Used Canoe Purchase                               |  | \$0.00  | 0                      | \$0.00                      |    |  |
|                      | New Accessory Purchase                            |  | \$72.80                                       | 27.44                  | \$0.00                      |    |  |
|                      | Used Accessory Purchase                           |  | \$0.00  |                        | \$0.00                      |    |  |
|                      | Boat Insurance                                    | ļ  | \$87.54                                       | 24.27                  | \$0.00                      |    |  |
|                      | Boat Maintenance                                  | ļ  | \$31.22                                       | 9.45                   | \$0.00                      |    |  |
|                      | Boat Registration                                 | <b></b>  | \$5.23  | 1.24                   | \$0.00                      |    |  |
|                      | Boat Storage                                      | <b> </b>   | \$12.72                                       | 7.58                   | \$0.00                      |    |  |
|                      | Boat Purchase Fees                                | <b></b>  | \$21.17                                       | 16.13                  | \$0.00                      |    |  |
|                      | New Vehicle Purchase                              | 1  | \$57.37                                       | 51.96                  | \$0.00                      |    |  |
|                      | Used Vehicle Purchase                             | <del>                                     </del> | \$2.27  | 1.65                   | \$0.00                      |    |  |
|                      | Vehicle Insurance                                 | 1  | \$30.80                                       | 13.57                  | \$0.00                      |    |  |
|                      | Vehicle Maintenance                               | <del>                                     </del> | \$39.19                                       | 24.22                  | \$0.00                      |    |  |
|                      | Vehicle Purchase Fees                             | <del>                                     </del> | \$2.46  | 2                      | \$0.00                      |    |  |
|                      | New Home Purchase                                 | <del>                                     </del> | \$0.00  | Ŭ                      | \$0.00<br>\$0.00            |    |  |
|                      | Second Home Insurance                             | 1  | \$33.94<br>\$33.94                            | 33.82                  | \$0.00<br>\$0.00            |    |  |
|                      | Second Home Property Tay                          | 1  | \$33.94<br>\$0.00                             | 33.82<br>0             | \$0.00<br>\$0.00            |    |  |
|                      | Second Home Property Tax Second Home Purchase Fee | <del>                                     </del> | \$0.00  | 0                      |                             |    |  |
|                      | Real Estate Commissions                           | 1  | \$0.00<br>\$0.00                              | 0                      |                             |    |  |
|                      | Total Annual                                      | <del></del>                                      | \$0.00<br>\$1,184.27                          | 432.2                  | \$0.00<br>\$74.75           | l  |  |

Table 98. Total Marine Recreational Fishing Expenditures in Alabama by Resident Status in 2006 (in thousands of dollars)

| ousands of dollars)      |  |  |                            |                      | nt Status              |                              |                      |                       |
|--------------------------|--|--|----------------------------|----------------------|------------------------|------------------------------|----------------------|-----------------------|
|                          | - <del>-</del>                                   |  |                            | Resident             |                        | Non-Resident                 |                      |                       |
| Expenditure Type         | Expenditure Category                             | Fishing Mode                                     | Total Expenditure<br>\$646 | Lower Bound<br>\$145 | Upper Bound<br>\$1,147 | Total Expenditure<br>\$1,635 | Lower Bound<br>\$739 | Upper Bound<br>\$2,53 |
| Trip Expenditures        | Private Transportation                           | Party/Charter                                    | φ0.0                       | \$1.10               | <b>\$</b> 1,111        | ψ.,000                       | <b>\$1.00</b>        | Ψ2,00                 |
|                          |  | Private/Rental                                   | \$7,808                    | \$5,978              | \$9,638                | \$2,309                      | \$1,295              | \$3,32                |
|                          | Public Transportation                            | Shore<br>Party/Charter                           | \$7,588<br>\$0             | \$5,438              | \$9,738                | \$11,889<br>\$50             | \$6,188              | \$17,59<br>\$10       |
|                          | Public Transportation                            | Private/Rental                                   | \$0<br>\$0                 | \$0<br>\$0           | \$0<br>\$0             | \$50<br>\$0                  | \$0<br>\$0           |                       |
|                          |  | Shore  | \$0                        | \$0                  | \$0                    | \$0                          | \$0                  |                       |
|                          | Auto Rental                                      | Party/Charter                                    | \$0                        | \$0                  | \$0                    | \$92                         | \$0                  | \$20                  |
|                          |  | Private/Rental                                   | \$2                        | \$0                  | \$5                    | \$0                          | \$0                  |                       |
|                          | Food from Grocery Stores                         | Shore<br>Party/Charter                           | \$0<br>\$519               | \$0<br>\$84          | \$0<br>\$954           | \$0<br>\$1,351               | \$0<br>\$471         | \$2,23                |
|                          | 1 ood from Grocery Glores                        | Private/Rental                                   | \$7,257                    | \$4,503              | \$10,011               | \$798                        | \$350                | \$1,24                |
|                          |  | Shore  | \$3,786                    | \$2,504              | \$5,068                | \$8,811                      | \$3,748              | \$13,87               |
|                          | Food from Restaurants                            | Party/Charter                                    | \$320                      | \$57                 | \$582                  | \$1,535                      | \$552                | \$2,51                |
|                          |  | Private/Rental                                   | \$2,177<br>\$2,656         | \$1,152<br>\$1,630   | \$3,202<br>\$3,682     | \$1,256<br>\$9,196           | \$137<br>\$2,294     | \$2,37<br>\$16,09     |
|                          | Lodging  | Shore<br>Party/Charter                           | \$728                      | \$1,030              | \$1,314                | \$4,617                      | \$1,386              | \$7,84                |
|                          |  | Private/Rental                                   | \$1,300                    | \$437                | \$2,163                | \$635                        | \$174                | \$1,09                |
|                          |  | Shore  | \$3,745                    | \$1,813              | \$5,677                | \$17,561                     | \$3,079              | \$32,04               |
|                          | Boat Fuel  | Private/Rental                                   | \$10,229                   | \$7,735              | \$12,724               | \$443                        | \$196                | \$69                  |
|                          | Boat & Equipment Rental                          | Party/Charter                                    | \$0                        | \$0<br>\$0           | \$0                    | \$0<br>\$0                   | \$0                  | \$                    |
|                          |  | Private/Rental<br>Shore                          | \$21<br>\$0                | \$0                  | \$51<br>\$0            | \$0                          | \$0<br>\$0           |                       |
|                          | Charter Fees                                     | Party/Charter                                    | \$5,979                    | \$1,107              | \$10,852               | \$6,149                      | \$2,685              | \$9,61                |
|                          | Charter Crew Tips                                | Party/Charter                                    | \$706                      | \$139                | \$1,274                | \$625                        | \$214                | \$1,03                |
|                          | Catch Processing                                 | Party/Charter                                    | \$0                        | \$0                  | \$0                    | \$0                          | \$0                  | \$                    |
|                          |  | Private/Rental                                   | \$0                        | \$0                  | \$0                    | \$0                          | \$0                  |                       |
|                          | Accord 9 Darking                                 | Shore<br>Party/Charter                           | \$0<br>\$0                 | \$0<br>\$0           | \$0                    | \$0                          | \$0                  | \$                    |
|                          | Access & Parking                                 | Party/Charter<br>Private/Rental                  | \$0<br>\$29                | \$0<br>\$9           | \$0<br>\$48            | \$0<br>\$0                   | \$0<br>\$0           |                       |
|                          |  | Shore  | \$951                      | \$618                | \$1,284                | \$96                         | \$1                  |                       |
|                          | Bait   | Party/Charter                                    | \$0                        | \$0                  | \$0                    | \$5                          | \$0                  | \$1                   |
|                          |  | Private/Rental                                   | \$4,703                    | \$3,635              | \$5,771                | \$268                        | \$95                 | \$44                  |
|                          |  | Shore  | \$3,285                    | \$2,336              | \$4,235                | \$1,621                      | \$826                | \$2,41                |
|                          | Ice  | Party/Charter<br>Private/Rental                  | \$3<br>\$1,345             | \$0<br>\$957         | \$8<br>\$1,733         | \$32<br>\$78                 | \$5<br>\$24          | \$5<br>\$13           |
|                          |  | Shore  | \$668                      | \$387                | \$949                  | \$418                        | \$95                 | \$74                  |
|                          | Tackle Used on Trip                              | Party/Charter                                    | \$2                        | \$0                  | \$5                    | \$23                         | \$0                  | \$5                   |
|                          | ·  | Private/Rental                                   | \$1,360                    | \$820                | \$1,899                | \$128                        | \$21                 | \$23                  |
|                          |  | Shore  | \$2,880                    | \$1,797              | \$3,964                | \$1,839                      | \$794                | \$2,88                |
|                          | Tournament Fees                                  | Party/Charter                                    | \$3                        | \$0                  | \$9                    | \$24                         | \$0                  | \$4                   |
|                          |  | Private/Rental<br>Shore                          | \$0<br>\$2                 | \$0<br>\$0           | \$0<br>\$5             | \$0<br>\$8                   | \$0<br>\$0           | \$<br>\$2             |
|                          | Gifts and Souvenirs                              | Party/Charter                                    | \$0                        | \$0                  | \$0                    | \$62                         | \$12                 |                       |
|                          |  | Private/Rental                                   | \$1,169                    | \$0                  | \$2,812                | \$0                          | \$0                  |                       |
|                          |  | Shore  | \$0                        | \$0                  | \$0                    | \$170                        | \$0                  | \$50                  |
| Equipment Expenditures   | Trip Total                                       | Party/Charter                                    | \$8,906                    | \$1,674              | \$16,143               | \$16,199                     | \$6,064              | \$26,37               |
|                          |  | Private/Rental<br>Shore                          | \$37,399<br>\$25,562       | \$25,225<br>\$16,524 | \$50,058<br>\$34,601   | \$5,915<br>\$51,609          | \$2,293<br>\$17,025  | \$9,53<br>\$86,36     |
|                          | Mode Sub-Total                                   | All  | \$71,866                   | \$43,422             | \$100,802              | \$73,723                     | \$25,381             | \$122,27              |
|                          | Tackle   |  | \$17,825                   | \$10,538             | \$25,112               | \$2,510                      | \$636                | \$4,38                |
|                          | Rods & Reels                                     |  | \$32,815                   | \$17,805             | \$47,825               | \$4,074                      | \$832                | \$7,31                |
|                          | Other Gear                                       | <del>                                     </del> | \$20,067                   | \$10,712             | \$29,422               | \$1,230                      | \$232                | \$2,22                |
|                          | Camping Equipment Binnoculars                    |  | \$2,985<br>\$290           | \$0<br>\$0           | \$6,114<br>\$664       | \$10,341<br>\$0              | \$0<br>\$0           |                       |
|                          | Clothing   |  | \$5,374                    | \$2,014              | \$8,734                | \$0                          | \$0                  | \$                    |
|                          | Taxidermy  |  | \$981                      | \$0                  | \$2,231                | \$0                          | \$0                  | \$                    |
|                          | Magazine Subscriptions                           |  | \$2,037                    | \$1,087              | \$2,986                | \$1,253                      | \$268                | \$2,23                |
|                          | Club Dues  | ļ  | \$361                      | \$101                | \$621                  | \$0                          | \$0                  | \$ \$                 |
|                          | License Fees New Boat Purchase                   | <del> </del>                                     | \$7,277<br>\$220,853       | \$4,727<br>\$0       | \$9,826<br>\$566,548   | \$4,492<br>\$0               | \$1,692<br>\$0       | \$7,29                |
|                          | Used Boat Purchase                               | <del> </del>                                     | \$220,653                  | \$0                  | \$4,070                | \$0                          | \$0                  | 9                     |
|                          | New Canoe Purchase                               |  | \$1,191                    | \$0                  | \$2,703                | \$0                          | \$0                  |                       |
|                          | Used Canoe Purchase                              |  | \$0                        | \$0                  | \$0                    | \$0                          | \$0                  | \$                    |
|                          | New Accessory Purchase                           |  | \$30,308                   | \$7,438              | \$53,177               | \$0                          |                      | 9                     |
|                          | Used Accessory Purchase<br>Boat Insurance        | <del> </del>                                     | \$0<br>\$36,444            | \$0<br>\$15,801      | \$0<br>\$57,087        | \$0<br>\$0                   |                      |                       |
|                          | Boat Insurance Boat Maintenance                  |  | \$12,997                   | \$5,017              | \$20,977               | \$0                          |                      | 9                     |
|                          | Boat Registration                                |  | \$2,179                    | \$1,111              | \$3,247                | \$0                          |                      | 9                     |
|                          | Boat Storage                                     |  | \$5,296                    | \$0                  | \$11,517               | \$0                          | \$0                  | 9                     |
|                          | Boat Purchase Fees                               |  | \$8,811                    | \$0                  | \$22,008               | \$0                          |                      | \$                    |
|                          | New Vehicle Purchase                             |  | \$23,883<br>\$045          | \$0<br>\$0           | \$66,310               | \$0                          |                      |                       |
|                          | Used Vehicle Purchase<br>Vehicle Insurance       | <del> </del>                                     | \$945<br>\$12,821          | \$0<br>\$1,588       | \$2,292<br>\$24,054    | \$0<br>\$0                   | \$0<br>\$0           |                       |
|                          | Vehicle Maintenance                              | 1  | \$16,315                   | \$1,388              | \$36,189               | \$0                          |                      | 9                     |
|                          | Vehicle Purchase Fees                            |  | \$1,025                    | \$0                  | \$2,660                | \$0                          | \$0                  | 9                     |
|                          | New Home Purchase                                |  | \$0                        | \$0                  | \$0                    | \$0                          | \$0                  |                       |
|                          | Second Home Insurance                            |  | \$14,132                   | \$0                  | \$41,726               | \$0                          |                      |                       |
|                          | Second Home Maintenance                          |  | \$14,132                   | \$0<br>\$0           | \$41,726               | \$0<br>\$0                   | \$0<br>\$0           |                       |
|                          | Second Home Property Tax                         | <del> </del>                                     | \$0<br>\$0                 | \$0<br>\$0           | \$0<br>\$0             | \$0                          | \$0                  |                       |
|                          |  |  |                            |                      |                        |                              |                      |                       |
|                          | Second Home Purchase Fee Real Estate Commissions |  | \$0                        | \$0                  | \$0                    | \$0                          | \$0                  | \$                    |
| itate Total Expenditures |  |  |                            |                      | \$0<br>\$853,848       |                              |                      |                       |

Table 99. Total Economic Impacts Generated in Alabama from Marine Recreational Fishing Expenditures by Resident Status in 2006 (in thousands of dollars except employment is total jobs)

| AL                    |                 | Expenditures | Direct Impact | Indirect Impact | Induced Impact | Total Impact |
|-----------------------|-----------------|--------------|---------------|-----------------|----------------|--------------|
| Impact Type           | Resident Status | \$564,891    | \$313,956     | \$97,587        | \$97,097       | \$508,640    |
| Output (\$1,000)      | Resident        |              |               |                 |                |              |
|                       | Non-Resident    | \$97,622     | \$70,479      | \$23,025        | \$28,036       | \$121,541    |
|                       | Total           | \$662,513    | \$384,435     | \$120,612       | \$125,134      | \$630,181    |
| Value Added (\$1,000) | Resident Status | \$564,891    | \$145,450     | \$53,737        | \$56,598       | \$255,785    |
|                       | Resident        |              |               |                 |                |              |
|                       | Non-Resident    | \$97,622     | \$40,063      | \$11,460        | \$18,215       | \$69,738     |
|                       | Total           | \$662,513    | \$185,513     | \$65,197        | \$74,812       | \$325,523    |
| Income (\$1,000)      | Resident Status | \$564,891    | \$102,191     | \$31,804        | \$28,980       | \$162,975    |
|                       | Resident        |              |               |                 |                |              |
|                       | Non-Resident    | \$97,622     | \$25,790      | \$6,720         | \$11,148       | \$43,658     |
|                       | Total           | \$662,513    | \$127,980     | \$38,524        | \$40,128       | \$206,633    |
| Employment (Jobs)     | Resident Status | \$564,891    | 3,410         | 725             | 910            | 5,045        |
|                       | Resident        |              |               |                 |                |              |
|                       | Non-Resident    | \$97,622     | 1,047         | 184             | 296            | 1,527        |
|                       | Total           | \$662,513    | 4,457         | 909             | 1,206          | 6,572        |

Table 100. Total Sales/Output Generated in Alabama from Marine Recreational Fishing in 2006 (in thousands of dollars)

|                 | AL                       | Expenditures | Direct Impact | Indirect Impact | Induced Impact        | Total Impact   |
|-----------------|--------------------------|--------------|---------------|-----------------|-----------------------|----------------|
| Impact Type     | Impact Category          | \$31,874     | \$23,221      | \$5.629         | \$6,301               | \$35,151       |
| Trip Impacts    | Private Transportation   | 1 .,         | <del></del>   | <b>4</b> 0,0=0  | 40,001                | <b>4</b> 00,10 |
|                 | Public Transportation    | \$50         | \$50          | \$14            | \$18                  | \$82           |
|                 | Auto Rental              | \$93         | \$93          | \$34            | \$23                  | \$150          |
|                 | Food from Grocery Stores | \$22,522     | \$9,835       | \$3,627         | \$3,056               | \$16,518       |
|                 | Food from Restaurants    | \$17,139     | \$17,139      | \$6,934         | \$5,086               | \$29,160       |
|                 | Lodging                  | \$28,586     | \$28,586      | \$9,356         | \$8,597               | \$46,539       |
|                 | Boat Fuel                | \$10,673     | \$7,775       | \$1,885         | \$2,108               | \$11,769       |
|                 | Boat & Equipment Rental  | \$21         | \$21          | \$6             | \$6                   | \$33           |
|                 | Charter Fees             | \$12,128     | \$12,128      | \$3,654         | \$3,609               | \$19,392       |
|                 | Charter Crew Tips        | \$1,331      | \$1,331       | \$401           | \$396                 | \$2,128        |
|                 | Catch Processing         | \$0          | \$0           | \$0             | \$0                   | \$0            |
|                 | Access & Parking         | \$1,076      | \$1,076       | \$357           | \$310                 | \$1,743        |
|                 | Bait                     | \$9,882      | \$4,000       | \$1,208         | \$1,406               | \$6,615        |
|                 | Ice                      | \$2,544      | \$1,151       | \$323           | \$356                 | \$1,831        |
|                 | Tackle Used on Trip      | \$6,231      | \$3,445       | \$883           | \$1,233               | \$5,561        |
|                 | Tournament Fees          | \$36         | \$36          | \$11            | <u>ψ1,233</u><br>\$11 | \$58           |
|                 | Gifts and Souvenirs      | \$1,400      | \$445         | \$75            | \$194                 | \$714          |
|                 | Trip Total               | \$145,589    | \$110,336     | \$34,396        | \$32,711              | \$177,443      |
| Durable Impacts | Tackle                   | \$20,335     | \$11,243      | \$3,857         | \$3,212               | \$18,312       |
|                 | Rods & Reels             | \$36,889     | \$20,395      | \$6,997         | \$5,826               | \$33,218       |
|                 | Other Gear               | \$21,297     | \$11,774      | \$4,040         | \$3,364               | \$19,178       |
|                 | Camping Equipment        | \$13,326     | \$6,437       | \$2,219         | \$1,576               | \$10,232       |
|                 | Binnoculars              | \$290        | \$201         | \$60            | \$56                  | \$317          |
|                 | Clothing                 | \$5,374      | \$3,968       | \$1,475         | \$990                 | \$6,433        |
|                 | Taxidermy                | \$981        | \$981         | \$277           | \$287                 | \$1,545        |
|                 | Magazine Subscriptions   | \$3,290      | \$1,305       | \$382           | \$349                 | \$2,037        |
|                 | Club Dues                | \$361        | \$361         | \$109           | \$107                 | \$577          |
|                 | License Fees             | \$11,769     | \$7,277       | \$0             | \$12,240              | \$19,516       |
|                 | New Boat Purchase        | \$220,853    | \$61,021      | \$16,492        | \$21,391              | \$98,904       |
|                 | Used Boat Purchase       | \$1,681      | \$1,681       | \$400           | \$651                 | \$2,732        |
|                 | New Canoe Purchase       | \$1,191      | \$329         | \$89            | \$115                 | \$533          |
|                 | Used Canoe Purchase      | \$0          | \$0           | \$0             | \$0                   | \$0            |
|                 | New Accessory Purchase   | \$30,308     | \$20,944      | \$6,443         | \$6,195               | \$33,582       |
|                 | Used Accessory Purchase  | \$0          | \$0           | \$0             | \$0                   | \$0            |
|                 | Boat Insurance           | \$36,444     | \$36,444      | \$13,552        | \$10,418              | \$60,414       |
|                 | Boat Maintenance         | \$12,997     | \$3,591       | \$1,509         | \$723                 | \$5,824        |
|                 | Boat Registration        | \$2,179      | \$2,179       | \$0             | \$1,434               | \$3,613        |
|                 | Boat Storage             | \$5,296      | \$5,296       | \$2,422         | \$1,323               | \$9,041        |
|                 | Boat Purchase Fees       | \$8,811      | \$8,811       | \$2,427         | \$3,177               | \$14,415       |
|                 | New Vehicle Purchase     | \$23,883     | \$10,491      | \$2,776         | \$1,135               | \$14,402       |
|                 | Used Vehicle Purchase    | \$945        | \$945         | \$225           | \$366                 | \$1,535        |
|                 | Vehicle Insurance        | \$12,821     | \$12,821      | \$4,767         | \$3,665               | \$21,253       |
|                 | Vehicle Maintenance      | \$16,315     | \$16,315      | \$4,160         | \$4,998               | \$25,473       |
|                 | Vehicle Purchase Fees    | \$1,025      | \$1,025       | \$282           | \$370                 | \$1,677        |
|                 | New Home Purchase        | \$0          | \$0           | \$0             | \$0                   | \$0            |
|                 | Second Home Insurance    | \$14,132     | \$14,132      | \$5,255         | \$4,040               | \$23,426       |
|                 | Second Home Maintenance  | \$14,132     | \$14,132      | \$5,999         | \$4,417               | \$24,547       |
|                 | Second Home Property Tax | \$0          | \$0           | \$0             | \$0                   | \$0            |
|                 | Second Home Purchase Fee | \$0          | \$0           | \$0             | \$0                   | \$0            |
|                 | Real Estate Commissions  | \$0          | \$0           | \$0             | \$0                   | \$0            |
|                 | Total Annual             | \$516,924    | \$274,099     | \$86,216        | \$92,423              | \$452,738      |
| Total           |                          | \$662,513    | \$384,435     | \$120,612       | \$125,134             | \$630,181      |

Table 101. Total Value-Added Generated in Alabama from Marine Recreational Fishing in 2006 (in thousands of dollars)

|                 | AL                       | Expenditures | Direct Impact | Indirect Impact | Induced Impact | Total Impact |
|-----------------|--------------------------|--------------|---------------|-----------------|----------------|--------------|
| Impact Type     | Impact Category          | \$31,874     | \$13,215      | \$3,065         |                |              |
| Trip Impacts    | Private Transportation   | Ī            | . ,           | . ,             |                | , ,          |
|                 | Public Transportation    | \$50         | \$28          | \$7             | \$11           | \$45         |
|                 | Auto Rental              | \$93         | \$39          | \$18            | \$13           | \$69         |
|                 | Food from Grocery Stores | \$22,522     | \$5,025       | \$1,648         |                |              |
|                 | Food from Restaurants    | \$17,139     | \$7,583       | \$3,015         | \$2,964        | \$13,563     |
|                 | Lodging                  | \$28,586     | \$16,072      | \$4,951         | \$5,011        | \$26,034     |
|                 | Boat Fuel                | \$10,673     | \$4,425       | \$1,026         | \$1,229        | \$6,680      |
|                 | Boat & Equipment Rental  | \$21         | \$12          | \$3             | \$4            | \$19         |
|                 | Charter Fees             | \$12,128     | \$6,828       | \$1,931         | \$2,103        | \$10,863     |
|                 | Charter Crew Tips        | \$1,331      | \$749         | \$212           | \$231          |              |
|                 | Catch Processing         | \$0          | \$0           | \$0             | \$0            | \$0          |
|                 | Access & Parking         | \$1,076      | \$547         | \$193           | \$181          | \$920        |
|                 | Bait                     | \$9,882      | \$2,240       | \$633           | \$820          |              |
|                 | Ice                      | \$2,544      | \$640         | \$171           | \$208          |              |
|                 | Tackle Used on Trip      | \$6,231      | \$2,114       | \$488           |                |              |
|                 | Tournament Fees          | \$36         | \$20          | \$6             |                |              |
|                 | Gifts and Souvenirs      | \$1,400      | \$334         | \$42            | \$113          |              |
|                 | Trip Total               | \$145,589    | \$59,872      | \$17,409        |                |              |
| Durable Impacts | Tackle                   | \$20,335     | \$3,770       | \$1,856         | \$1,872        | \$7,497      |
|                 | Rods & Reels             | \$36,889     | \$6,838       | \$3,366         | \$3,396        | \$13,601     |
|                 | Other Gear               | \$21,297     | \$3,948       | \$1,944         |                |              |
|                 | Camping Equipment        | \$13,326     | \$1,753       | \$1,030         | \$918          | \$3,702      |
|                 | Binnoculars              | \$290        | \$101         | \$29            | \$33           | \$163        |
|                 | Clothing                 | \$5,374      | \$1,111       | \$733           | \$577          | \$2,421      |
|                 | Taxidermy                | \$981        | \$343         | \$158           | \$167          | \$668        |
|                 | Magazine Subscriptions   | \$3,290      | \$529         | \$202           | \$203          |              |
|                 | Club Dues                | \$361        | \$203         | \$57            | \$63           |              |
|                 | License Fees             | \$11,769     | \$11,769      | \$0             | \$9,008        | \$20,776     |
|                 | New Boat Purchase        | \$220,853    | \$36,340      | \$9,024         | \$12,469       | \$57,833     |
|                 | Used Boat Purchase       | \$1,681      | \$1,088       | \$223           | \$379          | \$1,691      |
|                 | New Canoe Purchase       | \$1,191      | \$196         | \$49            | \$67           | \$312        |
|                 | Used Canoe Purchase      | \$0          | \$0           | \$0             | \$0            |              |
|                 | New Accessory Purchase   | \$30,308     | \$9,224       | \$3,104         | \$3,611        | \$15,939     |
|                 | Used Accessory Purchase  | \$0          | \$0           | \$0             | \$0            | \$0          |
|                 | Boat Insurance           | \$36,444     | \$14,052      | \$9,426         | \$6,073        | \$29,551     |
|                 | Boat Maintenance         | \$12,997     | \$882         | \$560           | \$422          | \$1,863      |
|                 | Boat Registration        | \$2,179      | \$2,179       | \$0             | \$836          | \$3,015      |
|                 | Boat Storage             | \$5,296      | \$1,499       | \$1,385         | \$771          | \$3,655      |
|                 | Boat Purchase Fees       | \$8,811      | \$5,349       | \$1,344         | \$1,852        | \$8,545      |
|                 | New Vehicle Purchase     | \$23,883     | \$1,141       | \$1,153         | \$661          |              |
|                 | Used Vehicle Purchase    | \$945        | \$612         | \$126           |                |              |
|                 | Vehicle Insurance        | \$12,821     | \$4,943       | \$3,316         |                |              |
|                 | Vehicle Maintenance      | \$16,315     | \$7,322       | \$2,087         | \$2,913        |              |
|                 | Vehicle Purchase Fees    | \$1,025      | \$622         | \$156           | \$215          |              |
|                 | New Home Purchase        | \$0          | \$0           | \$0             | \$0            |              |
|                 | Second Home Insurance    | \$14,132     | \$5,449       | \$3,655         | \$2,355        |              |
|                 | Second Home Maintenance  | \$14,132     | \$4,379       | \$2,804         | \$2,574        | \$9,758      |
|                 | Second Home Property Tax | \$0          | \$0           | \$0             | \$0            |              |
|                 | Second Home Purchase Fee | \$0          | \$0           | \$0             |                |              |
|                 | Real Estate Commissions  | \$0          | \$0           | \$0             |                |              |
|                 | Total Annual             | \$516,924    | \$125,641     | \$47,788        | . ,            |              |
| Total           | -                        | \$662,513    | \$185,513     | \$65,197        | \$74,812       | \$325,523    |

Table 102. Total Income Generated in Alabama from Marine Recreational Fishing in 2006 (in thousands of dollars)

|                 | AL                       | Expenditures | Direct Impact | Indirect Impact | Induced Impact | Total Impact |
|-----------------|--------------------------|--------------|---------------|-----------------|----------------|--------------|
| Impact Type     | Impact Category          | \$31,874     | \$6,884       | \$1,774         | \$1,881        | \$10,539     |
| Trip Impacts    | Private Transportation   | Ī            |               |                 |                |              |
|                 | Public Transportation    | \$50         | \$21          | \$4             | \$5            | \$31         |
|                 | Auto Rental              | \$93         | \$20          | \$11            | \$7            | \$38         |
|                 | Food from Grocery Stores | \$22,522     | \$3,177       | \$1,030         | \$912          | \$5,119      |
|                 | Food from Restaurants    | \$17,139     | \$5,343       | \$1,696         | \$1,518        | \$8,557      |
|                 | Lodging                  | \$28,586     | \$9,052       | \$2,833         | \$2,566        | \$14,451     |
|                 | Boat Fuel                | \$10,673     | \$2,305       | \$594           | \$629          | \$3,528      |
|                 | Boat & Equipment Rental  | \$21         | \$7           | \$2             | \$2            | \$10         |
|                 | Charter Fees             | \$12,128     | \$3,839       | \$1,155         | \$1,077        | \$6,071      |
|                 | Charter Crew Tips        | \$1,331      | \$421         | \$127           | \$118          | \$666        |
|                 | Catch Processing         | \$0          | \$0           | \$0             | \$0            | \$0          |
|                 | Access & Parking         | \$1,076      | \$305         | \$124           | \$93           | \$521        |
|                 | Bait                     | \$9,882      | \$1,543       | \$394           | \$420          | \$2,356      |
|                 | Ice                      | \$2,544      | \$392         | \$100           | \$106          | \$598        |
|                 | Tackle Used on Trip      | \$6,231      | \$1,416       | \$290           | \$368          | \$2,074      |
|                 | Tournament Fees          | \$36         | \$11          | \$3             | \$3            | \$18         |
|                 | Gifts and Souvenirs      | \$1,400      | \$241         | \$24            | \$58           | \$323        |
|                 | Trip Total               | \$145,589    | \$34,976      | \$10,161        | \$9,764        | \$54,902     |
| Durable Impacts | Tackle                   | \$20,335     | \$3,191       | \$1,176         | \$959          | \$5,326      |
| •               | Rods & Reels             | \$36,889     | \$5,788       | \$2,133         | \$1,739        | \$9,661      |
|                 | Other Gear               | \$21,297     | \$3,342       | \$1,232         | \$1,004        | \$5,577      |
|                 | Camping Equipment        | \$13,326     | \$1,540       | \$644           | \$470          | \$2,655      |
|                 | Binnoculars              | \$290        | \$58          | \$19            | \$17           | \$94         |
|                 | Clothing                 | \$5,374      | \$929         | \$444           | \$295          | \$1,669      |
|                 | Taxidermy                | \$981        | \$296         | \$91            | \$86           | \$472        |
|                 | Magazine Subscriptions   | \$3,290      | \$359         | \$125           | \$104          | \$588        |
|                 | Club Dues                | \$361        | \$114         | \$34            | \$32           | \$181        |
|                 | License Fees             | \$11,769     | \$10,792      | \$0             | \$6,432        | \$17,224     |
|                 | New Boat Purchase        | \$220,853    | \$24,321      | \$5,295         | \$6,384        | \$36,000     |
|                 | Used Boat Purchase       | \$1,681      | \$767         | \$130           | \$194          | \$1,091      |
|                 | New Canoe Purchase       | \$1,191      | \$131         | \$29            | \$34           | \$194        |
|                 | Used Canoe Purchase      | \$0          | \$0           | \$0             | \$0            | \$0          |
|                 | New Accessory Purchase   | \$30,308     | \$6,652       | \$1,914         | \$1,849        | \$10,415     |
|                 | Used Accessory Purchase  | \$0          | \$0           | \$0             | \$0            | \$0          |
|                 | Boat Insurance           | \$36,444     | \$9,380       | \$5,047         | \$3,109        | \$17,537     |
|                 | Boat Maintenance         | \$12,997     | \$663         | \$341           | \$216          | \$1,220      |
|                 | Boat Registration        | \$2,179      | \$1,998       | \$0             | \$428          | \$2,426      |
|                 | Boat Storage             | \$5,296      | \$774         | \$1,037         | \$395          | \$2,207      |
|                 | Boat Purchase Fees       | \$8,811      | \$3,503       | \$909           | \$948          | \$5,361      |
|                 | New Vehicle Purchase     | \$23,883     | \$805         | \$770           | \$339          | \$1,914      |
|                 | Used Vehicle Purchase    | \$945        | \$431         | \$73            | \$109          | \$613        |
|                 | Vehicle Insurance        | \$12,821     | \$3,300       | \$1,776         | \$1,094        | \$6,169      |
|                 | Vehicle Maintenance      | \$16,315     | \$5,603       | \$1,259         | \$1,492        | \$8,353      |
|                 | Vehicle Purchase Fees    | \$1,025      | \$408         | \$106           | \$110          | \$624        |
|                 | New Home Purchase        | \$0          | \$0           | \$0             | \$0            | \$0          |
|                 | Second Home Insurance    | \$14,132     | \$3,637       | \$1,957         | \$1,206        | \$6,800      |
|                 | Second Home Maintenance  | \$14,132     | \$4,220       | \$1,821         | \$1,318        | \$7,360      |
|                 | Second Home Property Tax | \$0          | \$0           | \$0             | \$0            | \$0          |
|                 | Second Home Purchase Fee | \$0          | \$0           | \$0             | \$0            | \$0          |
|                 | Real Estate Commissions  | \$0          | \$0           | \$0             | \$0            | \$0          |
|                 | Total Annual             | \$516,924    | \$93,004      | \$28,363        | \$30,364       | \$151,731    |
| Total           |                          | \$662,513    | \$127,980     | \$38,524        | \$40,128       | \$206,633    |

Table 103. Total Employment Generated in Alabama from Marine Recreational Fishing in 2006 (employment is total jobs, expenditures are in thousands of dollars)

|                 | AL Impact Category Private Transportation Public Transportation Auto Rental | \$31,874             |       | 43  | Induced Impact<br>59 |       |
|-----------------|---|----------------------|-------|-----|----------------------|-------|
| Trip Impacts    | Private Transportation Public Transportation                                | <b>Ф</b> 31,074      | 109   | 431 |                      | 270   |
|                 | Public Transportation   |                      |       | • • | 59                   | 270   |
|                 |   | \$50                 | 1     | 0   | 0                    | -     |
|                 |   | \$93                 | 1     | 0   |                      | 1     |
|                 | Food from Grocery Stores  | \$22,522             | 109   | 32  | 29                   | 169   |
|                 | Food from Restaurants   | \$17,139             |       | 52  | 48                   | 471   |
|                 | Lodging   | \$28,586             | 453   | 78  | 81                   | 612   |
|                 | Boat Fuel   | \$10,673             | 56    | 14  | 20                   | 90    |
|                 | Boat & Equipment Rental   | \$10,673             | 0     | 0   | 0                    | 90    |
|                 | Charter Fees  | \$12,128             | 203   | 33  | 34                   | 270   |
|                 | Charter Crew Tips   | \$1,331              | 203   | 4   | 4                    | 30    |
|                 | Catch Processing  | \$1,331              | 0     | 0   | 0                    | 30    |
|                 | Access & Parking  | \$1,076              |       | 3   | 3                    | 21    |
|                 |   | \$9,882              | 71    | 10  | 13                   | 95    |
| <u> </u>        | Bait<br>Ice   | \$2,544              | 14    | 3   | 3                    | 20    |
|                 |   | \$6,231              | 53    | 8   | 12                   | 73    |
| <b>⊢</b>        | Tackle Used on Trip Tournament Fees   | \$6,231              | 53    | 0   | 0                    | /3    |
| <b>⊢</b>        | Gifts and Souvenirs   | \$36<br>\$1,400      | 15    | 1   | 2                    | 17    |
| <u> </u>        | Trip Total  | \$1,400<br>\$145,589 | 1,555 | 281 | 307                  | 2,142 |
| Durable Impacts | Tackle  | \$145,589            | 51    | 281 | 307                  | 108   |
| Durable Impacts | Rods & Reels  | \$36,889             | 93    | 49  | 55                   | 196   |
| <u> </u>        | Other Gear  | \$21,297             | 53    | 28  | 32                   | 113   |
| <u> </u>        | Camping Equipment   | \$13,326             | 47    | 16  |                      | 77    |
| <del>-</del>    | Binnoculars   | \$290                | 47    | 0   | 10                   | 77    |
| <del>-</del>    | Clothing  | \$5,374              | 36    | 11  | 9                    | 56    |
| <u> </u>        | Taxidermy   | \$981                | 14    | 4   | 3                    | 21    |
|                 | Magazine Subscriptions  | \$3,290              | 6     | 3   | 3                    | 12    |
|                 | Club Dues   | \$361                | 6     | 1   | 1                    | 12    |
|                 | License Fees  | \$11,769             |       | 0   | 148                  | 345   |
|                 | New Boat Purchase   | \$220,853            |       | 146 | 200                  | 1,722 |
|                 | Used Boat Purchase  | \$1,681              | 1,570 | 4   | 6                    | 27    |
|                 | New Canoe Purchase  | \$1,191              | 7     | 1   | 1                    | 9     |
|                 | Used Canoe Purchase   | \$0                  | 0     | 0   | 0                    |       |
| -               | New Accessory Purchase  | \$30,308             | 254   | 46  | 58                   | 358   |
|                 | Used Accessory Purchase   | \$0,300              | 0     | 0   | 0                    | 330   |
|                 | Boat Insurance  | \$36,444             | -     | 78  | 98                   | 327   |
|                 | Boat Maintenance  | \$12,997             | 17    | 70  | 7                    | 31    |
| <u> </u>        | Boat Registration   | \$2,179              | 37    | 0   |                      | 50    |
| <del> </del>    | Boat Storage  | \$5,296              | 10    | 19  | 12                   | 42    |
| <u> </u>        | Boat Purchase Fees  | \$8,811              | 66    | 27  | 30                   | 123   |
| <b>├</b>        | New Vehicle Purchase  | \$23,883             | 9     | 17  | 11                   | 37    |
| <b>├</b>        | Used Vehicle Purchase   | \$945                | 10    | 2   | 3                    | 15    |
| <b>├</b>        | Vehicle Insurance   | \$12,821             | 53    | 28  | 34                   | 115   |
| <b>├</b>        | Vehicle Maintenance   | \$16,315             | 217   | 36  | 47                   | 299   |
| <u> </u>        | Vehicle Purchase Fees   | \$1,025              | 8     | 3   | 3                    | 14    |
| <u> </u>        | New Home Purchase   | \$1,023              | 0     | 0   |                      | 17    |
| <u> </u>        | Second Home Insurance   | \$14,132             | 59    | 30  | 38                   | 127   |
|                 | Second Home Maintenance   | \$14,132             | 106   | 46  | 41                   | 194   |
|                 | Second Home Property Tax  | \$0                  | 0     | 0   |                      | 13-   |
|                 | Second Home Purchase Fee  | \$0<br>\$0           | -     | 0   |                      | (     |
|                 | Real Estate Commissions   | \$0<br>\$0           | 0     | 0   | 0                    |       |
| <del>  '</del>  | Total Annual  | \$516,924            | 2,903 | 629 | 899                  | 4,430 |
| Total           | i Otal Alliual  | \$516,924            |       | 909 | 1,206                | 6,572 |

Table 104. Total Economic Impacts Generated in Alabama from Marine Recreational Fishing Trip Expenditures by Resident Status and Mode in 2006 (in thousands of dollars except employment is total jobs)

| 1              |                 |                        |                  |                       | T . T . J        |                   |
|----------------|-----------------|------------------------|------------------|-----------------------|------------------|-------------------|
| Α              | L               | Expenditures (\$1,000) | Output (\$1,000) | Value Added (\$1,000) | Income (\$1,000) | Employment (Jobs) |
| Fishing Mode   | Resident Status | \$8,906                | \$13,518         | \$7,507               | \$4,208          | 183               |
| Party/Charter  | Resident        |                        |                  |                       |                  |                   |
|                | Non-Resident    | \$16,199               | \$24,101         | \$13,201              | \$7,450          | 320               |
|                | Total           | \$25,105               | \$37,619         | \$20,708              | \$11,658         | 503               |
| Private/Rental | Resident Status | \$37,399               | \$37,038         | \$20,393              | \$11,541         | 382               |
|                | Resident        |                        |                  |                       |                  |                   |
|                | Non-Resident    | \$5,915                | \$7,140          | \$3,794               | \$2,164          | 82                |
|                | Total           | \$43,313               | \$44,179         | \$24,187              | \$13,705         | 464               |
| Shore          | Resident Status | \$25,562               | \$28,551         | \$15,528              | \$8,948          | 335               |
|                | Resident        |                        |                  |                       |                  |                   |
|                | Non-Resident    | \$51,609               | \$67,095         | \$35,924              | \$20,591         | 840               |
|                | Total           | \$77,170               | \$95,646         | \$51,452              | \$29,539         | 1,175             |
| Total          | Resident Status | \$71,866               | \$79,107         | \$43,428              | \$24,697         | 899               |
|                | Resident        |                        |                  |                       |                  |                   |
|                | Non-Resident    | \$73,723               | \$98,336         | \$52,919              | \$30,205         | 1,243             |
|                | Total           | \$145,589              | \$177,443        | \$96,347              | \$54,902         | 2,142             |

Table 105. Federal and State Tax Impacts Generated in Alabama from Marine Recreational Fishing in 2006 (in thousands of dollars)

| Category                                     | Entity                               |          |         |          | Enterprises (Corporations) |          | Total    |
|--|--------------------------------------|----------|---------|----------|----------------------------|----------|----------|
|  | Enterprises (Corporations)           | \$181    |         |          |                            |          | \$181    |
| Enterprise Sub-Total                         | Enterprises (Corporations)           | \$181    |         |          |                            |          | \$181    |
| Corporate Profits Tax                        | Federal Government Non-Defense       |          |         |          | \$7,723                    |          | \$7,723  |
| Indirect Business Tax: Custom Duty           | Federal Government Non-Defense       |          |         |          |                            | \$1,139  | \$1,139  |
| Indirect Business Tax: Excixe Tax            | Federal Government Non-Defense       |          |         |          |                            | \$3,071  |          |
| Indirect Business Tax: Fed Non Taxes         | Federal Government Non-Defense       |          |         |          |                            | \$1,392  | \$1,392  |
| Personal Tax: Estate and Gift Tax            | Federal Government Non-Defense       |          |         |          |                            |          |          |
|  | Federal Government Non-Defense       |          |         | \$12,293 |                            |          | \$12,293 |
| Personal Tax: Non Taxes (Fines-Fees)         | Federal Government Non-Defense       |          |         |          |                            |          |          |
| Social Insurance Tax-Employee Contribution   | Federal Government Non-Defense       | \$10,457 | \$1,041 |          |                            |          | \$11,499 |
| Social Insurance Tax-Employer Contribution   | Federal Government Non-Defense       | \$10,612 |         |          |                            |          | \$351    |
| Federal Non Defense Sub-Total                | Federal Government Non-Defense       | \$21,070 | \$1,041 | \$12,293 | \$7,723                    | \$5,603  | \$47,730 |
| Corporate Profit Tax                         | State/Local Government Non-Education |          |         |          |                            |          | \$940    |
| Dividends                                    | State/Local Government Non-Education |          |         |          |                            |          | \$1,698  |
| Indirect Business Tax: Motor Vehicle License | State/Local Government Non-Education |          |         |          |                            | \$315    | \$315    |
| Indirect Business Tax: Other Taxes           | State/Local Government Non-Education |          |         |          |                            | \$2,748  | \$2,748  |
| Indirect Business Tax: Property Tax          | State/Local Government Non-Education |          |         |          |                            | \$6,969  |          |
| Indirect Business Tax: S/L Non Taxes         | State/Local Government Non-Education |          |         |          |                            | \$2,953  | \$2,953  |
| Indirect Business Tax: Sales Tax             | State/Local Government Non-Education |          |         |          |                            | \$18,015 | \$18,015 |
| Indirect Business Tax: Severance Tax         | State/Local Government Non-Education |          |         |          |                            | \$689    | \$689    |
| Personal Tax: Estate and Gift Tax            | State/Local Government Non-Education |          |         |          |                            | •        |          |
| Personal Tax: Income Tax                     | State/Local Government Non-Education |          |         | \$3,410  |                            | ž.       | \$3,410  |
| Personal Tax: Motor Vehicle License          | State/Local Government Non-Education |          |         | \$156    |                            | •        | \$156    |
| Personal Tax: Non Taxes (Fines-Fees)         | State/Local Government Non-Education |          |         | \$532    |                            |          | \$532    |
| Personal Tax: Other Tax (Fish/Hunt)          | State/Local Government Non-Education |          |         | \$67     |                            |          | \$67     |
| Personal Tax: Property Tax                   | State/Local Government Non-Education |          |         | \$42     |                            |          | \$42     |
| Social Insurance Tax-Employee Contribution   | State/Local Government Non-Education | \$88     |         |          |                            |          | \$88     |
| Social Insurance Tax-Employer Contribution   | State/Local Government Non-Education | \$351    |         |          |                            |          | \$351    |
| State/Local Sub-Total                        | State/Local Government Non-Education | \$439    |         | \$4,207  | \$2,638                    | \$31,689 | \$38,973 |
| Total  | All                                  | \$21,690 | \$1,041 | \$16,501 | \$10,361                   | \$37,291 | \$86,884 |

|                                  | EFL EFL   | and Kesiu  | ent Status in H      |                | nt Status          |                           |
|----------------------------------|---|--|----------------------|----------------|--------------------|---------------------------|
|                                  | LI L  |  | Reside               | ent            | Non-Res            |                           |
|                                  |   |  | Mean Expenditure     | Standard Error | Mean Expenditure   |                           |
| Expenditure Type                 | Expenditure Category                              | Fishing Mode                                     | \$8.48               | 0.47           | \$14.18            | 2.6                       |
| Trip Expenditures                | Private Transportation                            | Party/Charter<br>Private/Rental                  | \$6.12               | 0.1            | \$16.83            | 3.5                       |
|                                  |   | Shore  | \$5.70               | 0.14           |                    |                           |
|                                  | Public Transportation                             | Party/Charter                                    | \$0.00               |                |                    |                           |
|                                  |   | Private/Rental                                   | \$0.00               | 0              |                    |                           |
|                                  |   | Shore  | \$0.03               | 0.01           |                    | 1.9                       |
|                                  | Auto Rental                                       | Party/Charter                                    | \$0.00               | 0              |                    | 11.5                      |
|                                  |   | Private/Rental                                   | \$0.06               |                |                    |                           |
|                                  | F16   | Shore  | \$0.02               | 0.01           | \$5.43             | 1.7                       |
|                                  | Food from Grocery Stores                          | Party/Charter<br>Private/Rental                  | \$9.33<br>\$3.90     | 1.39<br>0.15   | \$7.57<br>\$7.28   | 2.1                       |
|                                  |   | Shore  | \$2.17               | 0.15           |                    |                           |
|                                  | Food from Restaurants                             | Party/Charter                                    | \$5.24               | 1.4            | \$35.98            | 10.3                      |
|                                  |   | Private/Rental                                   | \$1.33               | 0.12           |                    | 2.6                       |
|                                  |   | Shore  | \$0.85               | 0.11           | \$7.98             | 1.98                      |
|                                  | Lodging   | Party/Charter                                    | \$3.18               | 1.57           | \$25.48            |                           |
|                                  |   | Private/Rental                                   | \$0.00               | 0              | 70.0-              |                           |
|                                  |   | Shore  | \$0.04               |                |                    |                           |
|                                  | Boat Fuel   | Private/Rental                                   | \$9.56               | 0.31           | \$4.09             |                           |
|                                  | Boat & Equipment Rental                           | Party/Charter                                    | \$0.00               |                |                    |                           |
|                                  |   | Private/Rental                                   | \$0.04<br>\$0.00     | 0.01           | \$1.09<br>\$0.01   |                           |
|                                  | Charter Food                                      | Shore<br>Party/Charter                           | \$0.00<br>\$123.75   | 16.44          | \$0.01<br>\$137.64 | 0.0°<br>19.4              |
|                                  | Charter Fees<br>Charter Crew Tips                 | Party/Charter<br>Party/Charter                   | \$123.75<br>\$4.12   | 0.73           |                    |                           |
|                                  | Catch Processing                                  | Party/Charter                                    | \$0.00               | 0.73           |                    |                           |
|                                  | Caton i rocessing                                 | Private/Rental                                   | \$0.00               | 0              |                    |                           |
|                                  |   | Shore  | \$0.00               |                |                    |                           |
|                                  | Access & Parking                                  | Party/Charter                                    | \$0.00               | 0              |                    |                           |
|                                  | · ·   | Private/Rental                                   | \$0.50               | 0.1            | \$0.15             | 0.0                       |
|                                  |   | Shore  | \$0.85               | 0.08           | \$1.33             | 0.4                       |
|                                  | Bait  | Party/Charter                                    | \$0.98               |                | \$0.28             |                           |
|                                  |   | Private/Rental                                   | \$3.41               | 0.12           | \$1.54             | 0.2                       |
|                                  |   | Shore  | \$2.70               | 0.15           |                    | 0.4                       |
|                                  | Ice   | Party/Charter                                    | \$0.04               | 0.02           | \$0.05             | 0.0                       |
|                                  |   | Private/Rental                                   | \$0.88               | 0.04           |                    |                           |
|                                  | Tookle Head on Trip                               | Shore<br>Party/Charter                           | \$0.28               | 0.02           | \$0.19             | 0.0                       |
|                                  | Tackle Used on Trip                               | Party/Charter<br>Private/Rental                  | \$5.44<br>\$3.87     | 3.17<br>0.29   | \$0.03<br>\$13.78  | 0.03<br>2.74              |
|                                  |   | Shore  | \$2.70               | 0.29           |                    |                           |
|                                  | Tournament Fees                                   | Party/Charter                                    | \$0.00               |                |                    |                           |
|                                  | Tournament Tees                                   | Private/Rental                                   | \$0.18               |                | 70.00              |                           |
|                                  |   | Shore  | \$0.00               | 0              |                    | 0.0                       |
|                                  | Gifts and Souvenirs                               | Party/Charter                                    | \$0.00               | 0              | \$3.73             | 2.19                      |
|                                  |   | Private/Rental                                   | \$0.00               | 0              |                    |                           |
|                                  |   | Shore  | \$0.08               |                |                    |                           |
|                                  | Trip Total  | Party/Charter                                    | \$160.56             | 25.77          | \$276.45           | 65.0                      |
|                                  |   | Private/Rental                                   | \$29.86              | 1.36           |                    |                           |
| Familian and Familian difference | T14-  | Shore  | \$15.43              | 1.14           |                    | 21.13                     |
| Equipment Expenditures           | Tackle<br>Rods & Reels                            |  | \$140.56<br>\$217.82 | 16.06<br>24.18 |                    | 9.43<br>22.2 <sup>3</sup> |
|                                  | Other Gear  |  | \$111.84             | 22.16          |                    |                           |
|                                  | Camping Equipment                                 |  | \$7.09               | 1.63           | \$17.82            | 15.6                      |
|                                  | Binnoculars                                       | İ  | \$5.52               | 1.54           |                    |                           |
|                                  | Clothing  |  | \$48.41              | 7.25           | \$3.30             | 1.8                       |
|                                  | Taxidermy   |  | \$0.62               | 0.29           |                    | (                         |
|                                  | Magazine Subscriptions                            |  | \$22.34              | 2.4            |                    |                           |
|                                  | Club Dues   | ļ  | \$5.47               | 1.13           |                    |                           |
|                                  | License Fees                                      |  | \$21.77              | 2.04           |                    |                           |
|                                  | New Boat Purchase                                 |  | \$1,760.96           | 544.68         |                    |                           |
|                                  | Used Boat Purchase                                | -  | \$17.75<br>\$0.16    | 8.09<br>0.09   |                    |                           |
|                                  | New Canoe Purchase Used Canoe Purchase            |  | \$0.00               |                |                    |                           |
|                                  | New Accessory Purchase                            | <u> </u>   | \$153.02             | 22             | \$1.34             | 1.0                       |
|                                  | Used Accessory Purchase                           | 1  | \$0.20               |                |                    |                           |
|                                  | Boat Insurance                                    |  | \$171.38             | 27.51          | \$1.49             |                           |
|                                  | Boat Maintenance                                  |  | \$132.90             |                |                    |                           |
|                                  | Boat Registration                                 |  | \$34.14              | 4.24           | \$1.03             |                           |
|                                  | Boat Storage                                      |  | \$16.29              | 5.95           |                    |                           |
|                                  | Boat Purchase Fees                                |  | \$24.54              | 5.78           |                    |                           |
|                                  | New Vehicle Purchase                              |  | \$895.32             |                |                    |                           |
|                                  | Used Vehicle Purchase                             | ļ  | \$54.34              | 33.96          |                    |                           |
|                                  | Vehicle Insurance                                 |  | \$250.58<br>\$106.04 |                |                    |                           |
|                                  | Vehicle Maintenance                               |  | \$106.04             |                |                    |                           |
|                                  | Vehicle Purchase Fees                             |  | \$23.13              | 12.49          |                    |                           |
|                                  | New Home Purchase                                 | -  | \$0.00               |                |                    |                           |
|                                  | Second Home Insurance                             | <del>                                     </del> | \$0.28<br>\$0.03     | 0.28           |                    |                           |
|                                  | Second Home Maintenance Second Home Property Tax  |  | \$0.03<br>\$0.01     | 0.03           |                    |                           |
|                                  | Second Home Property Tax Second Home Purchase Fee |  | \$0.01<br>\$0.03     | 0.01<br>0.03   |                    |                           |
|                                  | Real Estate Commissions                           |  | \$0.00               | 0.03           | \$0.00             |                           |
|                                  | Total Annual                                      |  | \$4,222.53           | 721.6          |                    |                           |

Table 107. Total Marine Recreational Fishing Expenditures in East Florida by Resident Status in 2006 (in thousands of dollars)

| ousands of doll      | EFL EFL   |  |                            |                        | Resider                | nt Status                    |                      |                           |  |
|----------------------|---|--|----------------------------|------------------------|------------------------|------------------------------|----------------------|---------------------------|--|
|                      |   |  |                            | Resident               |                        | N                            | on-Resident          |                           |  |
| Expenditure Type     | Expenditure Category  | Fishing Mode                                     | Total Expenditure<br>\$790 | Lower Bound<br>\$464   | Upper Bound<br>\$1,116 | Total Expenditure<br>\$1,139 | Lower Bound<br>\$475 | Upper Bound<br>\$1,80     |  |
| Trip Expenditures    | Private Transportation  | Party/Charter                                    | φίου                       | ψ <del>1</del> 04      | ψί,τιο                 | ψ1,100                       | Ψ+13                 | Ψ1,00                     |  |
|                      | •   | Private/Rental                                   | \$36,213                   | \$32,948               | \$39,477               | \$9,855                      | \$5,655              | \$14,05                   |  |
|                      |   | Shore  | \$30,283                   | \$27,065               | \$33,501               | \$17,695                     | \$9,269              | \$26,12                   |  |
|                      | Public Transportation   | Party/Charter<br>Private/Rental                  | \$0<br>\$0                 | \$0<br>\$0             | \$0<br>\$0             | \$1,519<br>\$2,588           | \$195<br>\$893       | \$2,84<br>\$4,28          |  |
|                      |   | Shore  | \$182                      | \$99                   | \$265                  | \$7,104                      | \$2,637              | \$11,57                   |  |
|                      | Auto Rental   | Party/Charter                                    | \$0                        | \$0                    | \$1                    | \$2,208                      | \$163                | \$4,25                    |  |
|                      |   | Private/Rental                                   | \$368                      | \$0                    | \$843                  | \$1,811                      | \$532                | \$3,09                    |  |
|                      |   | Shore  | \$102                      | \$0                    | \$218                  | \$6,104                      | \$2,272              | \$9,93                    |  |
|                      | Food from Grocery Stores  | Party/Charter                                    | \$869<br>\$23,060          | \$443<br>\$20,471      | \$1,295<br>\$25,649    | \$608<br>\$4,261             | \$181<br>\$1,746     | \$1,03<br>\$6.77          |  |
|                      |   | Private/Rental<br>Shore                          | \$23,060                   | \$9,605                | \$13,488               | \$8,147                      | \$3,329              | \$6,77<br>\$12,96         |  |
|                      | Food from Restaurants   | Party/Charter                                    | \$488                      | \$171                  | \$805                  | \$2,889                      | \$837                | \$4,94                    |  |
|                      |   | Private/Rental                                   | \$7,893                    | \$6,380                | \$9,407                | \$6,015                      | \$2,925              | \$9,10                    |  |
|                      |   | Shore  | \$4,537                    | \$3,287                | \$5,787                | \$8,980                      | \$4,490              | \$13,47                   |  |
|                      | Lodging   | Party/Charter                                    | \$297                      | \$0                    | \$602                  | \$2,045                      | \$536                | \$3,55                    |  |
|                      |   | Private/Rental                                   | \$6                        | \$0                    | \$16                   | \$5,222<br>\$34,206          | \$1,847              | \$8,59                    |  |
|                      | Boat Fuel   | Shore<br>Private/Rental                          | \$186<br>\$56,542          | \$0<br>\$50,561        | \$380<br>\$62,524      | \$21,206<br>\$2,395          | \$3,961<br>\$1,460   | \$38,45<br>\$3,32         |  |
|                      | Boat & Equipment Rental   | Party/Charter                                    | \$30,342                   | \$30,381               | \$02,324               | \$2,393                      | \$1,400              | \$3,32                    |  |
|                      | Dout a Equipment itema  | Private/Rental                                   | \$220                      | \$84                   | \$355                  | \$640                        | \$213                | \$1,06                    |  |
|                      |   | Shore  | \$0                        | \$0                    | \$0                    | \$10                         | \$0                  | \$3                       |  |
|                      | Charter Fees  | Party/Charter                                    | \$11,533                   | \$6,077                | \$16,988               | \$11,049                     | \$5,151              | \$16,94                   |  |
|                      | Charter Crew Tips   | Party/Charter                                    | \$384                      | \$182                  | \$585                  | \$339                        | \$136                | \$54                      |  |
|                      | Catch Processing  | Party/Charter                                    | \$0<br>\$35                | \$0<br>\$0             | \$0<br>\$75            | \$60<br>\$0                  | \$0                  | \$17                      |  |
|                      |   | Private/Rental<br>Shore                          | \$35<br>\$5                | \$0                    | \$15<br>\$14           | \$0                          | \$0<br>\$0           | \$                        |  |
|                      | Access & Parking  | Party/Charter                                    | \$0                        | \$0                    | \$14                   | \$8                          | \$0                  | \$2                       |  |
|                      | 7.00000 a.r. a.r.a.r.g  | Private/Rental                                   | \$2,975                    | \$1,797                | \$4,152                | \$87                         | \$47                 | \$12                      |  |
|                      |   | Shore  | \$4,541                    | \$3,577                | \$5,505                | \$1,493                      | \$600                | \$2,38                    |  |
|                      | Bait  | Party/Charter                                    | \$92                       | \$0                    | \$200                  | \$22                         | \$0                  | \$4                       |  |
|                      |   | Private/Rental                                   | \$20,198                   | \$17,989               | \$22,408               | \$902                        | \$570                | \$1,23                    |  |
|                      | lee   | Shore<br>Porty/Charter                           | \$14,322                   | \$12,268               | \$16,375               | \$2,776                      | \$1,792              | \$3,75                    |  |
|                      | Ice   | Party/Charter<br>Private/Rental                  | \$4<br>\$5,178             | \$0<br>\$4,575         | \$8<br>\$5,781         | \$4<br>\$307                 | \$176                | \$1<br>\$43               |  |
|                      |   | Shore  | \$3,176<br>\$1,507         | \$1,212                | \$1,802                | \$212                        | \$89                 | \$33                      |  |
|                      | Tackle Used on Trip   | Party/Charter                                    | \$507                      | \$0                    | \$1,108                | \$2                          | \$0                  | \$                        |  |
|                      | •   | Private/Rental                                   | \$22,901                   | \$18,978               | \$26,824               | \$8,070                      | \$4,811              | \$11,32                   |  |
|                      |   | Shore  | \$14,321                   | \$9,959                | \$18,683               | \$4,528                      | \$2,539              | \$6,51                    |  |
|                      | Tournament Fees   | Party/Charter                                    | \$0                        | \$0                    | \$0                    | \$0                          | \$0                  | \$                        |  |
|                      | Gifts and Souvenirs   | Private/Rental                                   | \$1,072                    | \$320                  | \$1,824                | \$0                          | \$0                  | \$                        |  |
|                      |   | Shore<br>Party/Charter                           | \$24<br>\$0                | \$0<br>\$0             | \$71<br>\$0            | \$60<br>\$300                | \$0<br>\$0           | \$14<br>\$66              |  |
|                      |   | Private/Rental                                   | \$18                       | \$0                    | \$45                   | \$12,312                     | \$6,301              | \$18,32                   |  |
|                      |   | Shore  | \$414                      | \$45                   | \$782                  | \$116                        | \$0                  | \$30                      |  |
| uipment Expenditures | Trip Total  | Party/Charter                                    | \$14,963                   | \$7,339                | \$22,708               | \$22,192                     | \$7,674              | \$36,84                   |  |
|                      |   | Private/Rental                                   | \$176,680                  | \$154,103              | \$199,381              | \$54,464                     | \$27,176             | \$81,75                   |  |
|                      | Mada Cub Tatal  | Shore  | \$81,970                   | \$67,118               | \$96,873               | \$78,429                     | \$30,978             | \$125,99                  |  |
|                      | Mode Sub-Total<br>Tackle  | All  | \$273,613<br>\$233,334     | \$228,559<br>\$178,730 | \$318,963<br>\$287,938 | \$155,086<br>\$33,427        | \$65,828<br>\$15,885 | \$244,58<br>\$50,96       |  |
|                      | Rods & Reels  |  | \$361,569                  | \$279,123              | \$444,015              | \$68,510                     | \$27,251             | \$109,76                  |  |
|                      | Other Gear  |  | \$185,652                  | \$112,493              | \$258,811              | \$33,737                     | \$7,143              | \$60,33                   |  |
|                      | Camping Equipment   |  | \$11,765                   | \$6,408                | \$17,121               | \$16,656                     | \$0                  | \$45,35                   |  |
|                      | Binnoculars   |  | \$9,158                    | \$4,111                | \$14,204               | \$8,015                      | \$0                  | \$22,63                   |  |
|                      | Clothing  | 1  | \$80,362                   | \$56,156               | \$104,568              | \$3,087                      | \$0                  | \$6,49                    |  |
|                      | Taxidermy Magazine Subscriptions  |  | \$1,030<br>\$37,089        | \$78<br>\$28 803       | \$1,983<br>\$45,285    | \$0<br>\$4,302               | \$0<br>\$0           | \$8,90                    |  |
|                      | Club Dues   | <del>                                     </del> | \$37,089                   | \$28,893<br>\$5,355    | \$45,285<br>\$12,798   | \$4,302<br>\$1,377           | \$0                  | \$3,53                    |  |
|                      | License Fees  | 1  | \$36,138                   | \$29,061               | \$43,215               | \$17,601                     | \$12,022             | \$23,18                   |  |
|                      | New Boat Purchase   |  | \$2,923,145                | \$1,140,768            | \$4,705,523            | \$14,724                     | \$0                  | \$44,49                   |  |
|                      | Used Boat Purchase  |  | \$29,469                   | \$3,082                | \$55,856               | \$338                        | \$0                  |                           |  |
|                      | New Canoe Purchase  |  | \$258                      | \$0                    | \$565                  | \$0                          | \$0                  |                           |  |
|                      | Used Canoe Purchase   | 1  | \$0                        | \$0                    | \$0<br>\$227.627       | \$0                          | \$0                  |                           |  |
|                      | New Accessory Purchase Used Accessory Purchase  | -  | \$254,008<br>\$330         | \$180,389<br>\$0       | \$327,627<br>\$877     | \$1,251<br>\$0               | \$0<br>\$0           |                           |  |
|                      | Boat Insurance  |  | \$284,482                  | \$192,924              | \$376,040              | \$1,396                      | \$0                  |                           |  |
|                      | Boat Maintenance  | İ  | \$220,618                  | \$160,824              | \$280,412              | \$2,316                      | \$0                  |                           |  |
|                      | Boat Registration   |  | \$56,673                   | \$42,338               | \$71,008               | \$960                        | \$0                  |                           |  |
|                      | Boat Storage  |  | \$27,033                   | \$7,582                | \$46,484               | \$0                          | \$0                  | \$                        |  |
|                      | Boat Purchase Fees  |  | \$40,732                   | \$21,743               | \$59,721               | \$0                          | \$0                  |                           |  |
|                      | New Vehicle Purchase  |  | \$1,486,200                | \$32,088               | \$2,940,311            | \$21,592                     | \$0                  |                           |  |
|                      | Used Vehicle Purchase   | <b>_</b>   | \$90,196<br>\$415,948      | \$0<br>\$0             | \$200,798<br>\$866,602 | \$0<br>\$771                 | \$0<br>\$0           |                           |  |
|                      | Vehicle Insurance<br>Vehicle Maintenance  | <del>                                     </del> | \$415,948<br>\$176,031     | \$50,980               | \$301,082              | \$771                        | \$0                  |                           |  |
|                      | Vehicle Purchase Fees   | <b>†</b>   | \$38,396                   | \$50,980               | \$79,109               | \$771                        | \$0                  |                           |  |
|                      |   |  | \$0                        | \$0                    | \$0                    | \$0                          | \$0                  |                           |  |
|                      | New Home Purchase   |  |                            |                        |                        |                              |                      |                           |  |
|                      |   |  | \$459                      | \$0                    | \$1,362                | \$0                          | \$0                  |                           |  |
|                      | New Home Purchase   |  | \$52                       | \$0                    | \$156                  | \$6,169                      | \$0                  | \$18,55                   |  |
|                      | New Home Purchase Second Home Insurance Second Home Maintenance Second Home Property Tax                                      |  | \$52<br>\$18               | \$0<br>\$0             | \$156<br>\$55          | \$6,169<br>\$0               | \$0<br>\$0           | \$18,55<br>\$             |  |
|                      | New Home Purchase<br>Second Home Insurance<br>Second Home Maintenance<br>Second Home Property Tax<br>Second Home Purchase Fee |  | \$52<br>\$18<br>\$56       | \$0<br>\$0<br>\$0      | \$156<br>\$55<br>\$167 | \$6,169<br>\$0<br>\$0        | \$0<br>\$0<br>\$0    | \$18,55<br>\$<br>\$       |  |
|                      | New Home Purchase Second Home Insurance Second Home Maintenance Second Home Property Tax                                      |  | \$52<br>\$18               | \$0<br>\$0             | \$156<br>\$55          | \$6,169<br>\$0               | \$0<br>\$0           | \$18,55<br>\$<br>\$<br>\$ |  |

Table 108. Total Economic Impacts Generated in East Florida from Marine Recreational Fishing Expenditures by Resident Status in 2006 (in thousands of dollars except employment is total jobs)

| EFL                   |                 | Expenditures | Direct Impact | Indirect Impact | Induced Impact | Total Impact |
|-----------------------|-----------------|--------------|---------------|-----------------|----------------|--------------|
| Impact Type           | Resident Status | \$7,282,894  | \$3,386,244   | \$1,262,921     | \$1,290,842    | \$5,940,007  |
| Output (\$1,000)      | Resident        |              |               |                 |                |              |
|                       | Non-Resident    | \$392,870    | \$234,995     | \$86,712        | \$121,711      | \$443,418    |
|                       | Total           | \$7,675,763  | \$3,621,240   | \$1,349,632     | \$1,412,553    | \$6,383,425  |
| Value Added (\$1,000) | Resident Status | \$7,282,894  | \$1,542,716   | \$735,853       | \$787,802      | \$3,066,370  |
| , , ,                 | Resident        |              |               |                 |                |              |
|                       | Non-Resident    | \$392,870    | \$129,585     | \$47,008        | \$81,483       | \$258,076    |
|                       | Total           | \$7,675,763  | \$1,672,300   | \$782,861       | \$869,285      | \$3,324,446  |
| Income (\$1,000)      | Resident Status | \$7,282,894  | \$1,095,992   | \$448,348       | \$422,934      | \$1,967,275  |
|                       | Resident        | ]            |               |                 |                |              |
|                       | Non-Resident    | \$392,870    | \$92,506      | \$29,688        | \$50,859       | \$173,052    |
|                       | Total           | \$7,675,763  | \$1,188,498   | \$478,036       | \$473,793      | \$2,140,327  |
| Employment (Jobs)     | Resident Status | \$7,282,894  | 30,926        | 9,156           | 11,431         | 51,512       |
| , ,                   | Resident        |              |               |                 |                |              |
|                       | Non-Resident    | \$392,870    | 2,343         | 650             | 1,138          | 4,131        |
|                       | Total           | \$7 675 763  | 33 269        | 9 806           | 12 568         | 55 643       |

Table 109. Total Sales/Output Generated in East Florida from Marine Recreational Fishing in 2006 (in thousands of dollars)

| lilousalius of doi | EFL                      | Expenditures | Direct Impact | Indirect Impact | Induced Impact | Total Impact |
|--------------------|--------------------------|--------------|---------------|-----------------|----------------|--------------|
| Impact Type        | Impact Category          | \$95,975     | \$59,492      | \$18,424        |                | \$100,531    |
| Trip Impacts       | Private Transportation   | 1            | ***,          | <b>,</b> -,     | , , , , ,      | ,,           |
|                    | Public Transportation    | \$11,392     | \$11,392      | \$3,642         | \$5,278        | \$20,312     |
|                    | Auto Rental              | \$10,593     | \$10,593      | \$4,939         | \$3,462        | \$18,994     |
|                    | Food from Grocery Stores | \$48,493     | \$20,063      | \$7,439         | \$7,890        | \$35,392     |
|                    | Food from Restaurants    | \$30,802     | \$30,802      | \$10,590        |                | \$53,204     |
|                    | Lodging                  | \$28,962     | \$28,962      | \$10,762        | \$11,142       | \$50,866     |
|                    | Boat Fuel                | \$58,937     | \$36,533      | \$11,315        | \$13,859       | \$61,707     |
|                    | Boat & Equipment Rental  | \$869        | \$869         | \$292           | \$340          | \$1,501      |
|                    | Charter Fees             | \$22,582     | \$22,582      | \$7,585         | \$8,809        | \$38,976     |
|                    | Charter Crew Tips        | \$723        | \$723         | \$243           | \$282          | \$1,248      |
|                    | Catch Processing         | \$99         | \$99          | \$33            | \$39           | \$172        |
|                    | Access & Parking         | \$9,104      | \$9,104       | \$3,418         | \$3,442        | \$15,963     |
|                    | Bait                     | \$38,312     | \$20,070      | \$8,028         | \$9,003        | \$37,102     |
|                    | Ice                      | \$7,212      | \$3,424       | \$1,304         | \$1,315        | \$6,043      |
|                    | Tackle Used on Trip      | \$50,329     | \$27,324      | \$9,593         | \$12,320       | \$49,237     |
|                    | Tournament Fees          | \$1,156      | \$1,156       | \$388           | \$449          | \$1,994      |
|                    | Gifts and Souvenirs      | \$13,159     | \$5,125       | \$1,185         | \$2,705        | \$9,015      |
|                    | Trip Total               | \$428,699    | \$288,315     | \$99,180        |                | \$502,258    |
| Durable Impacts    | Tackle                   | \$266,760    | \$144,829     | \$59,050        | \$51,992       | \$255,871    |
|                    | Rods & Reels             | \$430,079    | \$233,498     | \$95,202        | \$83,846       | \$412,546    |
|                    | Other Gear               | \$219,389    | \$119,110     | \$48,564        | \$42,769       | \$210,443    |
|                    | Camping Equipment        | \$28,421     | \$13,783      | \$5,153         | \$4,636        | \$23,572     |
|                    | Binnoculars              | \$17,172     | \$14,301      | \$4,624         | \$5,455        | \$24,380     |
|                    | Clothing                 | \$83,450     | \$43,261      | \$16,774        | \$15,307       | \$75,342     |
|                    | Taxidermy                | \$1,030      | \$1,030       | \$570           | \$442          | \$2,042      |
|                    | Magazine Subscriptions   | \$41,391     | \$17,920      | \$7,172         | \$6,157        | \$31,249     |
|                    | Club Dues                | \$10,454     | \$10,454      | \$3,512         | \$4,067        | \$18,032     |
|                    | License Fees             | \$53,739     | \$36,138      | \$0             | \$58,567       | \$94,705     |
|                    | New Boat Purchase        | \$2,937,869  | \$912,947     | \$312,815       | \$389,433      | \$1,615,196  |
|                    | Used Boat Purchase       | \$29,807     | \$29,807      | \$9,269         | \$14,466       | \$53,542     |
|                    | New Canoe Purchase       | \$258        | \$80          | \$27            | \$34           | \$142        |
|                    | Used Canoe Purchase      | \$0          | \$0           | \$0             | \$0            | \$0          |
|                    | New Accessory Purchase   | \$255,259    | \$177,725     | \$89,319        | \$76,154       | \$343,198    |
|                    | Used Accessory Purchase  | \$330        | \$330         | \$103           | \$160          | \$592        |
|                    | Boat Insurance           | \$285,878    | \$285,878     | \$145,868       | \$108,384      | \$540,131    |
|                    | Boat Maintenance         | \$222,934    | \$69,277      | \$23,291        | \$18,048       | \$110,616    |
|                    | Boat Registration        | \$57,633     | \$56,673      | \$0             | \$44,787       | \$101,460    |
|                    | Boat Storage             | \$27,033     | \$27,033      | \$14,687        | \$8,932        | \$50,652     |
|                    | Boat Purchase Fees       | \$40,732     | \$40,732      | \$14,249        | \$18,900       | \$73,882     |
|                    | New Vehicle Purchase     | \$1,507,791  | \$368,466     | \$94,333        | \$56,672       | \$519,471    |
|                    | Used Vehicle Purchase    | \$90,196     | \$90,196      | \$28,048        | \$43,772       | \$162,016    |
|                    | Vehicle Insurance        | \$416,719    | \$416,719     | \$212,629       | \$157,986      | \$787,335    |
|                    | Vehicle Maintenance      | \$176,802    | \$176,802     | \$48,936        | \$66,065       | \$291,804    |
|                    | Vehicle Purchase Fees    | \$39,179     | \$39,179      | \$13,706        | \$18,182       | \$71,067     |
|                    | New Home Purchase        | \$0          | \$0           | \$0             | \$0            | \$0          |
|                    | Second Home Insurance    | \$459        | \$459         | \$234           | \$174          | \$868        |
|                    | Second Home Maintenance  | \$6,222      | \$6,222       | \$2,310         | \$2,398        | \$10,929     |
|                    | Second Home Property Tax | \$18         | \$18          | \$2             | \$1            | \$21         |
|                    | Second Home Purchase Fee | \$56         | \$56          | \$6             | \$2            | \$64         |
|                    | Real Estate Commissions  | \$0          | \$0           | \$0             | \$0            | \$0          |
|                    | Total Annual             | \$7,247,064  | \$3,332,925   | \$1,250,453     | \$1,297,790    | \$5,881,167  |
| Total              |                          | \$7,675,763  | \$3,621,240   | \$1,349,632     | \$1,412,553    | \$6,383,425  |

Table 110. Total Value-Added Generated in East Florida from Marine Recreational Fishing in 2006 (in thousands of dollars)

|                 | EFL                      |             |           |           | Induced Impact |            |
|-----------------|--------------------------|-------------|-----------|-----------|----------------|------------|
| Impact Type     | Impact Category          | \$95,975    | \$38,838  | \$10,397  | \$13,800       | \$63,03    |
| Trip Impacts    | Private Transportation   |             |           |           |                |            |
|                 | Public Transportation    | \$11,392    | \$6,502   | \$2,081   | \$3,220        | \$11,803   |
|                 | Auto Rental              | \$10,593    | \$4,407   | \$2,768   | \$2,112        | \$9,28     |
|                 | Food from Grocery Stores | \$48,493    | \$11,070  | \$4,091   | \$4,815        | \$19,97    |
|                 | Food from Restaurants    | \$30,802    | \$15,558  | \$5,488   | \$7,207        | \$28,25    |
|                 | Lodging                  | \$28,962    | \$17,192  | \$5,996   | \$6,797        | \$29,98    |
|                 | Boat Fuel                | \$58,937    | \$23,850  | \$6,385   | \$8,458        | \$38,69    |
|                 | Boat & Equipment Rental  | \$869       | \$538     | \$163     | \$207          | \$90       |
|                 | Charter Fees             | \$22,582    | \$13,985  | \$4,237   | \$5,375        | \$23,59    |
|                 | Charter Crew Tips        | \$723       | \$448     | \$136     | \$172          | \$75       |
|                 | Catch Processing         | \$99        | \$62      | \$19      | \$24           | \$10       |
|                 | Access & Parking         | \$9,104     | \$5,042   | \$1,958   | \$2,100        | \$9,10     |
|                 | Bait                     | \$38,312    | \$10,021  | \$4,479   | \$5,494        | \$19,99    |
|                 | Ice                      | \$7,212     | \$1,847   | \$723     | \$803          | \$3,37     |
|                 | Tackle Used on Trip      | \$50,329    | \$16,891  | \$5,565   | \$7,518        | \$29,97    |
|                 | Tournament Fees          | \$1,156     | \$716     | \$217     | \$274          | \$1,20     |
|                 | Gifts and Souvenirs      | \$13,159    | \$3,848   | \$692     | \$1,650        | \$6,18     |
|                 | Trip Total               | \$428,699   | \$170,815 | \$55,395  | \$70,026       | \$296,23   |
| Durable Impacts | Tackle                   | \$266,760   | \$48,800  | \$30,923  | \$31,729       | \$111,45   |
| •               | Rods & Reels             | \$430,079   | \$78,677  | \$49,855  | \$51,167       | \$179,69   |
|                 | Other Gear               | \$219,389   | \$40,134  | \$25,432  | \$26,100       | \$91,66    |
|                 | Camping Equipment        | \$28,421    | \$4,359   | \$2,693   | \$2,829        | \$9,88     |
|                 | Binnoculars              | \$17,172    | \$8,338   | \$2,423   | \$3,328        | \$14,09    |
|                 | Clothing                 | \$83,450    | \$15,191  | \$9,223   | \$9,342        | \$33,75    |
|                 | Taxidermy                | \$1,030     | \$378     | \$348     | \$270          | \$99       |
|                 | Magazine Subscriptions   | \$41,391    | \$7,299   | \$3,911   | \$3,758        | \$14,96    |
|                 | Club Dues                | \$10,454    | \$6,474   | \$1,962   | \$2,482        | \$10,91    |
|                 | License Fees             | \$53,739    | \$53,739  | \$0       | \$42,599       | \$96,33    |
|                 | New Boat Purchase        | \$2,937,869 | \$529,531 | \$177,450 | \$237,671      | \$944,65   |
|                 | Used Boat Purchase       | \$29,807    | \$19,815  | \$5,410   | \$8,829        | \$34,05    |
|                 | New Canoe Purchase       | \$258       | \$46      | \$16      | \$21           | \$8        |
|                 | Used Canoe Purchase      | \$0         | \$0       | \$0       | \$0            | \$         |
|                 | New Accessory Purchase   | \$255,259   | \$85,456  | \$42,579  | \$46,477       | \$174,51   |
|                 | Used Accessory Purchase  | \$330       | \$219     | \$60      | \$98           | \$37       |
|                 | Boat Insurance           | \$285,878   | \$111,273 | \$100,830 | \$66,147       | \$278,25   |
|                 | Boat Maintenance         | \$222,934   | \$19,688  | \$10,939  | \$11,015       | \$41,64    |
|                 | Boat Registration        | \$57,633    | \$57,633  | \$0       | \$27,707       | \$85,34    |
|                 | Boat Storage             | \$27,033    | \$7,439   | \$8,962   | \$5,451        | \$21,85    |
|                 | Boat Purchase Fees       | \$40,732    | \$25,960  | \$8,274   | \$11,535       | \$45,76    |
|                 | New Vehicle Purchase     | \$1,507,791 | \$50,657  | \$46,171  | \$34,587       | \$131,41   |
|                 | Used Vehicle Purchase    | \$90,196    | \$59,960  | \$16,372  | \$26,714       | \$103,04   |
|                 | Vehicle Insurance        | \$416,719   | \$162,201 | \$146,977 | \$96,419       | \$405,59   |
|                 | Vehicle Maintenance      | \$176,802   | \$80,876  | \$27,341  | \$40,320       | \$148,53   |
|                 | Vehicle Purchase Fees    | \$39,179    | \$24,970  | \$7,958   | \$11,097       | \$44,02    |
|                 | New Home Purchase        | \$0         | \$0       | \$0       | \$0            | \$         |
|                 | Second Home Insurance    | \$459       | \$179     | \$162     | \$106          | \$44       |
|                 | Second Home Maintenance  | \$6,222     | \$2,125   | \$1,193   | \$1,463        | \$4,78     |
|                 | Second Home Property Tax | \$18        |           | \$1       | \$0            | \$1        |
|                 | Second Home Purchase Fee | \$56        | \$50      | \$3       | \$1            | \$5        |
|                 | Real Estate Commissions  | \$0         | \$0       | \$0       | \$0            | \$         |
|                 | Total Annual             | \$7,247,064 |           | \$727,466 | \$799,259      | \$3,028,21 |
| Total           |                          | \$7,675,763 |           | \$782,861 | \$869,285      | \$3,324,44 |

Table 111. Total Income Generated in East Florida from Marine Recreational Fishing in 2006 (in thousands of dollars)

|                 | EFL                      | Expenditures | Direct Impact | Indirect Impact | Induced Impact        | <b>Total Impact</b>  |
|-----------------|--------------------------|--------------|---------------|-----------------|-----------------------|----------------------|
| Impact Type     | Impact Category          | \$95,975     |               | \$6,689         | \$7,412               | \$34,429             |
| Trip Impacts    | Private Transportation   | İ            |               |                 |                       |                      |
|                 | Public Transportation    | \$11,392     | \$4,862       | \$1,396         | \$1,731               | \$7,989              |
|                 | Auto Rental              | \$10,593     | \$2,343       | \$1,783         | \$1,136               | \$5,261              |
|                 | Food from Grocery Stores | \$48,493     |               | \$2,579         | \$2,586               | \$12,028             |
|                 | Food from Restaurants    | \$30,802     | \$10,961      | \$3,148         | \$3,873               | \$17,982             |
|                 | Lodging                  | \$28,962     | \$9,689       | \$3,589         | \$3,655               | \$16,933             |
|                 | Boat Fuel                | \$58,937     | \$12,483      | \$4,108         | \$4,541               | \$21,132             |
|                 | Boat & Equipment Rental  | \$869        |               | \$103           | \$111                 | \$517                |
|                 | Charter Fees             | \$22,582     | \$7,863       | \$2,670         | \$2,888               | \$13,421             |
|                 | Charter Crew Tips        | \$723        | \$252         | \$85            | \$92                  | \$430                |
|                 | Catch Processing         | \$99         | \$35          | \$12            | \$13                  | \$59                 |
|                 | Access & Parking         | \$9,104      | \$2,814       | \$1,305         | \$1,128               | \$5,248              |
|                 | Bait                     | \$38,312     | \$7,741       | \$2,950         | \$2,950               | \$13,642             |
|                 | Ice                      | \$7,212      | \$1,131       | \$446           | \$431                 | \$2,008              |
| ľ               | Tackle Used on Trip      | \$50,329     |               | \$3,492         | \$4,038               | \$18,815             |
|                 | Tournament Fees          | \$1,156      |               | \$137           | \$147                 | \$686                |
|                 | Gifts and Souvenirs      | \$13,159     |               | \$428           | \$887                 | \$4,087              |
|                 | Trip Total               | \$428,699    |               | \$34,919        | \$37,621              | \$174,667            |
| Durable Impacts | Tackle                   | \$266,760    |               | \$19,909        | \$17,037              | \$78,267             |
|                 | Rods & Reels             | \$430,079    | . ,           | \$32,098        | \$27,477              | \$126,192            |
|                 | Other Gear               | \$219,389    |               | \$16,374        | \$14,016              | \$64,372             |
|                 | Camping Equipment        | \$28,421     | \$3,828       | \$1,711         | \$1,520               | \$7,058              |
|                 | Binnoculars              | \$17,172     | \$4,803       | \$1,614         | \$1,788               | \$8,205              |
|                 | Clothing                 | \$83,450     |               | \$5,613         | \$5,015               | \$23,267             |
|                 | Taxidermy                | \$1,030      |               | \$196           | \$145                 | \$667                |
|                 | Magazine Subscriptions   | \$41,391     | \$4,908       | \$2,441         | \$2,018               | \$9,367              |
|                 | Club Dues                | \$10,454     |               | \$1,236         | \$1,333               | \$6,209              |
| •               | License Fees             | \$53,739     | \$49,281      | \$0             | \$29,569              | \$78,850             |
|                 | New Boat Purchase        | \$2,937,869  | ' '           | \$110,570       | \$127,596             | \$595,082            |
|                 | Used Boat Purchase       | \$29,807     | \$13,972      | \$3,348         | \$4,740               | \$22,060             |
| •               | New Canoe Purchase       | \$258        |               | \$10            | \$11                  | \$52                 |
| •               | Used Canoe Purchase      | \$0          |               | \$0             | \$0                   | \$0                  |
| •               | New Accessory Purchase   | \$255,259    |               | \$27,956        | \$24,951              | \$116,391            |
| •               | Used Accessory Purchase  | \$330        |               | \$37            | \$52                  | \$244                |
|                 | Boat Insurance           | \$285,878    | \$74,281      | \$55,664        | \$35,512              | \$165,456            |
|                 | Boat Maintenance         | \$222,934    |               | \$6,936         | \$5,913               | \$27,601             |
|                 | Boat Registration        | \$57,633     |               | \$0             | \$15,240              | \$68,092             |
|                 | Boat Storage             | \$27,033     | \$3,868       | \$6.765         | \$2,926               | \$13,560             |
|                 | Boat Purchase Fees       | \$40,732     | \$17,004      | \$5,734         | \$6,193               | \$28,931             |
| ŀ               | New Vehicle Purchase     | \$1,507,791  | \$36,734      | \$30,409        | \$18,568              | \$85,711             |
|                 | Used Vehicle Purchase    | \$90,196     |               | \$10,132        | \$14,342              | \$66,753             |
|                 | Vehicle Insurance        | \$416,719    |               | \$81,140        | \$51,763              | \$241,181            |
|                 | Vehicle Maintenance      | \$176,802    | \$61,897      | \$16,830        | \$21,646              | \$100,373            |
|                 | Vehicle Purchase Fees    | \$39,179     |               | \$5,515         | \$5,957               | \$27,828             |
|                 | New Home Purchase        | \$0          | . ,           | \$0             | \$0                   | \$0                  |
| ľ               | Second Home Insurance    | \$459        | \$119         | \$89            | \$57                  | \$266                |
| ľ               | Second Home Maintenance  | \$6,222      | \$2,048       | \$788           | \$787                 | \$3,622              |
| ŀ               | Second Home Property Tax | \$18         |               | \$1             | \$0                   | \$1                  |
| ŀ               | Second Home Purchase Fee | \$56         |               | \$2             | \$1                   | \$3                  |
| ŀ               | Real Estate Commissions  | \$0          | \$0           | \$0             | \$0                   | \$0                  |
| ł               | Total Annual             | \$7,247,064  | T -           | \$443,117       | \$436,172             | \$1,965,660          |
| Total           | i otai Ailiiuai          | \$7,675,763  | . , ,         | \$478,036       | \$473,793             | \$2,140,327          |
| iotai           |                          | ψι,σιο,τοο   | ψ1,100,490    | \$410,U30       | φ <del>4</del> 13,193 | ψ <u>2, 140,32</u> 1 |

Table 112. Total Employment Generated in East Florida from Marine Recreational Fishing in 2006 (employment is total jobs, expenditures are in thousands of dollars)

|                 | EFL                      | Expenditures | Direct Impact | Indirect Impact | Induced Impact | Total Impact |
|-----------------|--------------------------|--------------|---------------|-----------------|----------------|--------------|
| Impact Type     | Impact Category          | \$95,975     | 465           | 149             | 200            | 815          |
| Trip Impacts    | Private Transportation   | İ            |               |                 |                |              |
|                 | Public Transportation    | \$11,392     | 178           | 31              | 47             | 25           |
|                 | Auto Rental              | \$10,593     | 63            | 44              | 31             | 13           |
|                 | Food from Grocery Stores | \$48,493     | 228           | 60              | 70             | 35           |
|                 | Food from Restaurants    | \$30,802     | 564           | 80              | 105            | 74           |
|                 | Lodging                  | \$28,962     | 319           | 85              | 99             | 50:          |
|                 | Boat Fuel                | \$58,937     | 286           | 92              | 123            | 50           |
|                 | Boat & Equipment Rental  | \$869        | 9             | 3               | 3              | 1:           |
|                 | Charter Fees             | \$22,582     | 244           | 66              | 78             | 38           |
|                 | Charter Crew Tips        | \$723        | 8             | 2               | 3              | 1:           |
|                 | Catch Processing         | \$99         | 1             | 0               | 0              |              |
|                 | Access & Parking         | \$9,104      | 83            | 30              | 30             | 14:          |
|                 | Bait                     | \$38,312     | 419           | 63              | 80             | 56:          |
|                 | Ice                      | \$7,212      | 37            | 10              |                | 5            |
|                 | Tackle Used on Trip      | \$50,329     | 417           | 78              | 109            | 60           |
|                 | Tournament Fees          | \$1,156      | 12            | 3               | 4              | 20           |
|                 | Gifts and Souvenirs      | \$13,159     | 129           | 10              | 24             | 16           |
|                 | Trip Total               | \$428,699    |               | 805             | 1,018          | 5,284        |
| Durable Impacts | Tackle                   | \$266,760    |               | 399             | 461            | 1,51         |
| Durable Impacts | Rods & Reels             | \$430,079    | 1,057         | 643             | 743            | 2,44         |
|                 | Other Gear               | \$219,389    | 539           | 328             | 379            | 1,246        |
|                 | Camping Equipment        | \$28,421     | 94            | 34              | 41             | 169          |
|                 | Binnoculars              | \$17,172     | 48            | 31              | 48             | 128          |
|                 | Clothing                 | \$83,450     | 344           | 112             | 136            | 59:          |
|                 | Taxidermy                | \$1,030      | 14            | 7               | 4              | 25           |
|                 | Magazine Subscriptions   | \$41,391     | 83            | 50              | 55             | 188          |
|                 | Club Dues                | \$10,454     | 113           | 31              | 36             | 180          |
|                 | License Fees             | \$53,739     | 641           | 0               | 573            | 1,21         |
|                 | New Boat Purchase        | \$2,937,869  | 16,112        | 2.441           | 3.449          | 22.00        |
|                 | Used Boat Purchase       | \$29,807     | 261           | 75              | 128            | 464          |
|                 | New Canoe Purchase       | \$258        | 1             | 0               | 0              | 40           |
|                 | Used Canoe Purchase      | \$0          | 0             | 0               | 0              |              |
|                 | New Accessory Purchase   | \$255,259    | 1,935         | 537             | 674            | 3,14         |
|                 | Used Accessory Purchase  | \$330        | 3             | 1               | 1              | 3,14         |
|                 | Boat Insurance           | \$285,878    | 1,178         | 1,014           | 960            | 3.15         |
|                 | Boat Maintenance         | \$222,934    |               | 135             | 160            | 609          |
|                 | Boat Registration        | \$57,633     |               | 0               | 400            |              |
|                 | Boat Storage             | \$27,033     | 51            | 125             | 79             | 25           |
|                 | Boat Purchase Fees       | \$40,732     | 243           | 136             | 167            | 54           |
|                 | New Vehicle Purchase     | \$1,507,791  | 355           | 633             | 502            | 1,49         |
|                 | Used Vehicle Purchase    | \$90,196     | 790           | 227             | 388            | 1,49         |
|                 | Vehicle Insurance        | \$416,719    | 1,718         | 1,479           | 1,399          | 4,59         |
|                 | Vehicle Maintenance      | \$176,802    | 2,292         | 409             | 585            | 3,28         |
|                 | Vehicle Purchase Fees    | \$39,179     | 234           | 131             | 161            | 520          |
|                 | New Home Purchase        | \$0          | 0             | 0               | 0              | 32           |
|                 | Second Home Insurance    | \$459        | 2             | 2               | 2              |              |
|                 | Second Home Maintenance  | \$6,222      | 44            | 18              | 21             | 8            |
|                 | Second Home Property Tax | \$18         |               | 0               |                | 0            |
|                 |                          | \$56         | 0             | 0               | 0              |              |
|                 | Second Home Purchase Fee |              | 0             | 0               | 0              |              |
|                 | Real Estate Commissions  | \$0          |               |                 | ·              |              |
| T-4-1           | Total Annual             | \$7,247,064  |               | 9,001           | 11,551         | 50,35        |
| Total           |                          | \$7,675,763  | 33,269        | 9,806           | 12,568         | 55,643       |

Table 113. Total Economic Impacts Generated in East Florida from Marine Recreational Fishing Trip Expenditures by Resident Status and Mode in 2006 (in thousands of dollars except employment is total jobs)

| El             | -L              | Expenditures (\$1,000) | Output (\$1,000) | Value Added (\$1,000) | Income (\$1,000) | Employment (Jobs) |
|----------------|-----------------|------------------------|------------------|-----------------------|------------------|-------------------|
| Fishing Mode   | Resident Status | \$14,963               | \$23,962         | \$14,425              | \$8,255          | 242               |
| Party/Charter  | Resident        |                        |                  |                       |                  |                   |
|                | Non-Resident    | \$22,192               | \$36,914         | \$21,415              | \$12,523         | 384               |
|                | Total           | \$37,155               | \$60,877         | \$35,840              | \$20,779         | 626               |
| Private/Rental | Resident Status | \$176,680              | \$182,027        | \$108,908             | \$63,459         | 1,836             |
|                | Resident        |                        |                  |                       |                  |                   |
|                | Non-Resident    | \$54,464               | \$62,122         | \$36,984              | \$22,424         | 731               |
|                | Total           | \$231,144              | \$244,149        | \$145,892             | \$85,883         | 2,567             |
| Shore          | Resident Status | \$81,970               | \$86,216         | \$50,727              | \$30,284         | 932               |
|                | Resident        |                        |                  |                       |                  |                   |
|                | Non-Resident    | \$78,429               | \$111,016        | \$63,777              | \$37,722         | 1,159             |
|                | Total           | \$160,400              | \$197,232        | \$114,504             | \$68,006         | 2,091             |
| Total          | Resident Status | \$273,613              | \$292,205        | \$174,060             | \$101,998        | 3,010             |
|                | Resident        |                        |                  |                       |                  |                   |
|                | Non-Resident    | \$155,086              | \$210,053        | \$122,176             | \$72,669         | 2,274             |
|                | Total           | \$428.699              | \$502.258        | \$296.236             | \$174.667        | 5.284             |

Table 114. Federal and State Tax Impacts Generated in East Florida from Marine Recreational Fishing in 2006 (in thousands of dollars)

| Category                                     | Entity                               |           |         |                         | Enterprises (Corporations) |                     | Total       |
|--|--------------------------------------|-----------|---------|-------------------------|----------------------------|---------------------|-------------|
|  | Enterprises (Corporations)           | \$1,929   |         | Household Experialtures | Enterprises (Corporations) | munect business rax | \$1.929     |
| Enterprise Sub-Total                         | Enterprises (Corporations)           | \$1,929   |         |                         |                            |                     | \$1,929     |
| Corporate Profits Tax                        | Federal Government Non-Defense       | ψ1,020    |         | •                       | \$70,306                   | •                   | \$70,306    |
| Indirect Business Tax: Custom Duty           | Federal Government Non-Defense       |           |         | •                       | ψ. σ,σσσ                   | \$7.600             |             |
| Indirect Business Tax: Excise Tax            | Federal Government Non-Defense       |           |         |                         | i.                         | \$20,487            |             |
|  | Federal Government Non-Defense       |           |         |                         | Ĺ                          | \$9,287             |             |
| Personal Tax: Estate and Gift Tax            | Federal Government Non-Defense       |           |         |                         | Ĺ                          |                     |             |
| Personal Tax:Income Tax                      | Federal Government Non-Defense       |           |         | \$210,611               | i.                         |                     | \$210,611   |
| Personal Tax: Non Taxes (Fines-Fees)         | Federal Government Non-Defense       |           |         |                         |                            |                     | 1.          |
| Social Insurance Tax-Employee Contribution   | Federal Government Non-Defense       | \$109,563 | \$9,400 |                         |                            |                     | \$118,963   |
| Social Insurance Tax-Employer Contribution   | Federal Government Non-Defense       | \$111,185 |         |                         |                            |                     | \$3,277     |
| Federal Non Defense Sub-Total                | Federal Government Non-Defense       | \$220,749 | \$9,400 | \$210,611               | \$70,306                   | \$37,375            | \$548,440   |
| Corporate Profit Tax                         | State/Local Government Non-Education |           |         |                         |                            |                     | \$9,311     |
| Dividends                                    | State/Local Government Non-Education |           |         |                         |                            |                     | \$16,406    |
| Indirect Business Tax: Motor Vehicle License | State/Local Government Non-Education |           |         |                         |                            | \$2,677             | \$2,677     |
| Indirect Business Tax: Other Taxes           | State/Local Government Non-Education |           |         |                         | i.                         | \$37,188            | 3 \$37,188  |
| Indirect Business Tax: Property Tax          | State/Local Government Non-Education |           |         |                         | İ.                         |                     | 5 \$117,195 |
| Indirect Business Tax: S/L Non Taxes         | State/Local Government Non-Education |           |         |                         |                            | \$14,919            | \$14,919    |
| Indirect Business Tax: Sales Tax             | State/Local Government Non-Education |           |         |                         |                            | \$163,149           | \$163,149   |
| Indirect Business Tax: Severance Tax         | State/Local Government Non-Education |           |         |                         |                            | \$385               | 5 \$385     |
| Personal Tax: Estate and Gift Tax            | State/Local Government Non-Education |           |         |                         |                            |                     |             |
| Personal Tax: Income Tax                     | State/Local Government Non-Education |           |         | \$0                     |                            |                     | \$0         |
| Personal Tax: Motor Vehicle License          | State/Local Government Non-Education |           |         | \$2,380                 |                            |                     | \$2,380     |
| Personal Tax: Non Taxes (Fines-Fees)         | State/Local Government Non-Education |           |         | \$8,868                 | B .                        |                     | \$8,868     |
| Personal Tax: Other Tax (Fish/Hunt)          | State/Local Government Non-Education |           |         | \$160                   | ).                         |                     | \$160       |
| Personal Tax: Property Tax                   | State/Local Government Non-Education |           |         | \$1,192                 | 2 .                        |                     | \$1,192     |
| Social Insurance Tax-Employee Contribution   | State/Local Government Non-Education | \$819     |         |                         |                            | •                   | \$819       |
| Social Insurance Tax-Employer Contribution   | State/Local Government Non-Education | \$3,277   |         |                         |                            |                     | \$3,277     |
| State/Local Sub-Total                        | State/Local Government Non-Education | \$4,096   |         | \$12,600                | \$25,716                   | \$335,513           | 3 \$377,925 |
| Total  | All                                  | \$226,773 | \$9,400 | \$223,212               | \$96,022                   | \$372,887           | 7 \$928,294 |

Table 115. Mean Expenditures by Mode and Resident Status in West Florida in 2006

| Expenditure Type Trip Expenditures | Expenditure Category Private Transportation  Public Transportation  Auto Rental  Food from Grocery Stores  Food from Restaurants | Fishing Mode Party/Charter Private/Rental Shore Party/Charter Private/Rental Shore Party/Charter Private/Rental Shore Party/Charter Private/Rental Shore Party/Charter Private/Rental | Reside Mean Expenditure \$11.18 \$5.98 \$5.44 \$0.12 \$0.00 \$0.12 \$0.02 \$0.01 \$0.01 \$4.53 \$4.53 | Standard Error 0.49 0.11 0.21 0.09 0 0 0.01 0.01 0.01 0.01 0.01 | \$2.95<br>\$4.38<br>\$0.20  | ident<br>Standard Error<br>0.96<br>3.54<br>3.11<br>0.46<br>0.51<br>0.49<br>0.79 |
|------------------------------------|--|---|---|---|---|---|
|                                    | Private Transportation  Public Transportation  Auto Rental  Food from Grocery Stores  Food from Restaurants                      | Party/Charter Private/Rental Shore Party/Charter Private/Rental Shore Party/Charter Private/Rental Shore Party/Charter Private/Rental Shore Party/Charter Private/Rental Shore        | \$11.18<br>\$5.98<br>\$5.44<br>\$0.12<br>\$0.00<br>\$0.12<br>\$0.29<br>\$0.01<br>\$0.01               | 0.49<br>0.11<br>0.21<br>0.09<br>0<br>0.01<br>0.21<br>0          | \$21.92<br>\$32.93<br>\$28.00<br>\$4.02<br>\$2.49<br>\$2.95<br>\$4.38<br>\$0.20 | 0.96<br>3.54<br>3.11<br>0.46<br>0.51  |
|                                    | Private Transportation  Public Transportation  Auto Rental  Food from Grocery Stores  Food from Restaurants                      | Party/Charter Private/Rental Shore Party/Charter Private/Rental Shore Party/Charter Private/Rental Shore Party/Charter Private/Rental Shore Party/Charter Private/Rental Shore        | \$5.98<br>\$5.44<br>\$0.12<br>\$0.00<br>\$0.12<br>\$0.29<br>\$0.01<br>\$0.01                          | 0.11<br>0.21<br>0.09<br>0<br>0.01<br>0.21<br>0                  | \$32.93<br>\$28.00<br>\$4.02<br>\$2.49<br>\$2.95<br>\$4.38<br>\$0.20            | 3.54<br>3.11<br>0.46<br>0.51  |
|                                    | Public Transportation  Auto Rental  Food from Grocery Stores  Food from Restaurants  | Private/Rental Shore Party/Charter Private/Rental Shore Party/Charter Private/Rental Shore Party/Charter Private/Rental Shore Party/Charter Private/Rental Shore                      | \$5.44<br>\$0.12<br>\$0.00<br>\$0.12<br>\$0.29<br>\$0.29<br>\$0.01<br>\$0.01                          | 0.21<br>0.09<br>0<br>0.01<br>0.21<br>0                          | \$28.00<br>\$4.02<br>\$2.49<br>\$2.95<br>\$4.38<br>\$0.20                       | 3.1°<br>0.46<br>0.5°<br>0.49  |
| -                                  | Auto Rental  Food from Grocery Stores  Food from Restaurants   | Shore Party/Charter Private/Rental Shore Party/Charter Private/Rental Shore Party/Charter Private/Rental Shore Party/Charter Private/Rental   | \$5.44<br>\$0.12<br>\$0.00<br>\$0.12<br>\$0.29<br>\$0.29<br>\$0.01<br>\$0.01                          | 0.21<br>0.09<br>0<br>0.01<br>0.21<br>0                          | \$28.00<br>\$4.02<br>\$2.49<br>\$2.95<br>\$4.38<br>\$0.20                       | 3.1°<br>0.46<br>0.5°<br>0.49  |
| -                                  | Auto Rental  Food from Grocery Stores  Food from Restaurants   | Party/Charter Private/Rental Shore Party/Charter Private/Rental Shore Party/Charter Private/Rental Shore  | \$0.12<br>\$0.00<br>\$0.12<br>\$0.29<br>\$0.01<br>\$0.01<br>\$4.53                                    | 0.09<br>0<br>0.01<br>0.21<br>0                                  | \$4.02<br>\$2.49<br>\$2.95<br>\$4.38<br>\$0.20                                  | 0.46<br>0.51<br>0.49  |
| -                                  | Auto Rental  Food from Grocery Stores  Food from Restaurants   | Private/Rental<br>Shore<br>Party/Charter<br>Private/Rental<br>Shore<br>Party/Charter<br>Private/Rental<br>Shore   | \$0.00<br>\$0.12<br>\$0.29<br>\$0.01<br>\$0.01<br>\$4.53  | 0<br>0.01<br>0.21<br>0  | \$2.49<br>\$2.95<br>\$4.38<br>\$0.20  | 0.51<br>0.49  |
| -                                  | Food from Restaurants  | Shore Party/Charter Private/Rental Shore Party/Charter Private/Rental Shore   | \$0.12<br>\$0.29<br>\$0.01<br>\$0.01<br>\$4.53  | 0.21<br>0<br>0  | \$4.38<br>\$0.20  |   |
| -                                  | Food from Restaurants  | Party/Charter Private/Rental Shore Party/Charter Private/Rental Shore   | \$0.29<br>\$0.01<br>\$0.01<br>\$4.53  | 0   | \$4.38<br>\$0.20  | N 70  |
| -                                  | Food from Restaurants  | Shore Party/Charter Private/Rental Shore  | \$0.01<br>\$4.53  | 0   |   | , U.13  |
| -                                  | Food from Restaurants  | Party/Charter<br>Private/Rental<br>Shore  | \$4.53  |   | M4 00   | 80.0  |
| -                                  | Food from Restaurants  | Private/Rental<br>Shore   |   |   | \$1.88  | 0.39  |
| -                                  |  | Shore   | \$5.35  | 0.52  | \$8.78  | 0.85  |
| -                                  |  |   |   | 1.84  | \$15.65   | 2.71  |
| -                                  |  | Party/Charter   | \$1.64  | 0.11  | \$16.40   | 3.21  |
| -                                  | Lodging  |   | \$6.25  | 1.11  | \$22.78   |   |
| -                                  | Lodaina  | Private/Rental  | \$1.34  | 0.17  | \$13.70   |   |
| -                                  |  | Shore   | \$1.13  | 0.16  | \$23.22   | 4.16  |
| -                                  | Lodging  | Party/Charter   | \$4.23  | 0.88  | \$32.01   | 4.11  |
| <u>-</u>                           |  | Private/Rental  | \$0.30  | 0.04  | \$21.42   | 4.29<br>10.32   |
|                                    | Boot Fire!   | Shore   | \$0.30<br>\$10.10   | 0.1   | \$58.35   | 2.44  |
|                                    | Boat Fuel  | Private/Rental  | \$10.19<br>\$0.26   | 0.29  | \$16.51   |   |
| L                                  | Boat & Equipment Rental  | Party/Charter<br>Private/Rental   | \$0.26<br>\$0.00  | 0.24  | \$0.20<br>\$0.02  | 0.12<br>0.02  |
| <b>⊢</b>                           |  | Shore   | \$0.00  | 0.03  | \$0.02  | 0.02  |
| J.                                 | Charter Fees   | Party/Charter   | \$0.06<br>\$108.64  | 7.12  | \$97.87   | 5.42  |
| -                                  | Charter Crew Tips  | Party/Charter   | \$1.17  | 0.31  | \$4.34  |   |
|                                    | Catch Processing   | Party/Charter   | \$0.00  | 0.31  | \$0.08  | 0.06  |
|                                    |  | Private/Rental  | \$0.00  | 0   |   | 0.00  |
|                                    |  | Shore   | \$0.02  | 0.01  | \$0.01  | 0.01  |
| F                                  | Access & Parking   | Party/Charter   | \$0.02  | 0.01  | \$0.03  | 0.01  |
|                                    | ū  | Private/Rental  | \$0.82  | 0.05  | \$2.09  | 0.37  |
| L                                  |  | Shore   | \$1.56  | 0.14  | \$2.12  | 0.27  |
|                                    | Bait   | Party/Charter   | \$0.09  | 0.03  | \$0.17  | 0.03  |
|                                    |  | Private/Rental  | \$2.56  | 0.1   | \$3.20  | 0.49  |
| L                                  |  | Shore   | \$2.00  | 0.09  | \$2.45  | 0.41  |
|                                    | Ice  | Party/Charter   | \$0.10  | 0.03  | \$0.17  | 0.03  |
|                                    |  | Private/Rental  | \$0.67  | 0.05  | \$0.94  | 0.18  |
| L-                                 |  | Shore   | \$0.20  | 0.02  | \$0.27  | 0.07  |
|                                    | Tackle Used on Trip  | Party/Charter   | \$0.05  | 0.03  | \$0.14  | 0.04  |
|                                    |  | Private/Rental  | \$1.76  | 0.16  | \$4.08  |   |
| -                                  | T  | Shore   | \$1.60  | 0.19  | \$5.50  | 0.95  |
|                                    | Tournament Fees  | Party/Charter   | \$0.33<br>\$0.04  | 0.33<br>0.01  | \$0.10<br>\$1.20  | 0.05<br>1.04  |
|                                    |  | Private/Rental<br>Shore   | \$0.04  | 0.01  | \$0.00  | 1.04  |
| F                                  | Gifts and Souvenirs  | Party/Charter   | \$0.03  | 0.25  | \$0.40  | 0.11  |
|                                    | Onto and obuvening   | Private/Rental  | \$0.26  | 0.05  | \$0.15  | 0.05  |
|                                    |  | Shore   | \$0.15  | 0.02  | \$0.62  | 0.11  |
|                                    | Trip Total   | Party/Charter   | \$137.53  | 11.64   | \$197.40  | 16.34   |
|                                    |  | Private/Rental  | \$29.30   | 2.88  | \$114.57  | 18.45   |
|                                    |  | Shore   | \$14.27   | 1.12  | \$141.77  | 23.49   |
| Equipment Expenditures             | Tackle   |   | \$114.29  | 8.77  | \$46.38   | 7.52  |
|                                    | Rods & Reels   |   | \$214.60  | 23  | \$42.12   | 7.86  |
| L                                  | Other Gear   |   | \$116.82  | 20.78   | \$16.59   | 2.95  |
| L                                  | Camping Equipment  |   | \$3.89  | 1.32  | \$15.09   | 12.64   |
| Ļ                                  | Binnoculars  | ļ   | \$4.55  | 0.99  | \$0.83  | 0.72  |
| <u> </u>                           | Clothing   |   | \$47.98   | 5.74  | \$12.63   | 2.97  |
| -                                  | Taxidermy Magazina Subscriptions   | -   | \$2.15<br>\$10.72   | 0.78  |   |   |
| -                                  | Magazine Subscriptions Club Dues   |   | \$19.72<br>\$10.29  | 1.85<br>1.52  | \$6.61<br>\$3.47  | 1.19<br>1.02  |
| -                                  | License Fees   |   | \$10.29<br>\$16.12  | 1.52  | \$3.47<br>\$30.46   |   |
| F                                  | New Boat Purchase  |   | \$1,911.24  | 336.93  | \$30.46<br>\$1.55   |   |
| F                                  | Used Boat Purchase   | 1   | \$8.49  | 2.72  | \$0.00  |   |
| -                                  | New Canoe Purchase   |   | \$0.15  | 0.09  | \$1.05  | 1.04  |
| F                                  | Used Canoe Purchase  |   | \$0.00  | 0   |   | 0   |
| F                                  | New Accessory Purchase   |   | \$244.25  | 42.63   | \$18.63   | 9.91  |
|                                    | Used Accessory Purchase  |   | \$1.00  | 0.58  | \$0.00  | C   |
|                                    | Boat Insurance   |   | \$116.97  | 14.03   | \$5.02  | 2.68  |
|                                    | Boat Maintenance   |   | \$140.24  | 21.66   |   |   |
| L                                  | Boat Registration  |   | \$35.50   | 4.65  | \$0.31  | 0.11  |
| L                                  | Boat Storage   |   | \$8.16  | 2.55  | \$1.64  |   |
| Ļ                                  | Boat Purchase Fees   |   | \$39.24   | 8.13  | \$0.01  | 0.01  |
| Ļ                                  | New Vehicle Purchase   |   | \$193.01  | 67.39   | \$166.09  | 165.57  |
| <u> </u>                           | Used Vehicle Purchase  |   | \$7.87  | 3.24  | \$0.00  | 2   |
| <u> </u>                           | Vehicle Insurance  | 1   | \$31.91   | 6.42  | \$1.03  |   |
| Ļ                                  | Vehicle Maintenance  |   | \$32.48   | 16.26   |   | 82.79   |
| Ļ                                  | Vehicle Purchase Fees  |   | \$7.89  | 2.5   |   |   |
| Ļ                                  | New Home Purchase  |   | \$97.08   | 54.41   | \$0.00  | (   |
| F                                  | Second Home Insurance  |   | \$6.44<br>\$9.70  | 2.87  | \$0.00  |   |
| <u> </u>                           | Second Home Maintenance  | <del> </del>  | \$8.79<br>\$5.15  | 4.35  | \$0.83<br>\$0.74  | 0.64  |
| -                                  | Second Home Purchase Foo   | <del>                                     </del>  | \$5.15<br>\$2.20  | 3.93  | \$0.74<br>\$0.00  |   |
| -                                  | Second Home Purchase Fee Real Estate Commissions   | <del>                                     </del>  | \$2.39<br>\$0.12  | 1.69<br>0.12  | \$0.00<br>\$3.74  |   |
| -                                  | Total Annual   |   | \$0.12<br>\$3,448.78  | 353.64  | \$3.74<br>\$476.86  |   |

Table 116. Total Marine Recreational Fishing Expenditures in West Florida by Resident Status in 2006 (in thousands of dollars)

|                      | ars)<br>WFL   |                                 | I                    |                      | Residen              | t Status             |                     |            |
|----------------------|---|---------------------------------|----------------------|----------------------|----------------------|----------------------|---------------------|------------|
|                      | ****  |                                 |                      | Resident             | Residen              |                      | on-Resident         |            |
|                      |   |                                 | Total Expenditure    |                      | Upper Bound          | Total Expenditure    | Lower Bound         | Upper Box  |
| Expenditure Type     | Expenditure Category                                | Fishing Mode                    | \$1,643              | \$733                | \$2,553              | \$9,049              | \$7,105             | \$10       |
| Trip Expenditures    | Private Transportation                              | Party/Charter                   | 044,000              | 044.000              | A 40 70 4            | 0.10.110             | <b>#05.000</b>      | A-7        |
|                      |   | Private/Rental                  | \$44,980             | \$41,236             | \$48,724             | \$46,443             | \$35,826            | \$57       |
|                      | Dublic Transmistation                               | Shore                           | \$26,358             | \$23,008             | \$29,709             | \$53,112             | \$39,906            | \$66       |
|                      | Public Transportation                               | Party/Charter                   | \$18<br>\$3          | \$0<br>\$0           | \$46<br>\$7          | \$1,661              | \$1,169             | \$2<br>\$4 |
|                      |   | Private/Rental<br>Shore         | \$574                | \$444                | \$704                | \$3,506<br>\$5,601   | \$2,065<br>\$3,673  | \$7        |
|                      | Auto Rental   | Party/Charter                   | \$42                 | \$0                  | \$104                | \$1,808              | \$1,081             | \$2        |
|                      | Auto Kentai   | Private/Rental                  | \$92                 | \$34                 | \$150                | \$276                | \$49                | φ          |
|                      |   | Shore                           | \$30                 | \$0                  | \$68                 | \$3,567              | \$2,058             | \$         |
|                      | Food from Grocery Stores                            | Party/Charter                   | \$667                | \$274                | \$1,059              | \$3,627              | \$2,635             | \$         |
|                      |   | Private/Rental                  | \$40,256             | \$13,020             | \$67,491             | \$22,072             | \$14,341            | \$2        |
|                      |   | Shore                           | \$7,961              | \$6,646              | \$9,275              | \$31,115             | \$18,611            | \$4        |
|                      | Food from Restaurants                               | Party/Charter                   | \$919                | \$329                | \$1,508              | \$9,405              | \$6,545             | \$1        |
|                      |   | Private/Rental                  | \$10,115             | \$7,456              | \$12,774             | \$19,323             | \$13,658            | \$2        |
|                      |   | Shore                           | \$5,463              | \$3,860              | \$7,067              | \$44,044             | \$27,733            | \$6        |
|                      | Lodging   | Party/Charter                   | \$622                | \$204                | \$1,040              | \$13,218             | \$9,006             | \$1        |
|                      |   | Private/Rental                  | \$2,273              | \$1,590              | \$2,956              | \$30,215             | \$18,071            | \$4        |
|                      |   | Shore                           | \$1,435              | \$502                | \$2,367              | \$110,683            | \$70,145            | \$15       |
|                      | Boat Fuel   | Private/Rental                  | \$76,678             | \$69,498             | \$83,857             | \$23,281             | \$16,245            | \$3        |
|                      | Boat & Equipment Rental                             | Party/Charter                   | \$38                 | \$0                  | \$109                | \$83                 | \$0                 |            |
|                      |   | Private/Rental                  | \$37                 | \$13                 | \$62                 | \$31                 | \$0                 |            |
|                      | 01 1 5  | Shore                           | \$280                | \$0                  | \$574                | \$2                  | \$0                 | 0.4        |
|                      | Charter Fees  | Party/Charter                   | \$15,974             | \$7,008              | \$24,939<br>\$299    | \$40,409<br>\$1,702  | \$31,328            | \$4<br>\$  |
|                      | Charter Crew Tips Catch Processing                  | Party/Charter<br>Party/Charter  | \$171<br>\$0         | \$44<br>\$0          | \$299<br>\$0         | \$1,792<br>\$32      | \$1,202<br>\$0      | , ,        |
|                      | Catch Processing                                    | Private/Rental                  | \$58                 | \$12                 | \$105                | \$0                  | \$0                 |            |
|                      |   | Shore                           | \$81                 | \$12                 | \$184                | \$15                 | \$0                 |            |
|                      | Access & Parking                                    | Party/Charter                   | \$4                  | \$1                  | \$7                  | \$11                 | \$1                 |            |
|                      | Access a raiking                                    | Private/Rental                  | \$6,200              | \$5,367              | \$7,034              | \$2,951              | \$1,898             | \$         |
|                      |   | Shore                           | \$7,565              | \$5,997              | \$9,133              | \$4,018              | \$2,910             | \$         |
|                      | Bait  | Party/Charter                   | \$14                 | \$2                  | \$26                 | \$70                 | \$40                |            |
|                      |   | Private/Rental                  | \$19,231             | \$17,138             | \$21,323             | \$4,507              | \$3,108             | \$         |
|                      |   | Shore                           | \$9,679              | \$8,393              | \$10,966             | \$4,651              | \$3,032             | \$         |
|                      | Ice   | Party/Charter                   | \$14                 | \$3                  | \$25                 | \$72                 | \$42                |            |
|                      |   | Private/Rental                  | \$5,011              | \$4,157              | \$5,865              | \$1,319              | \$800               | \$         |
|                      |   | Shore                           | \$947                | \$735                | \$1,158              | \$508                | \$254               |            |
|                      | Tackle Used on Trip                                 | Party/Charter                   | \$7                  | \$0                  | \$15                 | \$59                 | \$26                |            |
|                      |   | Private/Rental                  | \$13,232             | \$10,694             | \$15,770             | \$5,759              | \$3,545             | \$         |
|                      |   | Shore                           | \$7,751              | \$5,756              | \$9,746              | \$10,437             | \$6,683             | \$1        |
|                      | Tournament Fees                                     | Party/Charter                   | \$48                 | \$0                  | \$142                | \$40                 | \$0                 |            |
|                      |   | Private/Rental                  | \$266                | \$161                | \$370                | \$1,687              | \$0                 | \$         |
|                      | Gifts and Souvenirs                                 | Shore<br>Party/Charter          | \$230<br>\$42        | \$81<br>\$0          | \$380<br>\$113       | \$6<br>\$167         | \$0<br>\$68         |            |
|                      | Girls and Souverins                                 | Party/Charter<br>Private/Rental | \$1,939              | \$1,257              | \$2,621              | \$207                | \$60                |            |
|                      |   | Shore                           | \$748                | \$506                | \$990                | \$1,168              | \$747               | \$         |
| uipment Expenditures | Trip Total  | Party/Charter                   | \$20,222             | \$8,598              | \$31,985             | \$81,502             | \$60,248            | \$10       |
|                      | 114   | Private/Rental                  | \$220,371            | \$171,634            | \$269,108            | \$161,576            | \$109,667           | \$21       |
|                      |   | Shore                           | \$69,102             | \$55,928             | \$82,320             | \$268,926            | \$175,752           | \$36       |
|                      | Mode Sub-Total                                      | All                             | \$309,696            | \$236,160            | \$383,414            | \$512,004            | \$345,667           | \$67       |
|                      | Tackle  |                                 | \$238,160            | \$198,985            | \$277,334            | \$92,227             | \$62,011            | \$12       |
|                      | Rods & Reels  |                                 | \$447,200            | \$348,707            | \$545,692            | \$83,746             | \$52,396            | \$11       |
|                      | Other Gear  |                                 | \$243,427            | \$157,051            | \$329,804            | \$32,985             | \$21,196            | \$4        |
|                      | Camping Equipment                                   |                                 | \$8,115              | \$2,680              | \$13,551             | \$30,005             | \$0                 | \$7        |
|                      | Binnoculars   | ļ                               | \$9,479              | \$5,386              | \$13,571             | \$1,645              | \$0                 | \$         |
|                      | Clothing  |                                 | \$99,988             | \$75,615             | \$124,361            | \$25,108             | \$13,367            | \$3        |
|                      | Taxidermy   |                                 | \$4,478<br>\$41,000  | \$1,272              | \$7,684<br>\$40,126  | \$12,843<br>\$12,144 | \$0                 | \$2<br>¢1  |
|                      | Magazine Subscriptions                              |                                 | \$41,090<br>\$21,438 | \$33,055<br>\$15,061 | \$49,126<br>\$27,815 | \$13,144<br>\$6,897  | \$8,386<br>\$2,881  | \$1<br>\$1 |
|                      | Club Dues<br>License Fees                           |                                 | \$21,438<br>\$33,585 | \$15,061<br>\$27,873 | \$27,815<br>\$39,297 | \$6,897<br>\$60,565  | \$2,881<br>\$43,655 | \$1<br>\$7 |
|                      | Name Daniel Demakana                                |                                 | \$33,585             | \$2,581,994          | \$5,383,422          | \$3,087              | \$43,055<br>¢∩      | \$7        |
|                      | Used Boat Purchase                                  | i<br>                           | \$3,962,706          | \$2,561,994          | \$28,843             | \$3,087              | \$0                 |            |
|                      | New Canoe Purchase                                  |                                 | \$312                | \$0,323              | \$693                | \$2,083              | \$0                 | 9          |
|                      | Used Canoe Purchase                                 |                                 | \$0                  | \$0                  | \$0                  | \$0                  | \$0                 |            |
|                      | New Accessory Purchase                              |                                 | \$508,979            | \$331,701            |                      | \$37,036             | \$0                 | \$7        |
|                      | Used Accessory Purchase                             |                                 | \$2,085              | \$0                  | \$4,471              | \$0                  | \$0                 |            |
|                      | Boat Insurance                                      |                                 | \$243,755            | \$184,207            | \$303,303            | \$9,973              | \$0                 | \$2        |
|                      | Boat Maintenance                                    |                                 | \$292,241            | \$201,690            | \$382,792            | \$10,992             | \$235               | \$2        |
|                      | Boat Registration                                   |                                 | \$73,972             | \$54,369             | \$93,575             | \$617                | \$195               | \$         |
|                      | Boat Storage  |                                 | \$17,013             | \$6,544              | \$27,481             | \$3,253              | \$104               | \$         |
|                      | Boat Purchase Fees                                  |                                 | \$81,761             | \$48,123             | \$115,398            | \$29                 | \$0                 |            |
|                      | New Vehicle Purchase                                |                                 | \$402,204            | \$125,818            | \$678,589            | \$330,266            | \$0                 | \$97       |
|                      | Used Vehicle Purchase                               |                                 | \$16,407             | \$3,148              | \$29,666             | \$0                  | \$0                 |            |
|                      | Vehicle Insurance                                   |                                 | \$66,498             | \$39,920             | \$93,075             | \$2,043              | \$0                 | \$4.6      |
|                      | Vehicle Maintenance                                 |                                 | \$67,685             | \$1,165              | \$134,204            | \$167,141            | \$0                 | \$48       |
|                      | Vehicle Purchase Fees                               |                                 | \$16,446             | \$6,171              | \$26,721             | \$11,977             | \$0                 | \$3        |
|                      | New Home Purchase                                   | <u> </u>                        | \$202,293            | \$0                  | \$424,792            | \$0                  | \$0                 |            |
|                      | Second Home Insurance                               |                                 | \$13,419<br>\$19,210 | \$1,661<br>\$520     | \$25,176             | \$0<br>\$1.651       | \$0                 |            |
|                      | Second Home Maintenance                             | <u> </u>                        | \$18,310<br>\$10,727 | \$529                | \$36,091             | \$1,651              | \$0<br>\$0          | \$         |
|                      | Second Home Property Tax                            |                                 | \$10,727             | \$0<br>\$0           | \$26,787             | \$1,474<br>\$0       | \$0<br>\$0          | \$         |
|                      | Second Home Purchase Fee<br>Real Estate Commissions |                                 | \$4,983<br>\$248     | \$0<br>\$0           | \$11,880<br>\$734    | \$0<br>\$7,431       | \$0                 | \$2        |
|                      | I I COI LOIGIE CUIIIIII SSIUIS                      |                                 |                      |                      |                      |                      |                     |            |
|                      | Total Annual  |                                 | \$7,186,688          | \$5,665,784          | \$8,707,591          | \$948,217            | \$218,118           | \$1,67     |

Table 117. Total Economic Impacts Generated in West Florida from Marine Recreational Fishing Expenditures by Resident Status in 2006 (in thousands of dollars except employment is total jobs)

| WFL                   |                 | Expenditures | Direct Impact | Indirect Impact | Induced Impact | Total Impact |
|-----------------------|-----------------|--------------|---------------|-----------------|----------------|--------------|
| Impact Type           | Resident Status | \$7,496,383  | \$3,475,683   | \$1,305,664     | \$1,399,938    | \$6,181,285  |
| Output (\$1,000)      | Resident        |              |               |                 |                |              |
|                       | Non-Resident    | \$1,460,222  | \$899,105     | \$310,729       | \$432,633      | \$1,642,467  |
|                       | Total           | \$8,956,605  | \$4,374,787   | \$1,616,393     | \$1,832,572    | \$7,823,752  |
| Value Added (\$1,000) | Resident Status | \$7,496,383  | \$1,708,632   | \$728,757       | \$854,383      | \$3,291,772  |
|                       | Resident        |              |               |                 |                |              |
|                       | Non-Resident    | \$1,460,222  | \$485,913     | \$169,633       | \$287,769      | \$943,315    |
|                       | Total           | \$8,956,605  | \$2,194,545   | \$898,390       | \$1,142,152    | \$4,235,087  |
| Income (\$1,000)      | Resident Status | \$7,496,383  | \$1,218,823   | \$456,533       | \$458,679      | \$2,134,035  |
|                       | Resident        |              |               |                 |                |              |
|                       | Non-Resident    | \$1,460,222  | \$335,232     | \$105,496       | \$177,957      | \$618,685    |
|                       | Total           | \$8,956,605  | \$1,554,055   | \$562,029       | \$636,636      | \$2,752,720  |
| Employment (Jobs)     | Resident Status | \$7,496,383  | 37,394        | 9,603           | 12,397         | 59,393       |
|                       | Resident        |              |               |                 |                |              |
|                       | Non-Resident    | \$1,460,222  | 9,422         | 2,412           | 4,030          | 15,864       |
|                       | Total           | \$8,956,605  | 46,816        | 12,015          | 16,427         | 75,257       |

Table 118. Total Sales/Output Generated in West Florida from Marine Recreational Fishing in 2006 (in thousands of dollars)

| Impact Type   | tnousands of doi | WFL                      | Expenditures | Direct Impact                           | Indirect Impact | Induced Impact | Total Impact |
|---|------------------|--------------------------|--------------|---|-----------------|----------------|--------------|
| Private Transportation  | Impact Type      |                          |              |   |                 |                | \$190,303    |
| Public Transportation   |                  |                          | , ,,,,,,,    | , | * - /           | * /            | *,           |
| Auto Rental   |                  |                          | \$11.363     | \$11.363                                | \$3.632         | \$5,263        | \$20,259     |
| Food from Grocery Stores  |                  |                          |              |   |                 |                | \$10,428     |
| Food from Restaurants   |                  |                          |              |   |                 |                | \$77,178     |
| Lodging   \$156,445   \$158,445   \$58,875   \$60,962   \$278, Boat Fuel   \$99,959   \$61,962   \$19,189   \$23,541   \$104,1 Boat & Equipment Rental   \$472   \$472   \$156   \$184   \$3   \$156   \$184   \$3   \$164   \$472   \$472   \$156   \$184   \$3   \$164   \$19       |                  |                          |              |   |                 |                | \$154,252    |
| Boat Equipment Rental   \$99.959   \$61.962   \$19.180   \$22.541   \$10.44     Boat & Equipment Rental   \$472   \$472   \$158   \$184   \$3     Charter Fees   \$56.362   \$56.362   \$19.937   \$22.034   \$997.     Charter Crew Tips   \$1.964   \$1.964   \$660   \$769   \$3.3     Catch Processing   \$186   \$186   \$62   \$72   \$3.4     Catch Processing   \$20.748   \$20.748   \$7.789   \$7.854   \$36.5     Access & Parking   \$20.748   \$20.748   \$7.789   \$7.854   \$36.5     Bait   \$38.152   \$19.986   \$7.994   \$8.975   \$36.5     Ice   \$7.871   \$3.736   \$1.424   \$1.437   \$56.5     Tackle Used on Trip   \$37,244   \$20.220   \$7.098   \$9.131   \$36.5     Tackle Used on Trip   \$37,244   \$20.220   \$7.098   \$9.131   \$36.5     Tournament Fees   \$2.276   \$2.276   \$766   \$890   \$3.3     Gifts and Souvenirs   \$4.270   \$51.663   \$386   \$874   \$2.2     Trip Total   \$821,700   \$561.760   \$211.439   \$232.91   \$10.600     Other Gear   \$276.412   \$150.069   \$61.187   \$53.71   \$262.5     Camping Equipment   \$38.120   \$18.486   \$6.912   \$62.28   \$311.5     Binnoculars   \$11.124   \$9.264   \$2.995   \$3.525   \$15.5     Clothing   \$125.096   \$64.851   \$25.140   \$22.974   \$112.1     Taxidermy   \$17.321   \$17.321   \$9.574   \$2.995   \$3.525   \$15.5     Club Dues   \$28.335   \$23.400   \$9.998   \$3.077   \$40.0     Club Dues   \$28.335   \$23.800   \$9.998   \$5.077   \$40.0     Club Dues   \$28.335   \$23.800   \$9.918   \$11.033   \$48.1     License Fees   \$94.150   \$33.585   \$0.912   \$11.21   \$150.060   \$11.000   \$11.   |                  |                          |              |   |                 |                | \$278,272    |
| Boat & Equipment Rental   \$472   \$472   \$158   \$184   \$1 |                  |                          |              |   |                 |                | \$104,692    |
| Charter Fees  |                  |                          |              |   |                 |                | \$814        |
| Charter Crew Tips   |                  |                          |              |   |                 |                | \$97,353     |
| Catch Processing   \$186   \$186   \$62   \$72   \$3.   |                  |                          |              |   |                 |                | \$3,392      |
| Access & Parking  |                  |                          |              |   |                 |                | \$321        |
| Bait   \$38,152   \$19,986   \$7,994   \$8,975   \$36;     Ice  |                  |                          |              |   |                 |                | \$36,391     |
| Lee   \$7,871   \$3,736   \$1,424   \$1,437   \$6,6     Tackle Used on Trip   \$37,244   \$20,220   \$7,098   \$9,131   \$36,6     Tournament Fees   \$2,276   \$2,276   \$765   \$890   \$3,36     Gifts and Souvenirs   \$4,270   \$1,663   \$385   \$874   \$2,2     Trip Total   \$821,700   \$810,780   \$211,439   \$238,291   \$1,060     Trip Total   \$821,700   \$810,780   \$211,439   \$238,291   \$1,060     Trip Total   \$821,700   \$810,780   \$211,439   \$238,291   \$1,060     Rods & Reels   \$330,387   \$179,373   \$73,133   \$64,470   \$316,300     Other Gear   \$276,412   \$150,069   \$61,187   \$53,871   \$266,200     Other Gear   \$276,412   \$150,069   \$61,187   \$53,871   \$266,200     Camping Equipment   \$38,120   \$18,486   \$6,912   \$6,228   \$311,300     Glothing   \$125,096   \$64,851   \$25,140   \$22,974   \$112,300     Taxidermy   \$17,321   \$17,321   \$9,574   \$7,467   \$34,400     Magazine Subscriptions   \$54,235   \$23,480   \$9,398   \$8,077   \$400,400     Club Dues   \$28,335   \$28,335   \$9,518   \$11,033   \$48,400     License Fees   \$941,50   \$33,585   \$0   \$132,512   \$166,60     New Boat Purchase   \$17,684   \$17,684   \$5,499   \$8,582   \$31,400     Used Boat Purchase   \$3,985,795   \$1,238,592   \$424,396   \$528,352   \$2,191,100     Used Canoe Purchase   \$2,396   \$744   \$255   \$320   \$1,200     Used Accessory Purchase   \$546,015   \$380,166   \$191,057   \$162,978   \$734,400     Used Accessory Purchase   \$546,015   \$380,166   \$191,057   \$162,978   \$734,400     Used Accessory Purchase   \$2,396   \$744   \$255   \$320   \$1,200     Boat Insurance   \$253,728   \$253,728   \$129,463   \$96,221   \$479,479     Boat Maintenance   \$303,233   \$94,230   \$31,680   \$24,554   \$150,400     Boat Registration   \$74,599   \$73,972   \$0   \$57,334   \$131,51     Boat Storage   \$20,265   \$20,265   \$11,010   \$6,704   \$337,952   \$143,500     New Vehicle Purchase   \$732,470   \$178,997   \$45,824   \$27,624   \$252,520     Used Used Maintenance   \$38,423   \$23,428   \$39,943   \$13,232   \$31,600     New Home Property Tax   \$12,200   \$12,400   \$12,414   \$351   \$13,319   \$30,410   \$30,410     Ve  |                  |                          |              |   |                 |                | \$36,956     |
| Tackle Used on Trip   |                  |                          |              |   |                 |                | \$6,597      |
| Tournament Fees   |                  |                          |              |   |                 |                | \$36,449     |
| Gifts and Souvenirs   |                  |                          |              |   |                 |                | \$3,931      |
| Trip Total  |                  |                          |              |   |                 |                | \$2,921      |
| Tackle  |                  |                          |              |   |                 |                | \$1,060,510  |
| Rods & Reels  | Durable Impacts  | •                        |              |   |                 |                | \$316,976    |
| Other Gear         \$276,412         \$150,069         \$61,187         \$53,871         \$265,           Camping Equipment         \$38,120         \$18,486         \$6,912         \$6,228         \$31,12           Binnoculars         \$11,124         \$9,264         \$2,995         \$3,525         \$15,1           Clothing         \$125,096         \$64,851         \$25,140         \$22,974         \$112,1           Taxidermy         \$17,321         \$17,321         \$9,574         \$7,467         \$34,1           Magazine Subscriptions         \$54,235         \$23,480         \$9,398         \$8,077         \$40,1           Club Dues         \$28,335         \$28,335         \$9,518         \$11,033         \$48,1           License Fees         \$94,150         \$33,585         \$0         \$132,512         \$166,1           New Boat Purchase         \$3,957,95         \$1,238,592         \$424,396         \$528,325         \$2,191,1           Used Boat Purchase         \$3,768,795         \$1,238,592         \$424,396         \$528,325         \$2,191,1           Used Canoe Purchase         \$1,684         \$1,644         \$255         \$320         \$1,1           Used Canoe Purchase         \$0         \$0         \$0         \$0   | Darabio impuoto  |                          |              |   |                 |                | \$509,298    |
| Camping Equipment         \$38,120         \$18,486         \$6,912         \$6,228         \$31,1           Binnoculars         \$11,124         \$9,264         \$2,995         \$3,525         \$15,1           Clothing         \$125,096         \$64,851         \$25,140         \$22,974         \$112,1           Taxidermy         \$17,321         \$17,321         \$9,574         \$7,467         \$34,1           Magazine Subscriptions         \$54,235         \$23,480         \$9,398         \$8,077         \$40,1           Club Dues         \$28,335         \$28,535         \$9,518         \$11,033         \$48,1           License Fees         \$94,150         \$3,385,795         \$1,238,592         \$424,396         \$528,325         \$2,191,1           Used Boat Purchase         \$17,684         \$17,684         \$5,499         \$8,582         \$31,1           New Accessory Purchase         \$2,396         \$744         \$255         \$320         \$1,2           Used Canoe Purchase         \$2,396         \$744         \$255         \$320         \$1,2           Used Accessory Purchase         \$2,085         \$2,085         \$648         \$1,012         \$3,3           Boat Insurance         \$253,728         \$253,728         \$129,463 <th></th> <th></th> <th></th> <th></th> <th></th> <th></th> <th>\$265,127</th>  |                  |                          |              |   |                 |                | \$265,127    |
| Binnoculars   |                  |                          |              |   |                 |                | \$31,626     |
| Clothing  |                  |                          |              |   |                 |                | \$15,784     |
| Taxidermy   |                  |                          |              |   |                 |                | \$112,965    |
| Magazine Subscriptions  |                  |                          |              |   |                 |                | \$34,361     |
| Club Dues         \$28,335         \$28,335         \$9,518         \$11,033         \$48,4           License Fees         \$94,150         \$33,585         \$0         \$132,512         \$166,6           New Boat Purchase         \$3,985,795         \$1,238,592         \$424,396         \$528,325         \$2,191,7           Used Boat Purchase         \$17,684         \$17,684         \$5,499         \$8,582         \$31,7           New Canoe Purchase         \$2,396         \$744         \$255         \$320         \$1,4           Used Canoe Purchase         \$0         \$0         \$0         \$0           New Accessory Purchase         \$546,015         \$380,166         \$191,057         \$162,978         \$734,4           Used Accessory Purchase         \$2,085         \$2,085         \$648         \$1,012         \$3,36           Boat Insurance         \$253,728         \$25,728         \$129,463         \$96,221         \$479,24           Boat Registration         \$74,589         \$73,972         \$0         \$57,334         \$131,36           Boat Storage         \$20,265         \$20,265         \$11,010         \$6,704         \$37,952           New Vehicle Purchase         \$81,790         \$81,790         \$28,612         \$37,952   |                  |                          |              |   |                 |                | \$40,954     |
| License Fees         \$94,150         \$33,585         \$0         \$132,512         \$166,1           New Boat Purchase         \$3,985,795         \$1,238,592         \$424,396         \$528,325         \$2,191,3           Used Boat Purchase         \$17,684         \$17,684         \$5,499         \$8,582         \$31,1           New Canoe Purchase         \$2,396         \$744         \$255         \$320         \$1,2           Used Canoe Purchase         \$0         \$0         \$0         \$0           New Accessory Purchase         \$546,015         \$380,166         \$191,057         \$162,978         \$734,2           Used Accessory Purchase         \$2,085         \$2,085         \$648         \$1,012         \$3,3           Boat Insurance         \$253,728         \$253,728         \$129,463         \$96,221         \$479,4           Boat Maintenance         \$303,233         \$94,230         \$31,680         \$24,554         \$150,4           Boat Registration         \$74,589         \$73,972         \$0         \$57,334         \$131,3           Boat Purchase Fees         \$81,790         \$28,612         \$37,952         \$148,6           New Vehicle Purchase         \$732,470         \$178,997         \$45,824         \$27,624         \$   |                  |                          |              |   |                 |                | \$48,885     |
| New Boat Purchase         \$3,985,795         \$1,238,592         \$424,396         \$528,325         \$2,191,           Used Boat Purchase         \$17,684         \$17,684         \$5,499         \$8,582         \$31,           New Canoe Purchase         \$2,396         \$744         \$255         \$320         \$1,           Used Canoe Purchase         \$0         \$0         \$0         \$0           New Accessory Purchase         \$546,015         \$380,166         \$191,057         \$162,978         \$734,           Used Accessory Purchase         \$2,085         \$2,085         \$648         \$1,012         \$3,           Boat Insurance         \$253,728         \$253,728         \$129,463         \$96,221         \$479,           Boat Maintenance         \$303,233         \$94,230         \$31,680         \$24,554         \$150,           Boat Registration         \$74,589         \$73,972         \$0         \$57,334         \$131,           Boat Purchase Fees         \$81,790         \$81,790         \$28,612         \$37,952         \$148,           New Vehicle Purchase         \$732,470         \$178,997         \$45,824         \$27,624         \$252,           Used Vehicle Purchase         \$16,407         \$16,407         \$5,102 <td< th=""><th></th><th></th><th></th><th></th><th></th><th></th><th>\$166,097</th></td<>  |                  |                          |              |   |                 |                | \$166,097    |
| Used Boat Purchase         \$17,684         \$17,684         \$5,499         \$8,582         \$31,           New Canoe Purchase         \$2,396         \$744         \$255         \$320         \$1,           Used Canoe Purchase         \$0         \$0         \$0         \$0           New Accessory Purchase         \$546,015         \$380,166         \$191,057         \$162,978         \$734,           Used Accessory Purchase         \$2,085         \$2,085         \$648         \$1,012         \$3,           Boat Insurance         \$253,728         \$253,728         \$129,463         \$96,221         \$479,           Boat Maintenance         \$303,233         \$94,230         \$31,680         \$24,554         \$150,           Boat Registration         \$74,589         \$73,972         \$0         \$57,334         \$131,           Boat Storage         \$20,265         \$20,265         \$11,010         \$6,704         \$37,           Boat Purchase Fees         \$81,790         \$81,790         \$28,612         \$37,952         \$148,           New Vehicle Purchase         \$732,470         \$178,997         \$45,824         \$27,624         \$252,           Used Vehicle Insurance         \$68,541         \$68,541         \$34,973         \$25,991  |                  |                          |              |   |                 |                | \$2,191,312  |
| New Canoe Purchase         \$2,396         \$744         \$255         \$320         \$1,00           Used Canoe Purchase         \$0         \$0         \$0         \$0           New Accessory Purchase         \$546,015         \$380,166         \$191,057         \$162,978         \$734,3           Used Accessory Purchase         \$2,085         \$2,085         \$648         \$1,012         \$3,3           Boat Insurance         \$253,728         \$253,728         \$129,463         \$96,221         \$479,4           Boat Maintenance         \$303,233         \$94,230         \$31,680         \$24,554         \$150,4           Boat Registration         \$74,589         \$73,972         \$0         \$57,334         \$131,4           Boat Purchase Fees         \$81,790         \$81,790         \$28,612         \$37,952         \$148,5           New Vehicle Purchase         \$732,470         \$178,997         \$45,824         \$27,624         \$252,4           Used Vehicle Purchase         \$16,407         \$16,407         \$5,102         \$7,962         \$29,4           Vehicle Insurance         \$68,541         \$68,541         \$34,973         \$25,991         \$129,5           Vehicle Purchase         \$224,826         \$24,826         \$64,968 <t< th=""><th></th><th></th><th></th><th></th><th></th><th></th><th>\$31,766</th></t<>  |                  |                          |              |   |                 |                | \$31,766     |
| Used Canoe Purchase         \$0         \$0         \$0           New Accessory Purchase         \$546,015         \$380,166         \$191,057         \$162,978         \$734,2           Used Accessory Purchase         \$2,085         \$2,085         \$648         \$1,012         \$3,3           Boat Insurance         \$253,728         \$253,728         \$129,463         \$96,221         \$479,4           Boat Maintenance         \$303,233         \$94,230         \$31,680         \$24,554         \$150,4           Boat Registration         \$74,589         \$73,972         \$0         \$57,334         \$131,3           Boat Storage         \$20,265         \$20,265         \$11,010         \$6,704         \$37,6           Boat Purchase Fees         \$81,790         \$81,790         \$28,612         \$37,952         \$148,3           New Vehicle Purchase         \$732,470         \$178,997         \$45,824         \$27,624         \$252,7           Used Vehicle Purchase         \$16,407         \$16,407         \$5,102         \$7,962         \$29,4           Vehicle Insurance         \$68,541         \$68,541         \$34,973         \$25,991         \$129,6           Vehicle Maintenance         \$23,4826         \$23,4826         \$64,968         \$88,222 <th></th> <th></th> <th></th> <th>\$744</th> <th>\$255</th> <th>\$320</th> <th>\$1,319</th>   |                  |                          |              | \$744                                   | \$255           | \$320          | \$1,319      |
| New Accessory Purchase         \$546,015         \$380,166         \$191,057         \$162,978         \$734,2           Used Accessory Purchase         \$2,085         \$2,085         \$648         \$1,012         \$3,           Boat Insurance         \$253,728         \$253,728         \$129,463         \$96,221         \$479,4           Boat Maintenance         \$303,233         \$94,230         \$31,680         \$24,554         \$150,4           Boat Registration         \$74,589         \$73,972         \$0         \$57,334         \$131,5           Boat Storage         \$20,265         \$20,265         \$11,010         \$6,704         \$37,9           Boat Purchase Fees         \$81,790         \$81,790         \$28,612         \$37,952         \$148,6           New Vehicle Purchase         \$732,470         \$178,997         \$45,824         \$27,624         \$252,7           Used Vehicle Purchase         \$16,407         \$16,407         \$5,102         \$7,962         \$29,4           Vehicle Insurance         \$68,541         \$68,541         \$34,973         \$25,991         \$129,4           Vehicle Maintenance         \$234,826         \$234,826         \$64,968         \$88,222         \$388,0           New Home Purchase         \$202,293 <td< th=""><th></th><th></th><th></th><th></th><th></th><th></th><th>\$0</th></td<>  |                  |                          |              |   |                 |                | \$0          |
| Used Accessory Purchase         \$2,085         \$2,085         \$648         \$1,012         \$3,           Boat Insurance         \$253,728         \$253,728         \$129,463         \$96,221         \$479,           Boat Maintenance         \$303,233         \$94,230         \$31,680         \$24,554         \$150,           Boat Registration         \$74,589         \$73,972         \$0         \$57,334         \$131,           Boat Storage         \$20,265         \$20,265         \$11,010         \$6,704         \$37,           Boat Purchase Fees         \$81,790         \$81,790         \$28,612         \$37,952         \$148,           New Vehicle Purchase         \$732,470         \$178,997         \$45,824         \$27,624         \$252,           Used Vehicle Purchase         \$16,407         \$16,407         \$5,102         \$7,962         \$29,           Vehicle Insurance         \$68,541         \$68,541         \$34,973         \$25,991         \$129,           Vehicle Maintenance         \$234,826         \$234,826         \$64,968         \$88,222         \$388,           Vehicle Purchase Fees         \$28,423         \$28,423         \$9,943         \$13,232         \$51,4           New Home Purchase         \$202,293         \$202,293  |                  |                          |              |   |                 |                | \$734,201    |
| Boat Insurance         \$253,728         \$253,728         \$129,463         \$96,221         \$479,479,479,470           Boat Maintenance         \$303,233         \$94,230         \$31,680         \$24,554         \$150,479,479,470           Boat Registration         \$74,589         \$73,972         \$0         \$57,334         \$131,379,470,470,470,479,479,479,479           Boat Purchase Fees         \$81,790         \$81,790         \$28,612         \$37,952         \$148,579,470,479,479,479,479,479,479,479,479,479,479   |                  |                          |              |   |                 |                | \$3,744      |
| Boat Registration         \$74,589         \$73,972         \$0         \$57,334         \$131,           Boat Storage         \$20,265         \$20,265         \$11,010         \$6,704         \$37,9           Boat Purchase Fees         \$81,790         \$81,790         \$28,612         \$37,952         \$148,6           New Vehicle Purchase         \$732,470         \$178,997         \$45,824         \$27,624         \$252,6           Used Vehicle Purchase         \$16,407         \$16,407         \$5,102         \$7,962         \$29,6           Vehicle Insurance         \$68,541         \$68,541         \$34,973         \$25,991         \$129,6           Vehicle Maintenance         \$234,826         \$234,826         \$64,968         \$88,222         \$388,1           Vehicle Purchase Fees         \$28,423         \$28,423         \$9,943         \$13,232         \$51,4           New Home Purchase         \$202,293         \$202,293         \$87,969         \$78,605         \$368,8           Second Home Insurance         \$13,419         \$13,419         \$6,847         \$5,087         \$25,6           Second Home Property Tax         \$12,200         \$12,200         \$1,214         \$371         \$13,7  |                  |                          |              |   |                 |                | \$479,413    |
| Boat Registration         \$74,589         \$73,972         \$0         \$57,334         \$131,           Boat Storage         \$20,265         \$20,265         \$11,010         \$6,704         \$37,9           Boat Purchase Fees         \$81,790         \$81,790         \$28,612         \$37,952         \$148,6           New Vehicle Purchase         \$732,470         \$178,997         \$45,824         \$27,624         \$252,6           Used Vehicle Purchase         \$16,407         \$16,407         \$5,102         \$7,962         \$29,6           Vehicle Insurance         \$68,541         \$68,541         \$34,973         \$25,991         \$129,6           Vehicle Maintenance         \$234,826         \$234,826         \$64,968         \$88,222         \$388,1           Vehicle Purchase Fees         \$28,423         \$28,423         \$9,943         \$13,232         \$51,4           New Home Purchase         \$202,293         \$202,293         \$87,969         \$78,605         \$368,8           Second Home Insurance         \$13,419         \$13,419         \$6,847         \$5,087         \$25,6           Second Home Property Tax         \$12,200         \$12,200         \$1,214         \$371         \$13,7  |                  | Boat Maintenance         | \$303,233    | \$94,230                                | \$31,680        | \$24,554       | \$150,464    |
| Boat Storage         \$20,265         \$20,265         \$11,010         \$6,704         \$37,5           Boat Purchase Fees         \$81,790         \$81,790         \$28,612         \$37,952         \$148,6           New Vehicle Purchase         \$732,470         \$178,997         \$45,824         \$27,624         \$252,6           Used Vehicle Purchase         \$16,407         \$16,407         \$5,102         \$7,962         \$29,6           Vehicle Insurance         \$68,541         \$68,541         \$34,973         \$25,991         \$129,1           Vehicle Maintenance         \$234,826         \$234,826         \$64,968         \$88,222         \$388,1           Vehicle Purchase Fees         \$28,423         \$28,423         \$9,943         \$13,232         \$51,4           New Home Purchase         \$202,293         \$202,293         \$87,969         \$78,605         \$368,8           Second Home Insurance         \$13,419         \$13,419         \$6,847         \$5,087         \$25,6           Second Home Property Tax         \$12,200         \$12,200         \$1,214         \$371         \$13,7  |                  |                          |              |   |                 | \$57,334       | \$131,306    |
| Boat Purchase Fees         \$81,790         \$81,790         \$28,612         \$37,952         \$148,3           New Vehicle Purchase         \$732,470         \$178,997         \$45,824         \$27,624         \$252,4           Used Vehicle Purchase         \$16,407         \$16,407         \$5,102         \$7,962         \$29,4           Vehicle Insurance         \$68,541         \$68,541         \$34,973         \$25,991         \$129,5           Vehicle Maintenance         \$234,826         \$234,826         \$64,968         \$88,222         \$388,0           Vehicle Purchase Fees         \$28,423         \$28,423         \$9,943         \$13,232         \$51,4           New Home Purchase         \$202,293         \$202,293         \$87,969         \$78,605         \$368,8           Second Home Insurance         \$13,419         \$13,419         \$6,847         \$5,087         \$25,5           Second Home Maintenance         \$19,961         \$19,961         \$7,417         \$7,641         \$35,0           Second Home Property Tax         \$12,200         \$12,200         \$1,214         \$371         \$13,7  |                  |                          | \$20,265     | \$20,265                                | \$11,010        | \$6,704        | \$37,980     |
| Used Vehicle Purchase         \$16,407         \$16,407         \$5,102         \$7,962         \$29,00           Vehicle Insurance         \$68,541         \$68,541         \$34,973         \$25,991         \$129,00           Vehicle Maintenance         \$234,826         \$234,826         \$64,968         \$88,222         \$388,00           Vehicle Purchase Fees         \$28,423         \$28,423         \$9,943         \$13,232         \$51,00           New Home Purchase         \$202,293         \$202,293         \$87,969         \$78,605         \$368,00           Second Home Insurance         \$13,419         \$13,419         \$6,847         \$5,087         \$25,00           Second Home Maintenance         \$19,961         \$19,961         \$7,417         \$7,641         \$35,00           Second Home Property Tax         \$12,200         \$12,200         \$1,214         \$371         \$13,00  |                  | Boat Purchase Fees       | \$81,790     |   | \$28,612        | \$37,952       | \$148,354    |
| Used Vehicle Purchase         \$16,407         \$16,407         \$5,102         \$7,962         \$29,00           Vehicle Insurance         \$68,541         \$68,541         \$34,973         \$25,991         \$129,00           Vehicle Maintenance         \$234,826         \$234,826         \$64,968         \$88,222         \$388,00           Vehicle Purchase Fees         \$28,423         \$28,423         \$9,943         \$13,232         \$51,00           New Home Purchase         \$202,293         \$202,293         \$87,969         \$78,605         \$368,00           Second Home Insurance         \$13,419         \$13,419         \$6,847         \$5,087         \$25,00           Second Home Maintenance         \$19,961         \$19,961         \$7,417         \$7,641         \$35,00           Second Home Property Tax         \$12,200         \$12,200         \$1,214         \$371         \$13,00  |                  |                          |              |   |                 |                | \$252,445    |
| Vehicle Insurance         \$68,541         \$68,541         \$34,973         \$25,991         \$129,1           Vehicle Maintenance         \$234,826         \$234,826         \$64,968         \$88,222         \$388,0           Vehicle Purchase Fees         \$28,423         \$28,423         \$9,943         \$13,232         \$51,4           New Home Purchase         \$202,293         \$202,293         \$87,969         \$78,605         \$368,4           Second Home Insurance         \$13,419         \$13,419         \$6,847         \$5,087         \$25,5           Second Home Maintenance         \$19,961         \$19,961         \$7,417         \$7,641         \$35,0           Second Home Property Tax         \$12,200         \$12,200         \$1,214         \$371         \$13,7   |                  |                          |              |   | \$5,102         |                | \$29,471     |
| Vehicle Maintenance         \$234,826         \$234,826         \$64,968         \$88,222         \$388,0           Vehicle Purchase Fees         \$28,423         \$28,423         \$9,943         \$13,232         \$51,4           New Home Purchase         \$202,293         \$202,293         \$87,969         \$78,605         \$368,4           Second Home Insurance         \$13,419         \$13,419         \$6,847         \$5,087         \$25,5           Second Home Maintenance         \$19,961         \$19,961         \$7,417         \$7,641         \$35,0           Second Home Property Tax         \$12,200         \$12,200         \$1,214         \$371         \$13,7   |                  |                          |              |   |                 |                | \$129,504    |
| New Home Purchase         \$202,293         \$202,293         \$87,969         \$78,605         \$368,605           Second Home Insurance         \$13,419         \$13,419         \$6,847         \$5,087         \$25,087           Second Home Maintenance         \$19,961         \$19,961         \$7,417         \$7,641         \$35,087           Second Home Property Tax         \$12,200         \$12,200         \$1,214         \$371         \$13,71  |                  | Vehicle Maintenance      |              | \$234,826                               | \$64,968        | \$88,222       | \$388,015    |
| Second Home Insurance         \$13,419         \$13,419         \$6,847         \$5,087         \$25,53           Second Home Maintenance         \$19,961         \$19,961         \$7,417         \$7,641         \$35,037           Second Home Property Tax         \$12,200         \$12,200         \$1,214         \$371         \$13,71   |                  | Vehicle Purchase Fees    | \$28,423     | \$28,423                                | \$9,943         | \$13,232       | \$51,598     |
| Second Home Maintenance         \$19,961         \$19,961         \$7,417         \$7,641         \$35,000           Second Home Property Tax         \$12,200         \$12,200         \$1,214         \$371         \$13,100  |                  | New Home Purchase        | \$202,293    | \$202,293                               | \$87,969        | \$78,605       | \$368,867    |
| Second Home Property Tax         \$12,200         \$12,200         \$1,214         \$371         \$13,71  |                  | Second Home Insurance    | \$13,419     | \$13,419                                | \$6,847         | \$5,087        | \$25,352     |
| Second Home Property Tax         \$12,200         \$12,200         \$1,214         \$371         \$13,71  |                  | Second Home Maintenance  | \$19,961     | \$19,961                                | \$7,417         | \$7,641        | \$35,019     |
| Second Home Purchase Fee         \$4,983         \$4,983         \$496         \$151         \$5,   |                  | Second Home Property Tax | \$12,200     | \$12,200                                | \$1,214         | \$371          | \$13,785     |
|   |                  | Second Home Purchase Fee | \$4,983      | \$4,983                                 | \$496           | \$151          | \$5,630      |
|   |                  | Real Estate Commissions  | \$7,679      | \$7,679                                 | \$2,195         | \$1,748        | \$11,622     |
|   |                  |                          | \$8,134,905  | \$3,764,007                             | \$1,404,954     | \$1,594,280    | \$6,763,242  |
| <b>Total</b> \$8,956,605 \$4,374,787 \$1,616,393 \$1,832,572 \$7,823,   | Total            |                          | \$8,956,605  | \$4,374,787                             | \$1,616,393     | \$1,832,572    | \$7,823,752  |

Table 119. Total Value-Added Generated in West Florida from Marine Recreational Fishing in 2006 (in thousands of dollars)

| Impact Type  | thousands of doi | WFL                      | Expenditures | Direct Impact | Indirect Impact | Induced Impact | Total Impact |
|--|------------------|--------------------------|--------------|---------------|-----------------|----------------|--------------|
| Trip Impacts   | Impact Type      |                          |              |               |                 |                |              |
| Public Transportation  |                  |                          | , ,,,,,,,    | + -, -        | * - 7-          | + -,           | , ,,,        |
| Auto Rental  |                  | •                        | \$11.363     | \$6.485       | \$2.076         | \$3,211        | \$11,772     |
| Food from Grocery Stores   \$10.5,697   \$24,130   \$8,916   \$10,516   \$43,566   Food from Restaurants   \$89,260   \$45,091   \$15,903   \$20,922   \$81,911   \$16,003   \$20,922   \$81,911   \$16,003   \$20,922   \$81,911   \$16,003   \$10,829   \$14,366   \$65,64   \$60,44   \$10,829   \$14,366   \$65,64   \$60,44   \$60,44   \$60,44   \$10,829   \$14,366   \$65,64   \$60,44     |                  |                          |              |               |                 |                |              |
| Food from Restaurants  |                  |                          |              |               |                 |                |              |
| Lodging   \$158.445   \$94.051   \$22,803   \$37,181   \$164,035     Boat Fuel   \$99.959   \$40,450   \$10,829   \$14,366   \$55,548     Boat & Equipment Rental   \$472   \$292   \$89   \$112   \$493     Charter Fees   \$55,382   \$34,918   \$10,579   \$13,424   \$55,948     Charter Grew Tips   \$1,964   \$1,216   \$368   \$14,426   \$55,944   \$19,94     Charter Grew Tips   \$1,964   \$1,216   \$368   \$442   \$55,944   \$19,94     Access & Parking   \$20,748   \$11,490   \$4,462   \$4,792   \$20,744     Bait   \$33,152   \$9,979   \$4,460   \$5,477   \$19,91     Ice   \$7,871   \$2,016   \$789   \$877   \$3,86     Tackle Used on Trip   \$37,244   \$12,500   \$4,118   \$5,571   \$22,16     Tournament Fees   \$2,276   \$1,410   \$427   \$543   \$2,38     Gifts and Souvenirs   \$4,270   \$1,249   \$224   \$533   \$2,000     Trip Total   \$821,700   \$361,294   \$117,269   \$145,818   \$623,944     Other Gear   \$276,412   \$80,566   \$32,042   \$39,941   \$180,000     Other Gear   \$276,412   \$50,566   \$32,042   \$39,411   \$15,677   \$22,161     Gamping Equipment   \$38,120   \$5,846   \$3,612   \$3,799   \$13,256     Glothing   \$125,096   \$22,772   \$13,824   \$14,020   \$50,616     Taxidermy   \$17,321   \$6,300   \$5,843   \$4,555   \$16,755     Glothing   \$125,096   \$22,772   \$13,824   \$14,020   \$50,616     Taxidermy   \$17,321   \$6,300   \$5,843   \$4,555   \$16,755     Glub Dues   \$28,335   \$17,548   \$5,317   \$6,732   \$29,998     License Fees   \$94,150   \$94,150   \$0,000   \$104,460   \$198,611     New Boat Purchase   \$3,985,795   \$718,412   \$240,746   \$322,437   \$1,281,594     Used Cance Purchase   \$3,985,795   \$718,412   \$240,746   \$322,437   \$1,281,594     Used Accessory Purchase   \$3,985,795   \$718,412   \$240,746   \$322,437   \$1,281,594     Used Accessory Purchase   \$3,985,795   \$718,412   \$240,746   \$322,437   \$1,281,594     Used Accessory Purchase   \$3,985,795   \$718,412   \$240,746   \$322,437   \$1,281,594     Used Cance Purchase   \$3,985,795   \$718,412   \$240,746   \$322,437   \$1,281,594     Used Accessory Purchase   \$50,005   \$3,536   \$3,578   \$511,784     Boat Storage   \$30,265   \$35,777   |                  |                          |              |               |                 |                | \$81,916     |
| Boat Fuel   \$99,959   \$40,450   \$10,829   \$14,266   \$55,546   \$12,000   \$12,000   \$13,442   \$58,940   \$112   \$490   \$112   \$490   \$112   \$490   \$140,000   \$13,442   \$58,940   \$112,000   \$13,442   \$58,940   \$112,000   \$13,442   \$58,940   \$116,000   \$13,442   \$58,940   \$16,000   \$16,000   \$15,000   \$13,442   \$58,940   \$16,00                  |                  |                          |              |               |                 |                |              |
| Boat & Equipment Rental   \$472   \$292   \$89   \$112   \$430   |                  |                          |              |               |                 |                |              |
| Charter Fees   |                  |                          |              | . ,           |                 | . ,            | \$493        |
| Charter Crew Tips  |                  |                          |              |               | *               | *              |              |
| Catch Processing   \$186   \$115   \$35   \$44   \$19.     Access & Parking   \$20,748   \$11,490   \$4,462   \$4,792   \$20,748     Bait   \$38,152   \$59,979   \$4,460   \$55,477   \$19,917     Ice   \$7,871   \$2,016   \$789   \$877   \$3,961     Tackle Used on Trip   \$37,244   \$12,500   \$4,118   \$5,571   \$22,188     Tournament Fees   \$2,276   \$1,410   \$427   \$543   \$2,380     Gifts and Souvenirs   \$4,270   \$1,249   \$224   \$533   \$2,000     Trip Total   \$821,700   \$361,294   \$117,269   \$145,381   \$623,945     Tackle   \$330,387   \$806,440   \$38,298   \$39,341   \$36,075     Rods & Reels   \$530,945   \$97,129   \$61,547   \$63,167   \$221,845     Camping Equipment   \$38,120   \$5,846   \$3,612   \$3,799   \$13,255     Binnoculars   \$11,124   \$5,401   \$1,570   \$2,151   \$9,122     Clothing   \$125,096   \$22,772   \$13,824   \$14,020   \$50,846     Taxidermy   \$17,321   \$5,300   \$55,843   \$4,555   \$16,756     Magazine Subscriptions   \$54,235   \$9,564   \$51,124   \$4,929   \$19,516     Club Dues   \$28,335   \$17,546   \$53,17   \$6,732   \$29,959     License Fees   \$94,150   \$94,150   \$0   \$104,460   \$198,610     New Boat Purchase   \$3,985,795   \$718,412   \$240,746   \$322,437   \$1,2816     New Canoe Purchase   \$3,985,795   \$718,412   \$240,746   \$322,437   \$1,2816     New Canoe Purchase   \$3,985,795   \$718,412   \$240,746   \$322,437   \$1,2816     New Canoe Purchase   \$3,985,795   \$718,412   \$240,746   \$322,437   \$1,2816     New Canoe Purchase   \$3,985,795   \$718,412   \$240,746   \$322,437   \$1,2816     New Accessory Purchase   \$3,985,795   \$89,490   \$88,723   \$249,979     Used Gance Purchase   \$30,233   \$26,779   \$14,879   \$14,955   \$56,641     Boat Hourance   \$253,728   \$99,759   \$89,490   \$88,723   \$249,979     Boat Homeroe   \$303,233   \$26,679   \$34,455   \$319,500     New Vehicle Purchase   \$74,589   \$74,589   \$0   \$35,231   \$109,826     Boat Homeroe   \$303,233   \$26,679   \$24,474   \$15,862   \$36,671     Vehicle Insurance   \$36,541   \$26,679   \$24,474   \$15,862   \$36,671     Vehicle Insurance   \$36,541   \$26,679   \$24,474   \$15,862   \$36,671     Vehic   |                  |                          |              |               |                 |                |              |
| Access & Parking   \$20,748   \$11,490   \$4,462   \$4,792   \$20,748   Bait   \$38,152   \$9,979   \$4,460   \$5,477   \$19,911   Ice   \$7,871   \$2,016   \$789   \$877   \$3,682   \$14,000   \$4,118   \$5,571   \$2,216   \$70,000   \$4,118   \$5,571   \$2,216   \$14,000   \$4,118   \$5,571   \$2,218   \$14,000   \$4,118   \$5,571   \$2,218   \$14,000   \$4,118   \$5,571   \$2,218   \$14,000   \$2,238   \$2,380 |                  |                          |              |               |                 |                |              |
| Bait   |                  |                          |              |               |                 |                |              |
| Ice  |                  |                          |              |               |                 | . ,            |              |
| Tackle Used on Trip  |                  |                          |              | . ,           |                 | . ,            |              |
| Tournament Fees  |                  |                          |              |               |                 |                |              |
| Gifts and Souvenirs  |                  |                          |              |               |                 |                |              |
| Trip Total   |                  |                          |              |               |                 |                |              |
| Tackle   |                  |                          |              |               |                 |                |              |
| Rods & Reels   \$530,945   \$97,129   \$61,547   \$63,167   \$221,842     Other Gear   \$276,412   \$50,566   \$32,042   \$32,876   \$115,462     Camping Equipment   \$38,120   \$5,846   \$3,612   \$3,799   \$13,265     Binnoculars   \$11,124   \$5,401   \$1,570   \$2,151   \$9,122     Clothing   \$125,096   \$22,772   \$13,824   \$14,020   \$50,611     Taxidermy   \$17,321   \$6,360   \$5,843   \$4,555   \$16,755     Magazine Subscriptions   \$54,235   \$9,564   \$5,124   \$4,929   \$19,617     Club Dues   \$28,335   \$17,548   \$5,317   \$6,732   \$29,598     License Fees   \$94,150   \$94,150   \$0   \$104,460   \$198,611     New Boat Purchase   \$3,985,795   \$718,412   \$240,746   \$322,437   \$1,281,594     Used Boat Purchase   \$1,7684   \$11,756   \$3,210   \$5,238   \$20,200     New Cance Purchase   \$2,396   \$432   \$145   \$1195   \$777     Used Cance Purchase   \$50   \$0   \$0   \$0   \$3,333     Used Accessory Purchase   \$540,015   \$182,797   \$91,079   \$99,462   \$373,333     Used Accessory Purchase   \$20,85   \$1,386   \$378   \$617   \$2,385     Boat Insurance   \$253,728   \$98,759   \$89,490   \$58,723   \$246,977     Boat Maintenance   \$303,233   \$26,779   \$14,879   \$14,985   \$56,647     Boat Registration   \$74,589   \$74,589   \$0   \$35,231   \$109,820     Boat Storage   \$20,265   \$5,577   \$5,718   \$4,091   \$16,386     Boat Purchase   \$81,790   \$52,128   \$16,613   \$23,162   \$91,900     New Vehicle Purchase   \$732,470   \$24,609   \$22,428   \$16,855   \$63,892     Used Vehicle Purchase   \$16,407   \$10,907   \$2,978   \$4,859   \$18,74     Vehicle Maintenance   \$234,826   \$107,419   \$36,297   \$53,823   \$197,538     Second Home Purchase   \$20,289   \$70,361   \$48,217   \$74,973   \$166,55     Second Home Purchase   \$20,293   \$70,361   \$48,217   \$74,973   \$166,55   \$80,409   \$15,300   \$10,66   \$7,758   \$80,000   \$10,000   | Durable Impacts  |                          |              |               |                 |                |              |
| Other Gear         \$276,412         \$50,566         \$32,042         \$32,876         \$115,485           Camping Equipment         \$38,120         \$5,846         \$3,612         \$3,799         \$13,255           Binnoculars         \$11,124         \$5,401         \$1,570         \$2,151         \$9,122           Clothing         \$125,096         \$22,772         \$13,824         \$14,020         \$50,616           Taxidermy         \$17,321         \$6,360         \$5,843         \$4,555         \$16,755           Magazine Subscriptions         \$42,235         \$9,564         \$5,124         \$4,929         \$19,611           Club Dues         \$28,335         \$17,548         \$5,317         \$6,732         \$29,596           License Fees         \$94,150         \$94,150         \$0         \$104,460         \$198,611           New Boat Purchase         \$3,985,795         \$718,412         \$240,746         \$322,437         \$1,281,594           Used Boat Purchase         \$17,684         \$11,756         \$3,210         \$5,238         \$20,20-           New Cance Purchase         \$2,395         \$432         \$145         \$195         \$77           Used Cance Purchase         \$56,015         \$182,797         \$91,079 <th< th=""><th>2 a. a.s.opaoto</th><th></th><th></th><th></th><th></th><th></th><th></th></th<>   | 2 a. a.s.opaoto  |                          |              |               |                 |                |              |
| Camping Equipment         \$38,120         \$5,846         \$3,612         \$3,799         \$12,55           Binnoculars         \$11,124         \$5,401         \$1,570         \$2,151         \$9,122           Clothing         \$125,096         \$22,772         \$13,824         \$14,020         \$50,614           Taxidermy         \$17,321         \$6,360         \$5,843         \$4,555         \$16,756           Magazine Subscriptions         \$54,235         \$9,564         \$5,124         \$4,929         \$19,617           Club Dues         \$28,335         \$17,548         \$5,317         \$6,732         \$29,594           License Fees         \$94,150         \$94,150         \$0         \$104,460         \$198,610           New Boat Purchase         \$3,985,795         \$718,412         \$240,746         \$322,437         \$1,281,594           Used Boat Purchase         \$17,684         \$11,756         \$3,210         \$5,238         \$20,20-           New Accessory Purchase         \$2,396         \$432         \$145         \$195         \$77           Used Canoe Purchase         \$56,015         \$182,797         \$91,079         \$99,462         \$373,333           Used Accessory Purchase         \$2,085         \$1,386         \$378   |                  |                          |              |               |                 |                |              |
| Binnoculars  |                  |                          |              |               |                 |                |              |
| Clothing   |                  |                          |              |               |                 |                |              |
| Taxidermy  |                  |                          |              | . ,           |                 | . ,            |              |
| Magazine Subscriptions   |                  |                          |              | . ,           |                 |                |              |
| Club Dues         \$28,335         \$17,548         \$5,317         \$6,732         \$29,596           License Fees         \$94,150         \$94,150         \$0         \$104,460         \$198,610           New Boat Purchase         \$3,985,795         \$718,412         \$240,746         \$322,437         \$1,281,594           Used Boat Purchase         \$17,684         \$11,756         \$3,210         \$5,238         \$20,204           New Canoe Purchase         \$2,396         \$432         \$145         \$195         \$777           Used Canoe Purchase         \$0         \$0         \$0         \$0         \$0         \$70           New Accessory Purchase         \$2,085         \$1,386         \$378         \$617         \$2,386           Used Accessory Purchase         \$2,085         \$1,386         \$378         \$617         \$2,388           Boat Insurance         \$253,728         \$98,759         \$89,490         \$58,723         \$246,972           Boat Maintenance         \$303,233         \$26,779         \$14,879         \$14,985         \$56,644           Boat Storage         \$20,265         \$5,577         \$6,718         \$4,091         \$16,386           Boat Purchase Fees         \$81,790         \$52,128         \$16,613<  |                  |                          |              |               |                 |                |              |
| License Fees   |                  |                          |              |               |                 |                |              |
| New Boat Purchase         \$3,985,795         \$718,412         \$240,746         \$322,437         \$1,281,594           Used Boat Purchase         \$17,684         \$11,756         \$3,210         \$5,238         \$20,204           New Canoe Purchase         \$2,396         \$432         \$145         \$195         \$77           Used Canoe Purchase         \$0         \$0         \$0         \$0         \$0           New Accessory Purchase         \$546,015         \$182,797         \$91,079         \$99,462         \$373,333           Used Accessory Purchase         \$2,085         \$1,386         \$378         \$617         \$2,382           Boat Insurance         \$253,728         \$98,759         \$89,490         \$58,723         \$246,972           Boat Registration         \$74,589         \$74,589         \$0         \$35,231         \$109,826           Boat Storage         \$20,265         \$5,577         \$6,718         \$4,091         \$16,386           Boat Purchase Fees         \$81,790         \$52,128         \$16,613         \$23,162         \$91,903           New Vehicle Purchase         \$16,407         \$10,907         \$2,978         \$4,859         \$18,744           Vehicle Insurance         \$68,541         \$26,678         \$24  |                  |                          |              |               |                 |                |              |
| Used Boat Purchase         \$17,684         \$11,756         \$3,210         \$5,238         \$20,204           New Canoe Purchase         \$2,396         \$432         \$145         \$195         \$777           Used Canoe Purchase         \$0         \$  |                  |                          |              |               |                 |                |              |
| New Canoe Purchase   |                  |                          |              |               |                 |                | \$20,204     |
| Used Canoe Purchase  |                  |                          |              | \$432         | \$145           | \$195          | \$771        |
| New Accessory Purchase         \$546,015         \$182,797         \$91,079         \$99,462         \$373,338           Used Accessory Purchase         \$2,085         \$1,386         \$378         \$617         \$2,382           Boat Insurance         \$253,728         \$98,759         \$89,490         \$58,723         \$246,972           Boat Maintenance         \$303,233         \$26,779         \$14,879         \$14,985         \$56,642           Boat Registration         \$74,589         \$74,589         \$0         \$35,231         \$109,826           Boat Storage         \$20,265         \$5,577         \$6,718         \$4,091         \$16,386           Boat Purchase Fees         \$81,790         \$52,128         \$16,613         \$23,162         \$91,903           New Vehicle Purchase         \$732,470         \$24,609         \$22,428         \$16,855         \$63,892           Used Vehicle Purchase         \$16,407         \$10,907         \$2,978         \$4,859         \$18,744           Vehicle Insurance         \$68,541         \$26,678         \$24,174         \$15,862         \$66,715           Vehicle Purchase Fees         \$28,423         \$18,115         \$5,773         \$8,074         \$31,966           New Home Purchase         \$202,293  |                  |                          |              |               |                 |                | \$0          |
| Used Accessory Purchase         \$2,085         \$1,386         \$378         \$617         \$2,382           Boat Insurance         \$253,728         \$98,759         \$89,490         \$58,723         \$246,972           Boat Maintenance         \$303,233         \$26,779         \$14,879         \$14,985         \$56,642           Boat Registration         \$74,589         \$74,589         \$0         \$35,231         \$109,820           Boat Purchase Fees         \$20,265         \$5,577         \$6,718         \$4,091         \$16,386           Boat Purchase Fees         \$81,790         \$52,128         \$16,613         \$23,162         \$91,903           New Vehicle Purchase         \$732,470         \$24,609         \$22,428         \$16,855         \$63,892           Used Vehicle Purchase         \$16,407         \$10,907         \$2,978         \$4,859         \$18,744           Vehicle Insurance         \$68,541         \$26,678         \$24,174         \$15,862         \$66,715           Vehicle Maintenance         \$234,826         \$107,419         \$36,297         \$53,823         \$197,536           Vehicle Purchase Fees         \$22,423         \$18,115         \$5,773         \$8,074         \$31,966           Second Home Insurance         \$13,419 <th></th> <th></th> <th></th> <th></th> <th></th> <th></th> <th></th>  |                  |                          |              |               |                 |                |              |
| Boat Insurance         \$253,728         \$98,759         \$89,490         \$58,723         \$246,972           Boat Maintenance         \$303,233         \$26,779         \$14,879         \$14,985         \$56,643           Boat Registration         \$74,589         \$74,589         \$0         \$35,231         \$109,820           Boat Storage         \$20,265         \$5,577         \$6,718         \$4,091         \$16,386           Boat Purchase Fees         \$81,790         \$52,128         \$16,613         \$23,162         \$91,903           New Vehicle Purchase         \$732,470         \$24,609         \$22,428         \$16,855         \$63,892           Used Vehicle Purchase         \$16,407         \$10,907         \$2,978         \$4,859         \$18,744           Vehicle Maintenance         \$68,541         \$26,678         \$24,174         \$15,862         \$66,715           Vehicle Maintenance         \$234,826         \$107,419         \$36,297         \$53,823         \$197,536           Vehicle Purchase Fees         \$224,423         \$18,115         \$5,773         \$8,074         \$31,965           New Home Purchase         \$202,293         \$70,361         \$48,217         \$47,973         \$166,552           Second Home Insurance         \$13,419 </th <th></th> <th></th> <th></th> <th></th> <th></th> <th></th> <th>\$2,382</th>  |                  |                          |              |               |                 |                | \$2,382      |
| Boat Maintenance         \$303,233         \$26,779         \$14,879         \$14,985         \$56,643           Boat Registration         \$74,589         \$74,589         \$0         \$35,231         \$109,820           Boat Storage         \$20,265         \$5,577         \$6,718         \$4,091         \$16,386           Boat Purchase Fees         \$81,790         \$52,128         \$16,613         \$23,162         \$91,903           New Vehicle Purchase         \$732,470         \$24,609         \$22,428         \$16,855         \$63,892           Used Vehicle Purchase         \$16,407         \$10,907         \$2,978         \$4,859         \$18,744           Vehicle Insurance         \$66,541         \$26,678         \$24,174         \$15,862         \$66,715           Vehicle Maintenance         \$234,826         \$107,419         \$36,297         \$53,823         \$197,536           Vehicle Purchase Fees         \$28,423         \$18,115         \$5,773         \$8,074         \$31,966           Second Home Purchase         \$202,293         \$70,361         \$48,217         \$47,973         \$166,557           Second Home Maintenance         \$19,961         \$6,818         \$3,831         \$4,663         \$15,312           Second Home Property Tax         \$1  |                  |                          |              |               |                 |                | \$246,972    |
| Boat Registration         \$74,589         \$74,589         \$0         \$35,231         \$109,820           Boat Storage         \$20,265         \$5,577         \$6,718         \$4,091         \$16,386           Boat Purchase Fees         \$81,790         \$52,128         \$16,613         \$23,162         \$91,903           New Vehicle Purchase         \$732,470         \$24,609         \$22,428         \$16,855         \$63,892           Used Vehicle Purchase         \$16,407         \$10,907         \$2,978         \$4,859         \$18,744           Vehicle Insurance         \$66,541         \$26,678         \$24,174         \$15,862         \$66,715           Vehicle Maintenance         \$234,826         \$107,419         \$36,297         \$53,823         \$197,536           Vehicle Purchase Fees         \$28,423         \$18,115         \$5,773         \$8,074         \$31,966           New Home Purchase         \$202,293         \$70,361         \$48,217         \$47,973         \$166,557           Second Home Insurance         \$13,419         \$5,223         \$4,733         \$3,105         \$13,066           Second Home Property Tax         \$12,200         \$10,894         \$675         \$226         \$11,796           Second Home Purchase Fee         \$4,983  |                  |                          |              |               |                 |                | \$56,643     |
| Boat Storage         \$20,265         \$5,577         \$6,718         \$4,091         \$16,386           Boat Purchase Fees         \$81,790         \$52,128         \$16,613         \$23,162         \$91,903           New Vehicle Purchase         \$732,470         \$24,609         \$22,428         \$16,855         \$63,892           Used Vehicle Purchase         \$16,407         \$10,907         \$2,978         \$4,859         \$18,744           Vehicle Insurance         \$68,541         \$26,678         \$24,174         \$15,862         \$66,715           Vehicle Maintenance         \$234,826         \$107,419         \$36,297         \$53,823         \$197,536           Vehicle Purchase Fees         \$28,423         \$18,115         \$5,773         \$8,074         \$31,962           Vehicle Purchase         \$202,293         \$70,361         \$48,217         \$47,973         \$166,557           Second Home Insurance         \$13,419         \$5,223         \$4,733         \$3,105         \$13,066           Second Home Maintenance         \$19,961         \$6,818         \$3,831         \$4,663         \$15,312           Second Home Property Tax         \$12,200         \$10,894         \$675         \$226         \$11,796           Second Home Purchase Fee  |                  |                          |              |               | \$0             | \$35,231       | \$109,820    |
| Boat Purchase Fees         \$81,790         \$52,128         \$16,613         \$23,162         \$91,903           New Vehicle Purchase         \$732,470         \$24,609         \$22,428         \$16,855         \$63,892           Used Vehicle Purchase         \$16,407         \$10,907         \$2,978         \$4,859         \$18,744           Vehicle Insurance         \$68,541         \$26,678         \$24,174         \$15,862         \$66,715           Vehicle Maintenance         \$234,826         \$107,419         \$36,297         \$53,823         \$197,536           Vehicle Purchase Fees         \$22,423         \$18,115         \$5,773         \$8,074         \$31,962           New Home Purchase         \$202,293         \$70,361         \$48,217         \$47,973         \$166,557           Second Home Insurance         \$13,419         \$5,223         \$4,733         \$3,105         \$13,066           Second Home Property Tax         \$12,200         \$10,894         \$675         \$226         \$11,796           Second Home Purchase Fee         \$4,983         \$4,450         \$276         \$92         \$4,818           Real Estate Commissions         \$7,679         \$5,389         \$1,303         \$1,066         \$7,758           Total Annual         \$8,134,9  |                  |                          | \$20,265     | \$5,577       | \$6,718         | \$4,091        | \$16,386     |
| Used Vehicle Purchase         \$16,407         \$10,907         \$2,978         \$4,859         \$18,744           Vehicle Insurance         \$68,541         \$26,678         \$24,174         \$15,862         \$66,715           Vehicle Maintenance         \$234,826         \$107,419         \$36,297         \$53,823         \$197,536           Vehicle Purchase Fees         \$28,423         \$18,115         \$5,773         \$8,074         \$31,962           New Home Purchase         \$202,293         \$70,361         \$44,217         \$47,973         \$166,557           Second Home Insurance         \$13,419         \$5,223         \$4,733         \$3,105         \$13,066           Second Home Maintenance         \$19,961         \$6,818         \$3,831         \$4,663         \$15,312           Second Home Property Tax         \$12,200         \$10,894         \$675         \$226         \$11,796           Second Home Purchase Fee         \$4,983         \$4,450         \$276         \$92         \$4,816           Real Estate Commissions         \$7,679         \$5,389         \$1,303         \$1,066         \$7,758           Total Annual         \$8,134,905         \$1,833,251         \$781,121         \$996,770         \$3,611,142   |                  |                          | \$81,790     | \$52,128      | \$16,613        | \$23,162       | \$91,903     |
| Used Vehicle Purchase         \$16,407         \$10,907         \$2,978         \$4,859         \$18,744           Vehicle Insurance         \$68,541         \$26,678         \$24,174         \$15,862         \$66,715           Vehicle Maintenance         \$234,826         \$107,419         \$36,297         \$53,823         \$197,536           Vehicle Purchase Fees         \$28,423         \$18,115         \$5,773         \$8,074         \$31,962           New Home Purchase         \$202,293         \$70,361         \$44,217         \$47,973         \$166,557           Second Home Insurance         \$13,419         \$5,223         \$4,733         \$3,105         \$13,066           Second Home Maintenance         \$19,961         \$6,818         \$3,831         \$4,663         \$15,312           Second Home Property Tax         \$12,200         \$10,894         \$675         \$226         \$11,796           Second Home Purchase Fee         \$4,983         \$4,450         \$276         \$92         \$4,816           Real Estate Commissions         \$7,679         \$5,389         \$1,303         \$1,066         \$7,758           Total Annual         \$8,134,905         \$1,833,251         \$781,121         \$996,770         \$3,611,142   |                  |                          |              |               |                 |                | \$63,892     |
| Vehicle Insurance         \$68,541         \$26,678         \$24,174         \$15,862         \$66,715           Vehicle Maintenance         \$234,826         \$107,419         \$36,297         \$53,823         \$197,536           Vehicle Purchase Fees         \$28,423         \$18,115         \$5,773         \$8,074         \$31,962           New Home Purchase         \$202,293         \$70,361         \$48,217         \$47,973         \$166,557           Second Home Insurance         \$13,419         \$5,223         \$4,733         \$3,105         \$13,066           Second Home Maintenance         \$19,961         \$6,818         \$3,831         \$4,663         \$15,312           Second Home Property Tax         \$12,200         \$10,894         \$675         \$226         \$11,796           Second Home Purchase Fee         \$4,983         \$4,450         \$276         \$92         \$4,816           Real Estate Commissions         \$7,679         \$5,389         \$1,303         \$1,066         \$7,758           Total Annual         \$8,134,905         \$1,833,251         \$781,121         \$996,770         \$3,611,142  |                  |                          |              | \$10,907      |                 |                | \$18,744     |
| Vehicle Maintenance         \$234,826         \$107,419         \$36,297         \$53,823         \$197,536           Vehicle Purchase Fees         \$28,423         \$18,115         \$5,773         \$8,074         \$31,962           New Home Purchase         \$202,293         \$70,361         \$48,217         \$47,973         \$166,557           Second Home Insurance         \$13,419         \$5,223         \$4,733         \$3,105         \$13,060           Second Home Maintenance         \$19,961         \$6,818         \$3,831         \$4,663         \$15,312           Second Home Property Tax         \$12,200         \$10,894         \$675         \$226         \$11,796           Second Home Purchase Fee         \$4,983         \$4,450         \$276         \$92         \$4,818           Real Estate Commissions         \$7,679         \$5,389         \$1,303         \$1,066         \$7,758           Total Annual         \$8,134,905         \$1,833,251         \$781,121         \$996,770         \$3,611,142   |                  |                          |              |               |                 |                | \$66,715     |
| Vehicle Purchase Fees         \$28,423         \$18,115         \$5,773         \$8,074         \$31,962           New Home Purchase         \$202,293         \$70,361         \$48,217         \$47,973         \$166,557           Second Home Insurance         \$13,419         \$5,223         \$4,733         \$3,105         \$13,060           Second Home Maintenance         \$19,961         \$6,818         \$3,831         \$4,663         \$15,312           Second Home Property Tax         \$12,200         \$10,894         \$675         \$226         \$11,796           Second Home Purchase Fee         \$4,983         \$4,450         \$276         \$92         \$4,818           Real Estate Commissions         \$7,679         \$5,389         \$1,303         \$1,066         \$7,758           Total Annual         \$8,134,905         \$1,833,251         \$781,121         \$996,770         \$3,611,142   |                  |                          |              |               |                 |                | \$197,538    |
| Second Home Insurance         \$13,419         \$5,223         \$4,733         \$3,105         \$13,060           Second Home Maintenance         \$19,961         \$6,818         \$3,831         \$4,663         \$15,312           Second Home Property Tax         \$12,200         \$10,894         \$675         \$226         \$11,796           Second Home Purchase Fee         \$4,983         \$4,450         \$276         \$92         \$4,818           Real Estate Commissions         \$7,679         \$5,389         \$1,303         \$1,066         \$7,758           Total Annual         \$8,134,905         \$1,833,251         \$781,121         \$996,770         \$3,611,142   |                  | Vehicle Purchase Fees    | \$28,423     | \$18,115      | \$5,773         | \$8,074        | \$31,962     |
| Second Home Insurance         \$13,419         \$5,223         \$4,733         \$3,105         \$13,060           Second Home Maintenance         \$19,961         \$6,818         \$3,831         \$4,663         \$15,312           Second Home Property Tax         \$12,200         \$10,894         \$675         \$226         \$11,796           Second Home Purchase Fee         \$4,983         \$4,450         \$276         \$92         \$4,818           Real Estate Commissions         \$7,679         \$5,389         \$1,303         \$1,066         \$7,758           Total Annual         \$8,134,905         \$1,833,251         \$781,121         \$996,770         \$3,611,142   |                  |                          | \$202,293    | \$70,361      | \$48,217        | \$47,973       | \$166,551    |
| Second Home Property Tax         \$12,200         \$10,894         \$675         \$226         \$11,796           Second Home Purchase Fee         \$4,983         \$4,450         \$276         \$92         \$4,818           Real Estate Commissions         \$7,679         \$5,389         \$1,303         \$1,066         \$7,758           Total Annual         \$8,134,905         \$1,833,251         \$781,121         \$996,770         \$3,611,142   |                  |                          | \$13,419     | \$5,223       |                 | \$3,105        | \$13,060     |
| Second Home Property Tax         \$12,200         \$10,894         \$675         \$226         \$11,796           Second Home Purchase Fee         \$4,983         \$4,450         \$276         \$92         \$4,818           Real Estate Commissions         \$7,679         \$5,389         \$1,303         \$1,066         \$7,758           Total Annual         \$8,134,905         \$1,833,251         \$781,121         \$996,770         \$3,611,142   |                  | Second Home Maintenance  | \$19,961     | \$6,818       | \$3,831         | \$4,663        | \$15,312     |
| Real Estate Commissions         \$7,679         \$5,389         \$1,303         \$1,066         \$7,758           Total Annual         \$8,134,905         \$1,833,251         \$781,121         \$996,770         \$3,611,142   |                  |                          |              | \$10,894      |                 | \$226          | \$11,796     |
| Real Estate Commissions         \$7,679         \$5,389         \$1,303         \$1,066         \$7,758           Total Annual         \$8,134,905         \$1,833,251         \$781,121         \$996,770         \$3,611,142   |                  | Second Home Purchase Fee | \$4,983      | \$4,450       | \$276           | \$92           | \$4,818      |
| <b>Total Annual</b> \$8,134,905 \$1,833,251 \$781,121 \$996,770 \$3,611,142  |                  | Real Estate Commissions  |              | \$5,389       | \$1,303         | \$1,066        | \$7,758      |
|  |                  |                          |              |               |                 |                | \$3,611,142  |
|  | Total            |                          |              |               |                 | \$1,142,152    | \$4,235,087  |

Table 120. Total Income Generated in West Florida from Marine Recreational Fishing in 2006 (in thousands of dollars)

| oi dollars)     | WFL   | Expenditures  | Direct Impact   | Indirect Impact   | Induced Impact  | Total Impact   |
|-----------------|---|---|---|---|---|--|
| Impact Type     | Impact Category   | \$181,586   | \$38,460  |   | \$14,062  | \$65,177   |
| Trip Impacts    | Private Transportation  | , ,,,,,,,   | ¥ ,   | ,   | * ,   | , ,  |
|                 | Public Transportation   | \$11,363  | \$4,850   | \$1,392   | \$1,727   | \$7,968  |
|                 | Auto Rental   | \$5,816   | \$1,286   | \$979   | \$624   | \$2,888  |
|                 | Food from Grocery Stores  | \$105,697   | \$14,960  | \$5,621   | \$5,650   | \$26,231   |
|                 | Food from Restaurants   | \$89,269  | \$31,767  | \$9,122   | \$11,247  | \$52,137   |
|                 | Lodging   | \$158,445   | \$53,007  | \$19,632  | \$19,994  | \$92,633   |
|                 | Boat Fuel   | \$99,959  | \$21,171  | \$6,967   | \$7,715   | \$35,853   |
|                 | Boat & Equipment Rental   | \$472   | \$164   | \$56  | \$60  | \$280  |
|                 | Charter Fees  | \$56,382  | \$19,632  | \$6,666   | \$7,225   | \$33,523   |
|                 | Charter Crew Tips   | \$1,964   | \$684   | \$232   | \$252   | \$1,168  |
|                 | Catch Processing  | \$186   | \$65  | \$22  | \$24  | \$110  |
|                 | Access & Parking  | \$20,748  | \$6,414   | \$2,975   | \$2,574   | \$11,963   |
|                 | Bait  | \$38,152  | \$7,709   | \$2,938   | \$2,942   | \$13,588   |
|                 | lce   | \$7,871   | \$1,235   | \$487   | \$471   | \$2,192  |
|                 | Tackle Used on Trip   | \$37,244  | \$8,351   | \$2,584   | \$2,993   | \$13,929   |
|                 | Tournament Fees   | \$2,276   | \$793   | \$269   | \$292   | \$1,354  |
|                 | Gifts and Souvenirs   | \$4,270   | \$900   | \$139   | \$286   | \$1,325  |
|                 | Trip Total  | \$821,700   | \$211,447   | \$72,735  | \$78,139  | \$362,320  |
| Durable Impacts | Tackle  | \$330,387   | \$51,175  | \$24,658  | \$21,130  | \$96,963   |
| - u. u.s.opuoto | Rods & Reels  | \$530,945   | \$82,241  | \$39,626  | \$33,920  | \$155,788  |
| l               | Other Gear  | \$276,412   | \$42,815  | \$20,630  | \$17,653  | \$81,098   |
| l               | Camping Equipment   | \$38,120  | \$5,134   | \$2,294   | \$2,042   | \$9,471  |
| l               | Binnoculars   | \$11,124  | \$3,111   | \$1,046   | \$1,155   | \$5,312  |
| l               | Clothing  | \$125,096   | \$18,947  | \$8,412   | \$7,529   | \$34,888   |
| l               | Taxidermy   | \$17,321  | \$5,485   | \$3,299   | \$2,449   | \$11,232   |
| l               | Magazine Subscriptions  | \$54,235  | \$6,431   | \$3,198   | \$2,647   | \$12,277   |
| l               | Club Dues   | \$28,335  | \$9,866   | \$3,350   | \$3,616   | \$16,832   |
| l               | License Fees  | \$94,150  | \$86,339  | \$0   | \$79,131  | \$165,470  |
| i               | New Boat Purchase   | \$3,985,795   | \$484,227   | \$150,011   | \$173,102   | \$807,339  |
|                 | Used Boat Purchase  | \$17,684  | \$8,289   | \$1,986   | \$2,812   | \$13,088   |
| l               | New Canoe Purchase  | \$2,396   | \$291   | \$90  | \$105   | \$486  |
|                 | Used Canoe Purchase   | \$0   | \$0   | \$0   | \$0   | \$0  |
|                 | New Accessory Purchase  | \$546,015   | \$135,795   | \$59,799  | \$53,403  | \$248,997  |
|                 | Used Accessory Purchase   | \$2,085   | \$977   | \$234   | \$331   | \$1,543  |
|                 | Boat Insurance  | \$253,728   | \$65,927  | \$49,404  | \$31,528  | \$146,859  |
|                 | Boat Maintenance  | \$303,233   | \$20,064  | \$9,435   | \$8,045   | \$37,544   |
|                 | Boat Registration   | \$74,589  | \$68,401  | \$0   | \$19,149  | \$87,549   |
|                 | Boat Storage  | \$20,265  | \$2,900   | \$5,071   | \$2,197   | \$10,168   |
|                 | Boat Purchase Fees  | \$81,790  | \$34,144  | \$11,513  | \$12,435  | \$58,092   |
|                 | New Vehicle Purchase  | \$732,470   | \$17,845  | \$14,772  | \$9,056   | \$41,672   |
|                 |   |   |   |   |   |  |
|                 |   | \$16,407  | \$7,691   | \$1,843   | \$2,609   | \$12,142   |
|                 | Used Vehicle Purchase Vehicle Insurance   |   |   | \$1,843<br>\$13,346   | \$2,609<br>\$8,516  | \$12,142<br>\$39,671   |
|                 | Used Vehicle Purchase   | \$16,407  | \$7,691<br>\$17,809<br>\$82,210   |   |   |  |
|                 | Used Vehicle Purchase<br>Vehicle Insurance  | \$16,407<br>\$68,541  | \$17,809  | \$13,346  | \$8,516   | \$39,671   |
|                 | Used Vehicle Purchase<br>Vehicle Insurance<br>Vehicle Maintenance   | \$16,407<br>\$68,541<br>\$234,826   | \$17,809<br>\$82,210  | \$13,346<br>\$22,342  | \$8,516<br>\$28,930   | \$39,671<br>\$133,483  |
|                 | Used Vehicle Purchase Vehicle Insurance Vehicle Maintenance Vehicle Purchase Fees   | \$16,407<br>\$68,541<br>\$234,826<br>\$28,423   | \$17,809<br>\$82,210<br>\$11,866  | \$13,346<br>\$22,342<br>\$4,001   | \$8,516<br>\$28,930<br>\$4,338  | \$39,671<br>\$133,483<br>\$20,204<br>\$119,457                                       |
|                 | Used Vehicle Purchase Vehicle Insurance Vehicle Maintenance Vehicle Purchase Fees New Home Purchase   | \$16,407<br>\$68,541<br>\$234,826<br>\$28,423<br>\$202,293  | \$17,809<br>\$82,210<br>\$11,866<br>\$61,288                              | \$13,346<br>\$22,342<br>\$4,001<br>\$32,415   | \$8,516<br>\$28,930<br>\$4,338<br>\$25,754                                | \$39,671<br>\$133,483<br>\$20,204<br>\$119,457<br>\$7,766                            |
|                 | Used Vehicle Purchase Vehicle Insurance Vehicle Maintenance Vehicle Purchase Fees New Home Purchase Second Home Insurance   | \$16,407<br>\$68,541<br>\$234,826<br>\$28,423<br>\$202,293<br>\$13,419                                    | \$17,809<br>\$82,210<br>\$11,866<br>\$61,288<br>\$3,487                   | \$13,346<br>\$22,342<br>\$4,001<br>\$32,415<br>\$2,613                              | \$8,516<br>\$28,930<br>\$4,338<br>\$25,754<br>\$1,667                     | \$39,67'<br>\$133,483<br>\$20,204<br>\$119,457<br>\$7,766<br>\$11,605                |
|                 | Used Vehicle Purchase Vehicle Insurance Vehicle Maintenance Vehicle Purchase Fees New Home Purchase Second Home Insurance Second Home Maintenance   | \$16,407<br>\$68,541<br>\$234,826<br>\$28,423<br>\$202,293<br>\$13,419                                    | \$17,809<br>\$82,210<br>\$11,866<br>\$61,288<br>\$3,487<br>\$6,572        | \$13,346<br>\$22,342<br>\$4,001<br>\$32,415<br>\$2,613<br>\$2,529                   | \$8,516<br>\$28,930<br>\$4,338<br>\$25,754<br>\$1,667<br>\$2,504          | \$39,671<br>\$133,483<br>\$20,204<br>\$119,457<br>\$7,766<br>\$11,605                |
|                 | Used Vehicle Purchase Vehicle Insurance Vehicle Maintenance Vehicle Purchase Fees New Home Purchase Second Home Insurance Second Home Maintenance Second Home Property Tax                          | \$16,407<br>\$68,541<br>\$234,826<br>\$28,423<br>\$202,293<br>\$13,419<br>\$19,961<br>\$12,200            | \$17,809<br>\$82,210<br>\$11,866<br>\$61,288<br>\$3,487<br>\$6,572        | \$13,346<br>\$22,342<br>\$4,001<br>\$32,415<br>\$2,613<br>\$2,529<br>\$443          | \$8,516<br>\$28,930<br>\$4,338<br>\$25,754<br>\$1,667<br>\$2,504<br>\$121 | \$39,67'<br>\$133,483'<br>\$20,204'<br>\$119,457'<br>\$7,766'<br>\$11,605'<br>\$564' |
|                 | Used Vehicle Purchase Vehicle Insurance Vehicle Maintenance Vehicle Purchase Fees New Home Purchase Second Home Insurance Second Home Maintenance Second Home Property Tax Second Home Purchase Fee | \$16,407<br>\$68,541<br>\$234,826<br>\$28,423<br>\$202,293<br>\$13,419<br>\$19,961<br>\$12,200<br>\$4,983 | \$17,809<br>\$82,210<br>\$11,866<br>\$61,288<br>\$3,487<br>\$6,572<br>\$0 | \$13,346<br>\$22,342<br>\$4,001<br>\$32,415<br>\$2,613<br>\$2,529<br>\$443<br>\$181 | \$8,516<br>\$28,930<br>\$4,338<br>\$25,754<br>\$1,667<br>\$2,504<br>\$121 | \$39,671<br>\$133,483<br>\$20,204  |

Table 121. Total Employment Generated in West Florida from Marine Recreational Fishing in 2006 (employment is total jobs, expenditures are in thousands of dollars)

|                 | WFL                      | Expenditures | Direct Impact | Indirect Impact | Induced Impact | Total Impact |
|-----------------|--------------------------|--------------|---------------|-----------------|----------------|--------------|
| Impact Type     | Impact Category          | \$181,586    | 880           | 282             | 380            | 1,543        |
| Trip Impacts    | Private Transportation   |              |               |                 |                |              |
|                 | Public Transportation    | \$11,363     | 177           | 30              | 47             | 255          |
|                 | Auto Rental              | \$5,816      | 34            | 24              | 17             | 75           |
|                 | Food from Grocery Stores | \$105,697    | 498           | 130             | 153            | 781          |
|                 | Food from Restaurants    | \$89,269     | 1,633         | 231             | 304            | 2,169        |
|                 | Lodging                  | \$158,445    | 1,747         | 465             | 541            | 2,753        |
|                 | Boat Fuel                | \$99,959     | 484           | 155             | 209            | 848          |
|                 | Boat & Equipment Rental  | \$472        | 5             | 1               | 2              | 8            |
|                 | Charter Fees             | \$56,382     | 608           | 166             | 196            | 970          |
|                 | Charter Crew Tips        | \$1,964      | 21            | 6               | 7              | 34           |
|                 | Catch Processing         | \$186        | 2             | 1               | 1              | 3            |
|                 | Access & Parking         | \$20,748     | 189           | 68              | 70             | 326          |
|                 | Bait                     | \$38,152     | 417           | 63              | 80             | 559          |
|                 | lce                      | \$7,871      | 40            | 11              | 13             | 64           |
|                 | Tackle Used on Trip      | \$37,244     | 309           | 58              | 81             | 448          |
|                 | Tournament Fees          | \$2,276      |               | 7               | 8              | 39           |
|                 | Gifts and Souvenirs      | \$4,270      |               | 3               | 8              | 53           |
|                 | Trip Total               | \$821,700    |               | 1,700           | 2,115          | 10,927       |
| Durable Impacts | Tackle                   | \$330,387    | 812           | 494             | 571            | 1,878        |
| p               | Rods & Reels             | \$530,945    | 1,305         | 794             | 917            | 3,017        |
|                 | Other Gear               | \$276,412    | 679           | 414             | 477            | 1,570        |
|                 | Camping Equipment        | \$38,120     | 126           | 45              | 55             | 226          |
|                 | Binnoculars              | \$11,124     |               | 20              | 31             | 83           |
|                 | Clothing                 | \$125,096    |               | 169             | 204            | 888          |
|                 | Taxidermy                | \$17,321     | 232           | 120             | 66             |              |
|                 | Magazine Subscriptions   | \$54,235     | 109           | 66              | 72             | 246          |
|                 | Club Dues                | \$28,335     |               | 83              | 98             | 487          |
|                 | License Fees             | \$94,150     |               | 0               | 1,361          | 2,485        |
|                 | New Boat Purchase        | \$3,985,795  | 21,859        | 3,312           | 4.678          | 29.849       |
|                 | Used Boat Purchase       | \$17,684     | ·             | 45              | 76             | 276          |
|                 | New Canoe Purchase       | \$2,396      | 13            | 2               | 3              | 18           |
|                 | Used Canoe Purchase      | \$0          | 0             | 0               | 0              | (            |
|                 | New Accessory Purchase   | \$546,015    | 4,139         | 1,148           | 1.444          | 6,731        |
|                 | Used Accessory Purchase  | \$2,085      | 18            | 5               | 9              | 32           |
|                 | Boat Insurance           | \$253,728    |               | 900             | 852            | 2,798        |
|                 | Boat Maintenance         | \$303,233    |               | 184             | 217            | 823          |
|                 | Boat Registration        | \$74,589     | 890           | 0               | 510            | 1,400        |
|                 | Boat Storage             | \$20,265     | 38            | 94              | 59             | 192          |
|                 | Boat Purchase Fees       | \$81,790     | 488           | 274             | 336            | 1,098        |
|                 | New Vehicle Purchase     | \$732,470    | 173           | 308             | 245            | 725          |
|                 | Used Vehicle Purchase    | \$16,407     | 144           | 41              | 71             | 256          |
|                 | Vehicle Insurance        | \$68,541     | 283           | 243             | 230            | 756          |
|                 | Vehicle Maintenance      | \$234,826    | 3,045         | 543             | 783            | 4,371        |
|                 | Vehicle Purchase Fees    | \$28,423     |               | 95              | 117            | 382          |
|                 | New Home Purchase        | \$202,293    |               | 773             | 696            | 2,802        |
|                 | Second Home Insurance    | \$13,419     | 55            | 48              |                | 148          |
|                 | Second Home Maintenance  | \$19,961     | 142           | 58              | 68             | 268          |
|                 | Second Home Property Tax | \$12,200     | 0             | 11              | 3              | 14           |
|                 | Second Home Purchase Fee | \$4,983      | 0             | 4               | 1              |              |
|                 | Real Estate Commissions  | \$7,679      | 54            | 20              | 16             |              |
|                 | Total Annual             | \$8,134,905  | 39,704        | 10,314          |                | 64,330       |
| Total           | i otai ziiiiaai          | \$8,956,605  |               | 12,015          | 16,427         | 75,25        |

Table 122. Total Economic Impacts Generated in West Florida from Marine Recreational Fishing Trip Expenditures by Resident Status and Mode in 2006 (in thousands of dollars except employment is total jobs)

| <u> </u>       |                 |                        |                  |                       |                  |                   |
|----------------|-----------------|------------------------|------------------|-----------------------|------------------|-------------------|
| W              | FL              | Expenditures (\$1,000) | Output (\$1,000) | Value Added (\$1,000) | Income (\$1,000) | Employment (Jobs) |
| Fishing Mode   | Resident Status | \$20,222               | \$33,049         | \$19,883              | \$11,351         | 333               |
| Party/Charter  | Resident        |                        |                  |                       |                  |                   |
|                | Non-Resident    | \$81,502               | \$131,305        | \$77,562              | \$44,759         | 1,356             |
|                | Total           | \$101,724              | \$164,354        | \$97,445              | \$56,110         | 1,689             |
| Private/Rental | Resident Status | \$220,371              | \$226,921        | \$135,881             | \$78,445         | 2,224             |
|                | Resident        |                        |                  |                       |                  |                   |
|                | Non-Resident    | \$161,576              | \$201,874        | \$119,096             | \$68,999         | 2,058             |
|                | Total           | \$381,947              | \$428,794        | \$254,977             | \$147,444        | 4,281             |
| Shore          | Resident Status | \$69,102               | \$78,958         | \$46,326              | \$27,412         | 834               |
|                | Resident        |                        |                  |                       |                  |                   |
|                | Non-Resident    | \$268,926              | \$388,403        | \$225,196             | \$131,355        | 4,123             |
|                | Total           | \$338,029              | \$467,362        | \$271,522             | \$158,767        | 4,957             |
| Total          | Resident Status | \$309,696              | \$338,929        | \$202,090             | \$117,207        | 3,390             |
|                | Resident        |                        |                  |                       |                  |                   |
|                | Non-Resident    | \$512,004              | \$721,581        | \$421,855             | \$245,113        | 7,537             |
|                | Total           | \$821,700              | \$1,060,510      | \$623,945             | \$362,320        | 10,927            |

Table 123. Federal and State Tax Impacts Generated in West Florida from Marine Recreational Fishing in 2006 (in thousands of dollars)

| Category                                     | Entity                               |           |          | Household Expenditures | Enterprises (Corporations) | Indirect Business Tax | Total       |
|--|--------------------------------------|-----------|----------|------------------------|----------------------------|-----------------------|-------------|
| Transfers                                    | Enterprises (Corporations)           | \$2,457   |          |                        |                            |                       | \$2,457     |
| Enterprise Sub-Total                         | Enterprises (Corporations)           | \$2,457   |          |                        |                            |                       | \$2,457     |
| Corporate Profits Tax                        | Federal Government Non-Defense       |           |          |                        | \$86,166                   |                       | \$86,166    |
| Indirect Business Tax: Custom Duty           | Federal Government Non-Defense       |           |          |                        |                            | \$9,884               | \$9,884     |
| Indirect Business Tax: Excixe Tax            | Federal Government Non-Defense       |           |          |                        |                            | \$26,644              | \$26,644    |
| Indirect Business Tax: Fed Non Taxes         | Federal Government Non-Defense       |           |          |                        |                            | \$12,078              | \$12,078    |
| Personal Tax: Estate and Gift Tax            | Federal Government Non-Defense       |           |          |                        |                            |                       |             |
| Personal Tax:Income Tax                      | Federal Government Non-Defense       |           |          | \$267,419              |                            |                       | \$267,419   |
| Personal Tax: Non Taxes (Fines-Fees)         | Federal Government Non-Defense       |           |          |                        |                            |                       |             |
| Social Insurance Tax-Employee Contribution   | Federal Government Non-Defense       | \$139,561 | \$11,609 |                        |                            |                       | \$151,169   |
| Social Insurance Tax-Employer Contribution   | Federal Government Non-Defense       | \$141,627 |          |                        |                            |                       | \$4,174     |
| Federal Non Defense Sub-Total                | Federal Government Non-Defense       | \$281,188 | \$11,609 | \$267,419              | \$86,166                   | \$48,606              | \$694,988   |
| Corporate Profit Tax                         | State/Local Government Non-Education |           |          |                        |                            |                       | \$11,411    |
| Dividends                                    | State/Local Government Non-Education |           |          |                        |                            |                       | \$20,107    |
| Indirect Business Tax: Motor Vehicle License | State/Local Government Non-Education |           |          |                        |                            | \$3,482               | \$3,482     |
| Indirect Business Tax: Other Taxes           | State/Local Government Non-Education |           |          |                        |                            | \$48,363              | \$48,363    |
| Indirect Business Tax: Property Tax          | State/Local Government Non-Education |           |          |                        |                            | \$152,414             | \$152,414   |
| Indirect Business Tax: S/L Non Taxes         | State/Local Government Non-Education |           |          |                        |                            | \$19,402              | \$19,402    |
| Indirect Business Tax: Sales Tax             | State/Local Government Non-Education |           |          |                        |                            | \$212,177             | \$212,177   |
| Indirect Business Tax: Severance Tax         | State/Local Government Non-Education |           |          |                        |                            | \$501                 | \$501       |
| Personal Tax: Estate and Gift Tax            | State/Local Government Non-Education |           |          |                        |                            |                       |             |
| Personal Tax: Income Tax                     | State/Local Government Non-Education |           |          | \$0                    |                            |                       | \$0         |
| Personal Tax: Motor Vehicle License          | State/Local Government Non-Education |           |          | \$3,032                |                            |                       | \$3,032     |
| Personal Tax: Non Taxes (Fines-Fees)         | State/Local Government Non-Education |           |          | \$11,260               |                            |                       | \$11,260    |
| Personal Tax: Other Tax (Fish/Hunt)          | State/Local Government Non-Education |           |          | \$203                  |                            |                       | \$203       |
| Personal Tax: Property Tax                   | State/Local Government Non-Education |           |          | \$1,513                |                            |                       | \$1,513     |
| Social Insurance Tax-Employee Contribution   | State/Local Government Non-Education | \$1,043   | -        |                        |                            |                       | \$1,043     |
| Social Insurance Tax-Employer Contribution   | State/Local Government Non-Education | \$4,174   |          |                        |                            |                       | \$4,174     |
| State/Local Sub-Total                        | State/Local Government Non-Education | \$5,217   |          | \$16,008               | \$31,518                   | \$436,339             | \$489,082   |
| Total  | All                                  | \$288,862 | \$11,609 | \$283,427              | \$117,683                  | \$484,946             | \$1,186,527 |

Table 124. Total Marine Recreational Fishing Expenditures in Florida by Resident Status in 2006 (in thousands of dollars)

|                        | FL  |                                 |                              |                         | Residen                  | nt Status<br>Non Resident     |                        |                      |  |
|------------------------|---|---------------------------------|------------------------------|-------------------------|--------------------------|-------------------------------|------------------------|----------------------|--|
|                        |   |                                 |                              | Resident<br>Lower Bound | Honor Pour               | N<br>Total Expenditure        | on-Resident            | Unner Pour           |  |
| Expenditure Type       | Expenditure Category                                | Fishing Mode                    | Total Expenditure<br>\$2,434 | \$1,198                 | \$3,670                  | Total Expenditure<br>\$10,187 | Lower Bound<br>\$7,581 | \$12,79              |  |
| Trip Expenditures      | Private Transportation                              | Party/Charter                   | ψ2, 10 1                     | ψ1,100                  | φο,σ. σ                  | ψ.0,101                       | ψ1,001                 | ψ.2,70               |  |
|                        |   | Private/Rental                  | \$81,193                     | \$74,183                | \$88,202                 | \$56,298                      | \$41,481               | \$71,11              |  |
|                        | 5 LE T  | Shore                           | \$56,642                     | \$50,073                | \$63,210                 | \$70,807                      | \$49,175               | \$92,44              |  |
|                        | Public Transportation                               | Party/Charter                   | \$18<br>\$2                  | \$0<br>\$0              | \$46<br>\$7              | \$3,180                       | \$1,364<br>\$2,958     | \$4,99<br>\$9,22     |  |
|                        |   | Private/Rental<br>Shore         | \$3<br>\$756                 | \$543                   | \$969                    | \$6,093<br>\$12,705           | \$6,309                | \$19,10              |  |
|                        | Auto Rental   | Party/Charter                   | \$43                         | \$0                     | \$105                    | \$4,016                       | \$1,244                | \$6,78               |  |
|                        |   | Private/Rental                  | \$460                        | \$34                    | \$993                    | \$2,087                       | \$581                  | \$3,59               |  |
|                        |   | Shore                           | \$132                        | \$0                     | \$286                    | \$9,670                       | \$4,329                | \$15,01              |  |
|                        | Food from Grocery Stores                            | Party/Charter                   | \$1,536                      | \$717                   | \$2,354                  | \$4,235                       | \$2,816                | \$5,65               |  |
|                        |   | Private/Rental                  | \$63,316                     | \$33,492                | \$93,140                 | \$26,333                      | \$16,088               | \$36,57              |  |
|                        | Food from Doctovronto                               | Shore<br>Dorty/Charter          | \$19,507                     | \$16,251                | \$22,763                 | \$39,262                      | \$21,940               | \$56,58              |  |
|                        | Food from Restaurants                               | Party/Charter<br>Private/Rental | \$1,407<br>\$18,008          | \$501<br>\$13,836       | \$2,313<br>\$22,180      | \$12,294<br>\$25,338          | \$7,381<br>\$16,584    | \$17,20<br>\$34,09   |  |
|                        |   | Shore                           | \$10,000                     | \$7,147                 | \$12,853                 | \$53,025                      | \$32,223               | \$73,82              |  |
|                        | Lodging   | Party/Charter                   | \$918                        | \$204                   | \$1,641                  | \$15,263                      | \$9,543                | \$20,98              |  |
|                        |   | Private/Rental                  | \$2,279                      | \$1,590                 | \$2,972                  | \$35,437                      | \$19,918               | \$50,95              |  |
|                        |   | Shore                           | \$1,621                      | \$502                   | \$2,747                  | \$131,889                     | \$74,107               | \$189,67             |  |
|                        | Boat Fuel   | Private/Rental                  | \$133,220                    | \$120,059               | \$146,381                | \$25,676                      | \$17,705               | \$33,64              |  |
|                        | Boat & Equipment Rental                             | Party/Charter                   | \$38<br>\$357                | \$0<br>\$97             | \$109                    | \$83                          | \$0                    | \$18<br>\$1,15       |  |
|                        |   | Private/Rental<br>Shore         | \$257<br>\$280               | \$97                    | \$417<br>\$574           | \$671<br>\$12                 | \$213<br>\$0           | \$1,15               |  |
|                        | Charter Fees  | Party/Charter                   | \$27,506                     | \$13,086                | \$41,927                 | \$51,458                      | \$36,479               | \$66,43              |  |
|                        | Charter Crew Tips                                   | Party/Charter                   | \$555                        | \$226                   | \$884                    | \$2,132                       | \$1,337                | \$2,92               |  |
|                        | Catch Processing                                    | Party/Charter                   | \$0                          | \$0                     | \$0                      | \$92                          | \$0                    | \$25                 |  |
|                        | -   | Private/Rental                  | \$93                         | \$12                    | \$179                    | \$0                           | \$0                    | \$                   |  |
|                        |   | Shore                           | \$86                         | \$0                     | \$198                    | \$15                          | \$0                    |                      |  |
|                        | Access & Parking                                    | Party/Charter                   | \$4<br>\$9,175               | \$1<br>\$7,164          | \$7<br>\$11,186          | \$20                          | \$1<br>\$1,945         | \$4<br>\$4,13        |  |
|                        |   | Private/Rental<br>Shore         | \$9,175<br>\$12,106          | \$7,164                 | \$11,186                 | \$3,038<br>\$5,510            | \$3,510                | \$4,13<br>\$7,51     |  |
|                        | Bait  | Party/Charter                   | \$12,100<br>\$105            | \$3,374                 | \$226                    | \$92                          | \$40                   | \$14                 |  |
|                        | 24.1  | Private/Rental                  | \$39,429                     | \$35,127                | \$43,731                 | \$5,409                       | \$3,679                | \$7,14               |  |
|                        |   | Shore                           | \$24,001                     | \$20,661                | \$27,341                 | \$7,426                       | \$4,824                | \$10,02              |  |
|                        | Ice   | Party/Charter                   | \$18                         | \$3                     | \$33                     | \$76                          | \$42                   | \$11                 |  |
|                        |   | Private/Rental                  | \$10,189                     | \$8,732                 | \$11,646                 | \$1,626                       | \$976                  | \$2,27               |  |
|                        | Tarlia Handon Tria                                  | Shore                           | \$2,454                      | \$1,947                 | \$2,961                  | \$720                         | \$343                  | \$1,09               |  |
|                        | Tackle Used on Trip                                 | Party/Charter<br>Private/Rental | \$513<br>\$36,133            | \$0<br>\$29,673         | \$1,123<br>\$42,594      | \$61<br>\$13,829              | \$26<br>\$8,356        | \$9<br>\$19,30       |  |
|                        |   | Shore                           | \$22,072                     | \$15,715                | \$28,429                 | \$14,964                      | \$9,222                | \$20,70              |  |
|                        | Tournament Fees                                     | Party/Charter                   | \$48                         | \$0                     | \$142                    | \$40                          | \$0                    | \$8                  |  |
|                        |   | Private/Rental                  | \$1,338                      | \$481                   | \$2,195                  | \$1,687                       | \$0                    |                      |  |
|                        |   | Shore                           | \$255                        | \$81                    | \$451                    | \$66                          | \$0                    | \$16                 |  |
|                        | Gifts and Souvenirs                                 | Party/Charter                   | \$42                         | \$0                     | \$113                    | \$466                         | \$68                   | \$92                 |  |
|                        |   | Private/Rental                  | \$1,957                      | \$1,257                 | \$2,666                  | \$12,519                      | \$6,360                | \$18,67              |  |
| Equipment Evnenditures | Trin Total  | Shore<br>Dorty/Charter          | \$1,162                      | \$551                   | \$1,772                  | \$1,284                       | \$747                  | \$1,89               |  |
| Equipment Expenditures | Trip Total  | Party/Charter<br>Private/Rental | \$35,185<br>\$397,051        | \$15,937<br>\$325,737   | \$54,693<br>\$468,489    | \$103,694<br>\$216,040        | \$67,922<br>\$136,843  | \$139,63<br>\$296,44 |  |
|                        |   | Shore                           | \$151,072                    | \$123,045               | \$179,194                | \$347,356                     | \$206,730              | \$488,10             |  |
|                        | Mode Sub-Total                                      | All                             | \$583,308                    | \$464,719               | \$702,376                | \$667,090                     | \$411,495              | \$924,17             |  |
|                        | Tackle  |                                 | \$471,494                    | \$377,715               | \$565,272                | \$125,653                     | \$77,896               | \$173,41             |  |
|                        | Rods & Reels  |                                 | \$808,769                    | \$627,830               | \$989,707                | \$152,256                     | \$79,647               | \$224,86             |  |
|                        | Other Gear  |                                 | \$429,079                    | \$269,544               | \$588,615                | \$66,722                      | \$28,339               | \$105,10             |  |
|                        | Camping Equipment                                   |                                 | \$19,880<br>\$19,636         | \$9,088<br>\$0,407      | \$30,672                 | \$46,662                      | \$0<br>\$0             | \$124,64             |  |
|                        | Binnoculars<br>Clothing                             |                                 | \$18,636<br>\$180,350        | \$9,497<br>\$131,771    | \$27,775<br>\$228,929    | \$9,660<br>\$28,196           | \$0<br>\$13,367        | \$27,08<br>\$43.34   |  |
|                        | Taxidermy   | İ                               | \$5,509                      | \$1,350                 | \$9,667                  | \$12,843                      | \$13,367               | \$29,04              |  |
|                        | Magazine Subscriptions                              |                                 | \$78,179                     | \$61,948                | \$94,411                 | \$17,447                      | \$8,386                | \$26,80              |  |
|                        | Club Dues   |                                 | \$30,515                     | \$20,417                | \$40,613                 | \$8,274                       | \$2,881                | \$14,44              |  |
|                        | License Fees  |                                 | \$69,723                     | \$56,934                | \$82,513                 | \$78,166                      | \$55,677               | \$100,65             |  |
|                        | New Boat Purchase                                   |                                 | \$6,905,853                  | \$3,722,762             | \$10,088,945             | \$17,811                      | \$0                    |                      |  |
|                        | Used Boat Purchase                                  | -                               | \$47,153<br>\$570            | \$9,607<br>\$0          | \$84,699<br>\$1,258      | \$338<br>\$2,083              | \$0<br>\$0             |                      |  |
|                        | New Canoe Purchase Used Canoe Purchase              |                                 | \$570<br>\$0                 | \$0<br>\$0              | \$1,258<br>\$0           | \$2,083                       | \$0                    |                      |  |
|                        | New Accessory Purchase                              |                                 | \$762,987                    | \$512,091               | \$1,013,884              | \$38,287                      | \$0                    |                      |  |
|                        | Used Accessory Purchase                             |                                 | \$2,414                      | \$0                     | \$5,348                  | \$0                           | \$0                    |                      |  |
|                        | Boat Insurance                                      |                                 | \$528,237                    | \$377,131               | \$679,343                | \$11,369                      | \$0                    | \$24,40              |  |
|                        | Boat Maintenance                                    |                                 | \$512,859                    | \$362,515               | \$663,204                | \$13,308                      | \$235                  | \$27,13              |  |
|                        | Boat Registration                                   |                                 | \$130,645                    | \$96,707                | \$164,583                | \$1,577                       | \$195                  |                      |  |
|                        | Boat Storage  |                                 | \$44,046                     | \$14,126                | \$73,966                 | \$3,253                       | \$104                  |                      |  |
|                        | Boat Purchase Fees New Vehicle Purchase             |                                 | \$122,493<br>\$1,888,403     | \$69,867<br>\$157,906   | \$175,119<br>\$3,618,900 | \$29<br>\$351,858             | \$0<br>\$0             |                      |  |
|                        | Used Vehicle Purchase                               |                                 | \$1,888,403<br>\$106,603     | \$157,906               | \$3,618,900              | \$351,858                     | \$0                    |                      |  |
|                        | Vehicle Insurance                                   | 1                               | \$482,446                    | \$39.920                | \$959,677                | \$2,814                       | \$0                    | \$6,66               |  |
|                        | Vehicle Maintenance                                 | İ                               | \$243,716                    | \$52,145                | \$435,287                | \$167,912                     | \$0                    |                      |  |
|                        | Vehicle Purchase Fees                               |                                 | \$54,842                     | \$6,171                 | \$105,830                | \$12,760                      | \$0                    | \$37,73              |  |
|                        | New Home Purchase                                   |                                 | \$202,293                    | \$0                     | \$424,792                | \$0                           | \$0                    | (                    |  |
|                        | Second Home Insurance                               |                                 | \$13,878                     | \$1,661                 | \$26,538                 | \$0                           | \$0                    |                      |  |
|                        | Second Home Maintenance                             |                                 | \$18,363                     | \$529                   | \$36,247                 | \$7,820                       | \$0                    |                      |  |
|                        | Second Home Property Tax                            |                                 | \$10,745<br>\$5,030          | \$0<br>\$0              | \$26,841                 | \$1,474<br>\$0                | \$0<br>\$0             |                      |  |
|                        | Second Home Purchase Fee<br>Real Estate Commissions |                                 | \$5,039<br>\$248             | \$0<br>\$0              | \$12,047<br>\$734        | \$0<br>\$7,431                | \$0<br>\$0             |                      |  |
|                        | Total Annual  |                                 | \$14,195,968                 | \$10,279,983            | \$18,111,954             | \$1,186,001                   | \$371,045              |                      |  |
|                        |   |                                 |                              |                         | , , ,                    | , ., ,                        |                        |                      |  |

184

Table 125. Total Economic Impacts Generated in Florida from Marine Recreational Fishing Expenditures by Resident Status in 2006 (in thousands of dollars except employment is total jobs)

| FL                    |                 | Expenditures | Direct Impact | Indirect Impact | Induced Impact | Total Impact |
|-----------------------|-----------------|--------------|---------------|-----------------|----------------|--------------|
| Impact Type           | Resident Status | \$14,779,277 | \$6,861,927   | \$2,568,585     | \$2,690,780    | \$12,121,292 |
| Output (\$1,000)      | Resident        |              |               |                 |                |              |
|                       | Non-Resident    | \$1,853,092  | \$1,134,100   | \$397,441       | \$554,344      | \$2,085,885  |
|                       | Total           | \$16,632,368 | \$7,996,027   | \$2,966,025     | \$3,245,125    | \$14,207,177 |
| Value Added (\$1,000) | Resident Status | \$14,779,277 | \$3,251,348   | \$1,464,610     | \$1,642,185    | \$6,358,142  |
|                       | Resident        |              |               |                 |                |              |
|                       | Non-Resident    | \$1,853,092  | \$615,498     | \$216,641       | \$369,252      | \$1,201,391  |
|                       | Total           | \$16,632,368 | \$3,866,845   | \$1,681,251     | \$2,011,437    | \$7,559,533  |
| Income (\$1,000)      | Resident Status | \$14,779,277 | \$2,314,815   | \$904,881       | \$881,613      | \$4,101,310  |
|                       | Resident        |              |               |                 |                |              |
|                       | Non-Resident    | \$1,853,092  | \$427,738     | \$135,184       | \$228,816      | \$791,737    |
|                       | Total           | \$16,632,368 | \$2,742,553   | \$1,040,065     | \$1,110,429    | \$4,893,047  |
| Employment (Jobs)     | Resident Status | \$14,779,277 | 68,320        | 18,759          | 23,828         | 110,905      |
|                       | Resident        |              |               |                 |                |              |
|                       | Non-Resident    | \$1,853,092  | 11,765        | 3,062           | 5,168          | 19,995       |
|                       | Total           | \$16,632,368 | 80,085        | 21,821          | 28,995         | 130,900      |

Table 126. Total Sales/Output Generated in Florida from Marine Recreational Fishing in 2006 (in thousands of dollars)

| of dollars)       | FL                       | Expenditures | Direct Impact | Indirect Impact | Induced Impact | Total Impact |
|-------------------|--------------------------|--------------|---------------|-----------------|----------------|--------------|
| Impact Type       | Impact Category          | \$277,561    | \$172,052     | \$53,281        | \$65,501       | \$290,834    |
| Trip Impacts      | Private Transportation   | Ψ277,001     | Ψ172,002      | ψ00,201         | φοσ,σσ1        | Ψ230,004     |
| mpacts            | Public Transportation    | \$22,755     | \$22,755      | \$7,274         | \$10,542       | \$40,571     |
|                   | Auto Rental              | \$16,408     |               |                 | \$5,363        | \$29,422     |
|                   | Food from Grocery Stores | \$154,189    | \$63,794      | \$23,652        | \$25,125       | \$112,570    |
|                   | Food from Restaurants    | \$120,072    | \$120,072     | \$41,278        | . ,            | \$207,456    |
|                   | Lodging                  | \$187,407    | \$187,407     | \$69,637        | \$72,094       | \$329,138    |
|                   | Boat Fuel                | \$158,896    | \$98,495      | \$30,504        | \$37,401       | \$166,400    |
|                   | Boat & Equipment Rental  | \$1,341      | \$1,341       | \$450           | \$524          | \$2,315      |
|                   | Charter Fees             | \$78,964     | \$78,964      | \$26,522        | \$30,843       | \$136,329    |
|                   | Charter Crew Tips        | \$2,687      | \$2,687       | \$902           | \$1,051        | \$4,640      |
|                   | Catch Processing         | \$285        | \$285         | \$96            | \$111          | \$493        |
|                   | Access & Parking         | \$29,852     | \$29,852      | \$11,206        | \$11,296       | \$52,354     |
|                   | Bait                     | \$76,464     | \$40,057      | \$16,023        | \$17,978       | \$74,058     |
|                   | Ice                      | \$15,083     | \$7,160       | \$2,728         | \$2,753        | \$12,641     |
|                   | Tackle Used on Trip      | \$87,572     | \$47,545      | \$16,691        | \$21,451       | \$85,687     |
|                   | Tournament Fees          | \$3,432      | \$3,432       | \$1,153         | \$1,339        | \$5,925      |
|                   | Gifts and Souvenirs      | \$17,429     | \$6,789       | \$1,569         |                | \$11,936     |
|                   | Trip Total               | \$1,250,398  | \$899,095     | \$310,619       |                | \$1,562,768  |
| Durable Impacts   | Tackle                   | \$597,147    | \$324,201     | \$132,184       | \$116,463      | \$572,848    |
| Durable Illipacts | Rods & Reels             | \$961,025    | \$521,757     | \$212,732       | \$187,355      | \$921,844    |
|                   | Other Gear               | \$495,801    | \$269,179     | \$109,751       | \$96,640       | \$475,569    |
|                   | Camping Equipment        | \$66,542     | \$32,268      | . ,             |                | \$55,198     |
|                   | Binnoculars              | \$28,296     | \$23,565      | \$7,619         |                | \$40,164     |
|                   | Clothing                 | \$208,546    | \$108,113     | \$41,914        | \$38,281       | \$188,308    |
|                   | Taxidermy                | \$18,351     | \$18,351      | \$10,143        | \$7,908        | \$36,403     |
|                   | Magazine Subscriptions   | \$95,626     | \$41,399      | \$16,570        | \$14,234       | \$72,203     |
|                   | Club Dues                | \$38,788     | \$38,788      | \$13,030        | \$15,099       | \$66,918     |
|                   | License Fees             | \$147,889    | \$69,723      | \$0             | \$191,079      | \$260,802    |
|                   | New Boat Purchase        | \$6,923,664  | \$2,151,539   | \$737,211       | \$917,758      | \$3,806,508  |
|                   | Used Boat Purchase       | \$47,491     | \$47,491      | \$14,768        | \$23,048       | \$85,307     |
|                   | New Canoe Purchase       | \$2,653      | \$825         | \$282           | \$354          | \$1,461      |
|                   | Used Canoe Purchase      | \$0          | \$0           | \$0             | \$0            | \$0          |
|                   | New Accessory Purchase   | \$801,274    | \$557,891     | \$280,376       | \$239,132      | \$1,077,399  |
|                   | Used Accessory Purchase  | \$2,414      | \$2,414       | \$751           | \$1,172        | \$4,337      |
|                   | Boat Insurance           | \$539,607    | \$539,607     | \$275,332       | \$204,606      | \$1,019,544  |
|                   | Boat Maintenance         | \$526,167    | \$163,507     | \$54,970        |                | \$261,080    |
|                   | Boat Registration        | \$132,222    | \$130,645     | \$0             | \$102,121      | \$232,766    |
|                   | Boat Storage             | \$47,299     | \$47,299      | \$25,697        | \$15,636       | \$88,632     |
|                   | Boat Purchase Fees       | \$122,522    | \$122,522     | \$42,862        | \$56,852       | \$222,236    |
|                   | New Vehicle Purchase     | \$2,240,261  | \$547,463     | \$140,157       | \$84,296       | \$771,916    |
|                   | Used Vehicle Purchase    | \$106,603    | \$106,603     | \$33,150        |                | \$191,488    |
|                   | Vehicle Insurance        | \$485,260    | \$485,260     |                 | \$183,977      | \$916,839    |
|                   | Vehicle Maintenance      | \$411,628    | \$411,628     | \$113,904       | \$154,287      | \$679,819    |
|                   | Vehicle Purchase Fees    | \$67,602     | \$67,602      | \$23,649        | \$31,415       | \$122,665    |
|                   | New Home Purchase        | \$202,293    |               | \$87,969        |                | \$368,867    |
|                   | Second Home Insurance    | \$13,878     |               |                 | \$5,261        | \$26,220     |
|                   | Second Home Maintenance  | \$26,183     | . ,           |                 | \$10,039       | \$45,949     |
|                   | Second Home Property Tax | \$12,219     |               |                 |                | \$13,806     |
|                   | Second Home Purchase Fee | \$5,039      |               | \$501           | \$153          | \$5,694      |
|                   | Real Estate Commissions  | \$7,679      |               |                 | \$1,748        | \$11,622     |
|                   | Total Annual             | \$15,381,970 |               | \$2,655,407     | \$2,892,070    | \$12,644,409 |
| Total             | i otal Alliudi           | \$16,632,368 |               | \$2,966,026     |                | \$14,207,177 |
| ı Olai            |                          | ψ10,002,000  | ψ1,000,021    | Ψ2,500,020      | Ψυ,Ζπυ, ΙΖυ    | Ψ17,201,111  |

Table 127. Total Value-Added Generated in Florida from Marine Recreational Fishing in 2006 (in thousands of dollars)

| Trip Impacts         Private Transportation           Public Transportation         \$22,755         \$12,987         \$4,158         \$6           Auto Rental         \$16,408         \$6,826         \$4,288         \$3           Food from Grocery Stores         \$154,189         \$35,200         \$13,007         \$15           Food from Restaurants         \$120,072         \$60,649         \$21,391         \$28           Lodging         \$187,407         \$111,243         \$38,799         \$43 | 965 \$182,3<br>431 \$23,4<br>272 \$14,7                         |
|---|---|
| Trip Impacts         Private Transportation         \$22,755         \$12,987         \$4,158         \$6           Auto Rental         \$16,408         \$6,826         \$4,288         \$3           Food from Grocery Stores         \$154,189         \$35,200         \$13,007         \$15           Food from Restaurants         \$120,072         \$60,649         \$21,391         \$28           Lodging         \$187,407         \$111,243         \$38,799         \$43                                 | 431 \$23,<br>272 \$14,<br>330 \$63,                             |
| Public Transportation         \$22,755         \$12,987         \$4,158         \$6           Auto Rental         \$16,408         \$6,826         \$4,288         \$3           Food from Grocery Stores         \$154,189         \$35,200         \$13,007         \$15           Food from Restaurants         \$120,072         \$60,649         \$21,391         \$28           Lodging         \$187,407         \$111,243         \$38,799         \$43   | 272 \$14,<br>330 \$63,  |
| Auto Rental         \$16,408         \$6,826         \$4,288         \$3           Food from Grocery Stores         \$154,189         \$35,200         \$13,007         \$15           Food from Restaurants         \$120,072         \$60,649         \$21,391         \$28           Lodging         \$187,407         \$111,243         \$38,799         \$43   | 272 \$14,<br>330 \$63,  |
| Food from Grocery Stores         \$154,189         \$35,200         \$13,007         \$15           Food from Restaurants         \$120,072         \$60,649         \$21,391         \$28           Lodging         \$187,407         \$111,243         \$38,799         \$43  | 330 \$63,   |
| Food from Restaurants         \$120,072         \$60,649         \$21,391         \$28           Lodging         \$187,407         \$111,243         \$38,799         \$43  |   |
| <b>Lodging</b> \$187,407 \$111,243 \$38,799 \$43  |   |
|   |   |
|   | 824 \$104,  |
|   | 319 \$1,4   |
| <b>Charter Fees</b> \$78,964 \$48,904 \$14,817 \$18   |   |
|   | 641 \$2,  |
| Catch Processing \$285 \$177 \$54   | \$68 \$2  |
|   | 893 \$29,   |
| <b>Bait</b> \$76,464 \$20,001 \$8,940 \$10  |   |
|   | 680 \$7,0   |
|   | 089 \$52,   |
|   | 817 \$3,  |
|   | 183 \$8,  |
| Trip Total \$1,250,398 \$532,109 \$172,664 \$215  |   |
|   | 070 \$249,  |
| Rods & Reels \$961,025 \$175,806 \$111,402 \$114  |   |
| Other Gear \$495,801 \$90,700 \$57,473 \$58   |   |
|   | 628 \$23,   |
|   | 479 \$23,   |
| Clothing \$208,546 \$37,963 \$23,047 \$23   |   |
|   | 825 \$17,   |
|   | 686 \$34,   |
|   | 214 \$40,   |
| License Fees \$147,889 \$147,889 \$0 \$147  | 059 \$294,  |
| New Boat Purchase \$6,923,664 \$1,247,942 \$418,195 \$560   | 107 \$2,226,2   |
| Used Boat Purchase \$47,491 \$31,571 \$8,620 \$14   | 066 \$54,2  |
| New Canoe Purchase         \$2,653         \$478         \$160  | 216 \$  |
| Used Canoe Purchase \$0 \$0 \$0   | \$0   |
| New Accessory Purchase \$801,274 \$268,253 \$133,658 \$145  | 939 \$547,  |
|   | 715 \$2,  |
| <b>Boat Insurance</b> \$539,607 \$210,033 \$190,320 \$124   | 870 \$525,  |
| <b>Boat Maintenance</b> \$526,167 \$46,467 \$25,817 \$26  | 000 \$98,   |
| Boat Registration \$132,222 \$132,222 \$0 \$62  | 939 \$195,  |
| <b>Boat Storage</b> \$47,299 \$13,016 \$15,680 \$9  | 542 \$38,2  |
| <b>Boat Purchase Fees</b> \$122,522 \$78,088 \$24,887 \$34  | 697 \$137,  |
| New Vehicle Purchase         \$2,240,261         \$75,266         \$68,599         \$51   |   |
| Used Vehicle Purchase         \$106,603         \$70,867         \$19,350         \$31  |   |
| Vehicle Insurance         \$485,260         \$188,879         \$171,152         \$112   |   |
| Vehicle Maintenance         \$411,628         \$188,295         \$63,638         \$94   |   |
| Vehicle Purchase Fees         \$67,602         \$43,085         \$13,731         \$19   |   |
|   | 973 \$166,  |
|   | 211 \$13,   |
| Second Home Insurance         \$13,878         \$5,402         \$4,895         \$3  |   |
| Second Home Insurance         \$13,878         \$5,402         \$4,895         \$3           Second Home Maintenance         \$26,183         \$8,943         \$5,024         \$6   | 126 \$20,   |
| Second Home Insurance         \$13,878         \$5,402         \$4,895         \$3           Second Home Maintenance         \$26,183         \$8,943         \$5,024         \$6           Second Home Property Tax         \$12,219         \$10,910         \$677         \$3  | 126 \$20,0<br>226 \$11,8  |
| Second Home Insurance         \$13,878         \$5,402         \$4,895         \$3           Second Home Maintenance         \$26,183         \$8,943         \$5,024         \$6           Second Home Property Tax         \$12,219         \$10,910         \$677         \$3           Second Home Purchase Fee         \$5,039         \$4,500         \$279   | 126 \$20,0<br>226 \$11,0<br>\$93 \$4,0                          |
| Second Home Insurance         \$13,878         \$5,402         \$4,895         \$3           Second Home Maintenance         \$26,183         \$8,943         \$5,024         \$6           Second Home Property Tax         \$12,219         \$10,910         \$677         \$3           Second Home Purchase Fee         \$5,039         \$4,500         \$279           Real Estate Commissions         \$7,679         \$5,389         \$1,303         \$1   | 126 \$20,0<br>226 \$11,0<br>\$93 \$4,0<br>066 \$7,              |
| Second Home Insurance         \$13,878         \$5,402         \$4,895         \$3           Second Home Maintenance         \$26,183         \$8,943         \$5,024         \$6           Second Home Property Tax         \$12,219         \$10,910         \$677         \$3           Second Home Purchase Fee         \$5,039         \$4,500         \$279   | 126 \$20,<br>226 \$11,<br>\$93 \$4,<br>066 \$7,<br>029 \$6,639, |

Table~128.~Total~Income~Generated~in~Florida~from~Marine~Recreational~Fishing~in~2006~(in~thousands~of~dollars)

| ·               | FL                                | Expenditures     | Direct Impact     | Indirect Impact | Induced Impact    | Total Impact |
|-----------------|-----------------------------------|------------------|-------------------|-----------------|-------------------|--------------|
| Impact Type     | Impact Category                   | \$277,561        | \$58,787          | \$19,344        | \$21,474          | \$99,605     |
| Trip Impacts    | Private Transportation            | Ψ277,001         | ψου, το τ         | Ψ10,044         | Ψ21,474           | ψ55,000      |
| Trip illipacts  | Public Transportation             | \$22,755         | \$9,711           | \$2,788         | \$3,458           | \$15,958     |
|                 | Auto Rental                       | \$16,408         | \$3,629           | \$2,761         | \$1,759           | \$8,149      |
|                 | Food from Grocery Stores          | \$154,189        | \$21,823          | \$8,200         |                   | \$38,259     |
|                 | Food from Restaurants             | \$120,072        | \$42,729          | \$12,270        |                   | \$70,119     |
|                 | Lodging                           | \$187,407        | \$62,696          | \$23,220        |                   | \$109,566    |
|                 |                                   | \$158,896        |                   | \$11,075        | \$12,256          | \$56,985     |
|                 | Boat Fuel Boat & Equipment Rental | \$1,341          | \$33,654<br>\$467 | \$159           | \$172             | \$797        |
|                 | Charter Fees                      |                  | \$27,495          | \$9,335         |                   | \$46,943     |
|                 |                                   | \$78,964         | \$936             | \$318           | \$10,113<br>\$345 | \$1,598      |
|                 | Charter Crew Tips                 | \$2,687<br>\$285 | \$936<br>\$99     | \$34            | \$345<br>\$36     | . ,          |
|                 | Catch Processing                  |                  |                   |                 |                   | \$170        |
|                 | Access & Parking                  | \$29,852         | \$9,229           | \$4,280         | \$3,702           | \$17,211     |
|                 | Bait                              | \$76,464         | \$15,450          | \$5,888         | \$5,892           | \$27,230     |
|                 | Ice                               | \$15,083         | \$2,366           | \$933           | \$902             | \$4,201      |
|                 | Tackle Used on Trip               | \$87,572         | \$19,637          | \$6,076         |                   | \$32,744     |
|                 | Tournament Fees                   | \$3,432          | \$1,195           | \$406           | \$439             | \$2,040      |
|                 | Gifts and Souvenirs               | \$17,429         | \$3,672           | \$567           | \$1,174           | \$5,412      |
| <b>D</b>        | Trip Total                        | \$1,250,398      | \$313,574         | \$107,654       | \$115,759         | \$536,987    |
| Durable Impacts | Tackle                            | \$597,147        | \$92,495          | \$44,567        | \$38,168          | \$175,230    |
|                 | Rods & Reels                      | \$961,025        | \$148,858         | \$71,725        | \$61,397          | \$281,980    |
|                 | Other Gear                        | \$495,801        | \$76,797          | \$37,003        | \$31,668          | \$145,469    |
|                 | Camping Equipment                 | \$66,542         | \$8,962           | \$4,005         | \$3,562           | \$16,529     |
|                 | Binnoculars                       | \$28,296         | \$7,914           | \$2,660         | \$2,943           | \$13,517     |
|                 | Clothing                          | \$208,546        | \$31,586          | \$14,025        | \$12,545          | \$58,155     |
|                 | Taxidermy                         | \$18,351         | \$5,812           | \$3,495         | \$2,593           | \$11,900     |
|                 | Magazine Subscriptions            | \$95,626         | \$11,340          | \$5,639         | \$4,665           | \$21,644     |
|                 | Club Dues                         | \$38,788         | \$13,506          | \$4,586         | \$4,949           | \$23,041     |
|                 | License Fees                      | \$147,889        | \$135,620         | \$0             | \$108,700         | \$244,320    |
|                 | New Boat Purchase                 | \$6,923,664      | \$841,144         | \$260,581       | \$300,697         | \$1,402,422  |
|                 | Used Boat Purchase                | \$47,491         | \$22,261          | \$5,335         | \$7,552           | \$35,148     |
|                 | New Canoe Purchase                | \$2,653          | \$322             | \$100           |                   | \$538        |
|                 | Used Canoe Purchase               | \$0              | \$0               | \$0             | \$0               | \$0          |
|                 | New Accessory Purchase            | \$801,274        | \$199,279         | \$87,755        | \$78,355          | \$365,388    |
|                 | Used Accessory Purchase           | \$2,414          | \$1,132           | \$271           | \$384             | \$1,787      |
|                 | Boat Insurance                    | \$539,607        | \$140,209         | \$105,067       | \$67,039          | \$312,315    |
|                 | Boat Maintenance                  | \$526,167        | \$34,815          | \$16,371        | \$13,959          | \$65,145     |
|                 | Boat Registration                 | \$132,222        | \$121,252         | \$0             | \$34,389          | \$155,641    |
|                 | Boat Storage                      | \$47,299         | \$6,768           | \$11,836        | \$5,123           | \$23,728     |
|                 | Boat Purchase Fees                | \$122,522        | \$51,148          | \$17,247        | \$18,627          | \$87,023     |
|                 | New Vehicle Purchase              | \$2,240,261      | \$54,580          | \$45,180        | \$27,624          | \$127,384    |
|                 | Used Vehicle Purchase             | \$106,603        | \$49,970          | \$11,975        | \$16,950          | \$78,895     |
|                 | Vehicle Insurance                 | \$485,260        | \$126,088         | \$94,486        | \$60,279          | \$280,852    |
|                 | Vehicle Maintenance               | \$411,628        | \$144,108         | \$39,172        | \$50,576          | \$233,855    |
|                 | Vehicle Purchase Fees             | \$67,602         | \$28,221          | \$9,516         | \$10,295          | \$48,032     |
|                 | New Home Purchase                 | \$202,293        | \$61,288          | \$32,415        | \$25,754          | \$119,457    |
|                 | Second Home Insurance             | \$13,878         | \$3,606           | \$2,702         | \$1,724           | \$8,032      |
|                 | Second Home Maintenance           | \$26,183         | \$8,620           | \$3,317         | \$3,290           | \$15,227     |
|                 | Second Home Property Tax          | \$12,219         | \$0               | \$444           | \$122             | \$565        |
|                 | Second Home Purchase Fee          | \$5,039          | \$0               | \$183           | \$50              | \$233        |
|                 | Real Estate Commissions           | \$7,679          | \$1,281           | \$754           | \$573             | \$2,608      |
|                 | Total Annual                      | \$15,381,970     | \$2,428,979       | \$932,411       | \$994,670         | \$4,356,060  |
| Total           |                                   | \$16,632,368     | \$2,742,553       | \$1,040,065     | \$1,110,429       | \$4,893,047  |

Table 129. Total Employment Generated in Florida from Marine Recreational Fishing in 2006 (employment is total jobs, expenditures are in thousands of dollars)

| s total jobs, capt    | enditures are in thousands<br>FL        | Expenditures             | Direct Impact | Indirect Impact | Induced Impact | Total Impact |
|-----------------------|---|--------------------------|---------------|-----------------|----------------|--------------|
| Impact Type           | Impact Category                         | \$277,561                | 1,345         | •               | 581            | 2,357        |
| Trip Impacts          | Private Transportation                  | φ211,301                 | 1,343         | 431             | 361            | 2,357        |
| Trip illipacts        | Public Transportation                   | \$22,755                 | 355           | 61              | 94             | 510          |
|                       | Auto Rental                             | \$16,408                 |               | 68              | 48             |              |
|                       | Food from Grocery Stores                | \$154,189                |               |                 | 223            |              |
|                       | •                                       | \$134,169                |               | 311             | 409            |              |
|                       | Food from Restaurants                   |                          | 2,197         |                 | 640            |              |
|                       | Lodging                                 | \$187,407                |               | 247             | 331            |              |
|                       | Boat Fuel                               | \$158,896                | 14            | 4               | 551            | 1,348        |
|                       | Boat & Equipment Rental                 | \$1,341<br>\$78,964      |               | 232             | 274            |              |
|                       | Charter Fees Charter Crew Tips          | \$2,687                  | 29            | 8               | 9              |              |
|                       |   | \$285                    |               |                 | 1              |              |
|                       | Catch Processing                        |                          | 272           |                 |                |              |
|                       | Access & Parking                        | \$29,852                 |               |                 | 100            |              |
|                       | Bait                                    | \$76,464                 |               |                 | 159<br>24      |              |
|                       | lce                                     | \$15,083                 | 77<br>726     | 20<br>136       | 190            |              |
|                       | Tackle Used on Trip                     | \$87,572                 |               |                 |                |              |
|                       | Tournament Fees                         | \$3,432<br>\$17,429      | 37<br>170     | 10              | 12<br>32       |              |
|                       | Gifts and Souvenirs                     |                          |               |                 |                |              |
| Describle losses etc. | Trip Total                              | \$1,250,398              |               |                 | 3,132          |              |
| Durable Impacts       | Tackle                                  | \$597,147                | 1,468         |                 | 1,032          |              |
|                       | Rods & Reels                            | \$961,025                |               |                 | 1,660          |              |
|                       | Other Gear                              | \$495,801                | 1,219         |                 | 856<br>96      |              |
|                       | Camping Equipment                       | \$66,542                 | 219           |                 |                |              |
|                       | Binnoculars                             | \$28,296                 |               |                 | 80<br>339      |              |
|                       | Clothing                                | \$208,546                | 245           |                 | 70             |              |
|                       | Taxidermy                               | \$18,351                 |               |                 |                | _            |
|                       | Magazine Subscriptions                  | \$95,626<br>\$38,788     |               |                 | 134            |              |
|                       | Club Dues                               |                          |               |                 | 1,935          |              |
|                       | License Fees                            | \$147,889<br>\$6,923,664 |               |                 | 8,127          | 51,850       |
|                       | New Boat Purchase Used Boat Purchase    | \$47,491                 | 416           |                 | 204            |              |
|                       | New Canoe Purchase                      | \$2,653                  | 15            |                 | 3              |              |
|                       | Used Canoe Purchase                     | \$2,033                  |               |                 | 0              |              |
|                       | New Accessory Purchase                  | \$801,274                |               | -               | 2,118          |              |
|                       | Used Accessory Purchase                 | \$2,414                  |               | 1,003           | 2,110          |              |
|                       | Boat Insurance                          | \$539,607                | 2,224         | 1,915           | 1,812          |              |
|                       | Boat Maintenance                        | \$526,167                | 731           | 320             | 377            | 1,428        |
|                       | Boat Registration                       | \$132,222                | 1,578         | 0               | 909            |              |
|                       | Boat Storage                            | \$47,299                 | ,             |                 | 138            |              |
|                       | Boat Purchase Fees                      | \$122,522                | 732           | 411             | 503            |              |
|                       | New Vehicle Purchase                    | \$2,240,261              | 528           |                 | 747            |              |
|                       | Used Vehicle Purchase                   | \$106,603                |               | 268             | 458            |              |
|                       | Vehicle Insurance                       | \$485,260                |               |                 | 1,629          | ,            |
|                       | Vehicle Maintenance                     | \$405,200                |               | 952             | 1,368          |              |
|                       | Vehicle Purchase Fees                   | \$67,602                 |               | 226             | 278            |              |
|                       |   | \$202,293                |               |                 |                |              |
|                       | New Home Purchase Second Home Insurance | \$13,878                 |               | 49              |                |              |
|                       | Second Home Maintenance                 | \$26,183                 |               |                 |                |              |
|                       | Second Home Property Tax                | \$12,219                 |               |                 |                |              |
|                       | Second Home Purchase Fee                | \$5,039                  |               |                 | 1              |              |
|                       | Real Estate Commissions                 | \$5,039<br>\$7,679       |               |                 |                |              |
|                       |   |                          |               |                 |                |              |
| Tot-1                 | Total Annual                            | \$15,381,970             | ,             |                 |                |              |
| Total                 |   | \$16,632,368             | 80,085        | 21,820          | 28,995         | 130,900      |

Table 130. Total Economic Impacts Generated in Florida from Marine Recreational Fishing Trip Expenditures by Resident Status and Mode in 2006 (in thousands of dollars except employment is total jobs)

| F              | L               | Expenditures (\$1,000) | Output (\$1,000) | Value Added (\$1,000) | Income (\$1,000) | Employment (Jobs) |
|----------------|-----------------|------------------------|------------------|-----------------------|------------------|-------------------|
| Fishing Mode   | Resident Status | \$35,185               | \$57,011         | \$34,308              | \$19,606         | 575               |
| Party/Charter  | Resident        |                        |                  |                       |                  |                   |
| -              | Non-Resident    | \$103,694              | \$168,219        | \$98,977              | \$57,282         | 1,740             |
|                | Total           | \$138,879              | \$225,230        | \$133,285             | \$76,888         | 2,315             |
| Private/Rental | Resident Status | \$397,051              | \$408,948        | \$244,789             | \$141,903        | 4,060             |
|                | Resident        |                        |                  |                       |                  |                   |
|                | Non-Resident    | \$216,040              | \$263,996        | \$156,081             | \$91,423         | 2,789             |
|                | Total           | \$613,091              | \$672,944        | \$400,869             | \$233,326        | 6,849             |
| Shore          | Resident Status | \$151,072              | \$165,175        | \$97,053              | \$57,695         | 1,766             |
|                | Resident        |                        |                  |                       |                  |                   |
|                | Non-Resident    | \$347,356              | \$499,420        | \$288,973             | \$169,077        | 5,282             |
|                | Total           | \$498,428              | \$664,594        | \$386,026             | \$226,772        | 7,048             |
| Total          | Resident Status | \$583,308              | \$631,134        | \$376,149             | \$219,205        | 6,400             |
|                | Resident        |                        |                  |                       |                  |                   |
|                | Non-Resident    | \$667,090              | \$931,634        | \$544,031             | \$317,782        | 9,811             |
|                | Total           | \$1,250,398            | \$1,562,768      | \$920,181             | \$536,987        | 16,211            |

Table 131. Federal and State Tax Impacts Generated in Florida from Marine Recreational Fishing in 2006 (in thousands of dollars)

| Category                                     | Entity                               | Employee Compensation | Proprietary Income | Household Expenditures | Enterprises (Corporations) | Indirect Business Tax | Total       |
|--|--------------------------------------|-----------------------|--------------------|------------------------|----------------------------|-----------------------|-------------|
| Transfers                                    | Enterprises (Corporations)           | \$4,386               |                    |                        | -                          |                       | \$4,386     |
| Enterprise Sub-Total                         | Enterprises (Corporations)           | \$4,386               |                    |                        | -                          |                       | \$4,386     |
| Corporate Profits Tax                        | Federal Government Non-Defense       |                       |                    |                        | \$70,306                   |                       | \$156,472   |
| Indirect Business Tax: Custom Duty           | Federal Government Non-Defense       |                       |                    |                        |                            | \$17,484              | \$17,484    |
| Indirect Business Tax: Excixe Tax            | Federal Government Non-Defense       |                       |                    |                        |                            | \$47,131              | \$47,131    |
| Indirect Business Tax: Fed Non Taxes         | Federal Government Non-Defense       |                       |                    |                        |                            | \$21,365              | \$21,365    |
| Personal Tax: Estate and Gift Tax            | Federal Government Non-Defense       |                       |                    |                        |                            |                       |             |
| Personal Tax:Income Tax                      | Federal Government Non-Defense       |                       |                    | \$478,030              |                            |                       | \$478,030   |
| Personal Tax: Non Taxes (Fines-Fees)         | Federal Government Non-Defense       |                       |                    |                        |                            |                       |             |
| Social Insurance Tax-Employee Contribution   | Federal Government Non-Defense       | \$249,124             | \$21,009           | •                      | •                          |                       | \$270,132   |
| Social Insurance Tax-Employer Contribution   | Federal Government Non-Defense       | \$252,812             |                    |                        |                            |                       | \$7,451     |
| Federal Non Defense Sub-Total                | Federal Government Non-Defense       | \$501,937             | \$21,009           | \$478,030              | \$70,306                   | \$85,981              | \$1,243,428 |
| Corporate Profit Tax                         | State/Local Government Non-Education |                       |                    |                        |                            |                       | \$20,722    |
| Dividends                                    | State/Local Government Non-Education |                       |                    |                        |                            |                       | \$36,513    |
| Indirect Business Tax: Motor Vehicle License | State/Local Government Non-Education |                       |                    |                        |                            | \$6,159               | \$6,159     |
| Indirect Business Tax: Other Taxes           | State/Local Government Non-Education |                       |                    |                        |                            | \$85,551              | \$85,551    |
| Indirect Business Tax: Property Tax          | State/Local Government Non-Education |                       |                    |                        |                            | \$269,609             | \$269,609   |
| Indirect Business Tax: S/L Non Taxes         | State/Local Government Non-Education |                       |                    |                        |                            | \$14,919              | \$34,321    |
| Indirect Business Tax: Sales Tax             | State/Local Government Non-Education |                       |                    |                        |                            | \$375,326             | \$375,326   |
| Indirect Business Tax: Severance Tax         | State/Local Government Non-Education |                       |                    |                        |                            | \$886                 | \$886       |
| Personal Tax: Estate and Gift Tax            | State/Local Government Non-Education |                       |                    |                        |                            |                       |             |
| Personal Tax: Income Tax                     | State/Local Government Non-Education |                       |                    | \$0                    |                            |                       | \$0         |
| Personal Tax: Motor Vehicle License          | State/Local Government Non-Education |                       |                    | \$5,412                |                            |                       | \$5,412     |
| Personal Tax: Non Taxes (Fines-Fees)         | State/Local Government Non-Education |                       |                    | \$20,128               | -                          |                       | \$20,128    |
| Personal Tax: Other Tax (Fish/Hunt)          | State/Local Government Non-Education |                       |                    | \$363                  | -                          |                       | \$363       |
| Personal Tax: Property Tax                   | State/Local Government Non-Education |                       |                    | \$2,705                |                            |                       | \$2,705     |
| Social Insurance Tax-Employee Contribution   | State/Local Government Non-Education | \$1,862               |                    | •                      | •                          |                       | \$1,862     |
| Social Insurance Tax-Employer Contribution   | State/Local Government Non-Education | \$7,451               |                    |                        |                            |                       | \$7,451     |
| State/Local Sub-Total                        | State/Local Government Non-Education | \$9,313               |                    | \$28,608               | \$57,234                   | \$814,264             | \$867,007   |
| Total  | All                                  | \$515,635             | \$21,009           | \$506,639              | \$213,705                  | \$857,833             | \$2,114,821 |

|                     | GA  |                                 |                            |                        | nt Status                   |              |
|---------------------|---|---------------------------------|----------------------------|------------------------|-----------------------------|--------------|
|                     |   |                                 | Resid                      |                        | Non-Res                     |              |
| Expenditure Type    | Expanditura Catagory                                | Fishing Mode                    | Mean Expenditure<br>\$8.54 | Standard Error<br>0.88 | Mean Expenditure<br>\$13.84 | Standard Err |
| Trip Expenditures   | Expenditure Category Private Transportation         | Party/Charter                   | φο.54                      | 0.00                   | \$13.04                     |              |
| Trip Experiantales  | Trivate Transportation                              | Private/Rental                  | \$3.99                     | 0.3                    | \$6.58                      | 3            |
|                     |   | Shore                           | \$7.64                     | 0.64                   |                             | 5            |
|                     | Public Transportation                               | Party/Charter                   | \$0.00                     | 0.04                   |                             |              |
|                     | · abito i alloportation                             | Private/Rental                  | \$0.00                     | 0                      |                             |              |
|                     |   | Shore                           | \$0.00                     | 0                      |                             |              |
|                     | Auto Rental   | Party/Charter                   | \$0.00                     | 0                      |                             |              |
|                     |   | Private/Rental                  | \$0.00                     | 0                      |                             |              |
|                     |   | Shore                           | \$0.00                     | 0                      |                             |              |
|                     | Food from Grocery Stores                            | Party/Charter                   | \$1.57                     | 0.42                   |                             |              |
|                     |   | Private/Rental                  | \$1.80                     | 0.24                   |                             |              |
|                     |   | Shore                           | \$1.13                     | 0.24                   | \$0.00                      |              |
|                     | Food from Restaurants                               | Party/Charter                   | \$0.19                     | 0.18                   | \$0.97                      | (            |
|                     |   | Private/Rental                  | \$0.04                     | 0.02                   | \$0.00                      |              |
|                     |   | Shore                           | \$0.72                     | 0.22                   | \$1.55                      | 1            |
|                     | Lodging   | Party/Charter                   | \$0.86                     | 0.67                   | \$2.24                      | 2            |
|                     |   | Private/Rental                  | \$0.00                     | 0                      | \$0.00                      |              |
|                     |   | Shore                           | \$0.68                     | 0.37                   | \$0.00                      |              |
|                     | Boat Fuel   | Private/Rental                  | \$5.98                     | 0.72                   | \$2.11                      | 1            |
|                     | Boat & Equipment Rental                             | Party/Charter                   | \$0.00                     | 0                      | \$0.00                      |              |
|                     |   | Private/Rental                  | \$0.22                     | 0.18                   | \$0.00                      |              |
|                     |   | Shore                           | \$0.00                     | 0                      | \$0.00                      |              |
|                     | Charter Fees  | Party/Charter                   | \$36.33                    | 6.51                   | \$7.95                      |              |
|                     | Charter Crew Tips                                   | Party/Charter                   | \$0.00                     | 0                      | \$0.00                      |              |
|                     | Catch Processing                                    | Party/Charter                   | \$0.00                     | 0                      | \$0.00                      |              |
|                     |   | Private/Rental                  | \$0.00                     | 0                      |                             |              |
|                     |   | Shore                           | \$0.00                     | 0                      |                             |              |
|                     | Access & Parking                                    | Party/Charter                   | \$0.00                     | 0                      |                             |              |
|                     |   | Private/Rental                  | \$0.12                     | 0.03                   | \$0.00                      |              |
|                     |   | Shore                           | \$0.09                     | 0.03                   | \$0.00                      |              |
|                     | Bait  | Party/Charter                   | \$0.38                     | 0.25                   | \$0.00                      |              |
|                     |   | Private/Rental                  | \$2.34                     | 0.24                   |                             |              |
|                     |   | Shore                           | \$2.44                     | 0.41                   | \$0.00                      |              |
|                     | Ice   | Party/Charter                   | \$0.13                     | 0.06                   |                             |              |
|                     |   | Private/Rental                  | \$0.50                     | 0.08                   | \$0.09                      |              |
|                     |   | Shore                           | \$0.20                     | 0.04                   | \$0.00                      |              |
|                     | Tackle Used on Trip                                 | Party/Charter                   | \$0.00                     | 0                      | \$0.00                      |              |
|                     |   | Private/Rental                  | \$0.36                     | 0.1                    | \$0.00                      |              |
|                     | T   | Shore                           | \$0.06                     | 0.04                   |                             |              |
|                     | Tournament Fees                                     | Party/Charter<br>Private/Rental | \$0.00<br>\$0.00           | 0                      |                             |              |
|                     |   | Shore                           | \$0.00                     | 0                      |                             |              |
|                     | Gifts and Souvenirs                                 | Party/Charter                   | \$0.03                     | 0.04                   | \$0.00                      |              |
|                     | Citio una Couvenino                                 | Private/Rental                  | \$0.00                     | 0.04                   |                             |              |
|                     |   | Shore                           | \$0.00                     | 0                      |                             |              |
|                     | Trip Total  | Party/Charter                   | \$48.03                    | 9                      |                             |              |
|                     |   | Private/Rental                  | \$15.35                    | 1.91                   | \$11.40                     |              |
|                     |   | Shore                           | \$12.96                    | 1.99                   | \$24.22                     |              |
| ipment Expenditures | Tackle  |                                 | \$52.94                    | 8.82                   |                             |              |
| •                   | Rods & Reels  |                                 | \$90.14                    | 25.27                  | \$25.20                     |              |
|                     | Other Gear  |                                 | \$40.47                    | 6.45                   | \$0.00                      |              |
|                     | Camping Equipment                                   |                                 | \$1.95                     | 0.86                   | \$0.00                      |              |
|                     | Binnoculars   |                                 | \$4.00                     | 2.03                   | \$0.00                      |              |
|                     | Clothing  |                                 | \$24.17                    | 7.22                   | \$0.00                      |              |
|                     | Taxidermy   |                                 | \$0.25                     | 0.2                    |                             |              |
|                     | Magazine Subscriptions                              |                                 | \$13.38                    | 3.24                   |                             |              |
|                     | Club Dues   |                                 | \$3.75                     | 1.96                   |                             |              |
|                     | License Fees  | 1                               | \$13.20                    | 2.36                   |                             |              |
|                     | New Boat Purchase                                   | ļ                               | \$258.30                   |                        |                             |              |
|                     | Used Boat Purchase                                  | ļ                               | \$0.00                     | 0                      |                             |              |
|                     | New Canoe Purchase                                  | <b></b>                         | \$17.43                    |                        |                             |              |
|                     | Used Canoe Purchase                                 | ļ                               | \$0.00                     | 0                      |                             |              |
|                     | New Accessory Purchase                              | -                               | \$46.40                    | 14.68                  |                             |              |
|                     | Used Accessory Purchase                             | ļ                               | \$0.00                     | 0 40                   |                             |              |
|                     | Boat Insurance                                      | 1                               | \$26.56                    | 6.42                   |                             |              |
|                     | Boat Maintenance                                    | +                               | \$27.94                    | 7.65                   |                             |              |
|                     | Boat Registration                                   | 1                               | \$11.25                    | 3.13                   |                             |              |
|                     | Boat Storage  | 1                               | \$97.63                    | 88.49                  |                             |              |
|                     | Boat Purchase Fees                                  | 1                               | \$11.00                    | 5.08                   |                             |              |
|                     | New Vehicle Purchase                                | +                               | \$28.31                    | 21.76                  |                             |              |
|                     | Used Vehicle Purchase                               | 1                               | \$15.41                    | 8.23                   | \$0.00                      |              |
|                     | Vehicle Insurance                                   | +                               | \$31.31                    | 13.1                   | \$0.00                      |              |
|                     | Vehicle Maintenance                                 | 1                               | \$14.81                    | 5.93                   | \$0.00                      |              |
|                     | Vehicle Purchase Fees                               | 1                               | \$2.65                     | 1.23                   | \$0.00                      |              |
|                     | New Home Purchase                                   | 1                               | \$0.00                     | 0 70                   | \$0.00                      |              |
|                     | Second Home Insurance                               | 1                               | \$2.97                     | 2.76                   |                             |              |
|                     | Second Home Maintenance                             | 1                               | \$41.13                    | 38.53                  | \$0.00                      |              |
|                     | Second Home Property Tax                            |                                 | \$0.00                     | 0                      |                             |              |
|                     |   |                                 |                            |                        |                             |              |
|                     | Second Home Purchase Fee<br>Real Estate Commissions |                                 | \$0.00<br>\$0.00           | 0                      |                             |              |

Table 133. Total Marine Recreational Fishing Expenditures in Georgia by Resident Status in 2006 (in thousands of dollars)

|                         | GA   |  |                            | B                    | Residen              |                            |                     |               |
|-------------------------|--|--|----------------------------|----------------------|----------------------|----------------------------|---------------------|---------------|
|                         |  |  |                            | Resident             |                      |                            | on-Resident         |               |
| Expenditure Type        | Expenditure Category                           | Fishing Mode                                     | Total Expenditure<br>\$198 | Lower Bound<br>\$102 | Upper Bound<br>\$294 | Total Expenditure<br>\$184 | Lower Bound<br>\$32 |               |
| Trip Expenditures       | Private Transportation                         | Party/Charter                                    | \$198                      | \$102                | \$294                | \$184                      | \$32                | \$33          |
| Trip Experiantiles      | Trivate Transportation                         | Private/Rental                                   | \$1,820                    | \$1,393              | \$2,246              | \$101                      | \$0                 | \$2           |
|                         |  | Shore  | \$1,993                    | \$1,453              | \$2,532              | \$677                      | \$219               | \$1,13        |
|                         | Public Transportation                          | Party/Charter                                    | \$0                        | \$0                  | \$0                  | \$0                        | \$0                 | <b>V</b> 1,10 |
|                         |  | Private/Rental                                   | \$0                        | \$0                  | \$0                  | \$0                        | \$0                 |               |
|                         |  | Shore  | \$0                        | \$0                  | \$0                  | \$0                        | \$0                 | (             |
|                         | Auto Rental                                    | Party/Charter                                    | \$0                        | \$0                  | \$0                  | \$0                        | \$0                 | Ç             |
|                         |  | Private/Rental                                   | \$0                        | \$0                  | \$0                  | \$0                        | \$0                 | 9             |
|                         |  | Shore  | \$0                        | \$0                  | \$0                  | \$0                        | \$0                 | (             |
|                         | Food from Grocery Stores                       | Party/Charter                                    | \$36                       | \$12                 | \$61                 | \$11                       | \$0                 | \$2           |
|                         |  | Private/Rental                                   | \$819                      | \$559                | \$1,080              | \$0                        | \$0                 |               |
|                         |  | Shore  | \$296                      | \$156                | \$435                | \$0                        | \$0                 |               |
|                         | Food from Restaurants                          | Party/Charter                                    | \$4                        | \$0                  | \$12                 | \$13                       | \$0                 | \$3           |
|                         |  | Private/Rental                                   | \$20                       | \$0                  | \$39                 | \$0                        | \$0                 | 9             |
|                         | 1.1.1.   | Shore  | \$187                      | \$69                 | \$306                | \$46                       | \$0                 | \$13          |
|                         | Lodging  | Party/Charter                                    | \$20                       | \$0                  | \$51                 | \$30                       | \$0                 | \$8           |
|                         |  | Private/Rental                                   | \$0<br>\$477               | \$0                  | \$0                  | \$0                        | \$0                 | 9             |
|                         | Post Fuel                                      | Shore  | \$177                      | \$0                  | \$366                | \$0                        | \$0                 | 9             |
|                         | Boat Fuel                                      | Private/Rental                                   | \$2,727                    | \$1,911              | \$3,543              | \$32                       | \$0                 | \$8           |
|                         | Boat & Equipment Rental                        | Party/Charter<br>Private/Rental                  | \$0<br>\$102               | \$0<br>\$0           | \$0<br>\$262         | \$0<br>\$0                 | \$0<br>\$0          | 9             |
|                         |  | Shore  | \$102                      | \$0                  | \$202                | \$0<br>\$0                 | \$0                 | 9             |
|                         | Charter Fees                                   | Party/Charter                                    | \$841                      | \$371                | \$1,311              | \$106                      | \$0                 | \$25          |
|                         | Charter Crew Tips                              | Party/Charter                                    | \$0                        | \$0                  | \$1,311              | \$100                      | \$0                 | \$20          |
|                         | Catch Processing                               | Party/Charter                                    | \$0                        | \$0                  | \$0<br>\$0           | \$0<br>\$0                 | \$0                 | 4             |
|                         |  | Private/Rental                                   | \$0                        | \$0                  | \$0                  | \$0                        | \$0                 | 9             |
|                         |  | Shore  | \$0                        | \$0                  | \$0                  | \$0                        | \$0                 |               |
|                         | Access & Parking                               | Party/Charter                                    | \$0                        | \$0                  | \$0                  | \$0                        | \$0                 |               |
|                         |  | Private/Rental                                   | \$54                       | \$26                 | \$82                 | \$0                        | \$0                 | 9             |
|                         |  | Shore  | \$24                       | \$7                  | \$42                 | \$0                        | \$0                 | 9             |
|                         | Bait   | Party/Charter                                    | \$9                        | \$0                  | \$20                 | \$0                        | \$0                 | 9             |
|                         |  | Private/Rental                                   | \$1,067                    | \$777                | \$1,357              | \$40                       | \$4                 | \$7           |
|                         |  | Shore  | \$636                      | \$388                | \$885                | \$0                        | \$0                 | \$            |
|                         | Ice  | Party/Charter                                    | \$3                        | \$0                  | \$6                  | \$0                        | \$0                 | 9             |
|                         |  | Private/Rental                                   | \$230                      | \$149                | \$312                | \$1                        | \$0                 | \$            |
|                         |  | Shore  | \$52                       | \$27                 | \$78                 | \$0                        | \$0                 | \$            |
|                         | Tackle Used on Trip                            | Party/Charter                                    | \$0                        | \$0                  | \$0                  | \$0                        | \$0                 | \$            |
|                         |  | Private/Rental                                   | \$163                      | \$67                 | \$259                | \$0                        | \$0                 | \$            |
|                         |  | Shore  | \$15                       | \$0                  | \$36                 | \$0                        | \$0                 | \$            |
|                         | Tournament Fees                                | Party/Charter                                    | \$0                        | \$0                  | \$0                  | \$0                        | \$0                 | \$            |
|                         |  | Private/Rental                                   | \$0                        | \$0                  | \$0                  | \$0                        | \$0                 | \$            |
|                         | Citta and Camanina                             | Shore  | \$0                        | \$0                  | \$0                  | \$0                        | \$0                 | \$            |
|                         | Gifts and Souvenirs                            | Party/Charter                                    | \$1                        | \$0<br>\$0           | \$2<br>\$0           | \$0                        | \$0<br>\$0          | \$            |
|                         |  | Private/Rental<br>Shore                          | \$0<br>\$0                 | \$0                  | \$0<br>\$0           | \$0<br>\$0                 | \$0                 | \$            |
| quipment Expenditures   | Trip Total                                     | Party/Charter                                    | \$1,112                    | \$485                | \$1,757              | \$343                      | \$32                | \$73          |
| quipilient Expenditures | mp rotai                                       | Private/Rental                                   | \$7,002                    | \$4,882              | \$9,179              | \$175                      | \$4                 | \$37          |
|                         |  | Shore  | \$3,381                    | \$2,100              | \$4,680              | \$723                      | \$219               | \$1,27        |
|                         | Mode Sub-Total                                 | All  | \$11,495                   | \$7,466              | \$15,617             | \$1,241                    | \$255               | \$2,38        |
|                         | Tackle   |  | \$9,897                    | \$6,343              | \$13,451             | \$670                      | \$0                 | \$1,45        |
|                         | Rods & Reels                                   |  | \$16,853                   | \$7,275              | \$26,431             | \$820                      | \$0                 | \$2,26        |
|                         | Other Gear                                     |  | \$7,566                    | \$4,947              | \$10,185             | \$0                        | \$0                 | \$            |
|                         | Camping Equipment                              |  | \$365                      | \$47                 | \$682                | \$0                        | \$0                 | \$            |
|                         | Binnoculars                                    |  | \$748                      | \$0                  | \$1,497              | \$0                        | \$0                 | \$            |
|                         | Clothing                                       |  | \$4,518                    | \$1,792              | \$7,244              | \$0                        | \$0                 | \$            |
|                         | Taxidermy                                      |  | \$46                       | \$0                  | \$119                | \$0                        | \$0                 | \$            |
|                         | Magazine Subscriptions                         | ļ  | \$2,502                    | \$1,259              | \$3,746              | \$0                        | \$0                 | 9             |
|                         | Club Dues                                      |  | \$702                      | \$0                  | \$1,426              | \$0                        | \$0                 | \$ 00.00      |
|                         | License Fees                                   | ļ  | \$2,468                    | \$1,529              | \$3,408              | \$1,231                    | \$0                 | \$3,06        |
|                         | New Boat Purchase                              | <b>!</b>   | \$48,290                   | \$4,633              | \$91,947             | \$0                        | \$0                 | \$            |
|                         | Used Boat Purchase                             | <del>                                     </del> | \$1                        | \$0                  | \$2                  | \$0                        | \$0                 | 9             |
|                         | New Canoe Purchase                             | <del>                                     </del> | \$3,259                    | \$0<br>\$0           | \$7,208              | \$0                        | \$0                 | 9             |
|                         | Used Canoe Purchase                            | -  | \$0<br>\$0.675             | \$0<br>\$2.154       | \$0<br>\$14.106      | \$0<br>\$0                 | \$0<br>\$0          | 9             |
|                         | New Accessory Purchase Used Accessory Purchase | -  | \$8,675                    | \$3,154<br>\$0       | \$14,196<br>\$0      | \$0<br>\$0                 | \$0<br>\$0          | 9             |
|                         | Boat Insurance                                 | <b>+</b>   | \$0<br>\$4,965             | \$2,503              | \$0<br>\$7,427       | \$0<br>\$0                 | \$0<br>\$0          | 3             |
|                         | Boat Maintenance                               |  | \$5,223                    | \$2,320              | \$8,127              | \$0<br>\$0                 | \$0<br>\$0          | 4             |
|                         | Boat Maintenance Boat Registration             | <del> </del>                                     | \$2,103                    | \$2,320<br>\$916     | \$3,291              | \$0<br>\$0                 | \$0                 | 9             |
|                         | Boat Storage                                   | <b>-</b>   | \$18,251                   | \$0                  | \$50,696             | \$0<br>\$0                 | \$0                 |               |
|                         | Boat Purchase Fees                             | <b>†</b>   | \$2,056                    | \$172                | \$3,939              | \$0<br>\$0                 | \$0                 | - 3           |
|                         | New Vehicle Purchase                           | 1  | \$5,293                    | \$0                  | \$13,282             | \$0                        | \$0                 |               |
|                         | Used Vehicle Purchase                          | 1  | \$2,880                    | \$0                  | \$5,920              | \$0                        | \$0                 |               |
|                         | Vehicle Insurance                              | 1  | \$5,853                    | \$987                | \$10,719             | \$0                        | \$0                 | 9             |
|                         | Vehicle Maintenance                            | 1  | \$2,770                    | \$562                | \$4,977              | \$0                        | \$0                 | 9             |
|                         | Vehicle Purchase Fees                          | 1  | \$495                      | \$38                 | \$952                | \$0                        | \$0                 |               |
|                         | New Home Purchase                              | İ  | \$0                        | \$0                  | \$0                  | \$0                        | \$0                 |               |
|                         | Second Home Insurance                          | 1  | \$555                      | \$0                  | \$1,566              | \$0                        | \$0                 |               |
|                         | Second Home Maintenance                        | 1  | \$7,690                    | \$0                  | \$21,813             | \$0                        | \$0                 |               |
|                         | Second Home Property Tax                       | İ  | \$0                        | \$0                  | \$0                  | \$0                        | \$0                 | 9             |
|                         | Second Home Purchase Fee                       |  | \$0                        | \$0                  | \$0                  | \$0                        | \$0                 | \$            |
|                         | Real Estate Commissions                        | 1  | \$0                        | \$0                  | \$0                  | \$0                        | \$0                 | \$            |
|                         | Total Annual                                   |  | \$164,025                  | \$100,886            | \$227,165            | \$2,721                    | \$129               | \$5,31        |
|                         |  | T .  | \$179,483                  | \$108,736            | \$250,480            |                            |                     | * - 7 * -     |

193

Table 1034. Total Economic Impacts Generated in Georgia from Marine Recreational Fishing Expenditures by Resident Status in 2006 (in thousands of dollars except employment is total jobs)

| GA                    | ,               | Expenditures | Direct Impact | Indirect Impact | Induced Impact | Total Impact |
|-----------------------|-----------------|--------------|---------------|-----------------|----------------|--------------|
| Impact Type           | Resident Status | \$175,520    |               |                 | \$39,721       | \$186,781    |
| Output (\$1,000)      | Resident        |              |               |                 |                |              |
|                       | Non-Resident    | \$3,963      | \$1,657       | \$600           | \$2,723        | \$4,980      |
|                       | Total           | \$179,483    | \$106,543     | \$42,774        | \$42,444       | \$191,761    |
| Value Added (\$1,000) | Resident Status | \$175,520    | \$46,542      | \$24,530        | \$24,037       | \$95,109     |
|                       | Resident        |              |               |                 |                |              |
|                       | Non-Resident    | \$3,963      | \$2,052       | \$327           | \$2,134        | \$4,513      |
|                       | Total           | \$179,483    | \$48,594      | \$24,857        | \$26,171       | \$99,622     |
| Income (\$1,000)      | Resident Status | \$175,520    | \$33,672      | \$15,830        | \$12,512       | \$62,013     |
|                       | Resident        |              |               |                 |                |              |
|                       | Non-Resident    | \$3,963      | \$1,665       | \$205           | \$1,599        | \$3,469      |
|                       | Total           | \$179,483    | \$35,337      | \$16,034        | \$14,111       | \$65,482     |
| Employment (Jobs)     | Resident Status | \$175,520    | 862           | 300             | 339            | 1,502        |
|                       | Resident        |              |               |                 |                |              |
|                       | Non-Resident    | \$3,963      | 34            | 4               | 35             | 73           |
|                       | Total           | \$179,483    | 896           | 304             | 374            | 1,574        |

Table 135. Total Sales/Output Generated in Georgia from Marine Recreational Fishing in 2006 (in thousands of dollars)

| of dollars)       | GA                       | Expenditures   | Direct Impact | Indirect Impact | Induced Impact                    | Total Impact |
|-------------------|--------------------------|----------------|---------------|-----------------|-----------------------------------|--------------|
| Impact Type       | Impact Category          | \$4,972        | \$3,158       |                 | \$1,107                           | \$5,152      |
| Trip Impacts      | Private Transportation   | φ4,972         | φ3,130        | φοου            | φ1,107                            | φυ, 152      |
| Trip impacts      | Public Transportation    | \$0            | \$0           | \$0             | \$0                               | \$0          |
|                   | Auto Rental              | \$0            | \$0           |                 | \$0                               | \$0          |
|                   | Food from Grocery Stores | \$1,162        | \$585         |                 | \$215                             | \$1,058      |
|                   | Food from Restaurants    | \$271          | \$271         | \$124           | \$100                             | \$494        |
|                   | Lodging                  | \$226          | \$226         |                 | \$83                              | \$396        |
|                   | Boat Fuel                | \$2,760        | \$1,753       |                 | \$615                             | \$2,859      |
|                   | Boat & Equipment Rental  | \$102          | \$102         | \$38            | \$37                              | \$177        |
|                   | Charter Fees             | \$947          | \$947         | \$349           | \$338                             | \$1,635      |
|                   | Charter Crew Tips        | \$0            | \$0           | \$0             | \$0                               | \$1,033      |
|                   | Catch Processing         | \$0            | \$0           |                 | \$0                               | \$0          |
|                   | Access & Parking         | \$79           | \$79          |                 | \$27                              | \$138        |
|                   | Bait                     | \$1,752        | \$646         |                 | \$274                             | \$1,138      |
|                   | Ice                      | \$287          | \$126         |                 | \$48                              | \$221        |
|                   | Tackle Used on Trip      | \$178          | \$97          | \$33            | \$41                              | \$171        |
|                   | Tournament Fees          | \$0            | \$0           | \$33            | \$0                               | \$171        |
|                   | Gifts and Souvenirs      | \$1            | \$0           |                 | \$0<br>\$0                        | \$0<br>\$1   |
|                   | Trip Total               | \$12,736       | \$7,991       | \$2,562         | \$2,885                           | \$13,438     |
| Durable Impacts   | Tackle                   | \$10,567       | \$5,742       | \$2,396         | \$2,003                           | \$10,240     |
| Durable Illipacts | Rods & Reels             | \$17,673       | \$9,602       | \$4,007         | \$3,515                           | \$17,124     |
|                   | Other Gear               | \$7,566        | \$4,111       | \$1,716         | \$1,505                           | \$7,331      |
|                   | Camping Equipment        | \$365<br>\$365 | \$177         | \$70            |                                   | \$302        |
|                   | Binnoculars              | \$748          | \$623         |                 | \$226                             | \$1,051      |
|                   | Clothing                 | \$4.518        | \$2,416       | \$1.071         | \$767                             | \$4,255      |
|                   | Taxidermy                | \$46           | \$46          | + /-            | \$16                              | \$89         |
|                   | Magazine Subscriptions   | \$2,502        | \$1,016       |                 | \$350                             | \$1,744      |
|                   | Club Dues                | \$702          | \$702         | \$259           | \$251                             | \$1,212      |
|                   | License Fees             | \$3,700        | \$2,468       |                 | \$3,920                           | \$6,388      |
|                   | New Boat Purchase        | \$48,290       | \$13,859      | \$4,780         | \$5,752                           | \$24,391     |
|                   | Used Boat Purchase       | ψ+0,230<br>\$1 | \$1           | \$0             | \$0                               | \$1          |
|                   | New Canoe Purchase       | \$3,259        | \$935         |                 | \$388                             | \$1,646      |
|                   | Used Canoe Purchase      | \$0            | \$0           |                 | \$0                               | \$0          |
|                   | New Accessory Purchase   | \$8,675        | \$5,940       |                 | \$2,450                           | \$10,361     |
|                   | Used Accessory Purchase  | \$0            | \$0           |                 | \$0                               | \$0          |
|                   | Boat Insurance           | \$4,965        | \$4,965       | \$2,422         | \$1,815                           | \$9,202      |
|                   | Boat Maintenance         | \$5,223        | \$1,499       |                 | \$359                             | \$2,502      |
|                   | Boat Registration        | \$2,103        | \$2,103       |                 | \$1,528                           | \$3,632      |
|                   | Boat Storage             | \$18,251       | \$18,251      |                 | \$5,554                           | \$34,138     |
|                   | Boat Purchase Fees       | \$2,056        | \$2,056       |                 | \$915                             | \$3,622      |
|                   | New Vehicle Purchase     | \$5,293        | \$1,796       | *               | \$280                             | \$2,575      |
|                   | Used Vehicle Purchase    | \$2,880        | \$2,880       |                 | \$1,325                           | \$5,078      |
|                   | Vehicle Insurance        | \$5,853        | \$5,853       |                 | \$2,139                           | \$10,848     |
|                   | Vehicle Maintenance      | \$2,770        | \$2,770       | . ,             | \$1,016                           | \$4,573      |
|                   | Vehicle Purchase Fees    | \$495          | \$495         |                 | \$220                             | \$872        |
|                   | New Home Purchase        | \$0            |               |                 |                                   |              |
|                   | Second Home Insurance    | \$555          |               |                 | \$203                             |              |
|                   | Second Home Maintenance  | \$7,690        |               |                 |                                   | \$14,116     |
|                   | Second Home Property Tax | \$0            | \$0           |                 |                                   | \$0          |
|                   | Second Home Purchase Fee | \$0            | \$0           |                 | \$0                               | \$0          |
|                   | Real Estate Commissions  | \$0            | \$0           |                 | \$0                               | \$0          |
|                   | Total Annual             | \$166,747      | \$98,552      |                 | \$39,559                          | \$178,323    |
| Total             | i otal Alliudi           | \$179,483      |               |                 | . ,                               | \$191,761    |
| ı olai            |                          | ψ1/3,403       | ψ100,543      | ψ42,114         | ψ <del>4</del> ∠, <del>44</del> 4 | ψισι,/ΟΙ     |

Table~136.~Total~Value-Added~Generated~in~Georgia~from~Marine~Recreational~Fishing~in~2006~(in~thousands~of~dollars)

| Impact Type   | \$3,210<br>\$0,20<br>\$560<br>\$249<br>\$233<br>\$1,782<br>\$102<br>\$943<br>\$0,50<br>\$127<br>\$104<br>\$104<br>\$104<br>\$104<br>\$104<br>\$104<br>\$104<br>\$104                                    |
|---|---|
| Private Transportation  | \$0<br>\$560<br>\$249<br>\$233<br>\$1,782<br>\$102<br>\$943<br>\$0<br>\$75<br>\$683<br>\$127<br>\$102<br>\$0<br>\$0<br>\$0<br>\$0<br>\$0<br>\$0<br>\$0<br>\$0<br>\$0<br>\$0<br>\$0<br>\$0<br>\$0        |
| Public Transportation   | \$0<br>\$560<br>\$249<br>\$233<br>\$1,782<br>\$102<br>\$943<br>\$0<br>\$0<br>\$75<br>\$683<br>\$127<br>\$104  |
| Auto Rental   \$0   | \$0<br>\$560<br>\$249<br>\$233<br>\$1,782<br>\$102<br>\$943<br>\$0<br>\$0<br>\$75<br>\$683<br>\$127<br>\$102<br>\$0<br>\$0<br>\$0<br>\$0<br>\$0<br>\$0<br>\$0<br>\$0<br>\$0<br>\$0<br>\$0<br>\$0<br>\$0 |
| Food from Grocery Stores   \$1,162   \$297   \$132   \$130     Food from Restaurants   \$271   \$129   \$60   \$60     Lodging   \$226   \$134   \$49   \$50     Boat Fuel   \$2,760   \$1,121   \$289   \$372     Boat & Equipment Rental   \$102   \$58   \$21   \$22     Charter Fees   \$947   \$541   \$197   \$205     Charter Crew Tips   \$0   \$0   \$0   \$0     Catch Processing   \$0   \$0   \$0   \$0     Access & Parking   \$79   \$40   \$118   \$17     Bait   \$1,752   \$333   \$128   \$166     Ice   \$287   \$72   \$27   \$29     Tackle Used on Trip   \$178   \$60   \$19   \$25     Tournament Fees   \$0   \$0   \$0   \$0     Gifts and Souvenirs   \$1   \$0   \$0   \$0     Trip Total   \$12,736   \$4,863   \$1,462   \$1,746     Durable Impacts   Tackle   \$10,567   \$2,119   \$1,256   \$1,272     Other Gear   \$7,566   \$1,517   \$899   \$911     Camping Equipment   \$365   \$53   \$36   \$33     Binnoculars   \$748   \$364   \$107   \$137     Clothing   \$4,518   \$732   \$577   \$464     Taxidermy   \$46   \$12   \$17   \$10     Magazine Subscriptions   \$2,502   \$467   \$207   \$212     Club Dues   \$702   \$401   \$146   \$152     License Fees   \$3,700   \$3,700   \$0   \$0     New Canoe Purchase   \$48,290   \$8,225   \$2,781   \$3,481     Used Boat Purchase   \$48,290   \$555   \$188   \$235 | \$560<br>\$249<br>\$233<br>\$1,782<br>\$102<br>\$943<br>\$0<br>\$75<br>\$683<br>\$127<br>\$102<br>\$0   |
| Food from Restaurants   | \$249<br>\$233<br>\$1,782<br>\$102<br>\$943<br>\$0<br>\$0<br>\$75<br>\$683<br>\$127<br>\$102<br>\$0   |
| Lodging   | \$233<br>\$1,782<br>\$102<br>\$943<br>\$6<br>\$6<br>\$75<br>\$687<br>\$127<br>\$104   |
| Boat Fuel   \$2,760   \$1,121   \$289   \$372   | \$1,782<br>\$102<br>\$943<br>\$6<br>\$6<br>\$75<br>\$687<br>\$127<br>\$104  |
| Boat & Equipment Rental   \$102   \$58   \$21   \$22     Charter Fees   \$947   \$541   \$197   \$205     Charter Crew Tips   \$0   \$0   \$0   \$0     Catch Processing   \$0   \$0   \$0   \$0     Access & Parking   \$79   \$40   \$18   \$17     Bait   \$1,752   \$393   \$128   \$166     Ice   \$287   \$72   \$27   \$29     Tackle Used on Trip   \$178   \$60   \$19   \$25     Tournament Fees   \$0   \$0   \$0   \$0     Gifts and Souvenirs   \$1   \$0   \$0   \$0     Trip Total   \$12,736   \$4,863   \$1,462   \$1,746     Durable Impacts   Tackle   \$10,567   \$2,119   \$1,256   \$1,272     Rods & Reels   \$17,673   \$3,343   \$2,100   \$2,127     Other Gear   \$7,566   \$1,517   \$899   \$911     Camping Equipment   \$365   \$53   \$36   \$33     Binnoculars   \$748   \$364   \$107   \$137     Clothing   \$4,518   \$732   \$577   \$464     Taxidermy   \$46   \$12   \$17   \$10     Magazine Subscriptions   \$2,502   \$457   \$207   \$212     Club Dues   \$702   \$401   \$146   \$152     License Fees   \$3,700   \$3,700   \$0   \$2,858     New Boat Purchase   \$48,290   \$8,225   \$2,781   \$3,481     Used Boat Purchase   \$48,290   \$8,255   \$188   \$235  | \$102<br>\$943<br>\$0<br>\$0<br>\$75<br>\$687<br>\$127<br>\$104   |
| Charter Fees  | \$943<br>\$0<br>\$0<br>\$75<br>\$687<br>\$127<br>\$104  |
| Charter Crew Tips   | \$0<br>\$75<br>\$687<br>\$127<br>\$104  |
| Catch Processing   \$0  | \$0<br>\$75<br>\$687<br>\$127<br>\$104<br>\$0   |
| Access & Parking  | \$75<br>\$687<br>\$127<br>\$104<br>\$0  |
| Bait   \$1,752   \$393   \$128   \$166     Ice   \$287   \$72   \$27   \$29     Tackle Used on Trip   \$178   \$60   \$19   \$25     Tournament Fees   \$0   \$0   \$0   \$0     Gifts and Souvenirs   \$1   \$0   \$0   \$0     Trip Total   \$12,736   \$4,863   \$1,462   \$1,746     Tackle   \$10,567   \$2,119   \$1,256   \$1,272     Rods & Reels   \$17,673   \$3,543   \$2,100   \$2,127     Other Gear   \$7,566   \$1,517   \$899   \$911     Camping Equipment   \$365   \$53   \$36   \$33     Binnoculars   \$748   \$364   \$107   \$137     Clothing   \$4,518   \$732   \$577   \$464     Taxidermy   \$46   \$12   \$17   \$10     Magazine Subscriptions   \$2,502   \$457   \$207   \$212     Club Dues   \$702   \$401   \$146   \$152     License Fees   \$3,700   \$3,700   \$0   \$2,858     New Boat Purchase   \$48,290   \$8,225   \$2,781   \$3,481     Used Boat Purchase   \$3,259   \$555   \$188   \$235     New Canoe Purchase   \$3,259   \$555   \$188   \$235  | \$687<br>\$127<br>\$104<br>\$0  |
| Ice   | \$127<br>\$104<br>\$0<br>\$0  |
| Tackle Used on Trip   | \$10 <sup>2</sup><br>\$0<br>\$0   |
| Tournament Fees   \$0   \$0   \$0   \$0   \$0   \$0   \$0   \$  | \$(<br>\$(  |
| Gifts and Souvenirs   | \$(   |
| Trip Total  |   |
| Durable Impacts         Tackle         \$10,567         \$2,119         \$1,256         \$1,272           Rods & Reels         \$17,673         \$3,543         \$2,100         \$2,127           Other Gear         \$7,566         \$1,517         \$899         \$911           Camping Equipment         \$365         \$53         \$36         \$33           Binnoculars         \$748         \$364         \$107         \$137           Clothing         \$4,518         \$732         \$577         \$464           Taxidermy         \$46         \$12         \$17         \$10           Magazine Subscriptions         \$2,502         \$457         \$207         \$212           Club Dues         \$702         \$401         \$146         \$152           License Fees         \$3,700         \$3,700         \$0         \$2,858           New Boat Purchase         \$48,290         \$8,225         \$2,781         \$3,481           Used Boat Purchase         \$1         \$0         \$0         \$0           New Canoe Purchase         \$3,259         \$555         \$188         \$235   |   |
| Rods & Reels         \$17,673         \$3,543         \$2,100         \$2,127           Other Gear         \$7,566         \$1,517         \$899         \$911           Camping Equipment         \$365         \$53         \$36         \$33           Binnoculars         \$748         \$364         \$107         \$137           Clothing         \$4,518         \$732         \$577         \$464           Taxidermy         \$46         \$12         \$17         \$10           Magazine Subscriptions         \$2,502         \$457         \$207         \$212           Club Dues         \$702         \$401         \$146         \$152           License Fees         \$3,700         \$3,700         \$0         \$2,858           New Boat Purchase         \$48,290         \$8,225         \$2,781         \$3,481           Used Boat Purchase         \$1         \$0         \$0         \$0           New Canoe Purchase         \$3,259         \$555         \$188         \$235   | \$4,646   |
| Other Gear         \$7,566         \$1,517         \$899         \$911           Camping Equipment         \$365         \$53         \$36         \$33           Binnoculars         \$748         \$364         \$107         \$137           Clothing         \$4,518         \$732         \$577         \$464           Taxidermy         \$46         \$12         \$17         \$10           Magazine Subscriptions         \$2,502         \$457         \$207         \$212           Club Dues         \$702         \$401         \$146         \$152           License Fees         \$3,700         \$3,700         \$0         \$2,858           New Boat Purchase         \$48,290         \$8,225         \$2,781         \$3,481           Used Boat Purchase         \$1         \$0         \$0         \$0           New Canoe Purchase         \$3,259         \$555         \$188         \$235   | \$7,770   |
| Camping Equipment         \$365         \$53         \$36         \$33           Binnoculars         \$748         \$364         \$107         \$137           Clothing         \$4,518         \$732         \$577         \$464           Taxidermy         \$46         \$12         \$17         \$10           Magazine Subscriptions         \$2,502         \$457         \$207         \$212           Club Dues         \$702         \$401         \$146         \$152           License Fees         \$3,700         \$3,700         \$0         \$2,858           New Boat Purchase         \$48,290         \$8,225         \$2,781         \$3,481           Used Boat Purchase         \$1         \$0         \$0         \$0           New Canoe Purchase         \$3,259         \$555         \$188         \$235  | \$3,327   |
| Binnoculars         \$748         \$364         \$107         \$137           Clothing         \$4,518         \$732         \$577         \$464           Taxidermy         \$46         \$12         \$17         \$10           Magazine Subscriptions         \$2,502         \$457         \$207         \$212           Club Dues         \$702         \$401         \$146         \$152           License Fees         \$3,700         \$3,700         \$0         \$2,858           New Boat Purchase         \$48,290         \$8,225         \$2,781         \$3,481           Used Boat Purchase         \$1         \$0         \$0         \$0           New Canoe Purchase         \$3,259         \$555         \$188         \$235   | \$122   |
| Clothing         \$4,518         \$732         \$577         \$464           Taxidermy         \$46         \$12         \$17         \$10           Magazine Subscriptions         \$2,502         \$457         \$207         \$212           Club Dues         \$702         \$401         \$146         \$152           License Fees         \$3,700         \$3,700         \$0         \$2,858           New Boat Purchase         \$48,290         \$8,225         \$2,781         \$3,481           Used Boat Purchase         \$1         \$0         \$0         \$0           New Canoe Purchase         \$3,259         \$555         \$188         \$235   | \$607   |
| Taxidermy         \$46         \$12         \$17         \$10           Magazine Subscriptions         \$2,502         \$457         \$207         \$212           Club Dues         \$702         \$401         \$146         \$152           License Fees         \$3,700         \$3,700         \$0         \$2,858           New Boat Purchase         \$48,290         \$8,225         \$2,781         \$3,481           Used Boat Purchase         \$1         \$0         \$0         \$0           New Canoe Purchase         \$3,259         \$555         \$188         \$235  | \$1,774   |
| Magazine Subscriptions         \$2,502         \$457         \$207         \$212           Club Dues         \$702         \$401         \$146         \$152           License Fees         \$3,700         \$3,700         \$0         \$2,858           New Boat Purchase         \$48,290         \$8,225         \$2,781         \$3,481           Used Boat Purchase         \$1         \$0         \$0         \$0           New Canoe Purchase         \$3,259         \$555         \$188         \$235  | \$39  |
| Club Dues         \$702         \$401         \$146         \$152           License Fees         \$3,700         \$3,700         \$0         \$2,858           New Boat Purchase         \$48,290         \$8,225         \$2,781         \$3,481           Used Boat Purchase         \$1         \$0         \$0         \$0           New Canoe Purchase         \$3,259         \$555         \$188         \$235   | \$876   |
| License Fees         \$3,700         \$3,700         \$0         \$2,858           New Boat Purchase         \$48,290         \$8,225         \$2,781         \$3,481           Used Boat Purchase         \$1         \$0         \$0         \$0           New Canoe Purchase         \$3,259         \$555         \$188         \$235   | \$699   |
| New Boat Purchase         \$48,290         \$8,225         \$2,781         \$3,481           Used Boat Purchase         \$1         \$0         \$0         \$0           New Canoe Purchase         \$3,259         \$555         \$188         \$235  | \$6,558   |
| Used Boat Purchase         \$1         \$0         \$0         \$0           New Canoe Purchase         \$3,259         \$555         \$188         \$235   | \$14,487  |
| New Canoe Purchase         \$3,259         \$555         \$188         \$235  | \$1   |
|   | \$978   |
| Used Canoe Purchase \$0 \$0 \$0 \$0 \$0 \$0   | \$(   |
| New Accessory Purchase         \$8,675         \$3,148         \$1,099         \$1,483  | \$5,730   |
| Used Accessory Purchase \$0 \$0 \$0 \$0   | \$(   |
| Boat Insurance \$4,965 \$2,009 \$1,705 \$1,098  | \$4,812   |
| Boat Maintenance \$5,223 \$374 \$275 \$217  | \$866   |
| Boat Registration \$2,103 \$2,103 \$0 \$925   | \$3,028   |
| Boat Storage \$18,251 \$4,130 \$6,347 \$3,361   | \$13,837  |
| Boat Purchase Fees \$2,056 \$1,343 \$388 \$554  | \$2,284   |
| New Vehicle Purchase \$5,293 \$284 \$236 \$170  | \$689   |
| Used Vehicle Purchase \$2,880 \$1,900 \$521 \$802   | \$3,223   |
| Vehicle Insurance         \$5,853         \$2,368         \$2,010         \$1,295   | \$5,673   |
| Vehicle Maintenance         \$2,770         \$1,310         \$435         \$615   | \$2,360   |
| Vehicle Purchase Fees         \$495         \$323         \$93         \$133  | \$550   |
| New Home Purchase \$0 \$0 \$0 \$0   | \$(   |
| Second Home Insurance   \$555   \$225   \$191   \$123   | \$538   |
| <b>Second Home Maintenance</b> \$7,690 \$2,536 \$1,782 \$1,759  | \$6,077   |
| Second Home Property Tax \$0 \$0 \$0 \$0  | \$(   |
| Second Home Purchase Fee \$0 \$0 \$0 \$0  | \$(   |
| Real Estate Commissions \$0 \$0 \$0   | \$(   |
| Total Annual \$166,747 \$43,731 \$23,395 \$24,425   |   |
| Total \$179,483 \$48,594 \$24,857 \$26,171  | \$91,551  |

Table 137. Total Income Generated in Georgia from Marine Recreational Fishing in 2006 (in thousands of dollars)

| dollars)        | CA  |            | Diverse Impressed | Indianat Imman | Induced Immed  | Total Immass |
|-----------------|---|------------|-------------------|----------------|----------------|--------------|
| Immost Tuns     | GA  |            |                   |                | Induced Impact |              |
| Impact Type     | Impact Category                               | \$4,972    | \$1,057           | \$330          | \$349          | \$1,735      |
| Trip Impacts    | Private Transportation                        | \$0        | ¢0                | ¢0             | ¢0             | <b></b>      |
|                 | Public Transportation                         |            | \$0               | \$0            | \$0            | \$0          |
|                 | Auto Rental                                   | \$0        | \$0               |                | \$0            | \$0          |
|                 | Food from Grocery Stores                      | \$1,162    | \$187             | \$82           | \$68           | \$337        |
|                 | Food from Restaurants                         | \$271      | \$91              | \$34           | \$31           | \$156        |
|                 | Lodging                                       | \$226      | \$75              | \$28           | \$26           | \$130        |
|                 | Boat Fuel                                     | \$2,760    | \$587             | \$183          | \$194          | \$963        |
|                 | Boat & Equipment Rental                       | \$102      | \$33              |                | \$12           | \$57         |
|                 | Charter Fees                                  | \$947      | \$304             | \$120          | \$107          | \$531        |
|                 | Charter Crew Tips                             | \$0        | \$0               | \$0            | \$0            | \$0          |
|                 | Catch Processing                              | \$0        | \$0               |                | \$0            | \$0          |
|                 | Access & Parking                              | \$79       | \$22              | \$12           | \$9            | \$43         |
|                 | Bait  | \$1,752    | \$264             |                | \$86           | \$430        |
|                 | Ice   | \$287      | \$44              | \$16           | \$15           | \$75         |
|                 | Tackle Used on Trip                           | \$178      | \$40              | \$12           | \$13           | \$65         |
|                 | Tournament Fees                               | \$0        | \$0               | \$0            | \$0            | \$0          |
|                 | Gifts and Souvenirs                           | \$1        | \$0               | \$0            | \$0            | \$0          |
|                 | Trip Total                                    | \$12,736   | \$2,703           | \$910          | \$909          | \$4,522      |
| Durable Impacts | Tackle  | \$10,567   | \$1,793           | \$792          | \$662          | \$3,247      |
| _               | Rods & Reels                                  | \$17,673   | \$2,999           | \$1,324        | \$1,107        | \$5,430      |
|                 | Other Gear                                    | \$7,566    | \$1,284           | \$567          | \$474          | \$2,325      |
|                 | Camping Equipment                             | \$365      | \$47              | \$22           | \$17           | \$86         |
|                 | Binnoculars                                   | \$748      | \$210             | \$69           | \$71           | \$350        |
|                 | Clothing                                      | \$4,518    | \$614             | \$350          | \$242          | \$1,205      |
|                 | Taxidermy                                     | \$46       | \$10              | \$9            | \$5            | \$25         |
|                 | Magazine Subscriptions                        | \$2,502    | \$306             |                | \$110          | \$545        |
|                 | Club Dues                                     | \$702      | \$225             |                | \$79           | \$393        |
|                 | License Fees                                  | \$3,700    | \$3,393           | \$0            | \$1,976        | \$5,369      |
|                 | New Boat Purchase                             | \$48,290   | \$5,517           | \$1,688        | \$1,812        | \$9,017      |
|                 | Used Boat Purchase                            | \$1        | \$0               | . ,            | \$0            | \$1          |
|                 | New Canoe Purchase                            | \$3,259    | \$372             | \$114          | \$122          | \$609        |
|                 | Used Canoe Purchase                           | \$0        | \$0               |                | \$0            | \$0          |
|                 | New Accessory Purchase                        | \$8,675    | \$2,386           | \$688          | \$772          | \$3,847      |
|                 | Used Accessory Purchase                       | \$0        | \$0               |                | \$0            | \$0          |
|                 | Boat Insurance                                | \$4,965    | \$1,341           | \$935          | \$572          | \$2,848      |
|                 | Boat Maintenance                              | \$5,223    | \$281             | \$170          | \$113          | \$564        |
|                 | Boat Registration                             | \$2,103    | \$1,929           |                | \$481          | \$2,410      |
|                 | Boat Storage                                  | \$18,251   | \$2,121           | \$4,755        | \$1,749        | \$8,626      |
|                 | Boat Purchase Fees                            | \$2,056    | \$878             |                | \$288          | \$1,432      |
|                 | New Vehicle Purchase                          | \$5,293    | \$198             |                | \$88           | \$440        |
|                 | Used Vehicle Purchase                         | \$2,880    | \$1,339           |                | \$417          | \$2,071      |
|                 | Vehicle Insurance                             | \$5,853    |                   |                | \$674          | \$3,357      |
|                 | Vehicle Insurance                             | \$2,770    | \$1,003           |                | \$320          | \$1,585      |
|                 | Vehicle Purchase Fees                         | \$495      | \$211             |                | \$69           | \$345        |
|                 | New Home Purchase                             | \$495      |                   |                |                |              |
|                 |   | \$555      |                   |                |                |              |
|                 | Second Home Insurance Second Home Maintenance | \$7,690    |                   |                |                |              |
|                 |   | \$7,690    | \$2,444           |                |                | \$4,515      |
|                 | Second Home Property Tax                      | \$0        |                   |                |                | \$0          |
|                 | Second Home Purchase Fee                      | \$0<br>\$0 | \$0<br>\$0        |                | \$0<br>\$0     |              |
|                 | Real Estate Commissions                       |            |                   |                |                | \$0          |
| <b>T</b>        | Total Annual                                  | \$166,747  | \$32,634          |                | \$13,202       | \$60,960     |
| Total           |   | \$179,483  | \$35,337          | \$16,034       | \$14,111       | \$65,482     |

Table 138. Total Employment Generated in Georgia from Marine Recreational Fishing in 2006 (employment is total jobs, expenditures are in thousands of dollars)

| 3                        | GA I                     | Expenditures | Direct Impact | Indirect Impact | Induced Impact | Total Impact |
|--------------------------|--------------------------|--------------|---------------|-----------------|----------------|--------------|
| Impost Type              | Impact Category          | \$4,972      |               | mairect impact  | muuceu impaci  | 40<br>40     |
| Impact Type Trip Impacts |                          | \$4,972      | 24            | /               | 9              | 40           |
| i rip impacts            | Private Transportation   | <b>¢</b> 0   | 0             | 0               | 0              |              |
|                          | Public Transportation    | \$0          | 0             |                 | 0              |              |
| _                        | Auto Rental              | \$0          | 0             | 0               | 0              |              |
| _                        | Food from Grocery Stores | \$1,162      | 6             |                 | 2              | 10           |
| _                        | Food from Restaurants    | \$271        | 5             | 1               | 1              |              |
| _                        | Lodging                  | \$226        | 3             | 1               | 1              | 4            |
| <u> </u>                 | Boat Fuel                | \$2,760      | 13            | 4               | 5              |              |
| L                        | Boat & Equipment Rental  | \$102        | 2             | 0               | 0              |              |
| _                        | Charter Fees             | \$947        | 15            | 3               | 3              |              |
| _                        | Charter Crew Tips        | \$0          | 0             |                 | 0              |              |
| _                        | Catch Processing         | \$0          | 0             |                 | 0              |              |
| L                        | Access & Parking         | \$79         | 1             | 0               | 0              |              |
| L                        | Bait                     | \$1,752      | 10            | 2               | 2              |              |
| L                        | Ice                      | \$287        | 1             | 0               | 0              |              |
| L                        | Tackle Used on Trip      | \$178        | 1             | 0               | 0              |              |
| L                        | Tournament Fees          | \$0          | 0             |                 | 0              |              |
|                          | Gifts and Souvenirs      | \$1          | 0             | 0               | 0              |              |
|                          | Trip Total               | \$12,736     | 81            | 20              | 25             |              |
| Durable Impacts          | Tackle                   | \$10,567     | 24            | 15              | 18             | 57           |
|                          | Rods & Reels             | \$17,673     | 41            | 25              | 30             | 96           |
|                          | Other Gear               | \$7,566      | 17            | 11              | 13             | 41           |
|                          | Camping Equipment        | \$365        | 1             | 0               | 0              | 2            |
|                          | Binnoculars              | \$748        | 2             | 1               | 2              |              |
|                          | Clothing                 | \$4,518      | 21            | 7               | 7              | 34           |
|                          | Taxidermy                | \$46         | 1             | 0               | 0              | 1            |
|                          | Magazine Subscriptions   | \$2,502      | 4             | 2               | 3              | 10           |
|                          | Club Dues                | \$702        | 11            | 2               | 2              | 15           |
|                          | License Fees             | \$3,700      | 67            | 0               | 45             | 112          |
|                          | New Boat Purchase        | \$48,290     | 280           | 35              | 49             | 364          |
|                          | Used Boat Purchase       | \$1          | 0             | 0               | 0              | (            |
|                          | New Canoe Purchase       | \$3,259      | 19            | 2               | 3              | 25           |
|                          | Used Canoe Purchase      | \$0          | 0             | 0               | 0              | (            |
|                          | New Accessory Purchase   | \$8,675      | 67            | 13              | 21             | 101          |
|                          | Used Accessory Purchase  | \$0          | 0             | 0               | 0              | (            |
|                          | Boat Insurance           | \$4,965      | 20            | 15              | 15             | 50           |
|                          | Boat Maintenance         | \$5,223      | 7             | 3               | 3              | 13           |
| <u> </u>                 | Boat Registration        | \$2,103      | 38            | 0               | 13             |              |
| F                        | Boat Storage             | \$18,251     | 38            | 83              | 47             | 168          |
| <u> </u>                 | Boat Purchase Fees       | \$2,056      | 11            | 6               | 8              |              |
| <u> </u>                 | New Vehicle Purchase     | \$5,293      | 2             | 3               | 2              |              |
|                          | Used Vehicle Purchase    | \$2,880      | 27            | 7               | 11             |              |
|                          | Vehicle Insurance        | \$5,853      | 23            | 18              | 18             |              |
| F                        | Vehicle Maintenance      | \$2,770      | 34            | 6               | 9              |              |
|                          | Vehicle Purchase Fees    | \$495        | 3             |                 | 2              |              |
|                          | New Home Purchase        | \$0          | _             | _               | _              |              |
| <u> </u>                 | Second Home Insurance    | \$555        |               | 2               | 2              |              |
| <u> </u>                 | Second Home Maintenance  | \$7,690      |               |                 | 25             |              |
| <u> </u>                 | Second Home Property Tax | \$0          |               |                 |                |              |
| F                        | Second Home Purchase Fee | \$0<br>\$0   | 0             |                 |                |              |
| F                        | Real Estate Commissions  | \$0<br>\$0   | 0             |                 | 0              |              |
| l l                      |                          | \$166,747    | 815           |                 | 350            |              |
| <del> </del>             | Total Annual             |              |               |                 |                |              |

Table 139. Total Economic Impacts Generated in Georgia from Marine Recreational Fishing Trip Expenditures by Resident Status and Mode in 2006 (in thousands of dollars except employment is total jobs)

| G              | iΑ              | Expenditures (\$1,000) | Output (\$1,000) | Value Added (\$1,000) | Income (\$1,000) | Employment (Jobs) |
|----------------|-----------------|------------------------|------------------|-----------------------|------------------|-------------------|
| Fishing Mode   | Resident Status | \$1,112                | \$1,741          | \$1,012               | \$568            | 21                |
| Party/Charter  | Resident        |                        |                  |                       |                  |                   |
|                | Non-Resident    | \$343                  | \$459            | \$272                 | \$151            | 5                 |
|                | Total           | \$1,455                | \$2,200          | \$1,284               | \$719            | 26                |
| Private/Rental | Resident Status | \$7,002                | \$6,791          | \$4,117               | \$2,304          | 59                |
|                | Resident        | 1                      |                  |                       |                  |                   |
|                | Non-Resident    | \$175                  | \$166            | \$103                 | \$57             | 1                 |
|                | Total           | \$7,177                | \$6,957          | \$4,220               | \$2,361          | 61                |
| Shore          | Resident Status | \$3,381                | \$3,496          | \$2,088               | \$1,179          | 33                |
|                | Resident        | 1                      |                  |                       |                  |                   |
|                | Non-Resident    | \$723                  | \$786            | \$479                 | \$263            | 7                 |
|                | Total           | \$4,103                | \$4,281          | \$2,567               | \$1,442          | 39                |
| Total          | Resident Status | \$11,495               | \$12,028         | \$7,217               | \$4,051          | 113               |
|                | Resident        | ]                      |                  |                       |                  |                   |
|                | Non-Resident    | \$1,241                | \$1,410          | \$854                 | \$471            | 13                |
|                | Total           | \$12,736               | \$13,438         | \$8,071               | \$4,522          | 126               |

Table 140. Federal and State Tax Impacts Generated in Georgia from Marine Recreational Fishing in 2006 (in thousands of dollars)

| Category                                     | Entity                               | Employee Compensation | Proprietary Income | Household Expenditures | Enterprises (Corporations) | Indirect Business Tax | Total    |
|--|--------------------------------------|-----------------------|--------------------|------------------------|----------------------------|-----------------------|----------|
| Transfers                                    | Enterprises (Corporations)           | \$57                  |                    |                        |                            |                       | \$57     |
| Enterprise Sub-Total                         | Enterprises (Corporations)           | \$57                  |                    | •                      |                            |                       | \$57     |
| Corporate Profits Tax                        | Federal Government Non-Defense       |                       |                    | •                      | \$2,292                    |                       | \$2,292  |
| Indirect Business Tax: Custom Duty           | Federal Government Non-Defense       |                       |                    |                        |                            | \$311                 | \$311    |
| Indirect Business Tax: Excixe Tax            | Federal Government Non-Defense       |                       |                    | •                      |                            | \$839                 | \$839    |
| Indirect Business Tax: Fed Non Taxes         | Federal Government Non-Defense       |                       |                    |                        |                            | \$380                 | \$380    |
| Personal Tax: Estate and Gift Tax            | Federal Government Non-Defense       |                       |                    |                        |                            |                       |          |
| Personal Tax:Income Tax                      | Federal Government Non-Defense       |                       |                    | \$4,877                |                            |                       | \$4,877  |
| Personal Tax: Non Taxes (Fines-Fees)         | Federal Government Non-Defense       |                       |                    |                        |                            |                       | 1.       |
| Social Insurance Tax-Employee Contribution   | Federal Government Non-Defense       | \$3,005               | \$373              |                        |                            |                       | \$3,378  |
| Social Insurance Tax-Employer Contribution   | Federal Government Non-Defense       | \$3,050               |                    |                        |                            |                       | \$77     |
| Federal Non Defense Sub-Total                | Federal Government Non-Defense       | \$6,055               | \$373              | \$4,877                | \$2,292                    | \$1,531               | \$15,128 |
| Corporate Profit Tax                         | State/Local Government Non-Education |                       |                    |                        |                            |                       | \$206    |
| Dividends                                    | State/Local Government Non-Education |                       |                    | ī                      |                            |                       | \$424    |
| Indirect Business Tax: Motor Vehicle License | State/Local Government Non-Education |                       |                    |                        |                            | \$48                  | \$48     |
| Indirect Business Tax: Other Taxes           | State/Local Government Non-Education |                       |                    |                        |                            | \$290                 | \$290    |
| Indirect Business Tax: Property Tax          | State/Local Government Non-Education |                       |                    |                        |                            | \$3,422               | \$3,422  |
| Indirect Business Tax: S/L Non Taxes         | State/Local Government Non-Education |                       |                    | •                      |                            | \$233                 | 3 \$233  |
| Indirect Business Tax: Sales Tax             | State/Local Government Non-Education |                       |                    |                        |                            | \$4,525               | \$4,525  |
| Indirect Business Tax: Severance Tax         | State/Local Government Non-Education |                       |                    |                        |                            | \$0                   |          |
| Personal Tax: Estate and Gift Tax            | State/Local Government Non-Education |                       |                    | •                      |                            |                       | 1.       |
| Personal Tax: Income Tax                     | State/Local Government Non-Education |                       |                    | \$1,548                |                            |                       | \$1,548  |
| Personal Tax: Motor Vehicle License          | State/Local Government Non-Education |                       |                    | \$36                   |                            |                       | \$36     |
| Personal Tax: Non Taxes (Fines-Fees)         | State/Local Government Non-Education |                       |                    | \$472                  |                            |                       | \$472    |
| Personal Tax: Other Tax (Fish/Hunt)          | State/Local Government Non-Education |                       |                    | \$16                   |                            |                       | \$16     |
| Personal Tax: Property Tax                   | State/Local Government Non-Education |                       |                    | \$30                   |                            |                       | \$30     |
| Social Insurance Tax-Employee Contribution   | State/Local Government Non-Education | \$19                  |                    |                        |                            |                       | \$19     |
| Social Insurance Tax-Employer Contribution   | State/Local Government Non-Education | \$77                  |                    |                        |                            |                       | \$77     |
| State/Local Sub-Total                        | State/Local Government Non-Education | \$96                  |                    | \$2,102                | \$630                      | \$8,518               | \$11,346 |
| Total  | All                                  | \$6,208               | \$373              | \$6,980                | \$2,922                    |                       | \$26,531 |

| <del></del>         | LA  | <del></del>                                      |                       |                | nt Status        |             |
|---------------------|---|--|-----------------------|----------------|------------------|-------------|
|                     |   |  | Resid                 |                | Non-Res          |             |
|                     |   |  | Mean Expenditure      | Standard Error | Mean Expenditure | Standard Er |
| Expenditure Type    | Expenditure Category                                | Fishing Mode                                     | \$21.84               | 1.31           | \$23.72          |             |
| Trip Expenditures   | Private Transportation                              | Party/Charter                                    | A40.70                |                | <b>***</b>       |             |
|                     |   | Private/Rental                                   | \$13.73               | 0.28           | \$23.04          |             |
|                     |   | Shore  | \$17.59               | 0.58           | \$15.68          |             |
|                     | Public Transportation                               | Party/Charter                                    | \$0.00                | 0              |                  |             |
|                     |   | Private/Rental                                   | \$0.00                | 0              |                  |             |
|                     |   | Shore  | \$0.02                | 0.01           | \$0.00           |             |
|                     | Auto Rental   | Party/Charter                                    | \$2.43                | 2.43           | \$2.89           |             |
|                     |   | Private/Rental                                   | \$0.00                | 0              | \$0.21           |             |
|                     |   | Shore  | \$0.00                | 0              | \$0.00           |             |
|                     | Food from Grocery Stores                            | Party/Charter                                    | \$20.95               | 2.36           | \$18.00          |             |
|                     |   | Private/Rental                                   | \$8.32                | 0.46           | \$12.76          |             |
|                     |   | Shore  | \$11.95               | 2.1            | \$4.69           |             |
|                     | Food from Restaurants                               | Party/Charter                                    | \$7.00                | 1              | \$13.71          |             |
|                     |   | Private/Rental                                   | \$1.42                | 0.13           | \$6.06           |             |
|                     |   | Shore  | \$2.68                | 0.37           | \$2.52           |             |
|                     | Lodging   | Party/Charter                                    | \$10.56               | 1.7            | \$29.69          |             |
|                     | Louging   |  | \$4.35                | 0.55           | \$18.68          |             |
|                     |   | Private/Rental                                   |                       |                |                  |             |
|                     | Deat Food   | Shore  | \$6.71                | 1.54           | \$11.26          |             |
|                     | Boat Fuel   | Private/Rental                                   | \$13.94               | 0.43           |                  |             |
|                     | Boat & Equipment Rental                             | Party/Charter                                    | \$0.00                | 0              |                  |             |
|                     |   | Private/Rental                                   | \$0.01                | 0              |                  |             |
|                     |   | Shore  | \$0.00                | 0              | *                |             |
|                     | Charter Fees  | Party/Charter                                    | \$195.01              | 28.63          | \$205.64         | 1           |
|                     | Charter Crew Tips                                   | Party/Charter                                    | \$2.26                | 0.46           |                  |             |
|                     | Catch Processing                                    | Party/Charter                                    | \$0.00                | 0              | \$0.00           |             |
|                     |   | Private/Rental                                   | \$0.00                | 0              | \$0.00           |             |
|                     |   | Shore  | \$0.00                | 0              | \$0.00           |             |
|                     | Access & Parking                                    | Party/Charter                                    | \$0.00                | 0              | \$4.59           |             |
|                     | Ğ   | Private/Rental                                   | \$2.09                | 0.05           | \$5.76           |             |
|                     |   | Shore  | \$0.12                | 0.04           | \$4.40           |             |
|                     | Bait  | Party/Charter                                    | \$0.35                | 0.12           | \$0.07           |             |
|                     |   | Private/Rental                                   | \$5.14                | 0.28           | \$5.11           |             |
|                     |   | Shore  | \$4.44                | 0.43           |                  |             |
|                     | Ice   | Party/Charter                                    | \$0.75                | 0.15           | \$0.59           |             |
|                     | ice   |  |                       |                |                  |             |
|                     |   | Private/Rental                                   | \$1.93                | 0.06           |                  |             |
|                     |   | Shore  | \$1.75                | 0.19           | \$0.58           |             |
|                     | Tackle Used on Trip                                 | Party/Charter                                    | \$0.36                | 0.14           |                  |             |
|                     |   | Private/Rental                                   | \$3.45                | 0.29           | \$4.72           |             |
|                     |   | Shore  | \$9.03                | 1.62           |                  |             |
|                     | Tournament Fees                                     | Party/Charter                                    | \$0.00                | 0              |                  |             |
|                     |   | Private/Rental                                   | \$0.00                | 0              |                  |             |
|                     |   | Shore  | \$0.01                | 0              |                  |             |
|                     | Gifts and Souvenirs                                 | Party/Charter                                    | \$0.09                | 0.09           |                  |             |
|                     |   | Private/Rental                                   | \$0.80                | 0.56           | \$0.00           |             |
|                     |   | Shore  | \$0.01                | 0.01           | \$0.25           |             |
|                     | Trip Total  | Party/Charter                                    | \$261.61              | 38.4           | \$316.99         | 3           |
|                     |   | Private/Rental                                   | \$55.18               | 3.09           | \$97.63          | 1           |
|                     |   | Shore  | \$54.30               | 6.88           | \$47.02          |             |
| ipment Expenditures | Tackle  |  | \$80.89               | 6.02           | \$28.91          |             |
|                     | Rods & Reels  |  | \$170.12              | 16.88          | \$19.98          |             |
|                     | Other Gear  |  | \$82.06               | 9.53           | \$16.07          |             |
|                     | Camping Equipment                                   |  | \$43.61               | 24.27          | \$6.15           |             |
|                     | Binnoculars   |  | \$2.12                | 0.53           | \$0.30           |             |
|                     | Clothing  | 1  | \$53.23               | 6.52           | \$4.86           |             |
|                     | Taxidermy   | 1  | \$5.09                | 2.15           |                  |             |
|                     | Magazine Subscriptions                              | 1  | \$17.71               | 2.42           | \$12.16          |             |
|                     | Club Dues   | <del> </del>                                     | \$6.24                | 1.04           |                  |             |
|                     | License Fees  | <del>                                     </del> | \$22.57               | 2.63           | \$57.80          |             |
|                     | New Boat Purchase                                   |  | \$22.57<br>\$1,412.25 | 272.01         | \$0.00           |             |
|                     | Used Boat Purchase                                  | +  |                       |                |                  |             |
|                     |   | <del>                                     </del> | \$2.73                | 1.67           | \$0.00           |             |
|                     | New Canoe Purchase                                  | <del>                                     </del> | \$0.80                | 0.34           | \$7.10           |             |
|                     | Used Canoe Purchase                                 | <del>                                     </del> | \$0.01                | 0.01           | \$0.00           |             |
|                     | New Accessory Purchase                              | -  | \$150.60              | 20.75          |                  | 2           |
|                     | Used Accessory Purchase                             |  | \$0.09                | 0.08           |                  |             |
|                     | Boat Insurance                                      | ļ  | \$70.68               | 7.99           |                  |             |
|                     | Boat Maintenance                                    | <b></b>  | \$90.71               | 15.93          |                  |             |
|                     | Boat Registration                                   |  | \$12.40               | 1.39           |                  |             |
|                     | Boat Storage  |  | \$3.37                | 1.37           |                  |             |
|                     | Boat Purchase Fees                                  |  | \$23.60               | 5.99           | \$0.00           |             |
|                     | New Vehicle Purchase                                |  | \$30.99               | 18.23          | \$0.00           |             |
|                     | Used Vehicle Purchase                               |  | \$8.36                | 5.9            |                  | 2           |
|                     | Vehicle Insurance                                   |  | \$64.07               | 14.36          |                  | -           |
|                     | Vehicle Maintenance                                 | 1  | \$25.05               | 7.5            |                  | 1           |
|                     | Vehicle Purchase Fees                               | <u> </u>   | \$2.37                | 1.16           |                  | '           |
|                     | New Home Purchase                                   |  | \$48.43               | 37.19          |                  |             |
|                     |   | <u> </u>   |                       |                |                  |             |
|                     |   | 1  | \$12.69               | 9.17           | \$0.00           |             |
|                     | Second Home Insurance                               |  | 6440                  |                |                  |             |
|                     | Second Home Maintenance                             |  | \$119.77              | 91.58          |                  |             |
|                     | Second Home Maintenance<br>Second Home Property Tax |  | \$0.54                | 0.22           | \$0.03           |             |
|                     | Second Home Maintenance                             |  |                       |                | \$0.03<br>\$0.00 |             |

Table 142. Total Marine Recreational Fishing Expenditures in Louisiana by Resident Status in 2006 (in thousands of dollars)

| housands of doll                   | LA LA                                       |                                 |                         |                       | Residen                | t Status            |                        |                     |
|------------------------------------|---|---------------------------------|-------------------------|-----------------------|------------------------|---------------------|------------------------|---------------------|
|                                    | EA .  |                                 |                         | Resident              |                        | N                   | on-Resident            |                     |
| F                                  | F October                                   | Fishing Made                    |                         | Lower Bound           |                        | Total Expenditure   | Lower Bound            |                     |
| Expenditure Type Trip Expenditures | Expenditure Category Private Transportation | Fishing Mode<br>Party/Charter   | \$2,070                 | \$1,086               | \$3,054                | \$1,928             | \$842                  | \$3,014             |
|                                    |   | Private/Rental                  | \$42,744                | \$37,332              | \$48,155               | \$6,195             | \$4,613                | \$7,778             |
|                                    | Public Transportation                       | Shore<br>Party/Charter          | \$15,213<br>\$0         | \$11,684<br>\$0       | \$18,743<br>\$0        | \$1,080<br>\$1,239  | \$522<br>\$226         | \$1,637<br>\$2,251  |
|                                    | Tublic Transportation                       | Private/Rental                  | \$8                     | \$0                   | \$17                   | \$199               | \$0                    | \$465               |
|                                    |   | Shore                           | \$13                    | \$0                   | \$32                   | \$0                 | \$0                    | \$0                 |
|                                    | Auto Rental                                 | Party/Charter                   | \$231                   | \$0                   | \$683                  | \$235               | \$48                   | \$421               |
|                                    |   | Private/Rental<br>Shore         | \$0<br>\$0              | \$0<br>\$0            | \$0<br>\$0             | \$57<br>\$0         | \$0<br>\$0             | \$169<br>\$0        |
|                                    | Food from Grocery Stores                    | Party/Charter                   | \$1,986                 | \$975                 | \$2,997                | \$1,462             | \$599                  | \$2,326             |
|                                    | ,   | Private/Rental                  | \$25,891                | \$21,698              | \$30,085               | \$3,431             | \$2,216                | \$4,646             |
|                                    | 5 - 16 B                                    | Shore                           | \$10,339                | \$6,111               | \$14,567               | \$323               | \$139                  | \$507               |
|                                    | Food from Restaurants                       | Party/Charter<br>Private/Rental | \$664<br>\$4,428        | \$308<br>\$3,498      | \$1,020<br>\$5,358     | \$1,114<br>\$1,628  | \$449<br>\$1,076       | \$1,779<br>\$2,181  |
|                                    |   | Shore                           | \$2,320                 | \$1,514               | \$3,126                | \$173               | \$45                   | \$30                |
|                                    | Lodging                                     | Party/Charter                   | \$1,001                 | \$446                 | \$1,555                | \$2,413             | \$1,010                | \$3,815             |
|                                    |   | Private/Rental                  | \$13,548                | \$9,815               | \$17,282               | \$5,023             | \$3,105                | \$6,942             |
|                                    | Boat Fuel                                   | Shore<br>Private/Rental         | \$5,804<br>\$43,375     | \$2,902<br>\$37,543   | \$8,705<br>\$49,208    | \$775<br>\$4,709    | \$0<br>\$3,017         | \$1,731<br>\$6,401  |
|                                    | Boat & Equipment Rental                     | Party/Charter                   | \$0                     | \$0                   | \$0                    | \$0                 | \$0                    | \$(                 |
|                                    | , , , , , , , , , , , , , , , , , , ,       | Private/Rental                  | \$18                    | \$0                   | \$37                   | \$0                 | \$0                    | \$0                 |
|                                    | 01  | Shore                           | \$0                     | \$0                   | \$0                    | \$0                 | \$0                    | \$0                 |
|                                    | Charter Fees Charter Crew Tips              | Party/Charter<br>Party/Charter  | \$18,490<br>\$215       | \$8,514<br>\$86       | \$28,466<br>\$344      | \$16,712<br>\$32    | \$7,443<br>\$6         | \$25,981<br>\$58    |
|                                    | Catch Processing                            | Party/Charter                   | \$215                   | \$0                   | \$344<br>\$0           | \$32<br>\$0         | \$0<br>\$0             | \$00<br>\$0         |
|                                    | Guion i recessing                           | Private/Rental                  | \$0                     | \$0                   | \$0                    | \$0                 | \$0                    | \$0                 |
|                                    |   | Shore                           | \$0                     | \$0                   | \$0                    | \$0                 | \$0                    | \$0                 |
|                                    | Access & Parking                            | Party/Charter                   | \$0                     | \$0                   | \$0                    | \$373               | \$0                    | \$748               |
|                                    |   | Private/Rental<br>Shore         | \$6,492<br>\$103        | \$5,647<br>\$39       | \$7,336<br>\$167       | \$1,549<br>\$303    | \$1,11 <u>5</u><br>\$5 | \$1,983<br>\$601    |
|                                    | Bait  | Party/Charter                   | \$34                    | \$6                   | \$61                   | \$6                 | \$0                    | \$12                |
|                                    |   | Private/Rental                  | \$16,001                | \$13,437              | \$18,565               | \$1,374             | \$931                  | \$1,817             |
|                                    | 1   | Shore                           | \$3,838                 | \$2,722               | \$4,954                | \$156               | \$55                   | \$257               |
|                                    | Ice   | Party/Charter<br>Private/Rental | \$71<br>\$6,004         | \$29<br>\$5,190       | \$114<br>\$6,818       | \$48<br>\$721       | \$13<br>\$447          | \$83<br>\$994       |
|                                    |   | Shore                           | \$1,510                 | \$1,049               | \$1,971                | \$40                | \$2                    | \$78                |
|                                    | Tackle Used on Trip                         | Party/Charter                   | \$34                    | \$3                   | \$64                   | \$196               | \$51                   | \$340               |
|                                    |   | Private/Rental                  | \$10,753                | \$8,576               | \$12,929               | \$1,269             | \$823                  | \$1,716             |
|                                    | Tournament Fees                             | Shore<br>Party/Charter          | \$7,811<br>\$0          | \$4,571<br>\$0        | \$11,051<br>\$0        | \$369<br>\$0        | \$90<br>\$0            | \$649<br>\$0        |
|                                    | Tournament rees                             | Private/Rental                  | \$0                     | \$0                   | \$0<br>\$0             | \$96                | \$0                    | \$257               |
|                                    |   | Shore                           | \$6                     | \$0                   | \$14                   | \$0                 | \$0                    | \$0                 |
|                                    | Gifts and Souvenirs                         | Party/Charter                   | \$9                     | \$0                   | \$26                   | \$4                 | \$0                    | \$11                |
|                                    |   | Private/Rental                  | \$2,498                 | \$0<br>\$0            | \$5,951                | \$0<br>\$17         | \$0<br>\$0             | \$0<br>\$40         |
| Equipment Expenditures             | Trip Total                                  | Shore<br>Party/Charter          | \$6<br>\$24,803         | \$11,455              | \$17<br>\$38,382       | \$17<br>\$25,761    | \$10,688               | \$40,840            |
| _qa.poxpoa.ta.oo                   | p . o.u.                                    | Private/Rental                  | \$171,761               | \$142,737             | \$201,741              | \$26,252            | \$17,343               | \$35,348            |
|                                    |   | Shore                           | \$46,964                | \$30,592              | \$63,348               | \$3,237             | \$858                  | \$5,802             |
|                                    | Mode Sub-Total<br>Tackle                    | All                             | \$243,528<br>\$78,968   | \$184,784<br>\$64,603 | \$303,471<br>\$93,333  | \$55,250<br>\$5,720 | \$28,889<br>\$3,004    | \$81,991<br>\$8,436 |
|                                    | Rods & Reels                                |                                 | \$166,078               | \$129,097             | \$203,059              | \$3,720             | \$1,247                | \$6,658             |
|                                    | Other Gear                                  |                                 | \$80,112                | \$59,914              | \$100,310              | \$3,179             | \$1,684                | \$4,674             |
|                                    | Camping Equipment                           |                                 | \$42,572                | \$0                   | \$89,163               | \$1,218             | \$63                   | \$2,372             |
|                                    | Binnoculars                                 |                                 | \$2,073<br>\$51,966     | \$1,036<br>\$38,292   | \$3,110<br>\$65,640    | \$60<br>\$962       | \$0<br>\$384           | \$154<br>\$1,540    |
|                                    | Clothing<br>Taxidermy                       |                                 | \$51,966<br>\$4,971     | \$38,292              | \$65,640<br>\$9,111    | \$962<br>\$1,010    | \$384<br>\$0           | \$1,540             |
|                                    | Magazine Subscriptions                      | <u></u>                         | \$17,290                | \$12,305              | \$22,276               | \$2,405             | \$1,413                | \$3,397             |
|                                    | Club Dues                                   |                                 | \$6,087                 | \$3,983               | \$8,190                | \$227               | \$29                   | \$426               |
|                                    | License Fees                                |                                 | \$22,035<br>\$1,279,691 | \$16,466              | \$27,605               | \$11,435<br>\$0     | \$8,432                | \$14,437            |
|                                    | New Boat Purchase Used Boat Purchase        |                                 | \$1,378,681<br>\$2,669  | \$837,755<br>\$0      | \$1,919,607<br>\$5,869 | \$0<br>\$0          | \$0<br>\$0             | \$0<br>\$0          |
|                                    | New Canoe Purchase                          |                                 | \$782                   | \$124                 | \$1,440                | \$1,404             | \$0                    | \$3,457             |
|                                    | Used Canoe Purchase                         |                                 | \$8                     | \$0                   | \$25                   | \$0                 | \$0                    | \$0                 |
|                                    | New Accessory Purchase                      |                                 | \$147,022<br>\$96       | \$104,259             | \$189,785<br>\$242     | \$7,243             | \$0<br>\$0             | \$16,183            |
|                                    | Used Accessory Purchase<br>Boat Insurance   |                                 | \$86<br>\$69,004        | \$0<br>\$51,986       | \$243<br>\$86,022      | \$0<br>\$1,116      | \$0<br>\$0             | \$0<br>\$2,560      |
|                                    | Boat Maintenance                            |                                 | \$88,557                | \$56,627              | \$120,487              | \$296               | \$7                    | \$585               |
|                                    | Boat Registration                           |                                 | \$12,109                | \$9,143               | \$15,074               | \$404               | \$0                    | \$887               |
|                                    | Boat Storage                                |                                 | \$3,288                 | \$644                 | \$5,931                | \$0                 | \$0                    | \$0                 |
|                                    | Boat Purchase Fees                          |                                 | \$23,041<br>\$30,253    | \$11,321<br>\$0       | \$34,762<br>\$65,237   | \$0<br>\$0          | \$0<br>\$0             | \$0<br>\$0          |
|                                    | New Vehicle Purchase Used Vehicle Purchase  |                                 | \$30,253                | \$0                   | \$19,465               | \$0<br>\$4,385      | \$0<br>\$0             | \$12,945            |
|                                    | Vehicle Insurance                           |                                 | \$62,549                | \$34,286              | \$90,812               | \$2,527             | \$0                    | \$6,085             |
|                                    | Vehicle Maintenance                         |                                 | \$24,451                | \$9,868               | \$39,034               | \$2,922             | \$0                    | \$8,307             |
|                                    | Vehicle Purchase Fees                       |                                 | \$2,316                 | \$82                  | \$4,550                | \$0<br>\$0          | \$0                    | \$0                 |
|                                    | New Home Purchase<br>Second Home Insurance  | -                               | \$47,279<br>\$12,385    | \$0<br>\$0            | \$118,511<br>\$29,958  | \$0<br>\$0          | \$0<br>\$0             | \$0<br>\$0          |
|                                    | Second Home Maintenance                     |                                 | \$116,928               | \$0                   | \$292,359              | \$102               | \$0                    | \$304               |
|                                    | Second Home Property Tax                    |                                 | \$524                   | \$104                 | \$944                  | \$7                 | \$0                    | \$20                |
|                                    | <u> </u>                                    | 1                               | \$714                   | \$0                   | \$1,506                | \$0                 | \$0                    | \$0                 |
|                                    | Second Home Purchase Fee                    |                                 |                         |                       |                        |                     |                        |                     |
|                                    | Real Estate Commissions Total Annual        |                                 | \$0<br>\$2,502,961      | \$0<br>\$1,878,919    | \$0<br>\$3,127,004     | \$0<br>\$50,573     | \$0<br>\$33,610        | \$67,537            |

202

Table 143. Total Economic Impacts Generated in Louisiana from Marine Recreational Fishing Expenditures by Resident Status in 2006 (in thousands of dollars except employment is total jobs)

| LA                    | ·               | Expenditures | Direct Impact | Indirect Impact | Induced Impact | Total Impact |
|-----------------------|-----------------|--------------|---------------|-----------------|----------------|--------------|
| Impact Type           | Resident Status | \$2,746,489  | \$1,359,893   | \$435,751       | \$443,327      | \$2,238,972  |
| Output (\$1,000)      | Resident        |              |               |                 |                |              |
|                       | Non-Resident    | \$105,823    | \$75,619      | \$23,948        | \$43,496       | \$143,063    |
|                       | Total           | \$2,852,313  | \$1,435,512   | \$459,699       | \$486,823      | \$2,382,034  |
| Value Added (\$1,000) | Resident Status | \$2,746,489  | \$625,098     | \$225,840       | \$256,638      | \$1,107,576  |
|                       | Resident        |              |               |                 |                |              |
|                       | Non-Resident    | \$105,823    | \$49,606      | \$11,989        | \$30,163       | \$91,758     |
|                       | Total           | \$2,852,313  | \$674,704     | \$237,829       | \$286,801      | \$1,199,333  |
| Income (\$1,000)      | Resident Status | \$2,746,489  | \$446,905     | \$137,947       | \$134,660      | \$719,511    |
|                       | Resident        |              |               |                 |                |              |
|                       | Non-Resident    | \$105,823    | \$34,398      | \$7,263         | \$20,483       | \$62,143     |
|                       | Total           | \$2,852,313  | \$481,302     | \$145,209       | \$155,142      | \$781,654    |
| Employment (Jobs)     | Resident Status | \$2,746,489  | 17,017        | 3,523           | 4,359          | 24,899       |
|                       | Resident        |              |               |                 |                |              |
|                       | Non-Resident    | \$105,823    | 996           | 196             | 522            | 1,713        |
|                       | Total           | \$2,852,313  | 18,012        | 3,718           | 4,881          | 26,612       |

Table 144. Total Sales/Output Generated in Louisiana from Marine Recreational Fishing in 2006 (in thousands of dollars)

|                 | LA                       | Expenditures | Direct Impact | Indirect Impact | Induced Impact | Total Impact |
|-----------------|--------------------------|--------------|---------------|-----------------|----------------|--------------|
| Impact Type     | Impact Category          | \$69,230     |               | \$19,704        |                | \$100,383    |
| Trip Impacts    | Private Transportation   | 1            | , , , ,       | , , ,           | , ,, ,,        | , ,,,,,,,    |
|                 | Public Transportation    | \$1,458      | \$1,458       | \$519           | \$566          | \$2,543      |
|                 | Auto Rental              | \$522        | \$522         | \$234           |                | \$894        |
|                 | Food from Grocery Stores | \$43,433     | \$19,143      | \$7,526         |                | \$32,882     |
|                 | Food from Restaurants    | \$10,327     | \$10,327      | \$3,797         | \$3,289        | \$17,413     |
|                 | Lodging                  | \$28,564     | \$28,564      | \$8,984         | \$9,189        | \$46,737     |
|                 | Boat Fuel                | \$48,084     | \$45,435      | \$13,686        |                | \$69,720     |
|                 | Boat & Equipment Rental  | \$18         |               | \$5             | \$6            | \$30         |
|                 | Charter Fees             | \$35,202     | \$35,202      | \$10,011        | \$11,614       | \$56,826     |
|                 | Charter Crew Tips        | \$247        | \$247         | \$70            |                | \$398        |
|                 | Catch Processing         | \$0          | \$0           | \$0             | \$0            | \$0          |
|                 | Access & Parking         | \$8,820      |               | \$2,861         | \$2,816        | \$14,497     |
|                 | Bait                     | \$21,409     | \$15,770      | \$8,972         | \$6,169        | \$30,911     |
|                 | Ice                      | \$8,394      | \$3,787       | \$1,165         |                | \$6,192      |
|                 | Tackle Used on Trip      | \$20,431     | \$11,155      | \$3,286         |                | \$18,658     |
|                 | Tournament Fees          | \$102        | \$102         | \$29            |                | \$165        |
|                 | Gifts and Souvenirs      | \$2,533      | \$936         | \$178           |                | \$1,543      |
|                 | Trip Total               | \$298,778    |               | \$81,026        | \$71,861       | \$399,792    |
| Durable Impacts | Tackle                   | \$84,688     | \$46,239      | \$17,767        | \$12,043       | \$76,048     |
| Durable impacte | Rods & Reels             | \$170,031    | \$92,835      | \$35,672        | \$24,174       | \$152,681    |
|                 | Other Gear               | \$83,291     | \$45,476      | \$17,474        | \$11,842       | \$74,792     |
|                 | Camping Equipment        | \$43,789     |               | \$6,341         | \$5,786        | \$33,220     |
|                 | Binnoculars              | \$2,133      | \$1,462       | \$445           | \$420          | \$2,327      |
|                 | Clothing                 | \$52,928     | \$26,168      | \$8,359         | \$7,231        | \$41,758     |
|                 | Taxidermy                | \$5,981      | \$5,981       | \$2,884         | \$1,607        | \$10,472     |
|                 | Magazine Subscriptions   | \$19,695     | \$6,844       | \$2,224         | \$1,858        | \$10,926     |
|                 | Club Dues                | \$6,314      | \$6,314       | \$1,797         | \$2,079        | \$10,190     |
|                 | License Fees             | \$33,470     |               | \$0             |                | \$56,575     |
|                 | New Boat Purchase        | \$1,378,681  | \$397,186     | \$120,262       | \$145,333      | \$662,782    |
|                 | Used Boat Purchase       | \$2,669      | \$2,669       | \$696           | \$1,108        | \$4,474      |
|                 | New Canoe Purchase       | \$2,187      | \$630         | \$191           | \$231          | \$1,052      |
|                 | Used Canoe Purchase      | \$8          | \$8           | \$2             | \$4            | \$14         |
|                 | New Accessory Purchase   | \$154,265    | \$85,334      | \$22,659        | \$30,503       | \$138,496    |
|                 | Used Accessory Purchase  | \$86         | \$86          | \$22            | \$36           | \$144        |
|                 | Boat Insurance           | \$70,120     | \$70,120      | \$25,519        | \$20,595       | \$116,235    |
|                 | Boat Maintenance         | \$88,853     | \$25,598      | \$6,336         |                | \$37,668     |
|                 | Boat Registration        | \$12,513     | \$12,109      | \$0             | \$9,030        | \$21,138     |
|                 | Boat Storage             | \$3,288      |               | \$1,610         |                | \$5,805      |
|                 | Boat Purchase Fees       | \$23,041     | \$23,041      | \$7,253         | \$8,690        | \$38,984     |
|                 | New Vehicle Purchase     | \$30,253     | \$8,841       | \$1,927         | \$700          | \$11,468     |
|                 | Used Vehicle Purchase    | \$12,547     | \$12,547      | \$3,273         | \$5,219        | \$21,039     |
|                 | Vehicle Insurance        | \$65,076     | \$65,076      | \$23,681        | \$19,115       | \$107,873    |
|                 | Vehicle Maintenance      | \$27,374     | \$27,374      | \$6,365         | \$8,672        | \$42,411     |
|                 | Vehicle Purchase Fees    | \$2,316      |               | \$729           |                | \$3,918      |
|                 | New Home Purchase        | \$47,279     | \$47,279      | \$18,714        | \$15,364       |              |
|                 | Second Home Insurance    | \$12,385     |               | \$4,508         |                | \$20,530     |
|                 | Second Home Maintenance  | \$117,030    | \$117,030     | \$41,867        | \$37,603       | \$196,501    |
|                 | Second Home Property Tax | \$531        | \$531         | \$40            | \$11           | \$582        |
|                 | Second Home Purchase Fee | \$714        | \$714         | \$54            | \$14           | \$783        |
|                 | Real Estate Commissions  | \$0          | \$0           | \$0             | \$0            | \$0          |
|                 | Total Annual             | \$2,553,535  | \$1,188,608   | \$378,673       | \$414,962      | \$1,982,242  |
| Total           |                          | \$2,852,313  |               | \$459,699       |                | \$2,382,034  |

Table 145. Total Value-Added Generated in Louisiana from Marine Recreational Fishing in 2006 (in thousands of dollars)

| Inousands of doi | LA                       | Expenditures | Direct Impact | Indirect Impact | Induced Impact | Total Impact |
|------------------|--------------------------|--------------|---------------|-----------------|----------------|--------------|
| Impact Type      | Impact Category          | \$69,230     |               | \$8,967         | \$8,835        | \$46,705     |
| Trip Impacts     | Private Transportation   | 1 ' '        | , ,           |                 | , ,            | , ,          |
| 1                | Public Transportation    | \$1,458      | \$794         | \$226           | \$327          | \$1,347      |
|                  | Auto Rental              | \$522        | \$213         | \$108           | \$79           | \$400        |
|                  | Food from Grocery Stores | \$43,433     | \$9,720       | \$3,352         | \$3,596        | \$16,668     |
|                  | Food from Restaurants    | \$10,327     | \$4,799       | \$1,648         |                | \$8,350      |
|                  | Lodging                  | \$28,564     | \$16,567      | \$4,673         | \$5,319        | \$26,558     |
|                  | Boat Fuel                | \$48,084     | \$20,074      | \$6,228         |                | \$32,438     |
|                  | Boat & Equipment Rental  | \$18         |               | \$3             | \$4            | \$18         |
|                  | Charter Fees             | \$35,202     | \$21,663      | \$5,079         | \$6,723        | \$33,464     |
|                  | Charter Crew Tips        | \$247        | \$152         | \$36            | \$47           | \$235        |
|                  | Catch Processing         | \$0          | \$0           | \$0             | \$0            | \$0          |
|                  | Access & Parking         | \$8,820      | \$4,869       | \$1,496         | \$1,630        | \$7,996      |
|                  | Bait                     | \$21,409     | \$6,440       | \$3,704         | \$3,571        | \$13,715     |
|                  | Ice                      | \$8,394      | \$2,089       | \$590           |                | \$3,396      |
|                  | Tackle Used on Trip      | \$20,431     | \$6,774       | \$1,722         | \$2,441        | \$10,937     |
|                  | Tournament Fees          | \$102        | \$63          | \$15            | \$20           | \$97         |
|                  | Gifts and Souvenirs      | \$2,533      | \$703         | \$94            | \$248          | \$1,045      |
|                  | Trip Total               | \$298,778    | \$123,832     | \$37,938        | \$41,599       | \$203,369    |
| Durable Impacts  | Tackle                   | \$84,688     | \$12,188      | \$8,443         | \$6,971        | \$27,602     |
|                  | Rods & Reels             | \$170,031    | \$24,470      | \$16,953        | \$13,994       | \$55,416     |
|                  | Other Gear               | \$83,291     | \$11,987      | \$8,304         | \$6,855        | \$27,146     |
|                  | Camping Equipment        | \$43,789     | \$6,554       | \$3,026         | \$3,350        | \$12,929     |
|                  | Binnoculars              | \$2,133      | \$715         | \$212           | \$243          | \$1,171      |
|                  | Clothing                 | \$52,928     | \$8,340       | \$4,237         | \$4,186        | \$16,762     |
|                  | Taxidermy                | \$5,981      | \$1,336       | \$1,652         | \$931          | \$3,918      |
|                  | Magazine Subscriptions   | \$19,695     | \$2,624       | \$1,093         |                | \$4,793      |
|                  | Club Dues                | \$6,314      | \$3,886       | \$911           | \$1,204        | \$6,001      |
|                  | License Fees             | \$33,470     |               | \$0             |                | \$58,280     |
|                  | New Boat Purchase        | \$1,378,681  | \$229,491     | \$62,357        | \$84,132       | \$375,980    |
|                  | Used Boat Purchase       | \$2,669      | \$1,755       | \$367           | \$642          | \$2,763      |
|                  | New Canoe Purchase       | \$2,187      | \$364         | \$99            | \$134          | \$597        |
|                  | Used Canoe Purchase      | \$8          | \$6           | \$1             | \$2            | \$9          |
|                  | New Accessory Purchase   | \$154,265    | \$46,041      | \$11,679        | \$17,658       | \$75,378     |
|                  | Used Accessory Purchase  | \$86         | \$57          | \$12            | \$21           | \$89         |
|                  | Boat Insurance           | \$70,120     | \$26,319      | \$17,925        | \$11,922       | \$56,166     |
|                  | Boat Maintenance         | \$88,853     | \$7,739       | \$2,837         | \$3,319        | \$13,895     |
|                  | Boat Registration        | \$12,513     | \$12,513      | \$0             | \$5,398        | \$17,910     |
|                  | Boat Storage             | \$3,288      | \$954         | \$903           | \$525          | \$2,382      |
|                  | Boat Purchase Fees       | \$23,041     | \$13,469      | \$3,971         | \$5,031        | \$22,471     |
|                  | New Vehicle Purchase     | \$30,253     | \$487         | \$886           | \$405          | \$1,778      |
|                  | Used Vehicle Purchase    | \$12,547     | \$8,249       | \$1,724         | \$3,021        | \$12,994     |
|                  | Vehicle Insurance        | \$65,076     |               | \$16,634        | \$11,066       | \$52,125     |
|                  | Vehicle Maintenance      | \$27,374     | \$12,224      | \$3,323         |                | \$20,567     |
|                  | Vehicle Purchase Fees    | \$2,316      |               | \$399           |                | \$2,258      |
|                  | New Home Purchase        | \$47,279     |               |                 |                |              |
|                  | Second Home Insurance    | \$12,385     |               |                 |                | \$9,920      |
|                  | Second Home Maintenance  | \$117,030    |               | \$19,138        |                | \$79,223     |
|                  | Second Home Property Tax | \$531        | \$474         | \$21            | \$6            | \$501        |
|                  | Second Home Purchase Fee | \$714        | \$638         | \$28            | \$8            | \$675        |
|                  | Real Estate Commissions  | \$0          | \$0           | \$0             |                | \$0          |
|                  | Total Annual             | \$2,553,535  | \$550,872     | \$199,891       | \$245,202      | \$995,965    |
| Total            |                          | \$2,852,313  | \$674,704     | \$237,829       | \$286,801      | \$1,199,333  |

Table 146. Total Income Generated in Louisiana from Marine Recreational Fishing in 2006 (in thousands of dollars)

| donars)         | LA                       | Expenditures | Direct Impact | Indirect Impact | Induced Impact   | Total Impact                          |
|-----------------|--------------------------|--------------|---------------|-----------------|------------------|---------------------------------------|
| Impact Type     | Impact Category          | \$69,230     | \$15,035      | \$5,082         | \$4,637          | \$24,753                              |
| Trip Impacts    | Private Transportation   | 1 , , , , ,  | , ,           | 72,202          | Ţ :,5 <b>0</b> 1 | , , , , , , , , , , , , , , , , , , , |
|                 | Public Transportation    | \$1,458      | \$595         | \$148           | \$172            | \$915                                 |
|                 | Auto Rental              | \$522        | \$112         | \$68            | \$42             | \$222                                 |
|                 | Food from Grocery Stores | \$43,433     | \$6,126       | \$2,068         | \$1,887          | \$10,082                              |
|                 | Food from Restaurants    | \$10,327     | \$3,381       | \$966           | \$999            | \$5,346                               |
|                 | Lodging                  | \$28,564     | \$9,338       | \$2,811         | \$2,792          | \$14,941                              |
|                 | Boat Fuel                | \$48,084     | \$10,443      | \$3,530         | \$3,220          | \$17,192                              |
|                 | Boat & Equipment Rental  | \$18         | \$6           | \$2             | \$2              | \$10                                  |
|                 | Charter Fees             | \$35,202     | \$12,178      | \$3,151         | \$3,529          | \$18,858                              |
|                 | Charter Crew Tips        | \$247        | \$85          | \$22            | \$25             | \$132                                 |
|                 | Catch Processing         | \$0          | \$0           | \$0             | \$0              | \$0                                   |
|                 | Access & Parking         | \$8,820      | \$2,715       | \$1,001         | \$855            | \$4,571                               |
|                 | Bait                     | \$21,409     | \$5,504       | \$2,510         |                  | \$9,888                               |
|                 | Ice                      | \$8,394      | \$1,277       | \$360           | . ,              | \$2,014                               |
|                 | Tackle Used on Trip      | \$20,431     | \$4,526       | \$1,062         | \$1,281          | \$6,869                               |
|                 | Tournament Fees          | \$102        | \$35          | \$9             | \$10             | \$55                                  |
|                 | Gifts and Souvenirs      | \$2,533      | \$506         | \$57            | \$130            | \$694                                 |
|                 | Trip Total               | \$298,778    | \$71,864      | \$22,845        | \$21,833         | \$116,541                             |
| Durable Impacts | Tackle                   | \$84,688     | \$10,307      | \$5,398         | \$3,658          | \$19,363                              |
| ,               | Rods & Reels             | \$170,031    | \$20,693      | \$10,839        | \$7,343          | \$38,875                              |
|                 | Other Gear               | \$83,291     | \$10,137      | \$5,309         | \$3,597          | \$19,044                              |
|                 | Camping Equipment        | \$43,789     | \$5,744       | \$1,879         | \$1,758          | \$9,381                               |
|                 | Binnoculars              | \$2,133      | \$413         | \$136           | \$128            | \$677                                 |
|                 | Clothing                 | \$52,928     | \$6,985       | \$2,570         |                  | \$11,752                              |
|                 | Taxidermy                | \$5,981      | \$1,151       | \$963           | \$488            | \$2,603                               |
|                 | Magazine Subscriptions   | \$19,695     | \$1,755       | \$683           | \$564            | \$3,002                               |
|                 | Club Dues                | \$6,314      | \$2,184       | \$565           | \$632            | \$3,381                               |
|                 | License Fees             | \$33,470     | \$30,693      | \$0             | \$17,507         | \$48,200                              |
|                 | New Boat Purchase        | \$1,378,681  | \$154,071     | \$38,181        | \$44,145         | \$236,397                             |
|                 | Used Boat Purchase       | \$2,669      | \$1,237       | \$223           | \$337            | \$1,797                               |
|                 | New Canoe Purchase       | \$2,187      | \$244         | \$61            | \$70             | \$375                                 |
|                 | Used Canoe Purchase      | \$8          | \$4           | \$1             | \$1              | \$6                                   |
|                 | New Accessory Purchase   | \$154,265    | \$33,112      | \$7,257         | \$9,266          | \$49,635                              |
|                 | Used Accessory Purchase  | \$86         | \$40          | \$7             | \$11             | \$58                                  |
|                 | Boat Insurance           | \$70,120     | \$17,568      | \$9,578         | \$6,256          | \$33,402                              |
|                 | Boat Maintenance         | \$88,853     | \$5,828       | \$1,781         | \$1,742          | \$9,351                               |
|                 | Boat Registration        | \$12,513     | \$11,475      | \$0             | \$2,991          | \$14,466                              |
|                 | Boat Storage             | \$3,288      | \$494         | \$698           | \$276            | \$1,468                               |
|                 | Boat Purchase Fees       | \$23,041     | \$8,820       | \$2,693         | \$2,640          | \$14,153                              |
|                 | New Vehicle Purchase     | \$30,253     | \$341         | \$585           | \$213            | \$1,139                               |
|                 | Used Vehicle Purchase    | \$12,547     | \$5,815       | \$1,050         | . ,              | \$8,450                               |
|                 | Vehicle Insurance        | \$65,076     | \$16,304      | \$8,889         | \$5,806          | \$31,000                              |
|                 | Vehicle Maintenance      | \$27,374     | \$9,355       | \$2,039         | \$2,634          | \$14,029                              |
|                 | Vehicle Purchase Fees    | \$2,316      | \$886         | \$271           | \$265            | \$1,422                               |
|                 | New Home Purchase        | \$47,279     | \$13,746      | \$6,455         | \$4,667          | \$24,868                              |
|                 | Second Home Insurance    | \$12,385     | \$3,103       | \$1,692         | \$1,105          | \$5,900                               |
|                 | Second Home Maintenance  | \$117,030    | \$36,931      | \$12,526        | \$11,422         | \$60,879                              |
|                 | Second Home Property Tax | \$531        | \$0           | \$14            | \$3              | \$17                                  |
|                 | Second Home Purchase Fee | \$714        | \$0           | \$19            |                  | \$23                                  |
|                 | Real Estate Commissions  | \$0          | \$0           | \$0             | \$0              | \$0                                   |
|                 | Total Annual             | \$2,553,535  | \$409,439     | \$122,364       | \$133,310        | \$665,113                             |
|                 |                          | \$2,852,313  | \$481,302     | \$145,209       | \$155,142        | \$781,654                             |

Table 147. Total Employment Generated in Louisiana from Marine Recreational Fishing in 2006 (employment is total jobs, expenditures are in thousands of dollars)

|                 | LA LA                    |             |        | Indirect Impact | Induced Impact | Total Impact |
|-----------------|--------------------------|-------------|--------|-----------------|----------------|--------------|
| Impact Type     | Impact Category          | \$69,230    |        | 114             | 150            | 656          |
| Trip Impacts    | Private Transportation   | , ,         |        |                 |                |              |
|                 | Public Transportation    | \$1,458     | 25     | 4               | 6              | 34           |
|                 | Auto Rental              | \$522       | 3      | 2               | 1              | -            |
|                 | Food from Grocery Stores | \$43,433    | 222    | 59              | 61             | 342          |
|                 | Food from Restaurants    | \$10,327    | 212    | 30              | 32             | 274          |
|                 | Lodging                  | \$28,564    | 353    | 79              | 90             | 522          |
|                 | Boat Fuel                | \$48,084    | 272    | 79              | 104            |              |
|                 | Boat & Equipment Rental  | \$18        | 0      | 0               | 0              |              |
|                 | Charter Fees             | \$35,202    | 394    | 88              | 114            | 597          |
|                 | Charter Crew Tips        | \$247       | 3      | 1               | 1              | 4            |
|                 | Catch Processing         | \$0         | 0      | 0               | 0              | (            |
|                 | Access & Parking         | \$8,820     | 83     | 24              | 28             |              |
|                 | Bait                     | \$21,409    | 409    | 57              | 61             | 526          |
|                 | Ice                      | \$8,394     | 46     | 10              | 12             |              |
|                 | Tackle Used on Trip      | \$20,431    | 184    | 29              | 41             | 254          |
|                 | Tournament Fees          | \$102       | 1      | 0               | 0              |              |
|                 | Gifts and Souvenirs      | \$2,533     | 27     | 2               | 4              | 33           |
|                 | Trip Total               | \$298,778   | 2,626  | 577             | 707            | 3,910        |
| Durable Impacts | Tackle                   | \$84,688    | 239    | 127             | 118            |              |
| Darabio impaoto | Rods & Reels             | \$170,031   | 479    | 255             | 238            |              |
|                 | Other Gear               | \$83,291    | 235    | 125             | 116            |              |
|                 | Camping Equipment        | \$43,789    | 144    | 44              | 57             | 245          |
|                 | Binnoculars              | \$2,133     | 10     | 3               | 4              | 17           |
|                 | Clothing                 | \$52,928    | 221    | 61              | 71             | 353          |
|                 | Taxidermy                | \$5,981     | 105    | 72              | 16             |              |
|                 | Magazine Subscriptions   | \$19,695    | 34     | 17              | 18             |              |
|                 | Club Dues                | \$6,314     |        | 16              | 20             |              |
|                 | License Fees             | \$33,470    | 592    | 0               | 430            |              |
|                 | New Boat Purchase        | \$1,378,681 | 9,130  | 1,043           | 1,429          | 11,602       |
|                 | Used Boat Purchase       | \$2,669     | 25     | 6               | 11             | 42           |
|                 | New Canoe Purchase       | \$2,187     | 14     | 2               | 2              | 18           |
|                 | Used Canoe Purchase      | \$8         | 0      | 0               | 0              |              |
|                 | New Accessory Purchase   | \$154,265   | 1,236  | 188             | 300            |              |
|                 | Used Accessory Purchase  | \$86        | 1      | 0               | 0              |              |
|                 | Boat Insurance           | \$70,120    | 298    | 202             | 203            | 702          |
|                 | Boat Maintenance         | \$88,853    | 111    | 41              | 56             |              |
|                 | Boat Registration        | \$12,513    | 221    | 0               | 92             | 313          |
|                 | Boat Storage             | \$3,288     | 6      | 12              | 9              |              |
|                 | Boat Purchase Fees       | \$23,041    | 199    | 80              | 85             |              |
|                 | New Vehicle Purchase     | \$30,253    | 8      | 14              | 7              | 29           |
|                 | Used Vehicle Purchase    | \$12,547    | 119    | 29              | 51             | 200          |
|                 | Vehicle Insurance        | \$65,076    | 276    | 187             | 188            |              |
|                 | Vehicle Maintenance      | \$27,374    | 366    | 60              | 85             |              |
|                 | Vehicle Purchase Fees    | \$2,316     | 20     | 8               | 9              |              |
|                 | New Home Purchase        | \$47,279    |        | 178             | 151            | 648          |
|                 | Second Home Insurance    | \$12,385    | 53     | 36              | 36             | 124          |
|                 | Second Home Maintenance  | \$117,030   |        | 336             | 370            |              |
|                 | Second Home Property Tax | \$531       | 0      | 0               | 0              |              |
|                 | Second Home Purchase Fee | \$714       | 0      | 1               | 0              |              |
|                 | Real Estate Commissions  | \$0         | 0      | 0               | 0              |              |
|                 | Total Annual             | \$2,553,535 | 15,387 | 3,141           | 4,174          |              |
| Total           |                          | \$2,852,313 |        | 3,718           | 4,881          | 26,61        |

Table 148. Total Economic Impacts Generated in Louisiana from Marine Recreational Fishing Trip Expenditures by Resident Status and Mode in 2006 (in thousands of dollars except employment is total jobs)

| L              | A               | Expenditures (\$1,000) | Output (\$1,000) | Value Added (\$1,000) | Income (\$1,000) | Employment (Jobs) |
|----------------|-----------------|------------------------|------------------|-----------------------|------------------|-------------------|
| Fishing Mode   | Resident Status | \$24,803               | \$37,978         | \$21,649              | \$12,229         | 393               |
| Party/Charter  | Resident        |                        |                  |                       |                  |                   |
| -              | Non-Resident    | \$25,761               | \$40,174         | \$22,724              | \$12,995         | 429               |
|                | Total           | \$50,565               | \$78,151         | \$44,374              | \$25,223         | 822               |
| Private/Rental | Resident Status | \$171,761              | \$223,673        | \$109,576             | \$62,682         | 2,092             |
|                | Resident        |                        |                  |                       |                  |                   |
|                | Non-Resident    | \$26,252               | \$36,211         | \$18,245              | \$10,410         | 352               |
|                | Total           | \$198,013              | \$259,884        | \$127,820             | \$73,092         | 2,444             |
| Shore          | Resident Status | \$46,964               | \$57,284         | \$28,865              | \$16,902         | 599               |
|                | Resident        |                        |                  |                       |                  |                   |
|                | Non-Resident    | \$3,237                | \$4,473          | \$2,310               | \$1,325          | 45                |
|                | Total           | \$50,200               | \$61,757         | \$31,175              | \$18,226         | 644               |
| Total          | Resident Status | \$243,528              | \$318,934        | \$160,090             | \$91,812         | 3,084             |
|                | Resident        |                        |                  |                       |                  |                   |
|                | Non-Resident    | \$55,250               | \$80,858         | \$43,279              | \$24,729         | 825               |
|                | Total           | \$298,778              | \$399,792        | \$203,369             | \$116,541        | 3,910             |

Table 149. Federal and State Tax Impacts Generated in Louisiana from Marine Recreational Fishing in 2006 (in thousands of dollars)

| Category                                     | Entity                               | Employee Compensation | Proprietary Income | Household Expenditures | Enterprises (Corporations) | Indirect Business Tax | Total     |
|--|--------------------------------------|-----------------------|--------------------|------------------------|----------------------------|-----------------------|-----------|
| Transfers                                    | Enterprises (Corporations)           | \$694                 |                    |                        |                            |                       | \$694     |
| Enterprise Sub-Total                         | Enterprises (Corporations)           | \$694                 |                    |                        |                            |                       | \$694     |
| Corporate Profits Tax                        | Federal Government Non-Defense       |                       |                    |                        | \$25,927                   |                       | \$25,927  |
| Indirect Business Tax: Custom Duty           | Federal Government Non-Defense       |                       |                    |                        |                            | \$2,767               | \$2,767   |
| Indirect Business Tax: Excixe Tax            | Federal Government Non-Defense       |                       |                    |                        |                            | \$7,459               | \$7,459   |
| Indirect Business Tax: Fed Non Taxes         | Federal Government Non-Defense       |                       |                    |                        |                            | \$3,381               | \$3,381   |
| Personal Tax: Estate and Gift Tax            | Federal Government Non-Defense       |                       |                    |                        |                            |                       |           |
| Personal Tax:Income Tax                      | Federal Government Non-Defense       |                       |                    | \$42,398               |                            |                       | \$42,398  |
| Personal Tax: Non Taxes (Fines-Fees)         | Federal Government Non-Defense       |                       |                    |                        |                            |                       |           |
| Social Insurance Tax-Employee Contribution   | Federal Government Non-Defense       | \$35,259              | \$3,699            |                        |                            |                       | \$38,958  |
| Social Insurance Tax-Employer Contribution   | Federal Government Non-Defense       | \$35,781              |                    |                        |                            |                       | \$2,252   |
| Federal Non Defense Sub-Total                | Federal Government Non-Defense       | \$71,040              | \$3,699            | \$42,398               | \$25,927                   | \$13,607              | \$156,670 |
| Corporate Profit Tax                         | State/Local Government Non-Education |                       |                    |                        |                            |                       | \$2,592   |
| Dividends                                    | State/Local Government Non-Education |                       |                    |                        |                            |                       | \$6,167   |
| Indirect Business Tax: Motor Vehicle License | State/Local Government Non-Education |                       |                    |                        |                            | \$423                 | \$423     |
| Indirect Business Tax: Other Taxes           | State/Local Government Non-Education | i.                    |                    |                        |                            | \$5,801               | \$5,801   |
| Indirect Business Tax: Property Tax          | State/Local Government Non-Education |                       |                    |                        |                            | \$24,882              | \$24,882  |
| Indirect Business Tax: S/L Non Taxes         | State/Local Government Non-Education |                       |                    |                        |                            | \$12,234              | \$12,234  |
| Indirect Business Tax: Sales Tax             | State/Local Government Non-Education |                       |                    |                        |                            | \$78,368              | \$78,368  |
| Indirect Business Tax: Severance Tax         | State/Local Government Non-Education |                       |                    |                        |                            | \$8,011               | \$8,011   |
| Personal Tax: Estate and Gift Tax            | State/Local Government Non-Education |                       |                    |                        |                            |                       |           |
| Personal Tax: Income Tax                     | State/Local Government Non-Education |                       |                    | \$12,929               |                            |                       | \$12,929  |
| Personal Tax: Motor Vehicle License          | State/Local Government Non-Education |                       |                    | \$371                  |                            |                       | \$371     |
| Personal Tax: Non Taxes (Fines-Fees)         | State/Local Government Non-Education |                       |                    | \$3,195                |                            |                       | \$3,195   |
| Personal Tax: Other Tax (Fish/Hunt)          | State/Local Government Non-Education |                       |                    | \$484                  |                            |                       | \$484     |
| Personal Tax: Property Tax                   | State/Local Government Non-Education |                       |                    | \$263                  |                            |                       | \$263     |
|  | State/Local Government Non-Education | \$563                 |                    |                        |                            |                       | \$563     |
| Social Insurance Tax-Employer Contribution   | State/Local Government Non-Education | \$2,252               | •                  |                        |                            | •                     | \$2,252   |
| State/Local Sub-Total                        | State/Local Government Non-Education | \$2,815               |                    | \$17,243               | \$8,759                    | \$129,718             | \$158,535 |
| Total  | All                                  | \$74,548              | \$3,699            | \$59,641               | \$34.686                   | \$143.325             | \$315,899 |

Table 150. Mean Expenditures by Mode and Resident Status in Mississippi in 2006

|                         | MS  |                                 | dent Status in   | Resider        | nt Status        |              |
|-------------------------|---|---------------------------------|------------------|----------------|------------------|--------------|
|                         |   |                                 | Resid            |                | Non-Res          |              |
| Even and distance Trans | Cyman ditura Catanani                       | Fishing Made                    | Mean Expenditure | Standard Error | Mean Expenditure | Standard Err |
| Expenditure Type        | Expenditure Category Private Transportation | Fishing Mode<br>Party/Charter   | \$7.17           | 1.06           | \$10.61          |              |
| Trip Expenditures       | Private Transportation                      |                                 | \$4.39           | 0.25           | \$15.00          | 2            |
|                         |   | Private/Rental                  |                  |                |                  |              |
|                         | Dublic Transportation                       | Shore                           | \$3.18           | 0.29           |                  | 1            |
|                         | Public Transportation                       | Party/Charter                   | \$0.00           | 0              |                  |              |
|                         |   | Private/Rental                  | \$0.00           | 0              |                  |              |
|                         |   | Shore                           | \$0.00           | 0              |                  |              |
|                         | Auto Rental                                 | Party/Charter                   | \$0.00           | 0              |                  |              |
|                         |   | Private/Rental                  | \$0.00           | 0              |                  |              |
|                         |   | Shore                           | \$0.00           | 0              | \$0.00           |              |
|                         | Food from Grocery Stores                    | Party/Charter                   | \$2.16           | 0.72           | \$3.91           | 1            |
|                         |   | Private/Rental                  | \$3.87           | 0.27           | \$2.63           | 0            |
|                         |   | Shore                           | \$3.63           | 0.47           | \$1.93           | 0            |
|                         | Food from Restaurants                       | Party/Charter                   | \$3.88           | 1.38           | \$23.73          | 7            |
|                         |   | Private/Rental                  | \$0.36           | 0.07           | \$0.29           | 0            |
|                         |   | Shore                           | \$0.29           | 0.1            | \$0.08           | C            |
|                         | Lodging                                     | Party/Charter                   | \$0.00           | 0              |                  | 10           |
|                         | 3 3   | Private/Rental                  | \$0.12           | 0.12           |                  |              |
|                         |   | Shore                           | \$0.00           | 0              |                  |              |
|                         | Boat Fuel                                   | Private/Rental                  | \$8.76           | 0.58           |                  | 1            |
|                         | Boat & Equipment Rental                     | Party/Charter                   | \$0.00           | 0.50           |                  | '            |
|                         | Boat & Equipment Rental                     |                                 |                  |                |                  |              |
|                         |   | Private/Rental                  | \$0.03           | 0.02           |                  |              |
|                         | 01 . =                                      | Shore                           | \$0.00           | 0              | ¥ * · · · ·      | 0            |
|                         | Charter Fees                                | Party/Charter                   | \$126.53         | 14.99          |                  | 27           |
|                         | Charter Crew Tips                           | Party/Charter                   | \$0.00           | 0              |                  |              |
|                         | Catch Processing                            | Party/Charter                   | \$0.00           | 0              |                  |              |
|                         |   | Private/Rental                  | \$0.00           | 0              |                  |              |
|                         |   | Shore                           | \$0.00           | 0              | \$0.00           |              |
|                         | Access & Parking                            | Party/Charter                   | \$0.00           | 0              | \$0.00           |              |
|                         |   | Private/Rental                  | \$0.01           | 0              | \$0.00           |              |
|                         |   | Shore                           | \$0.23           | 0.23           | \$0.29           | (            |
|                         | Bait  | Party/Charter                   | \$0.00           | 0              | \$0.00           |              |
|                         |   | Private/Rental                  | \$2.74           | 0.19           |                  |              |
|                         |   | Shore                           | \$2.33           | 0.23           |                  |              |
|                         | Ice   | Party/Charter                   | \$0.00           | 0              |                  |              |
|                         |   | Private/Rental                  | \$0.89           | 0.07           | \$0.70           | (            |
|                         |   | Shore                           | \$0.91           | 0.12           |                  | (            |
|                         | Tackle Used on Trip                         | Party/Charter                   | \$0.00           | 0              |                  |              |
|                         |   | Private/Rental                  | \$2.33           | 0.38           |                  |              |
|                         |   | Shore                           | \$1.32           | 0.3            |                  |              |
|                         | Tournament Fees                             |                                 | \$0.00           | 0.5            |                  | ,            |
|                         | Tournament rees                             | Party/Charter<br>Private/Rental | \$0.00           | 0              |                  |              |
|                         |   | Shore                           | \$0.00           | 0              |                  |              |
|                         | Gifts and Souvenirs                         |                                 | \$0.00           | 0              |                  |              |
|                         | Girls and Souverins                         | Party/Charter                   |                  |                |                  |              |
|                         |   | Private/Rental                  | \$0.00           | 0              |                  |              |
|                         | Tala Tara                                   | Shore                           | \$0.00           | 0              |                  | F.           |
|                         | Trip Total                                  | Party/Charter                   | \$139.74         | 18.14          |                  | 50           |
|                         |   | Private/Rental                  | \$23.50          | 1.95           |                  |              |
|                         |   | Shore                           | \$11.90          | 1.73           |                  |              |
| uipment Expenditures    | Tackle                                      |                                 | \$75.58          | 18.75          |                  |              |
|                         | Rods & Reels                                |                                 | \$148.48         | 60.85          |                  | 10           |
|                         | Other Gear                                  |                                 | \$75.63          | 13.06          |                  |              |
|                         | Camping Equipment                           |                                 | \$1.56           | 1.19           |                  |              |
|                         | Binnoculars                                 |                                 | \$0.25           | 0.18           |                  |              |
|                         | Clothing                                    |                                 | \$23.72          | 12.43          |                  | (            |
|                         | Taxidermy                                   |                                 | \$0.72           | 0.74           |                  |              |
|                         | Magazine Subscriptions                      |                                 | \$16.29          | 5.9            |                  |              |
|                         | Club Dues                                   |                                 | \$0.37           | 0.21           |                  |              |
|                         | License Fees                                |                                 | \$28.13          | 11.59          |                  | 12           |
|                         | New Boat Purchase                           |                                 | \$47.24          | 31.05          | \$0.00           |              |
|                         | Used Boat Purchase                          |                                 | \$0.02           | 0.02           | \$0.00           |              |
|                         | New Canoe Purchase                          |                                 | \$0.00           | 0              | \$0.00           |              |
|                         | Used Canoe Purchase                         |                                 | \$0.00           | 0              | \$0.00           |              |
|                         | New Accessory Purchase                      |                                 | \$17.25          | 9.4            |                  |              |
|                         | Used Accessory Purchase                     |                                 | \$0.95           | 0.97           | \$0.00           |              |
|                         | Boat Insurance                              | İ                               | \$37.29          | 28.37          | \$0.00           |              |
|                         | Boat Maintenance                            | İ                               | \$19.47          | 11.35          |                  |              |
|                         | Boat Registration                           |                                 | \$3.85           | 1.48           |                  |              |
|                         | Boat Storage                                |                                 | \$0.39           | 0.41           |                  |              |
|                         | Boat Purchase Fees                          |                                 | \$0.39           | 0.41           |                  |              |
|                         | New Vehicle Purchase                        |                                 |                  | 1,485.80       |                  |              |
|                         |   |                                 | \$1,585.02       |                |                  |              |
|                         | Used Vehicle Purchase                       |                                 | \$0.66           | 0.69           |                  |              |
|                         | Vehicle Insurance                           | 1                               | \$300.42         | 133.79         |                  |              |
|                         | Vehicle Maintenance                         |                                 | \$584.45         | 322.72         |                  |              |
|                         | Vehicle Purchase Fees                       |                                 | \$58.19          | 54.55          |                  |              |
|                         | New Home Purchase                           |                                 | \$0.00           | 0              |                  |              |
|                         | Second Home Insurance                       |                                 | \$0.00           | 0              | \$0.00           |              |
|                         | Second Home Maintenance                     |                                 | \$0.00           | 0              |                  |              |
|                         | Second Home Property Tax                    |                                 | \$0.00           | 0              |                  |              |
|                         | Second Home Purchase Fee                    |                                 | \$0.00           | 0              |                  |              |
|                         |   | 1                               | \$0.00           | 0              |                  |              |
|                         | Real Estate Commissions                     |                                 |                  |                |                  |              |

Table 151. Total Marine Recreational Fishing Expenditures in Mississippi by Resident Status in 2006 (in thousands of dollars)

| housands of doll                   | MS   |                                 |                     |                     | Residen                                     | t Status          |                |                    |
|------------------------------------|--|---------------------------------|---------------------|---------------------|---|-------------------|----------------|--------------------|
|                                    | iii O  |                                 |                     | Resident            |   | N                 | on-Resident    |                    |
| Evnanditura Tuna                   | Expanditure Cotegony                           | Fishing Made                    | Total Expenditure   | Lower Bound         |   | Total Expenditure | Lower Bound    |                    |
| Expenditure Type Trip Expenditures | Expenditure Category Private Transportation    | Fishing Mode<br>Party/Charter   | \$36                | \$14                | \$59  | \$21              | \$0            | \$49               |
| p =xpounu.co                       | · · · · · · · · · · · · · · · · · · ·          | Private/Rental                  | \$2,818             | \$2,224             | \$3,412                                     | \$361             | \$196          | \$527              |
|                                    |  | Shore                           | \$945               | \$627               | \$1,262                                     | \$232             | \$104          | \$360              |
|                                    | Public Transportation                          | Party/Charter                   | \$0<br>\$0          | \$0<br>\$0          | \$0<br>\$0                                  | \$0<br>\$0        | \$0<br>\$0     | \$0<br>\$0         |
|                                    |  | Private/Rental<br>Shore         | \$0                 | \$0                 | \$0<br>\$0                                  | \$0               | \$0            | \$(                |
|                                    | Auto Rental                                    | Party/Charter                   | \$0                 | \$0                 | \$0   | \$0               | \$0            | \$0                |
|                                    |  | Private/Rental                  | \$0                 | \$0                 | \$0   | \$0               | \$0            | \$0                |
|                                    | - I ( ) O O                                    | Shore                           | \$0                 | \$0                 | \$0<br>************************************ | \$0               | \$0            | \$(                |
|                                    | Food from Grocery Stores                       | Party/Charter<br>Private/Rental | \$11<br>\$2,483     | \$2<br>\$1,926      | \$20<br>\$3,041                             | \$8<br>\$63       | \$0<br>\$21    | \$19<br>\$105      |
|                                    |  | Shore                           | \$1,080             | \$669               | \$1,492                                     | \$54              | \$14           | \$93               |
|                                    | Food from Restaurants                          | Party/Charter                   | \$20                | \$2                 | \$37  | \$47              | \$0            | \$112              |
|                                    |  | Private/Rental                  | \$229               | \$131               | \$326                                       | \$7               | \$0            | \$20               |
|                                    | Lodging  | Shore<br>Party/Charter          | \$87<br>\$0         | \$26<br>\$0         | \$149<br>\$0                                | \$2<br>\$60       | \$0<br>\$0     | \$6<br>\$142       |
|                                    | Loughig  | Private/Rental                  | \$76                | \$0                 | \$221                                       | \$0               | \$0            | \$(                |
|                                    |  | Shore                           | \$0                 | \$0                 | \$0   | \$0               | \$0            | \$0                |
|                                    | Boat Fuel                                      | Private/Rental                  | \$5,623             | \$4,380             | \$6,867                                     | \$89              | \$14           | \$163              |
|                                    | Boat & Equipment Rental                        | Party/Charter<br>Private/Rental | \$0<br>\$21         | \$0<br>\$0          | \$0<br>\$47                                 | \$0<br>\$0        | \$0<br>\$0     | \$(<br>\$(         |
|                                    |  | Shore                           | \$0                 | \$0                 | \$0   | \$0<br>\$0        | \$0            | \$(                |
|                                    | Charter Fees                                   | Party/Charter                   | \$640               | \$255               | \$1,025                                     | \$315             | \$0            | \$722              |
|                                    | Charter Crew Tips                              | Party/Charter                   | \$0                 | \$0                 | \$0   | \$0               | \$0            | \$(                |
|                                    | Catch Processing                               | Party/Charter                   | \$0<br>\$0          | \$0<br>\$0          | \$0<br>\$0                                  | \$0<br>\$0        | \$0<br>\$0     | \$(                |
|                                    |  | Private/Rental<br>Shore         | \$0<br>\$0          | \$0<br>\$0          | \$0<br>\$0                                  | \$0<br>\$0        | \$0<br>\$0     | \$(<br>\$(         |
|                                    | Access & Parking                               | Party/Charter                   | \$0                 | \$0                 | \$0   | \$0               | \$0            | \$0                |
|                                    | •  | Private/Rental                  | \$4                 | \$0                 | \$10  | \$0               | \$0            | \$0                |
|                                    |  | Shore                           | \$68                | \$0                 | \$201                                       | \$8               | \$0            | \$20               |
|                                    | Bait   | Party/Charter<br>Private/Rental | \$0<br>\$1,761      | \$0<br>\$1,363      | \$0<br>\$2,159                              | \$0<br>\$36       | \$0<br>\$4     | \$67<br>\$67       |
|                                    |  | Shore                           | \$694               | \$454               | \$933                                       | \$63              | \$22           | \$104              |
|                                    | Ice  | Party/Charter                   | \$0                 | \$0                 | \$0   | \$0               | \$0            | \$0                |
|                                    |  | Private/Rental                  | \$569               | \$435               | \$703                                       | \$17              | \$2            | \$32               |
|                                    | Tookle Head on Trin                            | Shore<br>Party/Charter          | \$269               | \$167               | \$371                                       | \$14              | \$3            | \$24               |
|                                    | Tackle Used on Trip                            | Party/Charter<br>Private/Rental | \$0<br>\$1,495      | \$0<br>\$946        | \$0<br>\$2,044                              | \$0<br>\$0        | \$0<br>\$0     | \$0<br>\$0         |
|                                    |  | Shore                           | \$393               | \$190               | \$597                                       | \$340             | \$34           | \$646              |
|                                    | Tournament Fees                                | Party/Charter                   | \$0                 | \$0                 | \$0   | \$0               | \$0            | \$(<br>\$(         |
|                                    |  | Private/Rental                  | \$0                 | \$0                 | \$0   | \$0               | \$0            |                    |
|                                    | Gifts and Souvenirs                            | Shore<br>Party/Charter          | \$0<br>\$0          | \$0<br>\$0          | \$0<br>\$0                                  | \$0<br>\$0        | \$0<br>\$0     | \$0<br>\$0         |
|                                    | Gills and Souverins                            | Private/Rental                  | \$0                 | \$0                 | \$0<br>\$0                                  | \$0<br>\$0        | \$0            | \$(                |
|                                    |  | Shore                           | \$0                 | \$0                 | \$0   | \$0               | \$0            | \$0                |
| Equipment Expenditures             | Trip Total                                     | Party/Charter                   | \$707               | \$273               | \$1,141                                     | \$450             | \$0            | \$1,044            |
|                                    |  | Private/Rental                  | \$15,079            | \$11,406            | \$18,830                                    | \$573             | \$238          | \$915              |
|                                    | Mode Sub-Total                                 | Shore<br>All                    | \$3,536<br>\$19,322 | \$2,133<br>\$13,811 | \$5,004<br>\$24,975                         | \$712<br>\$1,736  | \$178<br>\$416 | \$1,252<br>\$3,211 |
|                                    | Tackle   | All                             | \$12,607            | \$6,166             | \$19,049                                    | \$289             | \$0            | \$774              |
|                                    | Rods & Reels                                   |                                 | \$24,766            | \$4,542             | \$44,990                                    | \$509             | \$0            | \$1,378            |
|                                    | Other Gear                                     |                                 | \$12,615            | \$7,897             | \$17,333                                    | \$610             | \$0            | \$1,309            |
|                                    | Camping Equipment Binnoculars                  |                                 | \$260<br>\$41       | \$0<br>\$0          | \$650<br>\$99                               | \$0<br>\$0        | \$0<br>\$0     | \$0<br>\$0         |
|                                    | Clothing                                       |                                 | \$3,957             | \$0                 | \$8,057                                     | \$3               | \$0            | \$10               |
|                                    | Taxidermy                                      |                                 | \$119               | \$0                 | \$362                                       | \$0               | \$0            | \$0                |
|                                    | Magazine Subscriptions                         |                                 | \$2,717             | \$746               | \$4,688                                     | \$0               | \$0            | \$0                |
|                                    | Club Dues                                      |                                 | \$62<br>\$4,693     | \$0<br>\$840        | \$130<br>\$8,545                            | \$0<br>\$587      | \$0<br>\$0     | \$0<br>\$1,248     |
|                                    | License Fees New Boat Purchase                 |                                 | \$4,693<br>\$7,880  | \$840               | \$8,545<br>\$18,077                         | \$587<br>\$0      | \$0<br>\$0     |                    |
|                                    | Used Boat Purchase                             |                                 | \$3                 | \$0                 | \$10  | \$0               | \$0            | \$0                |
|                                    | New Canoe Purchase                             |                                 | \$0                 | \$0                 | \$0   | \$0               | \$0            | \$0                |
|                                    | Used Canoe Purchase                            |                                 | \$0<br>\$2.977      | \$0                 | \$0<br>\$5.076                              | \$0               | \$0            | \$0                |
|                                    | New Accessory Purchase Used Accessory Purchase |                                 | \$2,877<br>\$158    | \$0<br>\$0          | \$5,976<br>\$474                            | \$0<br>\$0        | \$0<br>\$0     | \$0<br>\$0         |
|                                    | Boat Insurance                                 |                                 | \$6,220             | \$0                 | \$15,518                                    | \$0<br>\$0        | \$0            | \$(                |
|                                    | Boat Maintenance                               |                                 | \$3,248             | \$0                 | \$6,983                                     | \$0               | \$0            | \$(                |
|                                    | Boat Registration                              |                                 | \$642               | \$150               | \$1,134                                     | \$0               | \$0            | \$0                |
|                                    | Boat Storage<br>Boat Purchase Fees             |                                 | \$65<br>\$33        | \$0<br>\$0          | \$199<br>\$101                              | \$0<br>\$0        | \$0<br>\$0     | \$(<br>\$(         |
|                                    | New Vehicle Purchase                           |                                 | \$33<br>\$264,380   | \$0<br>\$0          | \$750,355                                   | \$0<br>\$0        | \$0<br>\$0     | \$(                |
|                                    | Used Vehicle Purchase                          |                                 | \$110               | \$0                 | \$335                                       | \$0               | \$0            | \$(                |
|                                    | Vehicle Insurance                              |                                 | \$50,110            | \$5,773             | \$94,447                                    | \$0               | \$0            | \$0                |
|                                    | Vehicle Maintenance                            |                                 | \$97,485            | \$0                 | \$203,805                                   | \$0               | \$0            | \$(                |
|                                    | Vehicle Purchase Fees New Home Purchase        |                                 | \$9,706<br>\$0      | \$0<br>\$0          | \$27,547<br>\$0                             | \$0<br>\$0        | \$0<br>\$0     | \$0<br>\$0         |
|                                    | Second Home Insurance                          |                                 | \$0<br>\$0          | \$0                 | \$0<br>\$0                                  | \$0<br>\$0        | \$0            | \$(                |
|                                    | Second Home Maintenance                        |                                 | \$0                 | \$0                 | \$0   | \$0               | \$0            |                    |
|                                    | Second Home Property Tax                       |                                 | \$0                 | \$0                 | \$0   | \$0               | \$0            | \$0                |
|                                    | Second Home Purchase Fee                       |                                 | \$0                 | \$0                 | \$0   | \$0               | \$0            | \$0                |
|                                    | Deal Estate Control                            |                                 |                     |                     |   |                   |                |                    |
|                                    | Real Estate Commissions Total Annual           |                                 | \$0<br>\$504,753    | \$0<br>\$0          | \$0<br>\$1,009,700                          | \$0<br>\$1,997    | \$0<br>\$515   | \$0<br>\$3,480     |

211

Table 152. Total Economic Impacts Generated in Mississippi from Marine Recreational Fishing Expenditures by Resident Status in 2006 (in thousands of dollars except employment is total jobs)

|                       | · · · · · · · · · · · · · · · · · · · |              |               |                 |                |              |
|-----------------------|---------------------------------------|--------------|---------------|-----------------|----------------|--------------|
| MS                    |                                       | Expenditures | Direct Impact | Indirect Impact | Induced Impact | Total Impact |
| Impact Type           | Resident Status                       | \$524,075    | \$324,813     | \$87,909        | \$73,415       | \$486,137    |
| Output (\$1,000)      | Resident                              |              |               |                 |                |              |
|                       | Non-Resident                          | \$3,733      | \$2,186       | \$630           | \$1,548        | \$4,364      |
|                       | Total                                 | \$527,808    | \$326,999     | \$88,539        | \$74,963       | \$490,501    |
| Value Added (\$1,000) | Resident Status                       | \$524,075    | \$101,188     | \$44,106        | \$41,192       | \$186,486    |
|                       | Resident                              |              |               |                 |                |              |
|                       | Non-Resident                          | \$3,733      | \$1,550       | \$288           | \$1,126        | \$2,964      |
|                       | Total                                 | \$527,808    | \$102,738     | \$44,395        | \$42,318       | \$189,450    |
| Income (\$1,000)      | Resident Status                       | \$524,075    | \$74,351      | \$26,355        | \$20,918       | \$121,624    |
|                       | Resident                              |              |               |                 |                |              |
|                       | Non-Resident                          | \$3,733      | \$1,156       | \$172           | \$812          | \$2,141      |
|                       | Total                                 | \$527,808    | \$75,507      | \$26,528        | \$21,730       | \$123,765    |
| Employment (Jobs)     | Resident Status                       | \$524,075    | 2,246         | 711             | 720            | 3,676        |
|                       | Resident                              |              |               |                 |                |              |
|                       | Non-Resident                          | \$3,733      | 29            | 5               | 20             | 54           |
|                       | Total                                 | \$527,808    | 2,275         | 716             | 740            | 3,731        |

Table 153. Total Sales/Output Generated in Mississippi from Marine Recreational Fishing in 2006 (in thousands of dollars)

| thousands of dol      | MS   | Evnandituras         | Direct Impact       | Indirect Impact    | Induced Impact     | Total Impact              |
|-----------------------|--|----------------------|---------------------|--------------------|--------------------|---------------------------|
| Impact Type           | Impact Category                                | \$4,413              | \$4,170             |                    | \$891              | \$6,136                   |
| Trip Impacts          | Private Transportation                         | ψ4,413               | Ψ4,170              | φ1,075             | φοσι               | ψ0,130                    |
| Trip illipacis        | Public Transportation                          | \$0                  | \$0                 | \$0                | \$0                | \$0                       |
|                       | Auto Rental                                    | \$0                  | \$0<br>\$0          |                    | \$0                | \$0                       |
|                       | Food from Grocery Stores                       | \$3,699              | \$1,651             | \$651              | \$490              | \$2,792                   |
|                       | Food from Restaurants                          | \$392                | \$392               | \$153              | \$109              | \$654                     |
|                       | Lodging  | \$135                | \$135               | \$35               | \$40               | \$210                     |
|                       | Boat Fuel                                      | \$5,712              | \$5,397             | \$1,392            | \$1,153            | \$7,942                   |
|                       |  |                      |                     |                    | \$1,153            |                           |
|                       | Boat & Equipment Rental Charter Fees           | \$21<br>\$955        | \$21<br>\$955       | \$5<br>\$227       | \$284              | \$32<br>\$1,465           |
|                       |  | \$955                | \$955<br>\$0        | \$0                |                    |                           |
|                       | Charter Crew Tips Catch Processing             | \$0                  | \$0<br>\$0          |                    | \$0<br>\$0         | \$0<br>\$0                |
|                       |  | \$80                 | \$80                |                    | \$22               | \$124                     |
|                       | Access & Parking                               | \$2,553              |                     |                    | ·                  | \$1,760                   |
|                       | Bait   |                      | \$1,065             |                    | \$373              |                           |
|                       | Ice  | \$868<br>\$2,228     | \$366<br>\$1,228    | \$94<br>\$301      | \$114<br>\$425     | \$575<br>\$1,965          |
|                       | Tackle Used on Trip                            |                      | \$1,238             |                    |                    |                           |
|                       | Tournament Fees                                | \$0<br>\$0           | \$0<br>\$0          | \$0<br>\$0         | \$0<br>\$0         | \$0<br>\$0                |
|                       | Gifts and Souvenirs                            | \$0<br>\$21,058      | \$0<br>\$15,470     |                    | \$0<br>\$3,907     | \$0<br>\$23,655           |
| Describbe lasses at a | Trip Total                                     |                      |                     |                    |                    |                           |
| Durable Impacts       | Tackle   | \$12,896             | \$7,166<br>\$14,044 |                    | \$1,857<br>\$3,640 | \$11,406<br>\$22,353      |
|                       | Rods & Reels                                   | \$25,275<br>\$13,225 | \$14,044<br>\$7,349 | \$4,669<br>\$2,443 | \$3,640<br>\$1,904 | \$22,353<br>\$11,696      |
|                       | Other Gear                                     |                      |                     |                    |                    |                           |
|                       | Camping Equipment                              | \$260<br>\$41        | \$125<br>\$29       |                    | \$27<br>\$8        | \$191<br>\$45             |
|                       | Binnoculars                                    | \$3,959              | \$2,524             | \$783              | \$631              | \$3,938                   |
|                       | Clothing                                       | \$3,959<br>\$119     | \$2,524<br>\$119    |                    | \$31               | \$3,930<br>\$192          |
|                       | Taxidermy                                      | \$2,717              | \$977               | \$250              | \$232              | \$1,459                   |
|                       | Magazine Subscriptions Club Dues               | \$62                 | \$62                | \$250<br>\$15      | \$232<br>\$18      | \$1,459<br>\$95           |
|                       | License Fees                                   | \$5,279              | \$4,693             |                    | \$4,064            |                           |
|                       | New Boat Purchase                              | \$7,880              | \$4,693<br>\$2,178  | \$559              | \$734              | \$8,756<br>\$3,471        |
|                       | Used Boat Purchase                             | \$7,000              | \$3                 | \$339<br>\$1       | \$1                | \$5,471                   |
|                       |  | \$0                  | \$0                 |                    | \$0                | \$0<br>\$0                |
|                       | New Canoe Purchase Used Canoe Purchase         | \$0                  | \$0<br>\$0          |                    | \$0<br>\$0         | \$0                       |
|                       |  | \$2,877              | \$1,975             |                    | \$557              | \$3,096                   |
|                       | New Accessory Purchase Used Accessory Purchase | \$158                | \$1,975<br>\$158    |                    | \$60               | \$252                     |
|                       | Boat Insurance                                 | \$6,220              | \$6,220             |                    | \$1,640            | \$10,215                  |
|                       | Boat Maintenance                               | \$3,248              | \$898               |                    | \$1,040            | \$1,417                   |
|                       | Boat Registration                              | \$642                | \$642               | \$0                | \$423              | \$1,064                   |
|                       | Boat Storage                                   | \$65                 | \$65                | \$25               | \$13               | \$1,004                   |
|                       | Boat Purchase Fees                             | \$33                 | \$33                | \$9                | \$11               | \$10 <del>4</del><br>\$53 |
|                       | New Vehicle Purchase                           | \$264,380            | \$104,858           |                    | \$9,398            | \$139,303                 |
|                       | Used Vehicle Purchase                          | \$110                | \$104,838           | . ,                | \$42               | \$176                     |
|                       | Vehicle Insurance                              | \$50,110             | \$50,110            |                    | \$13,213           | \$82,301                  |
|                       | Vehicle Maintenance                            | \$97,485             | \$97,485            |                    | \$29,136           | \$149,786                 |
|                       | Vehicle Maintenance  Vehicle Purchase Fees     | \$9,706              | \$9,706             |                    | \$3,263            | \$15,472                  |
|                       | New Home Purchase                              | \$9,700              | \$9,700             |                    |                    | \$13,472                  |
|                       | Second Home Insurance                          | \$0                  | \$0                 |                    | \$0                | \$0                       |
|                       | Second Home Maintenance                        | \$0                  | \$0<br>\$0          |                    |                    | \$0                       |
|                       | Second Home Property Tax                       | \$0                  | \$0<br>\$0          |                    |                    | \$0                       |
|                       | Second Home Purchase Fee                       | \$0                  | \$0<br>\$0          |                    | \$0                | \$0                       |
|                       | Real Estate Commissions                        | \$0                  | \$0<br>\$0          |                    | \$0<br>\$0         | \$0                       |
|                       | Total Annual                                   | \$506,750            | \$311,528           |                    | \$71,056           | \$466,846                 |
| Total                 | i Otal Alliluai                                |                      |                     |                    | . ,                |                           |
| Total                 |  | \$527,808            | \$326,999           | \$88,539           | \$74,963           | \$490,501                 |

Table 154. Total Value-Added Generated in Mississippi from Marine Recreational Fishing in 2006 (in thousands of dollars)

|                 | MS                        | Expenditures | Direct Impact | Indirect Impact | Induced Impact | Total Impact                          |
|-----------------|---------------------------|--------------|---------------|-----------------|----------------|---------------------------------------|
| Impact Type     | Impact Category           | \$4,413      | \$1,849       | \$477           | \$500          | \$2,825                               |
| Trip Impacts    | Private Transportation    |              |               |                 |                |                                       |
|                 | Public Transportation     | \$0          | \$0           | \$0             | \$0            | \$0                                   |
|                 | Auto Rental               | \$0          | \$0           | \$0             | \$0            | \$0                                   |
|                 | Food from Grocery Stores  | \$3,699      | \$812         | \$255           | \$275          | \$1,342                               |
|                 | Food from Restaurants     | \$392        | \$165         | \$60            | \$61           | \$286                                 |
|                 | Lodging                   | \$135        | \$79          | \$18            | \$22           | \$119                                 |
|                 | Boat Fuel                 | \$5,712      | \$2,393       | \$617           | \$647          | \$3,657                               |
|                 | Boat & Equipment Rental   | \$21         | \$13          | \$2             | \$3            | \$18                                  |
|                 | Charter Fees              | \$955        | \$579         | \$110           | \$159          | \$849                                 |
|                 | Charter Crew Tips         | \$0          | \$0           | \$0             | \$0            | \$0                                   |
|                 | Catch Processing          | \$0          | \$0           | \$0             | \$0            | \$0                                   |
|                 | Access & Parking          | \$80         | \$43          | \$10            | \$13           |                                       |
|                 | Bait                      | \$2,553      | \$590         | \$147           | \$209          |                                       |
| ļ               | Ice                       | \$868        | \$212         | \$47            | \$64           |                                       |
| ļ               | Tackle Used on Trip       | \$2,228      | \$741         | \$155           | \$238          |                                       |
|                 | Tournament Fees           | \$0          | \$0           | \$0             | \$0            |                                       |
|                 | Gifts and Souvenirs       | \$0          | \$0           | \$0             | \$0            |                                       |
|                 | Trip Total                | \$21,058     | \$7,475       | \$1,898         | \$2,192        | \$11,565                              |
| Durable Impacts | Tackle                    | \$12,896     | \$2,229       | \$1,089         | \$1,042        | \$4,360                               |
| ,               | Rods & Reels              | \$25,275     | \$4,369       | \$2,135         | \$2,042        | \$8,546                               |
|                 | Other Gear                | \$13,225     | \$2,286       | \$1,117         | \$1,069        |                                       |
|                 | Camping Equipment         | \$260        | \$30          | \$18            | \$15           | \$63                                  |
|                 | Binnoculars               | \$41         | \$14          | \$4             | \$4            | \$22                                  |
|                 | Clothing                  | \$3,959      | \$773         | \$375           | \$354          |                                       |
|                 | Taxidermy                 | \$119        | \$36          | \$20            | \$17           | \$73                                  |
|                 | Magazine Subscriptions    | \$2,717      | \$356         | \$126           | \$130          |                                       |
|                 | Club Dues                 | \$62         | \$37          | \$7             | \$10           |                                       |
|                 | License Fees              | \$5,279      | \$5,279       | \$0             | \$2,537        | \$7,817                               |
|                 | New Boat Purchase         | \$7,880      | \$1,265       | \$283           | \$412          | \$1,959                               |
|                 | Used Boat Purchase        | \$3          | \$2           | \$0             | \$1            | \$3                                   |
|                 | New Canoe Purchase        | \$0          | \$0           | \$0             | \$0            |                                       |
|                 | Used Canoe Purchase       | \$0          | \$0           | \$0             | \$0            |                                       |
|                 | New Accessory Purchase    | \$2,877      | \$856         | \$247           | \$312          | \$1,415                               |
|                 | Used Accessory Purchase   | \$158        | \$102         | \$18            | \$34           | \$153                                 |
|                 | Boat Insurance            | \$6,220      | \$2,089       | \$1,614         | \$920          |                                       |
|                 | Boat Maintenance          | \$3,248      | \$187         | \$124           | \$87           | \$398                                 |
|                 | Boat Registration         | \$642        | \$642         | \$0             | \$237          | \$879                                 |
|                 | Boat Storage              | \$65         | \$17          | \$13            | \$7            | \$37                                  |
|                 | Boat Purchase Fees        | \$33         | \$19          | \$5             | \$6            |                                       |
|                 | New Vehicle Purchase      | \$264,380    | \$9,133       | \$9,931         | \$5,273        | \$24,336                              |
| F               | Used Vehicle Purchase     | \$110        |               | \$12            | \$23           | \$107                                 |
|                 | Vehicle Insurance         | \$50,110     |               | \$13,004        | \$7,414        | \$37,251                              |
|                 | Vehicle Maintenance       | \$97,485     | \$43,080      | \$11,026        | \$16,348       | \$70,453                              |
| -               | Vehicle Purchase Fees     | \$9,706      | \$5,557       | \$1,331         | \$1,831        | \$8,719                               |
| ŀ               | New Home Purchase         | \$0          | \$0           | \$0             | \$0            |                                       |
|                 | Second Home Insurance     | \$0          | \$0           | \$0             | \$0            | · · · · · · · · · · · · · · · · · · · |
| -               | Second Home Maintenance   | \$0          | \$0           | \$0             | \$0            |                                       |
| -               | Second Home Property Tax  | \$0          |               | \$0             | \$0            |                                       |
| <u> </u>        | Second Home Purchase Fee  | \$0          | \$0           | \$0             | \$0            |                                       |
| ŀ               | Real Estate Commissions   | \$0          | \$0           | \$0<br>\$0      | \$0<br>\$0     |                                       |
| -               | ai Estate Sellillissiells |              |               |                 |                |                                       |
| -               | Total Annual              | \$506,750    | \$95,263      | \$42,497        | \$40,126       | \$177,885                             |

Table 155. Total income Generated in Mississippi from Marine Recreational Fishing in 2006 (in thousands of dollars)

| dollars)        | MS                                      | Expenditures         | Direct Impact       | Indirect Impact    | Induced Impact   | Total Impact         |
|-----------------|---|----------------------|---------------------|--------------------|------------------|----------------------|
| Impact Type     | Impact Category                         | \$4,413              | \$961               | \$262              | \$254            | \$1,476              |
| Trip Impacts    | Private Transportation                  | 1 ,,                 | Ψ00.                | <b>V</b> 202       | Ψ20.             | ψ.,                  |
| Trip impuoto    | Public Transportation                   | \$0                  | \$0                 | \$0                | \$0              | \$0                  |
|                 | Auto Rental                             | \$0                  | \$0                 |                    | \$0              | \$0                  |
|                 | Food from Grocery Stores                | \$3,699              | \$515               |                    | \$140            | \$812                |
|                 | Food from Restaurants                   | \$392                | \$116               |                    | \$31             | \$182                |
|                 | Lodging                                 | \$135                | \$45                | \$10               | \$11             | \$66                 |
|                 | Boat Fuel                               | \$5,712              | \$1,243             | \$339              | \$328            | \$1,910              |
|                 | Boat & Equipment Rental                 | \$21                 | \$7                 | \$1                | \$2              | \$10                 |
|                 | Charter Fees                            | \$955                | \$325               | \$66               | \$81             | \$472                |
|                 | Charter Crew Tips                       | \$0                  | \$0                 |                    | \$0              | \$0                  |
|                 | Catch Processing                        | \$0                  | \$0                 | \$0                | \$0              | \$0                  |
|                 | Access & Parking                        | \$80                 | \$24                | \$7                | \$6              | \$37                 |
|                 | Bait                                    | \$2,553              | \$419               | \$91               | \$106            | \$616                |
|                 | Ice                                     | \$868                | \$129               | \$28               | \$33             | \$189                |
|                 | Tackle Used on Trip                     | \$2,228              | \$496               | \$93               | \$121            | \$709                |
|                 | Tournament Fees                         | \$2,228              | \$496               | \$93               | \$121            | \$709                |
|                 | Gifts and Souvenirs                     | \$0                  | \$0                 |                    | \$0              | \$0                  |
|                 |   | \$21,058             | \$4,280             |                    | \$1,113          | \$6,481              |
| Durchie Immeete | Trip Total                              |                      |                     | . ,                | \$529            | \$3,090              |
| Durable Impacts | Tackle                                  | \$12,896             | \$1,878             |                    |                  |                      |
|                 | Rods & Reels Other Gear                 | \$25,275<br>\$13,225 | \$3,680<br>\$1,925  | \$1,339<br>\$701   | \$1,037<br>\$543 | \$6,056<br>\$3,169   |
|                 |   | \$13,225             |                     |                    |                  | \$3,169              |
|                 | Camping Equipment                       | \$41                 | \$26<br>\$8         | \$11<br>\$2        | \$8<br>\$2       | \$45<br>\$13         |
|                 | Binnoculars                             |                      |                     | \$2<br>\$228       |                  |                      |
|                 | Clothing                                | \$3,959              | \$647               |                    | \$180            | \$1,055              |
|                 | Taxidermy                               | \$119<br>\$2,717     | \$31<br>\$238       | \$11<br>\$80       | \$9<br>\$66      | \$51<br>\$384        |
|                 | Magazine Subscriptions                  |                      |                     |                    |                  |                      |
|                 | Club Dues                               | \$62                 | \$21                | \$4<br>\$0         | \$5<br>\$4,530   | \$30                 |
|                 | License Fees                            | \$5,279              | \$4,841             | \$168              | \$1,529          | \$6,370<br>\$1,223   |
|                 | New Boat Purchase                       | \$7,880              | \$846               | \$168              | \$209            | \$1,223              |
|                 | Used Boat Purchase                      | \$3                  | \$2<br>\$0          |                    | \$0              |                      |
|                 | New Canoe Purchase                      | \$0                  | \$0<br>\$0          | \$0<br>\$0         | \$0              | \$0<br>\$0           |
|                 | Used Canoe Purchase                     | \$0                  |                     |                    | \$0              | \$0                  |
|                 | New Accessory Purchase                  | \$2,877              | \$616               |                    | \$159            | \$927                |
|                 | Used Accessory Purchase                 | \$158                | \$72                | \$11               | \$17             | \$99                 |
|                 | Boat Insurance                          | \$6,220              | \$1,395             | \$859              | \$467            | \$2,721              |
|                 | Boat Maintenance                        | \$3,248              | \$141               | \$75               | \$44             | \$261                |
|                 | Boat Registration                       | \$642                | \$589<br>\$9        | \$0<br>\$9         | \$120            | \$709<br>\$22        |
|                 | Boat Storage                            | \$65                 | 7 -                 | \$9<br>\$3         | \$4              | *                    |
|                 | Boat Purchase Fees                      | \$33                 | \$12<br>\$6.204     | 7 -                | \$3<br>\$2,679   | \$19<br>\$15 601     |
|                 | New Vehicle Purchase                    | \$264,380<br>\$110   | \$6,394<br>\$50     | \$6,619<br>\$7     | \$2,678<br>\$12  | \$15,691<br>\$69     |
|                 | Used Vehicle Purchase                   |                      |                     | *                  |                  |                      |
|                 | Vehicle Insurance                       | \$50,110             | \$11,236            | \$6,919<br>\$6,669 | \$3,765          | \$21,919<br>\$47,001 |
|                 | Vehicle Maintenance                     | \$97,485<br>\$9,706  | \$32,931<br>\$3,640 | \$6,668<br>\$889   | \$8,302<br>\$930 | \$47,901<br>\$5,459  |
|                 | Vehicle Purchase Fees                   |                      |                     |                    |                  |                      |
|                 | New Home Purchase Second Home Insurance | \$0<br>\$0           | \$0<br>\$0          | \$0<br>\$0         | \$0<br>\$0       | \$0<br>\$0           |
|                 |   | \$0                  |                     | \$0<br>\$0         | \$0<br>\$0       | \$0                  |
|                 | Second Home Maintenance                 | \$0                  | \$0<br>\$0          |                    |                  | \$0                  |
|                 | Second Home Property Tax                |                      |                     | \$0<br>\$0         | \$0              | \$0                  |
|                 | Second Home Purchase Fee                | \$0                  | \$0                 | \$0                | \$0              |                      |
|                 | Real Estate Commissions                 | \$0                  | \$0                 | \$0                | \$0              | \$0                  |
|                 | Total Annual                            | \$506,750            | \$71,227            | \$25,440           | \$20,617         | \$117,283            |
| Total           |   | \$527,808            | \$75,507            | \$26,528           | \$21,730         | \$123,765            |

Table 156. Total Employment Generated in Mississippi from Marine Recreational Fishing in 2006 (employment is total jobs, expenditures are in thousands of dollars)

| <u> </u>          | MS expenditures are      |                  |       | Indirect Impact | Induced Impact | Total Impact |
|-------------------|--------------------------|------------------|-------|-----------------|----------------|--------------|
| Impact Type       | Impact Category          | \$4,413          | 26    | 6               | 9              | 42           |
| Trip Impacts      | Private Transportation   | 1 ,,,,,          |       |                 |                |              |
| ppac.co           | Public Transportation    | \$0              | 0     | 0               | 0              | 0            |
|                   | Auto Rental              | \$0              | 0     |                 | 0              | 0            |
|                   | Food from Grocery Stores | \$3,699          | 19    | 6               | 5              | 30           |
|                   | Food from Restaurants    | \$392            | 9     | 1               | 1              | 11           |
|                   | Lodging                  | \$135            | 2     | 0               | 0              | 2            |
|                   | Boat Fuel                | \$5,712          | 34    | 8               | 11             | 54           |
|                   | Boat & Equipment Rental  | \$21             | 0     | 0               | 0              | 0            |
|                   | Charter Fees             | \$955            | 12    | 2               | 3              | 17           |
|                   | Charter Crew Tips        | \$0              | 0     |                 | 0              | 0            |
|                   | Catch Processing         | \$0              | 0     |                 | 0              | 0            |
|                   | Access & Parking         | \$80             | 1     | 0               | 0              | 1            |
|                   | Bait                     | \$2,553          | 20    | 3               | 4              | 26           |
|                   | Ice                      | \$868            | 5     | 1               | 1              | 7            |
|                   | Tackle Used on Trip      | \$2,228          | 21    | 3               | 4              | 28           |
|                   | Tournament Fees          | \$0              | 0     |                 | 0              | 0            |
|                   | Gifts and Souvenirs      | \$0              | 0     |                 | 0              | 0            |
|                   | Trip Total               | \$21,058         | 148   | 31              | 38             | 217          |
| Durable Impacts   | Tackle                   | \$12,896         | 34    | 17              | 18             | 70           |
| Durable illipacts | Rods & Reels             | \$25,275         | 67    | 34              | 36             | 136          |
|                   | Other Gear               | \$13,225         | 35    | 18              | 19             | 71           |
|                   | Camping Equipment        | \$260            | 1     | 0               | 0              | 2            |
|                   | Binnoculars              | \$41             | 0     |                 | 0              | 0            |
|                   | Clothing                 | \$3,959          | 22    | 6               | 6              | 34           |
|                   | Taxidermy                | \$119            | 2     | 1               | 0              | 3            |
|                   | Magazine Subscriptions   | \$2,717          | 5     | 2               | 2              | 9            |
|                   | Club Dues                | \$62             | 1     | 0               | 0              | 1            |
|                   | License Fees             | \$5,279          | 98    | 0               | 45             | 143          |
|                   | New Boat Purchase        | \$7,880          | 54    | 5               | 7              | 66           |
|                   | Used Boat Purchase       | \$3              | 0     | 0               | 0              | 0            |
|                   | New Canoe Purchase       | \$0              | 0     |                 | 0              | 0            |
|                   | Used Canoe Purchase      | \$0              | 0     |                 | 0              | 0            |
|                   | New Accessory Purchase   | \$2,877          | 25    | 4               | 5              | 34           |
|                   | Used Accessory Purchase  | \$2,677<br>\$158 | 23    | 0               | 1              | 34           |
|                   | Boat Insurance           | \$6,220          | 29    | 21              | 16             | 65           |
|                   | Boat Maintenance         | \$3,248          | 4     | 2               | 2              | 8            |
|                   | Boat Registration        | \$642            | 12    | 0               | 4              | 16           |
|                   | Boat Storage             | \$65             | 0     |                 | 0              | 0            |
|                   | Boat Purchase Fees       | \$33             | 0     | 0               | 0              | 1            |
|                   | New Vehicle Purchase     | \$264,380        | 96    | 167             | 92             | 355          |
|                   | Used Vehicle Purchase    | \$204,360        | 1     | 0               | 92             | აეე<br>ე     |
|                   | Vehicle Insurance        | \$50,110         | 231   | 167             | 130            | 528          |
|                   | Vehicle Maintenance      | \$97,485         | 1,319 | 209             | 286            | 1,814        |
|                   | Vehicle Purchase Fees    | \$9,706          | 90    | 30              | 32             | 1,014        |
|                   | New Home Purchase        | \$9,706          | 0     | 0               | 0              | 0            |
|                   | Second Home Insurance    | \$0              | 0     | •               | 0              | 0            |
|                   |                          | \$0              | 0     |                 | 0              | 0            |
|                   | Second Home Maintenance  | \$0              | 0     |                 | 0              | 0            |
|                   | Second Home Property Tax |                  |       |                 | 0              |              |
|                   | Second Home Purchase Fee | \$0              | 0     |                 |                | 0            |
|                   | Real Estate Commissions  | \$0              | 0     | -               | 0              | 0            |
| <b>-</b>          | Total Annual             | \$506,750        | 2,127 | 685             | 702            | 3,514        |
| Total             |                          | \$527,808        | 2,275 | 716             | 740            | 3,731        |

Table 157. Total Economic Impacts Generated in Mississippi from Marine Recreational Fishing Trip Expenditures by Resident Status and Mode in 2006 (in thousands of dollars except employment is total jobs)

| 221penareares  | oj itesiaeni se | atus ana mode m 2      |                  |                       | <u> </u>         |                   |
|----------------|-----------------|------------------------|------------------|-----------------------|------------------|-------------------|
| M              | IS .            | Expenditures (\$1,000) | Output (\$1,000) | Value Added (\$1,000) | Income (\$1,000) | Employment (Jobs) |
| Fishing Mode   | Resident Status | \$707                  | \$1,074          | \$610                 | \$340            | 12                |
| Party/Charter  | Resident        |                        |                  |                       |                  |                   |
|                | Non-Resident    | \$450                  | \$690            | \$383                 | \$216            | 8                 |
|                | Total           | \$1,157                | \$1,764          | \$994                 | \$556            | 20                |
| Private/Rental | Resident Status | \$15,079               | \$17,056         | \$8,184               | \$4,548          | 149               |
|                | Resident        |                        |                  |                       |                  |                   |
|                | Non-Resident    | \$573                  | \$721            | \$336                 | \$180            | 5                 |
|                | Total           | \$15,652               | \$17,777         | \$8,520               | \$4,728          | 154               |
| Shore          | Resident Status | \$3,536                | \$3,382          | \$1,673               | \$976            | 35                |
|                | Resident        |                        |                  |                       |                  |                   |
|                | Non-Resident    | \$712                  | \$731            | \$378                 | \$221            | 8                 |
|                | Total           | \$4,249                | \$4,114          | \$2,051               | \$1,197          | 43                |
| Total          | Resident Status | \$19,322               | \$21,512         | \$10,468              | \$5,865          | 196               |
|                | Resident        |                        |                  |                       |                  |                   |
|                | Non-Resident    | \$1,736                | \$2,142          | \$1,097               | \$616            | 21                |
|                | Total           | \$21.058               | \$23,655         | \$11.565              | \$6,481          | 217               |

Table 158. Federal and State Tax Impacts Generated in Mississippi from Marine Recreational Fishing in 2006 (in thousands of dollars)

| Category  | Entity                               |          |       |                        | Enterprises (Corporations) |                       | Total             |
|---|--------------------------------------|----------|-------|------------------------|----------------------------|-----------------------|-------------------|
| Transfers   | Enterprises (Corporations)           | \$103    |       | Household Expellatures | Enterprises (Corporations) | Indirect Business Tax | \$103             |
| Enterprise Sub-Total  | Enterprises (Corporations)           | \$103    |       |                        | •                          | ļ <u>.</u>            | \$103             |
| Corporate Profits Tax   | Federal Government Non-Defense       | \$103    |       | •                      | \$4.326                    | <u> -</u>             | \$4,326           |
| Indirect Business Tax: Custom Duty                                      | Federal Government Non-Defense       |          |       | •                      | \$4,320                    | \$405                 |                   |
| Indirect Business Tax: Custom Buty  Indirect Business Tax: Excixe Tax   | Federal Government Non-Defense       |          | •     | •                      | •                          | \$1.092               |                   |
| Indirect Business Tax: Excise Tax  Indirect Business Tax: Fed Non Taxes | Federal Government Non-Defense       | <u> </u> | •     | -                      | -                          | \$1,092               |                   |
| Personal Tax: Estate and Gift Tax                                       | Federal Government Non-Defense       |          | •     |                        | •                          | \$495                 | φ <del>49</del> 5 |
| Personal Tax: Estate and Gilt Tax  Personal Tax:Income Tax              | Federal Government Non-Defense       |          | •     | #F 000                 | •                          | ·                     | #F 000            |
| Personal Tax: Income Tax  Personal Tax: Non Taxes (Fines-Fees)          |                                      |          |       | \$5,602                |                            | <u>-</u>              | \$5,602           |
|   | Federal Government Non-Defense       |          |       |                        | •                          |                       |                   |
| Social Insurance Tax-Employee Contribution                              | Federal Government Non-Defense       | \$5,939  | \$926 | •                      | •                          |                       | \$6,864           |
| Social Insurance Tax-Employer Contribution                              | Federal Government Non-Defense       | \$6,027  |       |                        |                            |                       | \$456             |
| Federal Non Defense Sub-Total   | Federal Government Non-Defense       | \$11,965 | \$926 | \$5,602                | \$4,326                    | \$1,991               | \$24,810          |
| Corporate Profit Tax  | State/Local Government Non-Education |          |       |                        |                            |                       | \$799             |
| Dividends   | State/Local Government Non-Education |          |       |                        |                            |                       | \$1,516           |
| Indirect Business Tax: Motor Vehicle License                            | State/Local Government Non-Education |          |       |                        |                            | \$137                 | \$137             |
| Indirect Business Tax: Other Taxes                                      | State/Local Government Non-Education |          |       |                        |                            | \$746                 | \$746             |
| Indirect Business Tax: Property Tax                                     | State/Local Government Non-Education |          |       |                        |                            | \$5,405               | \$5,405           |
| Indirect Business Tax: S/L Non Taxes                                    | State/Local Government Non-Education |          |       | •                      | •                          | \$622                 | \$622             |
| Indirect Business Tax: Sales Tax  | State/Local Government Non-Education |          |       |                        |                            | \$10,793              | \$10,793          |
| Indirect Business Tax: Severance Tax                                    | State/Local Government Non-Education |          |       |                        |                            | \$220                 | \$220             |
| Personal Tax: Estate and Gift Tax                                       | State/Local Government Non-Education |          |       |                        |                            |                       |                   |
| Personal Tax: Income Tax  | State/Local Government Non-Education |          |       | \$1,679                |                            |                       | \$1,679           |
| Personal Tax: Motor Vehicle License                                     | State/Local Government Non-Education |          |       | \$103                  |                            |                       | \$103             |
| Personal Tax: Non Taxes (Fines-Fees)                                    | State/Local Government Non-Education |          |       | \$735                  |                            |                       | \$735             |
| Personal Tax: Other Tax (Fish/Hunt)                                     | State/Local Government Non-Education |          |       | \$64                   |                            |                       | \$64              |
| Personal Tax: Property Tax  | State/Local Government Non-Education |          |       | \$54                   |                            |                       | \$54              |
| Social Insurance Tax-Employee Contribution                              | State/Local Government Non-Education | \$114    |       |                        |                            |                       | \$114             |
| Social Insurance Tax-Employer Contribution                              | State/Local Government Non-Education | \$456    |       |                        |                            |                       | \$456             |
| State/Local Sub-Total   | State/Local Government Non-Education | \$570    |       | \$2,634                | \$2,314                    | \$17,922              | \$23,441          |
| Total   | All                                  | \$12,639 | \$926 | \$8,236                | \$6,640                    | \$19,913              | \$48,355          |

|                        | NC  |                                 |                    |                | nt Status        |              |
|------------------------|---|---------------------------------|--------------------|----------------|------------------|--------------|
|                        |   |                                 | Resid              |                | Non-Res          |              |
| Francis distring Trans | Francisco Cotonom                           | Fishing Made                    | Mean Expenditure   | Standard Error | Mean Expenditure | Standard Err |
| Expenditure Type       | Expenditure Category Private Transportation | Fishing Mode                    | \$20.38            | 1.14           | \$23.02          | 1.           |
| Trip Expenditures      | Private Transportation                      | Party/Charter<br>Private/Rental | \$11.31            | 0.21           | \$16.52          | 0.           |
|                        |   | Shore                           | \$15.10            | 0.5            |                  | 1.           |
|                        | Public Transportation                       | Party/Charter                   | \$0.03             | 0.03           |                  | 0.           |
|                        | Tublic Transportation                       | Private/Rental                  | \$0.07             | 0.07           | \$0.14           | 0            |
|                        |   | Shore                           | \$0.04             | 0.02           | \$0.00           |              |
|                        | Auto Rental                                 | Party/Charter                   | \$0.00             | 0.02           | \$0.00           |              |
|                        | , and its its                               | Private/Rental                  | \$0.01             | 0.01           | \$0.32           | 0            |
|                        |   | Shore                           | \$0.09             | 0.08           |                  | 0            |
|                        | Food from Grocery Stores                    | Party/Charter                   | \$15.38            | 1.75           |                  | 2            |
|                        |   | Private/Rental                  | \$6.10             | 0.26           |                  | 1            |
|                        |   | Shore                           | \$8.82             | 1.08           |                  |              |
|                        | Food from Restaurants                       | Party/Charter                   | \$12.68            | 1.41           | \$18.12          | 2            |
|                        |   | Private/Rental                  | \$3.50             | 0.24           | \$9.20           | 1            |
|                        |   | Shore                           | \$7.09             | 0.75           | \$19.31          | 3            |
|                        | Lodging                                     | Party/Charter                   | \$17.07            | 3.55           | \$56.03          |              |
|                        |   | Private/Rental                  | \$2.00             | 0.19           | \$33.00          | 6            |
|                        |   | Shore                           | \$13.27            | 1.74           | \$96.56          | 17           |
|                        | Boat Fuel                                   | Private/Rental                  | \$9.91             | 0.48           | \$5.86           | 0            |
|                        | Boat & Equipment Rental                     | Party/Charter                   | \$0.03             | 0.03           | \$0.04           | 0            |
|                        |   | Private/Rental                  | \$0.01             | 0.01           | \$0.30           | 0            |
|                        |   | Shore                           | \$0.00             | 0              | \$0.02           | C            |
|                        | Charter Fees                                | Party/Charter                   | \$121.41           | 7.68           |                  | 10           |
|                        | Charter Crew Tips                           | Party/Charter                   | \$4.09             | 0.7            | \$4.15           |              |
|                        | Catch Processing                            | Party/Charter                   | \$0.01             | 0.01           | \$0.03           | (            |
|                        |   | Private/Rental                  | \$0.00             | 0              | *                |              |
|                        |   | Shore                           | \$0.00             | 0              |                  | _            |
|                        | Access & Parking                            | Party/Charter                   | \$0.10             | 0.04           |                  | (            |
|                        |   | Private/Rental                  | \$0.05             | 0.01           | \$0.00           |              |
|                        |   | Shore                           | \$2.29             | 0.33           | \$2.58           | (            |
|                        | Bait  | Party/Charter                   | \$1.85             | 0.32           |                  | (            |
|                        |   | Private/Rental                  | \$1.99             | 0.1            | \$1.69           | (            |
|                        |   | Shore                           | \$2.75             | 0.15           |                  |              |
|                        | Ice   | Party/Charter                   | \$1.00             | 0.15           |                  | (            |
|                        |   | Private/Rental                  | \$0.85             | 0.05           |                  | (            |
|                        | Toolde Head on Trin                         | Shore                           | \$1.00             | 0.08           |                  | (            |
|                        | Tackle Used on Trip                         | Party/Charter                   | \$1.78             | 0.6            |                  | (            |
|                        |   | Private/Rental<br>Shore         | \$2.41<br>\$3.09   | 0.19<br>0.39   |                  | (            |
|                        | Tournament Fees                             | Party/Charter                   | \$0.02             | 0.01           | \$0.17           | (            |
|                        | roumament rees                              | Private/Rental                  | \$0.25             | 0.13           |                  | (            |
|                        |   | Shore                           | \$0.00             | 0.13           |                  |              |
|                        | Gifts and Souvenirs                         | Party/Charter                   | \$1.26             | 0.26           |                  | (            |
|                        | Onto una ocuvenno                           | Private/Rental                  | \$0.07             | 0.02           | \$0.76           | (            |
|                        |   | Shore                           | \$0.44             | 0.09           |                  | 1            |
|                        | Trip Total                                  | Party/Charter                   | \$197.09           | 17.69          |                  | 29           |
|                        | •   | Private/Rental                  | \$38.54            | 1.97           | \$84.09          | 13           |
|                        |   | Shore                           | \$53.99            | 5.23           | \$177.89         | 27           |
| ipment Expenditures    | Tackle                                      |                                 | \$69.29            | 11.38          | \$19.87          | ,            |
|                        | Rods & Reels                                |                                 | \$144.84           | 27.98          | \$46.46          | 6            |
|                        | Other Gear                                  |                                 | \$49.20            | 6.55           | \$21.67          | 3            |
|                        | Camping Equipment                           |                                 | \$2.91             | 0.86           | \$13.30          | 11           |
|                        | Binnoculars                                 |                                 | \$3.79             | 1.82           | \$0.56           | (            |
|                        | Clothing                                    |                                 | \$26.84            | 4.15           |                  | 1            |
|                        | Taxidermy                                   |                                 | \$0.74             | 0.42           |                  | (            |
|                        | Magazine Subscriptions                      |                                 | \$13.64            | 2.03           |                  | 1            |
|                        | Club Dues                                   |                                 | \$1.85             | 0.43           |                  | (            |
|                        | License Fees                                |                                 | \$13.71            | 2.53           |                  | (            |
|                        | New Boat Purchase                           |                                 | \$192.13           | 78.05          |                  | 11           |
|                        | Used Boat Purchase                          |                                 | \$1.12             | 0.55           |                  |              |
|                        | New Canoe Purchase                          |                                 | \$0.89             | 0.51           |                  |              |
|                        | Used Canoe Purchase                         |                                 | \$0.00             | 0              |                  |              |
|                        | New Accessory Purchase                      | 1                               | \$24.62            | 5.74           |                  | (            |
|                        | Used Accessory Purchase                     |                                 | \$0.01             | 0.01           |                  |              |
|                        | Boat Insurance                              |                                 | \$23.27            | 5.4            |                  | (            |
|                        | Boat Maintenance                            | -                               | \$15.75            | 3.18           |                  |              |
|                        | Boat Registration                           |                                 | \$5.89<br>\$1.22   | 0.94           |                  | (            |
|                        | Boat Storage                                |                                 | \$1.23<br>\$5.26   | 0.64           |                  | 2            |
|                        | Boat Purchase Fees                          |                                 | \$5.26             | 2.78           |                  |              |
|                        | New Vehicle Purchase                        | -                               | \$67.15            | 34.14          |                  |              |
|                        | Used Vehicle Purchase                       | -                               | \$23.27            | 10.47          |                  | (            |
|                        | Vehicle Insurance                           | -                               | \$35.14            | 10.6           |                  |              |
|                        | Vehicle Maintenance                         | 1                               | \$21.09            | 8.56           |                  | (            |
|                        | Vehicle Purchase Fees                       | 1                               | \$5.22<br>\$102.67 | 2.09           |                  | 40           |
|                        | New Home Purchase                           | 1                               | \$192.67           | 181.54         |                  |              |
|                        | Second Home Insurance                       |                                 | \$3.59             | 1.27           | \$8.16           | -            |
|                        | Second Home Maintenance                     | 1                               | \$10.06            | 4.41           | \$63.60          |              |
|                        | Second Home Property Tax                    |                                 | \$2.48             | 1.6            |                  | (            |
|                        | Second Home Purchase Fee                    |                                 | \$10.62            | 7.19           |                  |              |
|                        | Real Estate Commissions                     | 1                               | \$17.41            | 12.53          | \$0.00           |              |

Table 160. Total Marine Recreational Fishing Expenditures in North Carolina by Resident Status in 2006 (in thousands of dollars)

| thousands of doll        |  |                                 |                       |                      |             |                     |                       |                       |
|--------------------------|--|---------------------------------|-----------------------|----------------------|-------------|---------------------|-----------------------|-----------------------|
|                          | NC   |                                 |                       | Resident             | Resider     | nt Status           | Ion-Resident          |                       |
|                          |  |                                 | Total Expenditure     | Lower Bound          | Upper Bound |                     |                       | Upper Bound           |
| Expenditure Type         | Expenditure Category                             | Fishing Mode                    | \$2,081               | \$916                |             |                     | \$3,608               | \$6,404               |
| Trip Expenditures        | Private Transportation                           | Party/Charter                   | ****                  | ****                 |             |                     | <b>^-</b>             | A                     |
|                          |  | Private/Rental<br>Shore         | \$24,070<br>\$31,375  | \$21,500<br>\$27,200 |             | \$8,725<br>\$53,423 | \$7,196<br>\$43,314   | \$10,253<br>\$63,531  |
|                          | Public Transportation                            | Party/Charter                   | \$31,373              | \$27,200             |             |                     | \$61                  | \$779                 |
|                          | i uzno manopomanon                               | Private/Rental                  | \$152                 | \$0                  |             |                     | \$0                   | \$152                 |
|                          |  | Shore                           | \$81                  | \$0                  |             |                     | \$0                   | \$10                  |
|                          | Auto Rental                                      | Party/Charter                   | \$0                   | \$0                  |             |                     | \$0                   | \$1                   |
|                          |  | Private/Rental                  | \$25<br>\$183         | \$0<br>\$0           |             |                     | \$0<br>\$0            | \$426                 |
|                          | Food from Grocery Stores                         | Shore<br>Party/Charter          | \$1,571               | \$644                |             |                     |                       | \$561<br>\$5,592      |
|                          | Tood from Grocery diores                         | Private/Rental                  | \$12,989              | \$11,285             |             |                     | \$5,104               | \$9,357               |
|                          |  | Shore                           | \$18,328              | \$13,456             |             |                     | \$30,235              | \$54,929              |
|                          | Food from Restaurants                            | Party/Charter                   | \$1,295               | \$533                |             |                     | \$2,555               | \$5,326               |
|                          |  | Private/Rental                  | \$7,445               | \$6,190              |             |                     | \$3,054               | \$6,666               |
|                          | Lodging  | Shore<br>Party/Charter          | \$14,735<br>\$1,743   | \$11,248<br>\$567    |             |                     | \$26,293<br>\$6,977   | \$59,514<br>\$17,397  |
|                          | Louging  | Private/Rental                  | \$4,253               | \$3,340              |             |                     | \$10,087              | \$24,768              |
|                          |  | Shore                           | \$27,584              | \$19,804             |             |                     | \$131,942             | \$297,214             |
|                          | Boat Fuel  | Private/Rental                  | \$21,086              | \$18,176             |             |                     | \$1,999               | \$4,189               |
|                          | Boat & Equipment Rental                          | Party/Charter                   | \$3                   | \$0                  |             |                     | \$0                   | \$21                  |
| 1                        |  | Private/Rental<br>Shore         | \$25<br>\$0           | \$0<br>\$0           |             |                     | \$79<br>\$0           | \$242<br>\$121        |
|                          | Charter Fees                                     | Party/Charter                   | \$12,396              | \$5,422              |             |                     |                       | \$37,584              |
| 1                        | Charter Crew Tips                                | Party/Charter                   | \$417                 | \$151                |             |                     | \$597                 | \$1,210               |
| 1                        | Catch Processing                                 | Party/Charter                   | \$1                   | \$0                  | \$4         | \$6                 | \$0                   | \$13                  |
|                          |  | Private/Rental                  | \$0                   | \$0                  |             |                     |                       | \$0                   |
| 1                        | Access & Devilier                                | Shore<br>Party/Charter          | \$0<br>\$10           | \$0<br>\$1           |             |                     | \$0<br>\$0            | \$0<br>\$4            |
|                          | Access & Parking                                 | Party/Charter<br>Private/Rental | \$10<br>\$105         | \$75                 |             |                     | \$0                   | \$4<br>\$2            |
|                          |  | Shore                           | \$4,761               | \$3,293              |             |                     | \$3,571               | \$7,904               |
|                          | Bait   | Party/Charter                   | \$188                 | \$68                 |             |                     | \$73                  | \$191                 |
|                          |  | Private/Rental                  | \$4,239               | \$3,637              |             |                     | \$629                 | \$1,157               |
|                          |  | Shore                           | \$5,723               | \$4,809              |             | \$7,553             | \$5,551               | \$9,554               |
|                          | Ice  | Party/Charter                   | \$102<br>\$1,819      | \$39<br>\$1,543      |             |                     | \$158<br>\$264        | \$320<br>\$451        |
|                          |  | Private/Rental<br>Shore         | \$2,086               | \$1,683              |             |                     | \$1,916               | \$3,177               |
|                          | Tackle Used on Trip                              | Party/Charter                   | \$182                 | \$29                 |             |                     | \$38                  | \$143                 |
|                          |  | Private/Rental                  | \$5,138               | \$4,205              |             | \$947               | \$631                 | \$1,263               |
|                          |  | Shore                           | \$6,428               | \$4,665              |             | \$12,334            | \$7,975               | \$16,694              |
|                          | Tournament Fees                                  | Party/Charter                   | \$2                   | \$0                  |             |                     | \$18                  | \$54                  |
|                          |  | Private/Rental<br>Shore         | \$534<br>\$6          | \$0<br>\$0           |             |                     | \$0<br>\$0            | \$208<br>\$102        |
|                          | Gifts and Souvenirs                              | Party/Charter                   | \$129                 | \$42                 |             |                     | \$745                 | \$1,703               |
|                          |  | Private/Rental                  | \$139                 | \$67                 | \$210       |                     | \$211                 | \$593                 |
|                          |  | Shore                           | \$923                 | \$542                |             |                     | \$7,735               | \$18,873              |
| Equipment Expenditures   | Trip Total                                       | Party/Charter                   | \$20,123              | \$8,412              |             |                     | \$37,447              | \$76,742              |
|                          |  | Private/Rental<br>Shore         | \$82,020<br>\$112,213 | \$70,018<br>\$86,699 |             |                     | \$29,254<br>\$258,533 | \$59,728<br>\$532,186 |
|                          | Mode Sub-Total                                   | All                             | \$214,356             | \$165,129            |             |                     | \$325,235             | \$668,656             |
|                          | Tackle   |                                 | \$59,106              | \$39,518             | \$78,693    | \$27,299            | \$20,952              | \$33,646              |
|                          | Rods & Reels                                     |                                 | \$123,545             | \$75,766             |             |                     | \$44,849              | \$82,812              |
|                          | Other Gear                                       |                                 | \$41,963              | \$30,520             |             |                     | \$20,522              | \$39,034              |
|                          | Camping Equipment Binnoculars                    |                                 | \$2,481<br>\$3,231    | \$1,028<br>\$179     |             |                     | \$0<br>\$253          | \$49,062<br>\$1,287   |
| 1                        | Clothing   |                                 | \$22,890              | \$15,711             |             |                     | \$6,208               | \$13,881              |
| 1                        | Taxidermy  |                                 | \$634                 | \$0                  | \$1,338     | \$1,176             | \$183                 | \$2,169               |
| 1                        | Magazine Subscriptions                           |                                 | \$11,636              | \$8,111              |             | \$10,033            | \$6,890               | \$13,177              |
| 1                        | Club Dues  |                                 | \$1,580<br>\$1,600    | \$858<br>\$7.363     |             |                     | \$113<br>\$5,171      | \$436<br>\$9,709      |
| 1                        | License Fees New Boat Purchase                   |                                 | \$11,692<br>\$163,886 | \$7,363<br>\$32,851  |             |                     | \$5,171<br>\$0        | \$9,709<br>\$57,617   |
| 1                        | Used Boat Purchase                               |                                 | \$952                 | \$37                 |             |                     |                       | \$0                   |
|                          | New Canoe Purchase                               |                                 | \$755                 | \$0                  | \$1,612     | \$0                 | \$0                   | \$0                   |
|                          | Used Canoe Purchase                              |                                 | \$0                   | \$0                  |             |                     |                       |                       |
|                          | New Accessory Purchase                           |                                 | \$21,001              | \$11,269             |             |                     |                       | \$372                 |
|                          | Used Accessory Purchase<br>Boat Insurance        |                                 | \$8<br>\$19,848       | \$0<br>\$10,687      |             |                     |                       | \$0<br>\$347          |
|                          | Boat Maintenance                                 |                                 | \$13,436              | \$8,012              |             |                     |                       | \$0                   |
|                          | Boat Registration                                |                                 | \$5,026               | \$3,404              | \$6,648     | \$62                | \$0                   | \$126                 |
|                          | Boat Storage                                     |                                 | \$1,052               | \$0                  |             |                     | \$0                   | \$10,267              |
|                          | Boat Purchase Fees                               |                                 | \$4,491               | \$0                  |             |                     |                       | \$10                  |
|                          | New Vehicle Purchase Used Vehicle Purchase       |                                 | \$57,278<br>\$19,847  | \$60<br>\$2,285      |             |                     | \$0<br>\$0            | \$42,262<br>\$2,112   |
|                          | Vehicle Insurance                                |                                 | \$29,970              | \$12,100             |             |                     |                       | \$25,429              |
|                          | Vehicle Maintenance                              |                                 | \$17,989              | \$3,612              |             |                     |                       | \$3,934               |
|                          | Vehicle Purchase Fees                            |                                 | \$4,449               | \$946                | \$7,952     | \$132               | \$0                   | \$392                 |
|                          | New Home Purchase                                |                                 | \$164,340             | \$0                  |             |                     | \$0                   | \$425,297             |
|                          | Second Home Insurance                            |                                 | \$3,064<br>\$8,583    | \$929<br>\$1,189     |             |                     | \$0<br>\$0            | \$23,866<br>\$241,157 |
|                          | Second Home Maintenance Second Home Property Tax |                                 | \$8,583<br>\$2,117    | \$1,189              |             |                     |                       | \$241,157<br>\$4,352  |
|                          | Second Home Purchase Fee                         |                                 | \$9,055               | \$0                  |             |                     |                       | \$14,570              |
|                          | Real Estate Commissions                          |                                 | \$14,854              | \$0                  | \$35,820    | \$0                 | \$0                   | \$0                   |
| L                        | Total Annual                                     |                                 | \$840,758             | \$492,583            |             |                     | \$147,330             | \$811,507             |
| State Total Expenditures |  | J                               | \$2,031,351           | \$1,130,277          | \$2,933,022 |                     | l                     |                       |

Table 161. Total Economic Impacts Generated in North Carolina from Marine Recreational Fishing Expenditures by Resident Status in 2006 (in thousands of dollars except employment is total jobs)

| NC                    |                 | Expenditures | Direct Impact | Indirect Impact | Induced Impact | Total Impact |
|-----------------------|-----------------|--------------|---------------|-----------------|----------------|--------------|
| Impact Type           | Resident Status | \$1,055,114  | \$704,847     | \$244,611       | \$225,020      | \$1,174,479  |
| Output (\$1,000)      | Resident        |              |               |                 |                |              |
|                       | Non-Resident    | \$976,237    | \$790,527     | \$285,725       | \$264,737      | \$1,340,989  |
|                       | Total           | \$2,031,351  | \$1,495,374   | \$530,336       | \$489,758      | \$2,515,468  |
| Value Added (\$1,000) | Resident Status | \$1,055,114  | \$309,942     | \$128,421       | \$131,317      | \$569,679    |
|                       | Resident        |              |               |                 |                |              |
|                       | Non-Resident    | \$976,237    | \$366,662     | \$147,158       | \$157,615      | \$671,434    |
|                       | Total           | \$2,031,351  | \$676,603     | \$275,578       | \$288,932      | \$1,241,114  |
| Income (\$1,000)      | Resident Status | \$1,055,114  | \$212,605     | \$79,655        | \$68,645       | \$360,906    |
|                       | Resident        |              |               |                 |                |              |
|                       | Non-Resident    | \$976,237    | \$243,754     | \$90,793        | \$85,356       | \$419,902    |
|                       | Total           | \$2,031,351  | \$456,359     | \$170,448       | \$154,001      | \$780,808    |
| Employment (Jobs)     | Resident Status | \$1,055,114  | 6,333         | 1,921           | 2,060          | 10,314       |
|                       | Resident        |              |               |                 |                |              |
|                       | Non-Resident    | \$976,237    | 8,712         | 2,282           | 2,474          | 13,468       |
|                       | Total           | \$2,031,351  | 15,045        | 4,203           | 4,534          | 23,782       |

Table 162. Total Sales/Output Generated in North Carolina from Marine Recreational Fishing in 2006 (in thousands of dollars)

| thousands of dol | NC                       | Evnandituras | Direct Impact | Indirect Impact      | Induced Impact        | Total Impact        |
|------------------|--------------------------|--------------|---------------|----------------------|-----------------------|---------------------|
| Impact Type      | Impact Category          | \$124,680    | \$80,369      |                      |                       | \$124,545           |
| Trip Impacts     | Private Transportation   | ψ124,000     | φου,309       | φ10, <del>3</del> 33 | φ20,241               | ψ124,040            |
| Trip impacts     | Public Transportation    | \$732        | \$732         | \$184                | \$288                 | \$1,204             |
|                  | Auto Rental              | \$651        | \$651         | \$250                |                       | \$1,073             |
|                  | Food from Grocery Stores | \$86,785     | \$41,092      |                      | \$13,274              | \$69,527            |
|                  | Food from Restaurants    | \$75,179     | \$75,179      |                      | \$24,366              | \$129,630           |
|                  | Lodging                  | \$277,773    | \$277,773     | \$89,304             | \$90,133              | \$457,210           |
|                  | Boat Fuel                | \$24,180     | \$15,587      | \$3,672              | \$4,894               | \$24,153            |
|                  | Boat & Equipment Rental  | \$238        | \$238         |                      |                       | \$387               |
|                  | Charter Fees             | \$41,208     | \$41,208      |                      | \$13,204              | \$66,969            |
|                  | Charter Crew Tips        | \$1,321      | \$1,321       | \$402                | \$423                 | \$2,146             |
|                  | Catch Processing         | \$7,321      | \$1,321       | \$2                  | \$2                   | \$12                |
|                  | Access & Parking         | \$10,617     | \$10,617      | \$3,461              | \$3,314               | \$17,392            |
|                  | Bait                     | \$18,728     | \$8,053       |                      | \$3,028               | \$17,392            |
|                  | Ice                      | \$7,151      | \$3,146       | . ,                  | \$1,062               | \$5,123             |
|                  | Tackle Used on Trip      | \$25,120     | \$13,627      | \$3,739              |                       | \$22,593            |
|                  | Tournament Fees          | \$684        | \$684         | \$209                | \$5,226<br>\$219      | \$22,593            |
|                  | Gifts and Souvenirs      | \$16,120     | \$6,279       |                      |                       | \$10,293            |
|                  | Trip Total               | \$711,174    | \$576,562     |                      | \$187,830             | \$947,097           |
| Durable Impacts  | Tackle                   | \$86,405     | \$46,872      |                      | \$13,521              | \$79,705            |
| Durable Impacts  | Rods & Reels             | \$187,376    | \$101,646     |                      |                       | \$172,848           |
|                  | Other Gear               | \$71,741     | \$38,917      | . ,                  | \$11,227              | \$66,179            |
|                  | Camping Equipment        | \$20,757     | \$10,094      |                      |                       | \$16,816            |
|                  | Binnoculars              | \$4,000      | \$2,675       |                      | \$821                 | \$4,379             |
|                  | Clothing                 | \$32,935     | \$23,419      |                      | \$6,748               | \$39,440            |
|                  | Taxidermy                | \$1,810      | \$1,810       |                      | \$509                 | \$3,070             |
|                  | Magazine Subscriptions   | \$21,669     | \$8,251       |                      | \$2,351               | \$13,278            |
|                  | Club Dues                | \$1,854      | \$1,854       | \$565                | \$594                 | \$3,013             |
|                  | License Fees             | \$19,131     | \$11,692      |                      |                       | \$32,461            |
|                  | New Boat Purchase        | \$190,670    | \$56,845      |                      | \$20,763              | \$93,799            |
|                  | Used Boat Purchase       | \$952        | \$952         | \$231                | \$401                 | \$1,583             |
|                  | New Canoe Purchase       | \$755        | \$225         | \$63                 | \$83                  | \$372               |
|                  | Used Canoe Purchase      | \$0          | \$0           |                      |                       | \$0                 |
|                  | New Accessory Purchase   | \$21,165     | \$14,565      | \$5,290              | \$5,203               | \$25,059            |
|                  | Used Accessory Purchase  | \$8          | \$8           |                      | \$4                   | \$14                |
|                  | Boat Insurance           | \$20,024     | \$20,024      |                      |                       | \$33,621            |
|                  | Boat Maintenance         | \$13,436     | \$4,006       |                      | \$889                 | \$6,243             |
|                  | Boat Registration        | \$5,088      | \$5,026       |                      |                       | \$8,632             |
|                  | Boat Storage             | \$5,589      | \$5,589       |                      | \$1,552               | \$9,463             |
|                  | Boat Purchase Fees       | \$4,494      | \$4,494       | \$1,113              | \$1,800               | \$7,407             |
|                  | New Vehicle Purchase     | \$71,530     | \$21,060      | . ,                  | \$2,135               | \$28,896            |
|                  | Used Vehicle Purchase    | \$20,559     | \$20,559      |                      | \$8,652               | \$34,202            |
|                  | Vehicle Insurance        | \$42,924     | \$42,924      |                      |                       | \$72,074            |
|                  | Vehicle Maintenance      | \$19,552     | \$19,552      | \$5,181              | \$6,417               | \$31,149            |
|                  | Vehicle Purchase Fees    | \$4,581      | \$4,581       |                      | \$1,835               | \$7,551             |
|                  | New Home Purchase        | \$308,167    | \$308,167     |                      |                       | \$544,286           |
|                  | Second Home Insurance    | \$14,275     |               |                      |                       | \$23,970            |
|                  | Second Home Maintenance  | \$95,969     | \$95,969      |                      |                       | \$168,069           |
|                  | Second Home Property Tax | \$3,925      | \$3,925       |                      | \$84                  | \$4,329             |
|                  | Second Home Purchase Fee | \$13,982     | \$13,982      |                      | ·                     | \$15,424            |
|                  | Real Estate Commissions  | \$14,854     | \$14,854      |                      | \$2,786               | \$21,037            |
|                  | Total Annual             | \$1,320,177  | \$918,811     |                      |                       | \$1,568,371         |
| Total            | i otal Alliudi           | \$2,031,351  | \$1,495,374   |                      |                       | \$2,515,468         |
| ı olal           |                          | Ψ2,001,001   | ψ1,+35,574    | ψυυυ,υυ <u>υ</u>     | ψ <del>4</del> 09,130 | Ψ <u>2,</u> J1J,400 |

Table~163.~Total~Value-Added~Generated~in~North~Carolina~from~Marine~Recreational~Fishing~in~2006~(in~thousands~of~dollars)

| thousands of dol      | NC   | Evnandituras          | Direct Impact        | Indirect Impact     | Induced Impact       | Total Impact                |
|-----------------------|--|-----------------------|----------------------|---------------------|----------------------|-----------------------------|
| Impost Type           |  | \$124,680             | \$50,598             |                     | \$14,730             | \$75,551                    |
| Impact Type           | Impact Category                              | φ124,08U              | φου,ο98              | φ10,224             | φ14,730              | φ15,551                     |
| Trip Impacts          | Private Transportation Public Transportation | \$732                 | \$414                | \$100               | \$168                | \$682                       |
|                       | Auto Rental                                  | \$651                 | \$262                | \$100<br>\$135      | \$100                | \$497                       |
|                       | Food from Grocery Stores                     | \$86,785              | \$20,293             |                     | \$7,746              | \$35,252                    |
|                       | Food from Restaurants                        | \$75,179              | \$34,374             |                     | \$14,219             | \$62,098                    |
|                       | Lodging                                      | \$277,773             | \$159,848            |                     | \$52,599             | \$259,755                   |
|                       | Boat Fuel                                    | \$24,180              | \$9,813              |                     | \$2,856              | \$259,755<br>\$14,652       |
|                       |  | \$238                 | \$136                |                     | \$45                 | \$14,032                    |
|                       | Boat & Equipment Rental Charter Fees         | \$41,208              |                      | \$6,696             | \$7,705              |                             |
|                       | Charter Crew Tips                            | \$1,321               | \$23,559<br>\$755    |                     | \$7,705<br>\$247     | \$37,961<br>\$1,217         |
|                       | Catch Processing                             | \$1,321               | \$755                | \$213<br>\$1        | \$247<br>\$1         | \$1,217                     |
|                       | Access & Parking                             | \$10,617              | \$5,586              | \$1,897             | \$1,934              | \$9,417                     |
|                       |  |                       |                      |                     | \$1,934<br>\$1,767   |                             |
|                       | Bait   | \$18,728<br>\$7,151   | \$4,319<br>\$1,773   |                     | \$620                | \$7,512<br>\$2,893          |
|                       | Ice  |                       |                      |                     |                      |                             |
|                       | Tackle Used on Trip                          | \$25,120              | \$8,330              |                     | \$3,051              | \$13,511<br>\$630           |
|                       | Tournament Fees                              | \$684<br>\$16.130     | \$391<br>\$4.714     | \$111<br>\$637      | \$128<br>\$1,696     | \$630<br>\$7,047            |
|                       | Gifts and Souvenirs                          | \$16,120<br>\$711,174 | \$4,714              |                     |                      | \$7,047                     |
| Describbe lasses at a | Trip Total                                   |                       | \$325,169            |                     | \$109,612            | \$528,900                   |
| Durable Impacts       | Tackle                                       | \$86,405              | \$13,554             |                     | \$7,890<br>\$17,111  | \$30,811                    |
|                       | Rods & Reels                                 | \$187,376             | \$29,392<br>\$11,253 | \$20,312<br>\$7,777 | \$17,111<br>\$6,552  | \$66,815                    |
|                       | Other Gear                                   | \$71,741<br>\$20,757  | \$2,984              | \$1,805             | . ,                  | \$25,582                    |
|                       | Camping Equipment Binnoculars                | \$4,000               |                      | \$1,805             | \$1,684<br>\$479     | \$6,473<br>\$2,257          |
|                       |  | \$32,935              | \$1,344<br>\$7,102   | \$4,642             | \$3,938              | \$2,25 <i>1</i><br>\$15,682 |
|                       | Clothing                                     |                       | \$466                | . ,                 | \$3,936<br>\$297     |                             |
|                       | Taxidermy                                    | \$1,810<br>\$21,669   | \$3,225              |                     | \$1,372              | \$1,212<br>\$5,992          |
|                       | Magazine Subscriptions Club Dues             | \$1,854               | \$3,225<br>\$1,060   | . ,                 | \$347                | \$1,708                     |
|                       | License Fees                                 | \$19,131              | . ,                  | \$0                 |                      |                             |
|                       | New Boat Purchase                            | \$190,670             | \$19,131<br>\$32,753 |                     | \$15,218<br>\$12,230 | \$34,350<br>\$53,862        |
|                       | Used Boat Purchase                           | \$190,070             | \$625                | \$133               | \$234                | \$992                       |
|                       | New Canoe Purchase                           | \$755                 | \$130                |                     | \$48                 | \$213                       |
|                       | Used Canoe Purchase                          | \$755                 | \$130                |                     | \$0                  | \$0                         |
|                       | New Accessory Purchase                       | \$21,165              | \$7,028              | \$2,476             | \$3,036              | \$12,540                    |
|                       | Used Accessory Purchase                      | \$8                   | \$5                  | . ,                 | \$3,030              | \$12,340                    |
|                       | Boat Insurance                               | \$20,024              | \$7,830              |                     | \$3,599              | \$16,577                    |
|                       | Boat Maintenance                             | \$13,436              | \$1,079              |                     | \$519                | \$2,166                     |
|                       | Boat Registration                            | \$5,088               | \$5,088              |                     | \$2,131              | \$7,219                     |
|                       | Boat Storage                                 | \$5,589               | \$1,866              |                     | \$906                | \$4,151                     |
|                       | Boat Purchase Fees                           | \$4,494               | \$2,951              | \$634               | \$1,050              | \$4,635                     |
|                       | New Vehicle Purchase                         | \$71,530              | \$1,586              |                     | \$1,246              | \$5,350                     |
|                       | Used Vehicle Purchase                        | \$20,559              | \$13,508             |                     | \$5,049              | \$21,430                    |
|                       | Vehicle Insurance                            | \$42,924              | \$16,785             |                     | \$7,717              | \$35,536                    |
|                       | Vehicle Maintenance                          | \$19,552              | \$8,733              |                     | \$3,745              | \$15,166                    |
|                       | Vehicle Maintenance  Vehicle Purchase Fees   | \$4,581               | \$3,008              |                     | \$1,071              | \$4,725                     |
|                       | New Home Purchase                            | \$308,167             | \$97,302             |                     |                      | \$226,245                   |
|                       | Second Home Insurance                        | \$14,275              |                      |                     |                      | \$11,819                    |
|                       | Second Home Maintenance                      | \$95,969              | \$29,650             | . ,                 | . ,                  | \$67,699                    |
|                       | Second Home Property Tax                     | \$3,925               | \$3,504              |                     | \$49                 | \$3,724                     |
|                       | Second Home Purchase Fee                     | \$13,982              | \$12,485             |                     | \$174                | \$13,268                    |
|                       | Real Estate Commissions                      | \$14,854              | \$10,424             |                     | \$1,626              | \$14,009                    |
|                       | Total Annual                                 | \$1,320,177           | \$351,434            |                     |                      | \$712,214                   |
| Total                 | i otal Alliudi                               | \$2,031,351           | \$676,603            |                     |                      | \$1,241,114                 |
| าบเสา                 |  | ψ <u>∠,</u> ∪31,331   | φυ/ 0,003            | ψ∠10,010            | ψ <b>2</b> 00,332    | ψ1,241,114                  |

Table 164. Total Income Generated in North Carolina from Marine Recreational Fishing in 2006 (in thousands of dollars)

| Inousands of doi | NC                       | Expenditures                            | Direct Impact | Indirect Impact | Induced Impact | Total Impact |
|------------------|--------------------------|---|---------------|-----------------|----------------|--------------|
| Impact Type      | Impact Category          | \$124,680                               | \$26,445      | \$6,361         | \$7,700        |              |
| Trip Impacts     | Private Transportation   | 1 , , , , , , , , , , , , , , , , , , , | * -, -        | +-,             | , ,            | , ,,,,,,,    |
|                  | Public Transportation    | \$732                                   | \$310         | \$65            | \$88           | \$462        |
|                  | Auto Rental              | \$651                                   | \$139         | \$85            | \$52           | \$276        |
|                  | Food from Grocery Stores | \$86,785                                | \$12,754      | \$4,530         |                | \$21,334     |
|                  | Food from Restaurants    | \$75,179                                | \$24,217      | \$7,657         | \$7,433        | \$39,308     |
|                  | Lodging                  | \$277,773                               | \$90,049      | \$27,791        | \$27,497       | \$145,338    |
|                  | Boat Fuel                | \$24,180                                |               | \$1,234         | \$1,493        | \$7,855      |
|                  | Boat & Equipment Rental  | \$238                                   | \$77          | \$23            | \$23           | \$123        |
|                  | Charter Fees             | \$41,208                                | \$13,245      | \$4,022         | \$4,028        | \$21,294     |
|                  | Charter Crew Tips        | \$1,321                                 | \$424         | \$129           | \$129          | \$682        |
|                  | Catch Processing         | \$7                                     | \$2           | \$1             | \$1            | \$4          |
|                  | Access & Parking         | \$10,617                                | \$3,101       | \$1,217         | \$1,011        | \$5,329      |
|                  | Bait                     | \$18,728                                | \$3,027       | \$905           | \$924          | \$4,856      |
|                  | Ice                      | \$7,151                                 | \$1,083       | \$301           | \$324          | \$1,708      |
|                  | Tackle Used on Trip      | \$25,120                                | \$5,560       | \$1,277         | \$1,595        | \$8,432      |
|                  | Tournament Fees          | \$684                                   | \$220         | \$67            | \$67           | \$354        |
|                  | Gifts and Souvenirs      | \$16,120                                | \$3,396       | \$375           | \$887          | \$4,658      |
|                  | Trip Total               | \$711,174                               | \$189,177     | \$56,039        | \$57,302       | \$302,518    |
| Durable Impacts  | Tackle                   | \$86,405                                | \$11,463      | \$5,947         | \$4,125        | \$21,535     |
|                  | Rods & Reels             | \$187,376                               | \$24,860      | \$12,897        | \$8,945        | \$46,701     |
|                  | Other Gear               | \$71,741                                | \$9,518       | \$4,938         | \$3,425        | \$17,881     |
|                  | Camping Equipment        | \$20,757                                | \$2,620       | \$1,149         | \$881          | \$4,650      |
|                  | Binnoculars              | \$4,000                                 | \$775         | \$284           | \$251          | \$1,310      |
|                  | Clothing                 | \$32,935                                | \$5,933       | \$2,894         | \$2,059        | \$10,886     |
|                  | Taxidermy                | \$1,810                                 | \$402         | \$258           | \$155          | \$815        |
|                  | Magazine Subscriptions   | \$21,669                                | \$2,168       | \$890           |                | \$3,775      |
|                  | Club Dues                | \$1,854                                 | \$596         | \$181           | \$181          | \$958        |
|                  | License Fees             | \$19,131                                | \$17,544      | \$0             | \$10,889       | \$28,433     |
|                  | New Boat Purchase        | \$190,670                               | \$22,004      | \$5,293         | \$6,393        | \$33,690     |
|                  | Used Boat Purchase       | \$952                                   | \$440         | \$78            | \$122          | \$641        |
|                  | New Canoe Purchase       | \$755                                   | \$87          | \$21            | \$25           | \$133        |
|                  | Used Canoe Purchase      | \$0                                     | \$0           | \$0             | \$0            | \$0          |
|                  | New Accessory Purchase   | \$21,165                                | \$5,215       | \$1,596         | \$1,587        | \$8,398      |
|                  | Used Accessory Purchase  | \$8                                     | \$4           | \$1             | \$1            | \$6          |
|                  | Boat Insurance           | \$20,024                                | \$5,227       | \$2,800         | \$1,881        | \$9,908      |
|                  | Boat Maintenance         | \$13,436                                | \$809         | \$358           | \$271          | \$1,437      |
|                  | Boat Registration        | \$5,088                                 | \$4,666       | \$0             | \$1,138        | \$5,804      |
|                  | Boat Storage             | \$5,589                                 | \$940         | \$1,043         | \$473          | \$2,456      |
|                  | Boat Purchase Fees       | \$4,494                                 | \$1,933       | \$431           | \$549          | \$2,913      |
|                  | New Vehicle Purchase     | \$71,530                                | \$1,101       | \$1,694         | \$651          | \$3,447      |
|                  | Used Vehicle Purchase    | \$20,559                                | \$9,514       | \$1,692         | \$2,639        | \$13,846     |
|                  | Vehicle Insurance        | \$42,924                                | \$11,204      | \$6,003         | \$4,034        | \$21,240     |
|                  | Vehicle Maintenance      | \$19,552                                | \$6,680       | \$1,617         | \$1,958        | \$10,255     |
|                  | Vehicle Purchase Fees    | \$4,581                                 | \$1,970       | \$440           |                | \$2,970      |
|                  | New Home Purchase        | \$308,167                               | \$84,746      |                 |                |              |
|                  | Second Home Insurance    | \$14,275                                |               | \$1,996         |                |              |
|                  | Second Home Maintenance  | \$95,969                                | \$28,576      | \$12,609        |                | \$50,897     |
|                  | Second Home Property Tax | \$3,925                                 | \$0           | \$109           |                | \$134        |
|                  | Second Home Purchase Fee | \$13,982                                | \$0           | \$388           |                | \$479        |
|                  | Real Estate Commissions  | \$14,854                                | \$2,460       | \$1,056         |                | \$4,366      |
|                  | Total Annual             | \$1,320,177                             | \$267,182     | \$114,409       |                | \$478,290    |
| Total            |                          | \$2,031,351                             | \$456,359     | \$170,448       | \$154,001      | \$780,808    |

Table 165. Total Employment Generated in North Carolina from Marine Recreational Fishing in 2006 (employment is total jobs, expenditures are in thousands of dollars)

| ( <u>F</u> 7-0) 1110111 15 0 | otal jobs, expenditures are |                        | ,     | Indirect Impact | Induced Impact | Total Impact |
|------------------------------|-----------------------------|------------------------|-------|-----------------|----------------|--------------|
| Impact Type                  | Impact Category             | \$124,680              |       |                 |                | 980          |
| Trip Impacts                 | Private Transportation      | ψ12 <del>-1</del> ,000 | 332   | .50             | 201            | 300          |
| Trip illipacts               | Public Transportation       | \$732                  | 12    | 2               | 3              | 16           |
| -                            | Auto Rental                 | \$651                  | 4     |                 | 2              | 8            |
| -                            | Food from Grocery Stores    | \$86,785               |       |                 | 122            | 662          |
| •                            | Food from Restaurants       | \$75,179               |       |                 | 223            | 2,001        |
| -                            | Lodging                     | \$277,773              | 3,988 |                 | 825            | 5,545        |
| -                            | Boat Fuel                   | \$24,180               |       |                 | 45             |              |
| •                            | Boat & Equipment Rental     | \$238                  | 4     |                 | 1              | 5            |
| •                            | Charter Fees                | \$41,208               | 653   |                 | 121            | 881          |
| -                            | Charter Crew Tips           | \$1,321                | 21    | 3               | 4              | 28           |
| •                            | Catch Processing            | \$7                    | 0     |                 | 0              |              |
| •                            | Access & Parking            | \$10,617               | 139   |                 | 30             | 200          |
| -                            | Bait                        | \$18,728               | 155   |                 | 28             |              |
| •                            | Ice                         | \$7,151                | 37    | 7               | 10             | 54           |
| -                            | Tackle Used on Trip         | \$25,120               | 220   |                 | 48             | 299          |
| -                            | Tournament Fees             | \$684                  | 11    | 2               | 2              | 15           |
| •                            | Gifts and Souvenirs         | \$16,120               | 190   |                 | 27             | 226          |
| •                            | Trip Total                  | \$711,174              |       | _               | 1,719          |              |
| Durable Impacts              | Tackle                      | \$86,405               |       |                 | 124            | 484          |
| Darable IIIIpacts            | Rods & Reels                | \$187,376              |       |                 | 268            | 1,049        |
| •                            | Other Gear                  | \$71,741               | 192   | 107             | 103            | 402          |
| -                            | Camping Equipment           | \$20,757               | 71    | 24              | 26             |              |
| •                            | Binnoculars                 | \$4,000                | 17    | 6               | 8              |              |
| •                            | Clothing                    | \$32,935               | 204   | 64              | 62             | 330          |
| -                            | Taxidermy                   | \$1,810                | 30    |                 | 5              |              |
| •                            | Magazine Subscriptions      | \$21,669               | 40    |                 | 22             | 80           |
| -                            | Club Dues                   | \$1,854                | 29    |                 | 5              | 40           |
| -                            | License Fees                | \$19,131               | 305   |                 | 240            |              |
| •                            | New Boat Purchase           | \$190,670              |       |                 | 192            | 1,494        |
| -                            | Used Boat Purchase          | \$952                  | 9     |                 | 4              | 15           |
| -                            | New Canoe Purchase          | \$755                  | 5     |                 | 1              | 6            |
| •                            | Used Canoe Purchase         | \$0                    | 0     |                 | 0              |              |
|                              | New Accessory Purchase      | \$21,165               | 173   |                 | 48             | 253          |
| -                            | Used Accessory Purchase     | \$8                    | 0     |                 | 0              |              |
|                              | Boat Insurance              | \$20,024               | 82    |                 | 56             |              |
|                              | Boat Maintenance            | \$13,436               | 18    |                 | 8              | 34           |
| -                            | Boat Registration           | \$5,088                | 81    | 0               | 33             | 114          |
|                              | Boat Storage                | \$5,589                | 10    |                 | 14             | 45           |
|                              | Boat Purchase Fees          | \$4,494                | 22    | 12              | 16             |              |
| ļ                            | New Vehicle Purchase        | \$71,530               | 19    |                 | 20             |              |
| •                            | Used Vehicle Purchase       | \$20,559               |       | 42              | 79             | 318          |
|                              | Vehicle Insurance           | \$42,924               | 176   |                 | 121            | 411          |
| ļ                            | Vehicle Maintenance         | \$19,552               | 261   | 43              | 59             |              |
| ļ                            | Vehicle Purchase Fees       | \$4,581                | 23    |                 | 17             | 51           |
| ļ                            | New Home Purchase           | \$308,167              | 2,152 |                 | 923            |              |
| ļ                            | Second Home Insurance       | \$14,275               |       |                 |                |              |
| ļ                            | Second Home Maintenance     | \$95,969               |       |                 | 291            |              |
| ļ                            | Second Home Property Tax    | \$3,925                |       |                 |                |              |
| ļ                            | Second Home Purchase Fee    | \$13,982               |       |                 | 3              |              |
| -                            | Real Estate Commissions     | \$14,854               |       |                 | 26             |              |
|                              |                             |                        |       |                 |                |              |
|                              | Total Annual                | \$1,320,177            | 0.904 | 2.740           | 1 2.013        | 12,466       |

Table 166. Total Economic Impacts Generated in North Carolina from Marine Recreational Fishing Trip Expenditures by Resident Status and Mode in 2006 (in thousands of dollars except employment is total jobs)

|                | v               |                        |                  |                       | <u> </u>         |                   |
|----------------|-----------------|------------------------|------------------|-----------------------|------------------|-------------------|
| N              | С               | Expenditures (\$1,000) | Output (\$1,000) | Value Added (\$1,000) | Income (\$1,000) | Employment (Jobs) |
| Fishing Mode   | Resident Status | \$20,123               | \$29,749         | \$16,689              | \$9,453          | 379               |
| Party/Charter  | Resident        |                        |                  |                       |                  |                   |
|                | Non-Resident    | \$57,092               | \$85,330         | \$47,893              | \$27,192         | 1,086             |
|                | Total           | \$77,215               | \$115,078        | \$64,582              | \$36,645         | 1,464             |
| Private/Rental | Resident Status | \$82,020               | \$85,838         | \$48,792              | \$27,726         | 878               |
|                | Resident        |                        |                  |                       |                  |                   |
|                | Non-Resident    | \$44,412               | \$57,463         | \$32,011              | \$18,266         | 663               |
|                | Total           | \$126,432              | \$143,301        | \$80,803              | \$45,992         | 1,541             |
| Shore          | Resident Status | \$112,213              | \$137,127        | \$75,860              | \$43,760         | 1,591             |
|                | Resident        | 1                      |                  |                       |                  |                   |
|                | Non-Resident    | \$395,315              | \$551,590        | \$307,655             | \$176,121        | 6,719             |
|                | Total           | \$507,527              | \$688,717        | \$383,515             | \$219,881        | 8,310             |
| Total          | Resident Status | \$214,356              | \$252,714        | \$141,341             | \$80,939         | 2,847             |
|                | Resident        |                        |                  |                       |                  |                   |
|                | Non-Resident    | \$496,818              | \$694,383        | \$387,559             | \$221,579        | 8,468             |
|                | Total           | \$711,174              | \$947,097        | \$528,900             | \$302,518        | 11,316            |

Table 167. Federal and State Tax Impacts Generated in North Carolina from Marine Recreational Fishing in 2006 (in thousands of dollars)

| Category                                     | Entity                               | Employee Compensation | Proprietary Income | Household Expenditures | Enterprises (Corporations) | Indirect Business Tax | Total     |
|--|--------------------------------------|-----------------------|--------------------|------------------------|----------------------------|-----------------------|-----------|
| Transfers                                    | Enterprises (Corporations)           | \$678                 |                    |                        |                            |                       | \$678     |
| Enterprise Sub-Total                         | Enterprises (Corporations)           | \$678                 |                    |                        |                            | -                     | \$678     |
| Corporate Profits Tax                        | Federal Government Non-Defense       |                       |                    |                        | \$31,478                   |                       | \$31,478  |
| Indirect Business Tax: Custom Duty           | Federal Government Non-Defense       |                       |                    |                        |                            | \$4,303               | \$4,303   |
| Indirect Business Tax: Excixe Tax            | Federal Government Non-Defense       |                       |                    |                        |                            | \$11,600              | \$11,600  |
| Indirect Business Tax: Fed Non Taxes         | Federal Government Non-Defense       |                       |                    |                        |                            | \$5,259               | \$5,259   |
| Personal Tax: Estate and Gift Tax            | Federal Government Non-Defense       |                       |                    |                        |                            | -                     |           |
| Personal Tax:Income Tax                      | Federal Government Non-Defense       |                       |                    | \$52,709               |                            |                       | \$52,709  |
| Personal Tax: Non Taxes (Fines-Fees)         | Federal Government Non-Defense       |                       |                    |                        |                            |                       |           |
| Social Insurance Tax-Employee Contribution   | Federal Government Non-Defense       | \$38,798              | \$4,569            |                        |                            |                       | \$43,367  |
| Social Insurance Tax-Employer Contribution   | Federal Government Non-Defense       | \$39,373              |                    |                        |                            |                       | \$1,232   |
| Federal Non Defense Sub-Total                | Federal Government Non-Defense       | \$78,171              | \$4,569            | \$52,709               | \$31,478                   | \$21,163              | \$188,089 |
| Corporate Profit Tax                         | State/Local Government Non-Education |                       |                    |                        |                            |                       | \$5,834   |
| Dividends                                    | State/Local Government Non-Education |                       |                    |                        |                            |                       | \$7,513   |
| Indirect Business Tax: Motor Vehicle License | State/Local Government Non-Education |                       |                    |                        |                            | \$1,233               | \$1,233   |
| Indirect Business Tax: Other Taxes           | State/Local Government Non-Education |                       |                    |                        |                            | \$6,841               | \$6,841   |
| Indirect Business Tax: Property Tax          | State/Local Government Non-Education |                       |                    |                        |                            | \$39,862              | \$39,862  |
| Indirect Business Tax: S/L Non Taxes         | State/Local Government Non-Education |                       |                    |                        |                            | \$4,154               | \$4,154   |
| Indirect Business Tax: Sales Tax             | State/Local Government Non-Education |                       |                    |                        |                            | \$55,830              | \$55,830  |
| Indirect Business Tax: Severance Tax         | State/Local Government Non-Education |                       |                    |                        |                            | \$14                  | \$14      |
| Personal Tax: Estate and Gift Tax            | State/Local Government Non-Education |                       |                    |                        |                            |                       |           |
| Personal Tax: Income Tax                     | State/Local Government Non-Education |                       |                    | \$21,723               |                            |                       | \$21,723  |
| Personal Tax: Motor Vehicle License          | State/Local Government Non-Education |                       |                    | \$761                  |                            |                       | \$761     |
| Personal Tax: Non Taxes (Fines-Fees)         | State/Local Government Non-Education |                       |                    | \$3,038                |                            |                       | \$3,038   |
| Personal Tax: Other Tax (Fish/Hunt)          | State/Local Government Non-Education |                       |                    | \$131                  |                            |                       | \$131     |
| Personal Tax: Property Tax                   | State/Local Government Non-Education |                       |                    | \$297                  |                            |                       | \$297     |
| Social Insurance Tax-Employee Contribution   | State/Local Government Non-Education | \$308                 |                    |                        |                            | -                     | \$308     |
| Social Insurance Tax-Employer Contribution   | State/Local Government Non-Education | \$1,232               |                    |                        |                            |                       | \$1,232   |
| State/Local Sub-Total                        | State/Local Government Non-Education | \$1,539               |                    | \$25,948               |                            |                       | \$148,769 |
| Total  | All                                  | \$80,388              | \$4,569            | \$78,657               | \$44,825                   | \$129,097             | \$337,536 |

Table 168. Mean Expenditures by Mode and Resident Status in South Carolina in 2006

|                      | SC  |  |                  | Resider        |                  |              |
|----------------------|---|--|------------------|----------------|------------------|--------------|
|                      |   |  | Resid            |                | Non-Res          |              |
| Francistus Trees     | Francistina Catanani                                | Fishing Made                                     | Mean Expenditure | Standard Error | Mean Expenditure | Standard Err |
| Expenditure Type     | Expenditure Category Private Transportation         | Fishing Mode                                     | \$19.93          | 2.54           | \$32.04          | 2            |
| Trip Expenditures    | Private Transportation                              | Party/Charter<br>Private/Rental                  | \$7.51           | 0.58           | \$21.85          | 3            |
|                      |   |  |                  |                |                  |              |
|                      | Dublic Transportation                               | Shore  | \$9.85           | 1.18           |                  | 2            |
|                      | Public Transportation                               | Party/Charter                                    | \$0.00           | 0              |                  | 1            |
|                      |   | Private/Rental                                   | \$0.00           | 0              |                  |              |
|                      |   | Shore  | \$0.00           | 0              |                  |              |
|                      | Auto Rental   | Party/Charter                                    | \$0.00           | 0              |                  | 0            |
|                      |   | Private/Rental                                   | \$0.00           | 0              | \$0.00           |              |
|                      |   | Shore  | \$0.00           | 0              | \$0.68           | 0            |
|                      | Food from Grocery Stores                            | Party/Charter                                    | \$12.01          | 2.61           | \$17.86          | 3            |
|                      |   | Private/Rental                                   | \$4.38           | 0.52           | \$7.88           | 1            |
|                      |   | Shore  | \$7.51           | 1.43           | \$22.25          | 4            |
|                      | Food from Restaurants                               | Party/Charter                                    | \$17.95          | 3.61           | \$38.22          |              |
|                      |   | Private/Rental                                   | \$2.40           | 0.46           | \$14.24          | ;            |
|                      |   | Shore  | \$4.06           | 0.97           | \$23.62          |              |
|                      | Lodging   | Party/Charter                                    | \$20.94          | 6.03           | \$77.50          | 1:           |
|                      | Louging   | Private/Rental                                   | \$1.31           | 0.4            |                  | 10           |
|                      |   | Shore  | \$5.72           | 1.62           | \$40.43          |              |
|                      | Post Fuel   |  |                  |                |                  | (            |
|                      | Boat Fuel   | Private/Rental                                   | \$9.21           | 0.59           | \$4.51           | '            |
|                      | Boat & Equipment Rental                             | Party/Charter                                    | \$0.00           | 0              |                  |              |
|                      |   | Private/Rental                                   | \$0.00           | 0              |                  | (            |
|                      | <u> </u>  | Shore  | \$0.00           | 0 0 0 7        |                  |              |
|                      | Charter Fees  | Party/Charter                                    | \$70.92          | 6.67           | \$57.90          |              |
|                      | Charter Crew Tips                                   | Party/Charter                                    | \$1.97           | 0.37           | \$1.39           | -            |
|                      | Catch Processing                                    | Party/Charter                                    | \$0.00           | 0              |                  |              |
|                      |   | Private/Rental                                   | \$0.00           | 0              |                  |              |
|                      |   | Shore  | \$0.00           | 0              | \$0.00           |              |
|                      | Access & Parking                                    | Party/Charter                                    | \$0.00           | 0              | \$0.00           |              |
|                      | · ·   | Private/Rental                                   | \$0.04           | 0.01           | \$0.20           |              |
|                      |   | Shore  | \$3.32           | 0.26           | \$3.54           |              |
|                      | Bait  | Party/Charter                                    | \$0.52           | 0.23           | \$0.20           |              |
|                      |   | Private/Rental                                   | \$2.67           | 0.18           |                  |              |
|                      |   | Shore  | \$3.57           | 0.26           | \$3.55           |              |
|                      | Ice   | Party/Charter                                    | \$0.02           | 0.01           | \$0.36           |              |
|                      | ice   | Private/Rental                                   | \$0.80           | 0.07           | \$0.30           |              |
|                      |   |  | \$0.48           | 0.08           | \$0.25           |              |
|                      | Taakia Haad on Trin                                 | Shore  |                  |                |                  |              |
|                      | Tackle Used on Trip                                 | Party/Charter                                    | \$0.61           | 0.33           | \$0.98           |              |
|                      |   | Private/Rental                                   | \$2.87           | 0.48           |                  |              |
|                      |   | Shore  | \$3.74           | 0.53           | \$5.31           |              |
|                      | Tournament Fees                                     | Party/Charter                                    | \$0.21           | 0.05           |                  | (            |
|                      |   | Private/Rental                                   | \$0.09           | 0.05           | \$0.00           |              |
|                      |   | Shore  | \$0.00           | 0              |                  |              |
|                      | Gifts and Souvenirs                                 | Party/Charter                                    | \$1.65           | 0.72           | \$12.72          |              |
|                      |   | Private/Rental                                   | \$0.08           | 0.07           | \$0.47           |              |
|                      |   | Shore  | \$0.02           | 0.02           | \$0.61           |              |
|                      | Trip Total  | Party/Charter                                    | \$146.74         | 23.17          | \$245.60         | 3            |
|                      |   | Private/Rental                                   | \$31.36          | 3.42           | \$82.03          |              |
|                      |   | Shore  | \$38.26          | 6.34           | \$120.12         | 1            |
| uipment Expenditures | Tackle  |  | \$46.49          | 8.29           | \$10.05          |              |
|                      | Rods & Reels  |  | \$58.72          | 9.4            | \$18.65          |              |
|                      | Other Gear  |  | \$31.74          | 5.02           | \$6.53           |              |
|                      | Camping Equipment                                   | 1  | \$1.14           | 0.4            | \$0.04           |              |
|                      | Binnoculars   |  | \$1.18           | 0.66           | \$1.19           |              |
|                      | Clothing  | <b>†</b>   | \$11.62          | 3.16           |                  |              |
|                      | Taxidermy   | <b>-</b>   | \$1.08           | 0.59           |                  |              |
|                      | Magazine Subscriptions                              | <del> </del>                                     | \$5.23           | 0.59           | \$4.45           |              |
|                      | Club Dues   | <del> </del>                                     | \$2.43           | 0.99           |                  |              |
|                      | License Fees  | <del>                                     </del> |                  | 1.38           |                  |              |
|                      |   | -  | \$10.82          |                |                  | 2            |
|                      | New Boat Purchase                                   | -  | \$508.18         | 269.28         |                  | 2            |
|                      | Used Boat Purchase                                  | <del>                                     </del> | \$9.11           | 8.4            |                  |              |
|                      | New Canoe Purchase                                  | <del>                                     </del> | \$4.29           | 2.8            |                  |              |
|                      | Used Canoe Purchase                                 | -  | \$0.00           | 0              |                  |              |
|                      | New Accessory Purchase                              |  | \$36.50          | 11.83          |                  |              |
|                      | Used Accessory Purchase                             | ļ  | \$0.01           | 0.01           | \$0.00           |              |
|                      | Boat Insurance                                      |  | \$42.59          | 11.31          | \$3.29           |              |
|                      | Boat Maintenance                                    | <b></b>  | \$10.00          | 2.01           | \$4.24           |              |
|                      | Boat Registration                                   | ļ  | \$7.01           | 2.15           |                  |              |
|                      | Boat Storage  |  | \$1.74           | 1.03           | \$4.32           |              |
|                      | Boat Purchase Fees                                  |  | \$19.95          | 10.57          | \$0.00           |              |
|                      | New Vehicle Purchase                                |  | \$68.44          | 35.74          | \$0.00           |              |
|                      | Used Vehicle Purchase                               |  | \$3.33           | 2.39           |                  |              |
|                      | Vehicle Insurance                                   |  | \$37.76          | 21.39          |                  |              |
|                      | Vehicle Maintenance                                 | İ  | \$35.08          | 27.62          | \$0.00           |              |
|                      | Vehicle Maintenance  Vehicle Purchase Fees          | <b>†</b>   | \$2.44           | 1.28           |                  |              |
|                      | New Home Purchase                                   |  | \$0.00           | 0              |                  |              |
|                      | Second Home Insurance                               | <del> </del>                                     | \$0.78           | 0.73           |                  |              |
|                      | Second Home Maintenance                             |  | \$2.58           | 1.98           | \$2.41           |              |
|                      | Second Home Property Tax                            | <b> </b>   | \$0.07           | 0.07           | \$0.45           |              |
|                      | Decond Home Floperty lax                            | 1  |                  |                |                  |              |
|                      |   |  |                  |                |                  |              |
|                      | Second Home Purchase Fee<br>Real Estate Commissions |  | \$0.53<br>\$0.79 | 0.53<br>0.8    |                  |              |

Table 169. Total Marine Recreational Fishing Expenditures in South Carolina by Resident Status in 2006 (in thousands of dollars)

|                        | SC                                 |  |                            | Danislan (         | Residen              |                              | Paritin                |                       |
|------------------------|------------------------------------|--|----------------------------|--------------------|----------------------|------------------------------|------------------------|-----------------------|
|                        |                                    |  | Tatal Forman ditum         | Resident           | Harra Barrad         |                              | on-Resident            | Hanas Barra           |
| Expenditure Type       | Expenditure Category               | Fishing Mode                                     | Total Expenditure<br>\$341 | Lower Bound<br>\$5 | Upper Bound<br>\$676 | Total Expenditure<br>\$1,694 | Lower Bound<br>\$1,087 | Upper Bound<br>\$2,30 |
| Trip Expenditures      | Private Transportation             | Party/Charter                                    | \$34 I                     | φο                 | \$676                | \$1,094                      | \$1,007                | \$2,30                |
| Trip Experiorares      | Trivate Transportation             | Private/Rental                                   | \$7,293                    | \$5,722            | \$8,864              | \$3,224                      | \$1,778                | \$4,67                |
|                        |                                    | Shore  | \$7,891                    | \$5,405            | \$10,377             | \$13,521                     | \$7,900                | \$19,14               |
|                        | Public Transportation              | Party/Charter                                    | \$0                        | \$0                | \$0                  | \$192                        | \$63                   | \$32                  |
|                        |                                    | Private/Rental                                   | \$0                        | \$0                | \$0                  | \$34                         | \$0                    | \$9                   |
|                        |                                    | Shore  | \$0                        | \$0                | \$0                  | \$0                          | \$0                    | 9                     |
|                        | Auto Rental                        | Party/Charter                                    | \$0                        | \$0                | \$0                  | \$132                        | \$52                   | \$21                  |
|                        |                                    | Private/Rental                                   | \$0                        | \$0                | \$0                  | \$0                          | \$0                    | 9                     |
|                        |                                    | Shore  | \$0                        | \$0                | \$0                  | \$464                        | \$0                    | \$93                  |
|                        | Food from Grocery Stores           | Party/Charter                                    | \$205                      | \$0                | \$417                | \$944                        | \$503                  | \$1,38                |
|                        |                                    | Private/Rental                                   | \$4,251                    | \$3,068            | \$5,434              | \$1,162                      | \$568                  | \$1,75                |
|                        |                                    | Shore  | \$6,021                    | \$3,454            | \$8,588              | \$15,133                     | \$7,351                | \$22,91               |
|                        | Food from Restaurants              | Party/Charter                                    | \$307                      | \$0                | \$619                | \$2,021                      | \$1,175                | \$2,86                |
|                        |                                    | Private/Rental                                   | \$2,328                    | \$1,381            | \$3,274              | \$2,101                      | \$1,005                | \$3,19                |
|                        | 1.1.1                              | Shore  | \$3,250                    | \$1,588            | \$4,911              | \$16,065                     | \$8,528                | \$23,60               |
|                        | Lodging                            | Party/Charter                                    | \$358<br>\$1.276           | \$0                | \$744                | \$4,098                      | \$2,166                | \$6,03                |
|                        |                                    | Private/Rental                                   | \$1,276                    | \$486              | \$2,065              | \$4,027                      | \$715                  | \$7,34                |
|                        | Post Fuel                          | Shore  | \$4,583                    | \$1,876            | \$7,290              | \$27,499                     | \$14,798               | \$40,19               |
|                        | Boat Fuel                          | Private/Rental                                   | \$8,943                    | \$7,170<br>\$0     | \$10,715             | \$665                        | \$351                  | \$97                  |
|                        | Boat & Equipment Rental            | Party/Charter<br>Private/Rental                  | \$0<br>\$4                 | \$0                | \$0<br>\$12          | \$0<br>\$16                  | \$0<br>\$0             | \$4<br>\$4            |
|                        |                                    | Shore  | \$0                        | \$0                | \$12<br>\$0          | \$0                          | \$0                    | \$4                   |
|                        | Charter Fees                       | Party/Charter                                    | \$1,212                    | \$32               | \$2,391              | \$3,061                      | \$1,997                | \$4,12                |
|                        | Charter Crew Tips                  | Party/Charter                                    | \$34                       | \$0                | \$68                 | \$3,001                      | \$41                   | \$10                  |
|                        | Catch Processing                   | Party/Charter                                    | \$0                        | \$0                | \$0                  | \$0                          | \$0                    | \$ 10                 |
|                        | Catchinocessing                    | Private/Rental                                   | \$0                        | \$0                | \$0                  | \$0                          | \$0                    | \$                    |
|                        |                                    | Shore  | \$0                        | \$0                | \$0                  | \$0                          | \$0                    | \$                    |
|                        | Access & Parking                   | Party/Charter                                    | \$0                        | \$0                | \$0<br>\$0           | \$0                          | \$0<br>\$0             | \$                    |
|                        | Access a ranking                   | Private/Rental                                   | \$36                       | \$12               | \$59                 | \$30                         | \$0                    | \$7                   |
|                        |                                    | Shore  | \$2,657                    | \$1,958            | \$3,356              | \$2,406                      | \$1,471                | \$3,34                |
|                        | Bait                               | Party/Charter                                    | \$9                        | \$0                | \$20                 | \$11                         | \$4                    | \$1                   |
|                        |                                    | Private/Rental                                   | \$2,596                    | \$2,072            | \$3,121              | \$298                        | \$154                  | \$44                  |
|                        |                                    | Shore  | \$2,858                    | \$2,129            | \$3,588              | \$2,411                      | \$1,460                | \$3,36                |
|                        | Ice                                | Party/Charter                                    | \$0                        | \$0                | \$1                  | \$19                         | \$6                    | \$3                   |
|                        |                                    | Private/Rental                                   | \$774                      | \$594              | \$954                | \$44                         | \$20                   | \$6                   |
|                        |                                    | Shore  | \$387                      | \$242              | \$532                | \$173                        | \$83                   | \$26                  |
|                        | Tackle Used on Trip                | Party/Charter                                    | \$10                       | \$0                | \$24                 | \$52                         | \$21                   | \$8                   |
|                        |                                    | Private/Rental                                   | \$2,787                    | \$1,788            | \$3,785              | \$432                        | \$231                  | \$63                  |
|                        |                                    | Shore  | \$2,994                    | \$1,952            | \$4,036              | \$3,611                      | \$2,116                | \$5,10                |
|                        | Tournament Fees                    | Party/Charter                                    | \$4                        | \$0                | \$7                  | \$16                         | \$9                    | \$2                   |
|                        |                                    | Private/Rental                                   | \$83                       | \$0                | \$182                | \$0                          | \$0                    | \$                    |
|                        | Gifts and Souvenirs                | Shore  | \$0                        | \$0                | \$0                  | \$0                          | \$0                    | \$                    |
|                        | Gifts and Souvenirs                | Party/Charter                                    | \$28                       | \$0                | \$63                 | \$673                        | \$373                  | \$97                  |
|                        |                                    | Private/Rental                                   | \$76<br>\$16               | \$0                | \$206                | \$69                         | \$0<br>\$122           | \$13<br>\$70          |
| quipment Expenditures  | Trip Total                         | Shore<br>Party/Charter                           | \$2,507                    | \$0<br>\$38        | \$48<br>\$5,029      | \$415<br>\$12,986            | \$7,496                | \$18,47               |
| quipinent Expenditures | Trip Total                         | Private/Rental                                   | \$30,445                   | \$22,293           | \$38,672             | \$12,102                     | \$4,824                | \$19,44               |
|                        |                                    | Shore  | \$30,657                   | \$18,603           | \$42,725             | \$81,698                     | \$43,829               | \$119,57              |
|                        | Mode Sub-Total                     | All  | \$63,609                   | \$40,934           | \$86,426             | \$106,786                    | \$56,149               | \$157,49              |
|                        | Tackle                             |  | \$17,652                   | \$10,960           | \$24,344             | \$6,204                      | \$3,185                | \$9,22                |
|                        | Rods & Reels                       |  | \$22,295                   | \$14,561           | \$30,030             | \$11,511                     | \$5,880                | \$17,14               |
|                        | Other Gear                         |  | \$12,050                   | \$7,915            | \$16,185             | \$4,031                      | \$1,904                | \$6,15                |
|                        | Camping Equipment                  |  | \$434                      | \$128              | \$741                | \$23                         | \$0                    | \$5                   |
|                        | Binnoculars                        |  | \$448                      | \$0                | \$944                | \$737                        | \$0                    | \$2,00                |
|                        | Clothing                           |  | \$4,411                    | \$1,977            | \$6,846              | \$1,258                      | \$241                  | \$2,27                |
|                        | Taxidermy                          |  | \$409                      | \$0                | \$853                | \$362                        | \$0                    | \$1,05                |
|                        | Magazine Subscriptions             | ļ  | \$1,987                    | \$1,195            | \$2,779              | \$2,749                      | \$1,049                | \$4,44                |
|                        | Club Dues                          |  | \$923                      | \$214              | \$1,632              | \$351                        | \$0                    | \$71                  |
|                        | License Fees                       |  | \$4,107                    | \$2,914            | \$5,301              | \$4,528                      | \$2,303                | \$6,75                |
|                        | New Boat Purchase                  |  | \$192,948                  | \$0                | \$394,827            | \$14,935                     | \$0                    | \$44,43               |
|                        | Used Boat Purchase                 |  | \$3,459                    | \$0                | \$9,716              | \$0                          | \$0                    | \$                    |
|                        | New Canoe Purchase                 | <del>                                     </del> | \$1,628                    | \$0                | \$3,717              | \$0<br>©0                    | \$0                    | \$                    |
|                        | Used Canoe Purchase                |  | \$0                        | \$0                | \$0<br>\$22.876      | \$0                          | \$0<br>\$0             | \$50                  |
|                        | New Accessory Purchase             | <b>-</b>   | \$13,859<br>\$4            | \$4,842<br>\$0     | \$22,876             | \$269<br>\$0                 | \$0<br>\$0             | \$59<br>\$            |
|                        | Used Accessory Purchase            | <b>+</b>   | \$4<br>\$16,170            | \$0<br>\$7,435     | \$12<br>\$24,905     | \$0<br>\$2,033               | \$0<br>\$0             | \$5,46                |
|                        | Boat Insurance Boat Maintenance    | <del> </del>                                     | \$16,170                   | \$2,200            | \$24,905<br>\$5,392  | \$2,033<br>\$2,617           | \$0<br>\$0             | \$6,73                |
|                        | Boat Maintenance Boat Registration | <del> </del>                                     | \$3,796<br>\$2,662         | \$2,200            | \$5,392<br>\$4,306   | \$2,617<br>\$19              | \$0<br>\$0             | \$6,73<br>\$4         |
|                        | Boat Storage                       | <del>                                     </del> | \$660                      | \$1,016            | \$4,306<br>\$1,429   | \$2,666                      | \$0                    | \$6,78                |
|                        | Boat Purchase Fees                 | <del> </del>                                     | \$7,573                    | \$0                | \$1,429              | \$2,666                      | \$0                    | \$0,70                |
|                        | New Vehicle Purchase               | <b>-</b>   | \$25,985                   | \$0                | \$52,789             | \$0<br>\$0                   | \$0                    | \$                    |
|                        | Used Vehicle Purchase              |  | \$1,264                    | \$0                | \$3.047              | \$0                          | \$0                    | \$                    |
|                        | Vehicle Insurance                  |  | \$14,336                   | \$0                | \$30,353             | \$0                          | \$0<br>\$0             | \$                    |
|                        | Vehicle Maintenance                |  | \$13,319                   | \$0                | \$33,911             | \$0                          | \$0                    | \$                    |
|                        | Vehicle Purchase Fees              |  | \$926                      | \$0                | \$1,888              | \$0                          | \$0<br>\$0             | 9                     |
|                        | New Home Purchase                  | <b>†</b>   | \$0                        | \$0                | \$0                  | \$0                          | \$0                    | 9                     |
|                        | Second Home Insurance              |  | \$298                      | \$0                | \$840                | \$376                        | \$0                    | \$92                  |
|                        | Second Home Maintenance            | <del>                                     </del> | \$979                      | \$0                | \$2,458              | \$1,487                      | \$0                    | \$3,81                |
|                        | Second Home Property Tax           | <b>†</b>   | \$28                       | \$0                | \$82                 | \$277                        | \$0                    | \$66                  |
|                        | Second Home Purchase Fee           | 1  | \$200                      | \$0                | \$596                | \$0                          | \$0                    | \$                    |
|                        | Real Estate Commissions            |  | \$301                      | \$0                | \$896                | \$2,926                      | \$0                    | \$7,16                |
| -                      |                                    | t  | \$365,113                  | \$153,799          | \$576,427            | \$59,356                     | \$24,049               | \$94,66               |
|                        | Total Annual                       |  |                            |                    |                      |                              |                        |                       |

229

Table 170. Total Economic Impacts Generated in South Carolina from Marine Recreational Fishing Expenditures by Resident Status in 2006 (in thousands of dollars except employment is total jobs)

| SC                    |                 | Expenditures | Direct Impact | Indirect Impact | Induced Impact | Total Impact |
|-----------------------|-----------------|--------------|---------------|-----------------|----------------|--------------|
| Impact Type           | Resident Status | \$428,722    | \$216,549     | \$60,047        | \$66,617       | \$343,213    |
| Output (\$1,000)      | Resident        |              |               |                 |                |              |
|                       | Non-Resident    | \$166,142    | \$115,149     | \$34,591        | \$40,961       | \$190,701    |
|                       | Total           | \$594,865    | \$331,698     | \$94,638        | \$107,578      | \$533,914    |
| Value Added (\$1,000) | Resident Status | \$428,722    | \$107,600     | \$33,490        | \$39,371       | \$180,461    |
|                       | Resident        |              |               |                 |                |              |
|                       | Non-Resident    | \$166,142    | \$64,498      | \$18,128        | \$26,065       | \$108,691    |
|                       | Total           | \$594,865    | \$172,098     | \$51,619        | \$65,436       | \$289,153    |
| Income (\$1,000)      | Resident Status | \$428,722    | \$74,234      | \$19,416        | \$20,065       | \$113,715    |
|                       | Resident        |              |               |                 |                |              |
|                       | Non-Resident    | \$166,142    | \$40,571      | \$10,580        | \$15,139       | \$66,289     |
|                       | Total           | \$594,865    | \$114,805     | \$29,995        | \$35,204       | \$180,004    |
| Employment (Jobs)     | Resident Status | \$428,722    | 2,604         | 488             | 645            | 3,737        |
|                       | Resident        |              |               |                 |                |              |
|                       | Non-Resident    | \$166,142    | 1,524         | 289             | 426            | 2,239        |
|                       | Total           | \$594,865    | 4,129         | 776             | 1,071          | 5,976        |

Table 171. Total Sales/Output Generated in South Carolina from Marine Recreational Fishing in 2006 (in thousands of dollars)

| thousands of dol | SC   | Expenditures | Direct Impact | Indirect Impact     | Induced Impact     | Total Impact |
|------------------|--|--------------|---------------|---------------------|--------------------|--------------|
| Impact Type      | Impact Category                            | \$33,964     | \$20,859      | \$4,188             |                    | \$31,174     |
| Trip Impacts     | Private Transportation                     | \$33,904     | φ20,659       | φ <del>4</del> ,100 | φυ, 120            | ψ31,174      |
| Trip impacts     | Public Transportation                      | \$225        | \$225         | \$53                | \$79               | \$357        |
|                  | Auto Rental                                | \$595        | \$595         | \$231               | \$136              | \$962        |
|                  | Food from Grocery Stores                   | \$27,717     | \$12,359      | \$3,898             |                    | \$19,931     |
|                  | Food from Restaurants                      | \$26,071     | \$26,071      | \$8,590             |                    | \$42,224     |
|                  | Lodging                                    | \$41,840     | \$41,840      | \$12,714            | \$12,598           | \$67,153     |
|                  | Boat Fuel                                  | \$9,608      |               | \$1,185             | \$1,732            | \$8,818      |
|                  | Boat & Equipment Rental                    | \$20         | \$20          | \$1,183             | \$6                | \$31         |
|                  | Charter Fees                               | \$4,273      | \$4,273       | \$1,168             | \$1,255            | \$6,696      |
|                  | Charter Crew Tips                          | \$107        | \$107         | \$1,100             | \$32               | \$168        |
|                  | Catch Processing                           | \$107        | \$107         | \$0                 |                    | \$100        |
|                  | Access & Parking                           | \$5,129      | \$5,129       | \$1.627             | \$1.441            | \$8,196      |
|                  | Bait                                       | \$8,183      |               | \$770               | , ,                | \$5,012      |
|                  | Ice  | \$1,397      | \$593         | \$170<br>\$143      | \$1,102            | \$919        |
|                  | Tackle Used on Trip                        | \$9,886      | \$5,337       | \$1,282             | \$1,834            | \$8,454      |
|                  | Tournament Fees                            | \$103        | \$103         | \$28                | \$1,634            | \$162        |
|                  | Gifts and Souvenirs                        | \$1,277      | \$489         | \$76                |                    | \$771        |
|                  |  | \$170,395    | \$127,042     | \$35,989            | \$37,997           | \$201,028    |
| Durable Impacts  | Trip Total<br>Tackle                       | \$23,856     | \$12,879      | \$4,154             | \$3,667            | \$201,028    |
| Durable Impacts  | Rods & Reels                               | \$33,806     | \$18,250      | \$5,887             | \$5,007<br>\$5,196 | \$29,333     |
|                  | Other Gear                                 | \$16,081     | \$8,681       | \$2,800             | \$2,472            | \$13,953     |
|                  | Camping Equipment                          | \$457        | \$222         | \$65                |                    | \$345        |
|                  | Binnoculars                                | \$1,185      | \$830         | \$243               | \$217              | \$1,291      |
|                  | Clothing                                   | \$5,669      | \$3,179       | \$982               | \$842              | \$5,003      |
|                  | Taxidermy                                  | \$772        | \$772         | \$306               | ·                  | \$1,296      |
|                  | Magazine Subscriptions                     | \$4,736      | \$1,720       | \$506               | \$430              | \$2,657      |
|                  | Club Dues                                  | \$1,274      | \$1,720       | \$348               | \$374              | \$1,996      |
|                  | License Fees                               | \$8,635      | \$4,107       | \$0                 |                    | \$14,227     |
|                  | New Boat Purchase                          | \$207,883    | \$60,337      | \$15,238            | \$20,065           | \$95,641     |
|                  | Used Boat Purchase                         | \$3,459      | \$3,459       | \$751               | \$1,307            | \$5,517      |
|                  | New Canoe Purchase                         | \$1,628      | \$472         | \$119               | \$157              | \$749        |
|                  | Used Canoe Purchase                        | \$0          | \$0           | \$0                 |                    | \$0          |
|                  | New Accessory Purchase                     | \$14,128     | \$8,078       | \$2,003             | \$2,521            | \$12,602     |
|                  | Used Accessory Purchase                    | \$4          | \$4           | \$1                 | \$2                | \$72,002     |
|                  | Boat Insurance                             | \$18,203     | \$18,203      | \$7,108             | \$5,009            | \$30,320     |
|                  | Boat Maintenance                           | \$6,413      | \$1,861       | \$641               | \$370              | \$2,872      |
|                  | Boat Registration                          | \$2,681      | \$2,662       | \$0                 |                    | \$4,416      |
|                  | Boat Storage                               | \$3,326      | \$3,326       | \$1,663             | \$758              | \$5,746      |
|                  | Boat Purchase Fees                         | \$7,573      | \$7,573       | \$1,940             | \$2,638            | \$12,151     |
|                  | New Vehicle Purchase                       | \$25,985     | \$10,049      | \$2,628             |                    | \$13,814     |
|                  | Used Vehicle Purchase                      | \$1,264      | \$1,264       | \$274               | \$477              | \$2,016      |
|                  | Vehicle Insurance                          | \$14,336     |               | \$5,598             |                    | \$23,879     |
|                  | Vehicle Maintenance                        | \$13,319     | \$13,319      | \$3,296             | \$4,060            | \$20,676     |
|                  | Vehicle Maintenance  Vehicle Purchase Fees | \$926        |               | \$237               | \$322              | \$1,485      |
|                  | New Home Purchase                          | \$0          |               |                     |                    | \$0          |
|                  | Second Home Insurance                      | \$673        |               | \$263               |                    | \$1,122      |
|                  | Second Home Maintenance                    | \$2,466      |               |                     |                    | \$4,046      |
|                  | Second Home Property Tax                   | \$305        | . ,           | \$24                |                    | \$334        |
|                  | Second Home Purchase Fee                   | \$200        |               | \$16                |                    | \$220        |
|                  | Real Estate Commissions                    | \$3,227      | \$3,227       | \$701               | \$548              | \$4,475      |
|                  | Total Annual                               | \$424,469    |               |                     |                    | \$332,886    |
| Total            | i otai Ailiidai                            | \$594,865    |               |                     |                    | \$533,914    |
| ıvlai            |  | _ ψυσ+,000   | ψυυ1,090      | ψ34,030             | ψ101,516           | ψυυυ,914     |

Table 172. Total Value-Added Generated in South Carolina from Marine Recreational Fishing in 2006 (in thousands of dollars)

| thousands of doi  | SC                                   | Expenditures         | Direct Impact | Indirect Impact   | Induced Impact | Total Impact |
|-------------------|--------------------------------------|----------------------|---------------|-------------------|----------------|--------------|
| Impact Type       | Impact Category                      | \$33,964             | \$13,751      | \$2,359           | \$3,620        | \$19,731     |
| Trip Impacts      | Private Transportation               | 1 400,001            | Ψ10,701       | Ψ2,000            | ψ0,020         | ψ10,701      |
| Trip impacts      | Public Transportation                | \$225                | \$123         | \$29              | \$47           | \$199        |
|                   | Auto Rental                          | \$595                | \$217         | \$124             | \$80           | \$422        |
|                   | Food from Grocery Stores             | \$27,717             | \$6,395       | \$1,874           | \$2,171        | \$10,440     |
|                   | Food from Restaurants                | \$26,071             | \$11,984      | \$4,040           | \$4,469        | \$20,493     |
|                   | Lodging                              | \$41,840             | \$24,611      | \$6,836           | \$7,445        | \$38,893     |
|                   | Boat Fuel                            | \$9,608              | \$3,890       | \$667             | \$1,024        | \$5,581      |
|                   | Boat & Equipment Rental              | \$20                 | \$12          | \$3               | \$3            | \$18         |
|                   | Charter Fees                         | \$4,273              | \$2,485       | \$633             | \$742          | \$3,860      |
|                   | Charter Crew Tips                    | \$107                | \$62          | \$16              | \$19           | \$97         |
|                   | Catch Processing                     | \$0                  | \$0<br>\$0    | \$0               | \$0            | \$0          |
|                   | Access & Parking                     | \$5,129              | \$2,581       | \$910             | \$851          | \$4,342      |
|                   | Bait                                 | \$8,183              | \$1,878       | \$433             | \$651<br>\$651 | \$2,962      |
|                   | Ice                                  | \$1,397              | \$347         | \$79              | \$108          | \$534        |
|                   | Tackle Used on Trip                  | \$9,886              | \$3,251       | \$739             |                | \$5,074      |
|                   | Tournament Fees                      | \$103                | \$60          | \$15              | \$1,084        | \$5,074      |
|                   | Gifts and Souvenirs                  | \$1,277              | \$367         | \$44              | \$122          | \$533        |
|                   | Trip Total                           | \$170,395            | \$72,014      | \$18,803          | \$22,455       | \$113,272    |
| Durable Impacts   | Tackle                               | \$23,856             | \$4,568       | \$2,006           | \$2,433        | \$8,741      |
| Durable illipacts | Rods & Reels                         | \$33,806             | \$6,473       | \$2,843           | \$3,071        | \$12,387     |
|                   | Other Gear                           | \$16,081             | \$3,079       | \$1,353           | \$1,461        | \$5,892      |
|                   | Camping Equipment                    | \$457                | \$72          | \$30              | \$35           | \$137        |
|                   | Binnoculars                          | \$1,185              | \$393         | \$120             | \$128          | \$641        |
|                   | Clothing                             | \$5,669              | \$1,058       | \$492             | \$498          | \$2,048      |
|                   | Taxidermy                            | \$772                | \$227         | \$186             | \$129          | \$541        |
|                   | Magazine Subscriptions               | \$4,736              | \$653         | \$262             | \$254          | \$1,169      |
|                   | Club Dues                            | \$1,274              | \$741         | \$189             | \$234          | \$1,150      |
|                   | License Fees                         | \$8,635              | \$8,635       | \$0               | \$7,832        | \$16,467     |
|                   | New Boat Purchase                    | \$207,883            | \$34,931      | \$8,526           | \$11,859       | \$55,315     |
|                   | Used Boat Purchase                   | \$3,459              | \$2,252       | \$436             | \$772          | \$3,460      |
|                   | New Canoe Purchase                   | \$1,628              | \$274         | \$67              | \$93           | \$433        |
|                   | Used Canoe Purchase                  | \$0                  | \$0           | \$0               | \$0            | \$0          |
|                   | New Accessory Purchase               | \$14,128             | \$4,100       | \$1,068           | \$1,490        | \$6,658      |
|                   | Used Accessory Purchase              | \$4                  | \$3           | \$1               | \$1            | \$4          |
|                   | Boat Insurance                       | \$18,203             | \$6,616       | \$4,927           | \$2,960        | \$14,503     |
|                   | Boat Maintenance                     | \$6,413              | \$488         | \$255             | \$218          | \$961        |
|                   | Boat Registration                    | \$2,681              | \$2,681       | \$0               | \$1,044        | \$3,725      |
|                   | Boat Storage                         | \$3,326              | \$586         | \$998             | \$448          | \$2,031      |
|                   | Boat Purchase Fees                   | \$7,573              | \$4,577       | \$1,091           | \$1,559        | \$7,227      |
|                   | New Vehicle Purchase                 | \$25,985             | \$1,240       | \$1,075           | \$672          | \$2,986      |
|                   | Used Vehicle Purchase                | \$1,264              | \$823         | \$159             | \$282          | \$1,264      |
|                   | Vehicle Insurance                    | \$14,336             | \$5,210       | \$3,880           | \$2,331        | \$11,421     |
|                   | Vehicle Maintenance                  | \$13,319             | \$6,113       | \$1,690           | \$2,400        | \$10,202     |
|                   | Vehicle Purchase Fees                | \$926                | \$559         | \$133             | \$191          | \$883        |
|                   | New Home Purchase                    | \$0                  | \$0           | \$0               | \$0            | \$0          |
|                   | Second Home Insurance                | \$673                | \$245         | \$182             | \$110          | \$537        |
|                   | Second Home Maintenance              | \$2,466              | \$775         | \$414             | \$428          | \$1,617      |
|                   | Second Home Property Tax             | \$305                | \$272         | \$13              | \$3            | \$288        |
|                   | Second Home Purchase Fee             | \$200                | \$179         | \$8               | \$2            | \$189        |
|                   |                                      |                      | \$2,265       | \$413             | \$324          | \$3,002      |
|                   | Real Estate Commissions              | \$3,227              | \$2,200       | Φ <del>4</del> 13 | Ψ324           | Ψ0,002       |
|                   | Real Estate Commissions Total Annual | \$3,227<br>\$424,469 | \$100,084     | \$32,816          | \$42,981       | \$175,881    |

Table 173. Total Income Generated in South Carolina from Marine Recreational Fishing in 2006 (in thousands of dollars)

| SC   Expenditures   Direct Impact   Indirect Impact   Induced Impact   Impact Type   Impact Category   \$33,964   \$7,200   \$1,41 |                         |
|--|-------------------------|
| Trip Impacts Private Transportation  |                         |
|  | γ10, 100                |
| Public Transportation \$225 \$92 \$19  | \$134                   |
| Auto Rental \$595 \$115 \$76   | \$41 \$232              |
|  | 107 \$6,270             |
|  | 278 \$12,931            |
|  | 795 \$21,497            |
|  | 522 \$2,957             |
| Boat & Equipment Rental   \$20   \$7   \$2   | \$2 \$10                |
|  | 378 \$2,144             |
| Charter Crew Tips \$107 \$35 \$9   | \$9 \$54                |
| Catch Processing \$0 \$0 \$0   | \$0 \$0                 |
| J  | 434 \$2,460             |
|  | 332 \$1,88 <sup>1</sup> |
| Ice \$1,397 \$212 \$45   | \$55 \$313              |
|  | 553 \$3,139             |
| Tournament Fees \$103 \$34 \$9   | \$9 \$52                |
| Gifts and Souvenirs \$1,277 \$264 \$24   | \$62 \$351              |
| Trip Total \$170,395 \$42,646 \$10,790 \$11.   |                         |
|  | 104 \$6,22              |
|  | 565 \$8,816             |
|  | 744 \$4,194             |
| Camping Equipment \$457 \$63 \$19  | \$18 \$100              |
| Binnoculars \$1,185 \$228 \$76   | \$65 \$369              |
|  | 254 \$1,431             |
| Taxidermy \$772 \$196 \$102  | \$66 \$364              |
|  | 130 \$734               |
|  | 113 \$639               |
|  | 336 \$13,755            |
|  | 044 \$34,287            |
|  | 394 \$2,222             |
| New Canoe Purchase \$1,628 \$184 \$38  | \$47 \$268              |
| Used Canoe Purchase \$0 \$0 \$0  | \$0 \$0                 |
|  | 759 \$4,312             |
| Used Accessory Purchase \$4 \$2 \$0  | \$0 \$3                 |
| Boat Insurance \$18,203 \$4,416 \$2,630 \$1,   | 7 -                     |
|  | 111 \$633               |
|  | 540 \$2,998             |
|  | 228 \$1,289             |
|  | 794 \$4,513             |
|  | 343 \$1,947             |
|  | 144 \$812               |
|  | 188 \$6,737             |
|  | 223 \$6,896             |
| Vehicle Purchase Fees \$926 \$366 \$88   | \$97 \$552              |
| New Home Purchase \$0 \$0 \$0  | \$0 \$0                 |
| Second Home Insurance \$673 \$163 \$97   | \$56 \$317              |
|  | 218 \$1,231             |
| Second Home Property Tax \$305 \$0 \$8   | \$2 \$10                |
| Second Home Purchase Fee \$200 \$0 \$5   | \$1 \$6                 |
|  | 165 \$912               |
| <b>Total Annual</b> \$424,469 \$72,159 \$19,206 \$23,  | 758 \$115,123           |
|  | 204 \$180,004           |

Table 174. Total Employment Generated in South Carolina from Marine Recreational Fishing in 2006 (employment is total jobs, expenditures are in thousands of dollars)

|                 | SC                       | Expenditures | Direct Impact | Indirect Impact | Induced Impact | Total Impact |
|-----------------|--------------------------|--------------|---------------|-----------------|----------------|--------------|
| Impact Type     | Impact Category          | \$33,964     |               | 38              | 59             |              |
| Trip Impacts    | Private Transportation   | , ,          |               |                 |                |              |
|                 | Public Transportation    | \$225        | 4             | 0               | 1              | Ę            |
|                 | Auto Rental              | \$595        | 4             | 2               | 1              | 8            |
| Ī               | Food from Grocery Stores | \$27,717     | 135           | 35              | 36             |              |
|                 | Food from Restaurants    | \$26,071     | 541           | 68              | 73             |              |
|                 | Lodging                  | \$41,840     | 548           | 106             | 122            | 776          |
|                 | Boat Fuel                | \$9,608      |               | 11              | 17             | 80           |
|                 | Boat & Equipment Rental  | \$20         |               | 0               | 0              |              |
|                 | Charter Fees             | \$4,273      | 63            | 11              | 12             | 86           |
|                 | Charter Crew Tips        | \$107        | 2             | 0               | 0              |              |
|                 | Catch Processing         | \$0          | 0             |                 | 0              |              |
|                 | Access & Parking         | \$5,129      | 63            | 16              | 14             | 93           |
|                 | Bait                     | \$8,183      |               |                 | 11             | 66           |
| ·               | Ice                      | \$1,397      | 7             | 1               | 2              | 10           |
| <b> </b>        | Tackle Used on Trip      | \$9,886      | 89            | 12              | 18             |              |
| <u> </u>        | Tournament Fees          | \$103        | 2             | 0               | 0              |              |
|                 | Gifts and Souvenirs      | \$1,277      | 16            | 1               | 2              | 19           |
|                 | Trip Total               | \$170,395    | 1,758         | 308             | 368            |              |
| Durable Impacts | Tackle                   | \$23,856     |               |                 | 36             |              |
| Durable Impacts | Rods & Reels             | \$33,806     |               | 41              | 50             |              |
|                 | Other Gear               | \$16,081     | 38            | 19              | 24             | 81           |
| -               | Camping Equipment        | \$457        | 1             | 0               | 1              | 3            |
|                 | Binnoculars              | \$1,185      | 6             |                 | 2              | 10           |
| -               | Clothing                 | \$5,669      | 26            | 7               | 8              |              |
| -               | Taxidermy                | \$772        | 12            | 6               | 2              |              |
|                 | Magazine Subscriptions   | \$4,736      | 9             | 4               | 4              | 16           |
|                 | Club Dues                | \$1,274      |               | 3               | 4              | 26           |
|                 | License Fees             | \$8,635      |               |                 | 127            | 265          |
|                 | New Boat Purchase        | \$207,883    | 1,320         |                 | 194            |              |
|                 | Used Boat Purchase       | \$3,459      | 35            | 7               | 13             |              |
|                 | New Canoe Purchase       | \$1,628      | 10            | 1               | 2              | 13           |
| <u> </u>        | Used Canoe Purchase      | \$0          | 0             | 0               | 0              |              |
|                 | New Accessory Purchase   | \$14,128     | 117           | 16              | 24             | 157          |
| -               | Used Accessory Purchase  | \$4          | 0             | 0               | 0              |              |
| <u> </u>        | Boat Insurance           | \$18,203     | 79            |                 | 49             |              |
|                 | Boat Maintenance         | \$6,413      | 9             | 3               | 4              | 16           |
| -               | Boat Registration        | \$2,681      | 43            | 0               | 17             | 60           |
| <u> </u>        | Boat Storage             | \$3,326      |               | 16              | 7              | 31           |
| <b> </b>        | Boat Purchase Fees       | \$7,573      | 58            | 21              | 26             |              |
| <u> </u>        | New Vehicle Purchase     | \$25,985     | 9             |                 | 11             | 36           |
| <u> </u>        | Used Vehicle Purchase    | \$1,264      | 13            |                 | 5              |              |
| ŀ               | Vehicle Insurance        | \$14,336     |               | 43              | 38             |              |
| <u> </u>        | Vehicle Maintenance      | \$13,319     |               | 28              | 39             |              |
| F               | Vehicle Purchase Fees    | \$926        |               | 3               | 3              |              |
| <b> </b>        | New Home Purchase        | \$0          |               | 0               | 0              |              |
| ŀ               | Second Home Insurance    | \$673        |               | 2               | 2              | <del> </del> |
| <u> </u>        | Second Home Maintenance  | \$2,466      |               |                 | 7              |              |
|                 | Second Home Property Tax | \$305        |               |                 | 0              |              |
| -               | Second Home Purchase Fee | \$200        |               |                 | 0              |              |
|                 | Real Estate Commissions  | \$3,227      | 23            | 6               | 5              |              |
| <b> </b>        | Total Annual             | \$424,469    |               |                 | 703            |              |
|                 |                          | ı ⊎+∠+.+U∀   | 2,5/1         | +00             | 103            | . 0.044      |

Table 175. Total Economic Impacts Generated in South Carolina from Marine Recreational Fishing Trip Expenditures by Resident Status and Mode in 2006 (in thousands of dollars except employment is total jobs)

| S              | C               | Expenditures (\$1,000) | Output (\$1,000) | Value Added (\$1,000) | Income (\$1,000) | Employment (Jobs) |
|----------------|-----------------|------------------------|------------------|-----------------------|------------------|-------------------|
| Fishing Mode   | Resident Status | \$2,507                | \$3,520          | \$1,997               | \$1,127          | 45                |
| Party/Charter  | Resident        |                        |                  |                       |                  |                   |
| -              | Non-Resident    | \$12,986               | \$18,010         | \$10,165              | \$5,798          | 231               |
|                | Total           | \$15,494               | \$21,529         | \$12,163              | \$6,925          | 275               |
| Private/Rental | Resident Status | \$30,445               | \$28,495         | \$16,854              | \$9,505          | 314               |
|                | Resident        |                        |                  |                       |                  |                   |
|                | Non-Resident    | \$12,102               | \$15,021         | \$8,537               | \$4,848          | 181               |
|                | Total           | \$42,548               | \$43,516         | \$25,391              | \$14,354         | 495               |
| Shore          | Resident Status | \$30,657               | \$33,009         | \$18,640              | \$10,730         | 390               |
|                | Resident        |                        |                  |                       |                  |                   |
|                | Non-Resident    | \$81,698               | \$102,974        | \$57,078              | \$32,873         | 1,274             |
|                | Total           | \$112,354              | \$135,982        | \$75,718              | \$43,602         | 1,664             |
| Total          | Resident Status | \$63,609               | \$65,023         | \$37,491              | \$21,362         | 749               |
|                | Resident        |                        |                  |                       |                  |                   |
|                | Non-Resident    | \$106,786              | \$136,005        | \$75,780              | \$43,519         | 1,686             |
|                | Total           | \$170,395              | \$201,028        | \$113,272             | \$64,881         | 2,434             |

Table 176. Federal and Sate Tax Impacts Generated in South Carolina from Marine Recreational Fishing in 2006 (in thousands of dollars)

|  | i ax impacts Generateu in s          |          |                    |                        |                            |                       |          |
|--|--------------------------------------|----------|--------------------|------------------------|----------------------------|-----------------------|----------|
| Category                                     | Entity                               |          | Proprietary Income | Household Expenditures | Enterprises (Corporations) | Indirect Business Tax |          |
|  | Enterprises (Corporations)           | \$160    |                    |                        |                            |                       | \$160    |
|  | Enterprises (Corporations)           | \$160    |                    |                        |                            |                       | \$160    |
|  | Federal Government Non-Defense       |          |                    |                        | \$6,973                    |                       | \$6,973  |
| Indirect Business Tax: Custom Duty           | Federal Government Non-Defense       |          |                    |                        |                            | \$894                 | \$894    |
| Indirect Business Tax: Excixe Tax            | Federal Government Non-Defense       |          |                    |                        |                            | \$2,410               | \$2,410  |
| Indirect Business Tax: Fed Non Taxes         | Federal Government Non-Defense       |          |                    |                        |                            | \$1,093               | \$1,093  |
| Personal Tax: Estate and Gift Tax            | Federal Government Non-Defense       |          |                    |                        |                            |                       | 1.       |
| Personal Tax:Income Tax                      | Federal Government Non-Defense       |          |                    | \$11,403               |                            |                       | \$11,403 |
| Personal Tax: Non Taxes (Fines-Fees)         | Federal Government Non-Defense       |          |                    |                        |                            |                       |          |
| Social Insurance Tax-Employee Contribution   | Federal Government Non-Defense       | \$8,970  | \$767              |                        |                            |                       | \$9,737  |
| Social Insurance Tax-Employer Contribution   | Federal Government Non-Defense       | \$9,103  |                    |                        |                            |                       | \$517    |
| Federal Non Defense Sub-Total                | Federal Government Non-Defense       | \$18,073 | \$767              | \$11,403               | \$6,973                    | \$4,397               | \$41,613 |
| Corporate Profit Tax                         | State/Local Government Non-Education |          |                    |                        |                            |                       | \$617    |
| Dividends                                    | State/Local Government Non-Education |          |                    |                        |                            |                       | \$1,813  |
| Indirect Business Tax: Motor Vehicle License | State/Local Government Non-Education |          |                    |                        |                            | \$228                 | \$228    |
| Indirect Business Tax: Other Taxes           | State/Local Government Non-Education |          |                    |                        |                            | \$2,285               | \$2,285  |
| Indirect Business Tax: Property Tax          | State/Local Government Non-Education |          |                    |                        |                            | \$12,602              | \$12,602 |
| Indirect Business Tax: S/L Non Taxes         | State/Local Government Non-Education |          |                    |                        |                            | \$1,092               | \$1,092  |
| Indirect Business Tax: Sales Tax             | State/Local Government Non-Education |          |                    |                        |                            | \$14,818              | \$14,818 |
| Indirect Business Tax: Severance Tax         | State/Local Government Non-Education |          |                    |                        |                            | \$0                   |          |
| Personal Tax: Estate and Gift Tax            | State/Local Government Non-Education |          |                    |                        |                            |                       |          |
| Personal Tax: Income Tax                     | State/Local Government Non-Education |          |                    | \$3,488                |                            |                       | \$3,488  |
| Personal Tax: Motor Vehicle License          | State/Local Government Non-Education |          |                    | \$137                  |                            |                       | \$137    |
| Personal Tax: Non Taxes (Fines-Fees)         | State/Local Government Non-Education |          |                    | \$860                  |                            |                       | \$860    |
| Personal Tax: Other Tax (Fish/Hunt)          | State/Local Government Non-Education |          |                    | \$86                   |                            |                       | \$86     |
| Personal Tax: Property Tax                   | State/Local Government Non-Education |          |                    | \$90                   |                            |                       | \$90     |
| Social Insurance Tax-Employee Contribution   | State/Local Government Non-Education | \$129    |                    |                        |                            |                       | \$129    |
| Social Insurance Tax-Employer Contribution   | State/Local Government Non-Education | \$517    |                    |                        |                            |                       | \$517    |
| State/Local Sub-Total                        | State/Local Government Non-Education | \$647    |                    | \$4,661                | \$2,430                    | \$31,024              | \$38,761 |
| Total  | All                                  | \$18,880 | \$767              | \$16,064               | \$9,403                    | \$35,421              | \$80,534 |

|                       | TX                       |                |                  |                | nt Status        |              |  |
|-----------------------|--------------------------|----------------|------------------|----------------|------------------|--------------|--|
|                       |                          |                | Resid            | ent            | Non-Resident     |              |  |
|                       |                          |                | Mean Expenditure | Standard Error | Mean Expenditure | Standard Err |  |
| Expenditure Type      | Expenditure Category     | Fishing Mode   | \$23.34          | 2.33           | \$37.88          | 7            |  |
| Trip Expenditures     | Private Transportation   | Party/Charter  |                  |                |                  |              |  |
|                       |                          | Private/Rental | \$19.60          | 1.12           | \$34.86          | 6            |  |
|                       |                          | Shore          | \$17.38          | 0.95           | \$43.37          | 8            |  |
|                       | Public Transportation    | Party/Charter  | \$6.91           | 4.5            |                  | 8            |  |
|                       |                          | Private/Rental | \$0.73           | 0.33           | \$26.36          | 10           |  |
|                       |                          | Shore          | \$0.00           | 0              | \$5.66           | 2            |  |
|                       | Auto Rental              | Party/Charter  | \$0.76           | 0.53           | \$8.58           |              |  |
|                       |                          | Private/Rental | \$0.34           | 0.17           | \$3.90           |              |  |
|                       |                          | Shore          | \$0.00           | 0              | \$3.05           |              |  |
|                       | Food from Grocery Stores | Party/Charter  | \$14.38          | 1.72           | \$8.20           |              |  |
|                       | rood from Groodry Glores | Private/Rental | \$17.47          | 2.8            | \$11.78          | ;            |  |
|                       |                          | Shore          | \$11.26          | 0.83           | \$13.45          |              |  |
|                       | Food from Restaurants    | Party/Charter  | \$16.26          | 1.9            | \$15.43          |              |  |
|                       | rood from Restaurants    |                | \$13.07          | 1.42           |                  |              |  |
|                       |                          | Private/Rental |                  |                | \$19.53          |              |  |
|                       | La data a                | Shore          | \$8.63           | 0.74           | \$16.18          | ;            |  |
|                       | Lodging                  | Party/Charter  | \$30.45          | 5.68           |                  |              |  |
|                       |                          | Private/Rental | \$14.60          | 2.15           | \$21.21          | 1            |  |
|                       |                          | Shore          | \$13.32          | 1.8            | \$16.51          | •            |  |
|                       | Boat Fuel                | Private/Rental | \$14.77          | 1.37           | \$6.25           |              |  |
|                       | Boat & Equipment Rental  | Party/Charter  | \$0.00           | 0              | \$0.15           | (            |  |
|                       |                          | Private/Rental | \$0.56           | 0.08           | \$0.36           |              |  |
|                       |                          | Shore          | \$0.07           | 0.03           |                  |              |  |
|                       | Charter Fees             | Party/Charter  | \$98.66          | 13.5           | \$100.03         |              |  |
|                       | Charter Crew Tips        | Party/Charter  | \$2.43           | 0.47           | \$2.54           |              |  |
|                       | Catch Processing         | Party/Charter  | \$0.03           | 0.03           | \$0.00           |              |  |
|                       | · ·                      | Private/Rental | \$0.04           | 0.02           | \$0.14           |              |  |
|                       |                          | Shore          | \$0.00           | 0              |                  |              |  |
|                       | Access & Parking         | Party/Charter  | \$0.28           | 0.1            | \$0.02           |              |  |
|                       | Access a ranking         | Private/Rental | \$0.34           | 0.08           | \$0.30           |              |  |
|                       |                          | Shore          | \$0.90           | 0.18           | \$0.33           |              |  |
|                       | Bait                     | Party/Charter  | \$1.84           | 0.38           |                  |              |  |
|                       | Dait                     | Private/Rental |                  |                |                  |              |  |
|                       |                          |                | \$7.39           | 0.73           | \$5.80           |              |  |
|                       |                          | Shore          | \$6.39           | 0.35           | \$6.13           |              |  |
|                       | Ice                      | Party/Charter  | \$1.82           | 0.29           | \$0.35           | 1            |  |
|                       |                          | Private/Rental | \$2.87           | 0.28           | \$1.44           |              |  |
|                       |                          | Shore          | \$1.93           | 0.21           | \$1.27           |              |  |
|                       | Tackle Used on Trip      | Party/Charter  | \$5.04           | 1.47           | \$3.29           |              |  |
|                       |                          | Private/Rental | \$11.08          | 1.51           | \$10.54          |              |  |
|                       |                          | Shore          | \$8.47           | 0.86           | \$10.26          |              |  |
|                       | Tournament Fees          | Party/Charter  | \$2.50           | 2.47           | \$0.00           |              |  |
|                       |                          | Private/Rental | \$0.67           | 0.25           | \$0.03           |              |  |
|                       |                          | Shore          | \$0.01           | 0.01           | \$0.00           |              |  |
|                       | Gifts and Souvenirs      | Party/Charter  | \$3.60           | 0.96           | \$14.30          |              |  |
|                       |                          | Private/Rental | \$1.22           | 0.32           | \$6.37           |              |  |
|                       |                          | Shore          | \$1.55           | 0.3            |                  |              |  |
|                       | Trip Total               | Party/Charter  | \$208.30         | 36.32          |                  | 5            |  |
|                       |                          | Private/Rental | \$104.77         | 12.63          | \$148.87         | 5            |  |
|                       |                          | Shore          | \$69.91          | 6.25           |                  | 2            |  |
| ipment Expenditures   | Tackle                   | 0              | \$57.27          | 3.58           |                  |              |  |
| ipilient Expenditures | Rods & Reels             |                | \$118.45         | 8.93           |                  |              |  |
|                       |                          |                | \$45.80          |                |                  |              |  |
|                       | Other Gear               | <del> </del>   |                  | 3.46           |                  |              |  |
|                       | Camping Equipment        |                | \$0.42           | 0.1            | \$2.76           |              |  |
|                       | Binnoculars              | 1              | \$6.46           | 1.19           |                  |              |  |
|                       | Clothing                 | 1              | \$39.09          | 3.54           |                  |              |  |
|                       | Taxidermy                |                | \$7.96           | 3.86           |                  |              |  |
|                       | Magazine Subscriptions   | 1              | \$11.07          | 1.1            | \$1.65           |              |  |
|                       | Club Dues                | ļ              | \$3.34           | 0.27           | \$0.41           |              |  |
|                       | License Fees             |                | \$43.99          | 2.42           |                  |              |  |
|                       | New Boat Purchase        |                | \$989.81         | 215.52         | \$45.66          | 3            |  |
|                       | Used Boat Purchase       |                | \$4.31           | 1.94           | \$0.00           |              |  |
|                       | New Canoe Purchase       |                | \$17.77          | 5.06           |                  |              |  |
|                       | Used Canoe Purchase      |                | \$0.00           | 0              |                  |              |  |
|                       | New Accessory Purchase   |                | \$104.68         | 17.95          |                  |              |  |
|                       | Used Accessory Purchase  |                | \$0.05           | 0.04           |                  |              |  |
|                       | Boat Insurance           |                | \$54.12          | 6.61           | \$1.53           |              |  |
|                       | Boat Maintenance         |                | \$60.20          | 8.32           |                  |              |  |
|                       | Boat Registration        | 1              | \$15.10          | 1.3            |                  |              |  |
|                       | Boat Storage             | 1              | \$37.97          | 6.66           |                  |              |  |
|                       |                          | 1              |                  | 7.87           |                  |              |  |
|                       | Boat Purchase Fees       | <del> </del>   | \$31.34          |                |                  |              |  |
|                       | New Vehicle Purchase     | 1              | \$287.90         | 84.73          |                  | _            |  |
|                       | Used Vehicle Purchase    | <b>!</b>       | \$37.66          | 10.79          |                  | 2            |  |
|                       | Vehicle Insurance        |                | \$48.95          | 6.09           |                  |              |  |
|                       | Vehicle Maintenance      | ļ              | \$34.73          | 5.74           |                  |              |  |
|                       | Vehicle Purchase Fees    |                | \$15.24          | 3.47           | \$0.00           |              |  |
|                       | New Home Purchase        |                | \$1,128.00       | 540.06         | \$0.00           |              |  |
|                       | Second Home Insurance    |                | \$119.87         | 66.5           | \$3.16           |              |  |
|                       | Second Home Maintenance  |                | \$167.36         | 54.34          |                  | 1            |  |
|                       | Second Home Property Tax |                | \$35.30          | 11.39          |                  | 3            |  |
|                       | Second Home Purchase Fee | 1              | \$65.46          | 25.46          |                  | 7            |  |
|                       | Real Estate Commissions  |                | \$55.05          | 27.5           | \$108.19         | 10           |  |
|                       | Treat Lotate Commissions | Ī.             | \$3,644.69       | 595.92         |                  | 10           |  |

Table 178. Total Marine Recreational Fishing Expenditures in Texas by Resident Status in 2006 (in thousands of dollars)

| thousands of doll        | TX   |                                 | Resident Status               |                            |                            |   |                    |                      |
|--------------------------|--|---------------------------------|-------------------------------|----------------------------|----------------------------|---|--------------------|----------------------|
|                          |  |                                 | Total Evnanditura             | Resident                   | Unner Beund                | Non-Resident  Total Expenditure Lower Bound Upper Bound |                    |                      |
| Expenditure Type         | Expenditure Category                             | Fishing Mode                    | Total Expenditure<br>\$11,755 | Lower Bound<br>\$7,389     | \$16,121                   | Total Expenditure<br>\$1,647                            | \$320              | \$2,97               |
| Trip Expenditures        | Private Transportation                           | Party/Charter                   | ψ11,100                       | ψ,,000                     | Ψ.0,.2.                    | <b>\$1,01</b>   | <b>\$525</b>       | Ψ2,01                |
|                          |  | Private/Rental                  | \$81,252                      | \$67,033                   | \$95,470                   | \$4,354   | \$1,975            | \$6,73               |
|                          | Dublic Transportation                            | Shore                           | \$79,063                      | \$65,690                   | \$92,437                   | \$7,633   | \$3,832            | \$11,434<br>\$1,976  |
|                          | Public Transportation                            | Party/Charter<br>Private/Rental | \$3,481<br>\$3,043            | \$0<br>\$305               | \$8,006<br>\$5,780         | \$999<br>\$3,293  | \$21<br>\$513      | \$6,07               |
|                          |  | Shore                           | \$0                           | \$0                        | \$0                        | \$996   | \$233              | \$1,760              |
|                          | Auto Rental                                      | Party/Charter                   | \$381                         | \$0                        | \$913                      | \$373   | \$0                | \$78                 |
|                          |  | Private/Rental                  | \$1,392                       | \$31                       | \$2,753                    | \$487   | \$0                | \$1,260              |
|                          | Food from Grocery Stores                         | Shore<br>Party/Charter          | \$0<br>\$7,242                | \$0<br>\$4,399             | \$0<br>\$10,084            | \$537<br>\$357  | \$0<br>\$69        | \$1,095<br>\$644     |
|                          |  | Private/Rental                  | \$72,446                      | \$47,714                   | \$97,178                   | \$1,472   | \$493              | \$2,45               |
|                          |  | Shore                           | \$51,208                      | \$41,265                   | \$61,152                   | \$2,368   | \$1,008            | \$3,728              |
|                          | Food from Restaurants                            | Party/Charter<br>Private/Rental | \$8,187<br>\$54,106           | \$4,999<br>\$40,579        | \$11,376<br>\$67,812       | \$679<br>\$2,440  | \$138<br>\$659     | \$1,220<br>\$4,22    |
|                          |  | Shore                           | \$54,196<br>\$39,257          | \$30,943                   | \$47,570                   | \$2,848   | \$1,404            | \$4,22               |
|                          | Lodging  | Party/Charter                   | \$15,336                      | \$7,967                    | \$22,705                   | \$1,009   | \$202              | \$1,816              |
|                          |  | Private/Rental                  | \$60,530                      | \$41,267                   | \$79,793                   | \$2,650   | \$0                | \$5,64               |
|                          | Boat Fuel  | Shore<br>Private/Rental         | \$60,577<br>\$61,236          | \$42,687<br>\$47,415       | \$78,466<br>\$75,056       | \$2,906<br>\$781  | \$1,026<br>\$239   | \$4,785<br>\$1,322   |
|                          | Boat & Equipment Rental                          | Party/Charter                   | \$01,230                      | \$0                        | \$75,030                   | \$781   | \$0                | \$1,322              |
|                          | , , , , , , , , , , , , , , , , , , ,            | Private/Rental                  | \$2,334                       | \$1,647                    | \$3,021                    | \$45  | \$0                | \$95                 |
|                          | 01 - 4   | Shore                           | \$303                         | \$30                       | \$576                      | \$3   | \$0                | \$8                  |
|                          | Charter Fees Charter Crew Tips                   | Party/Charter<br>Party/Charter  | \$49,690<br>\$1,226           | \$29,154<br>\$624          | \$70,227<br>\$1,828        | \$4,351<br>\$110  | \$818<br>\$3       | \$7,883<br>\$217     |
|                          | Catch Processing                                 | Party/Charter                   | \$1,226                       | \$024                      | \$1,020<br>\$42            | \$110   | \$0                | \$217                |
|                          |  | Private/Rental                  | \$173                         | \$3                        | \$342                      | \$18  | \$0                | \$42                 |
|                          | A 6 5  | Shore                           | \$0                           | \$0                        | \$0<br>\$0.46              | \$10  |                    | \$29                 |
|                          | Access & Parking                                 | Party/Charter<br>Private/Rental | \$142<br>\$1,429              | \$38<br>\$779              | \$246<br>\$2,079           | \$1<br>\$37   | \$0<br>\$0         | \$2<br>\$85          |
|                          |  | Shore                           | \$1,429<br>\$4,091            | \$2,435                    | \$5,747                    | \$59  | \$12               | \$106                |
|                          | Bait   | Party/Charter                   | \$928                         | \$458                      | \$1,398                    | \$39  | \$1                | \$77                 |
|                          |  | Private/Rental                  | \$30,643                      | \$23,428                   | \$37,858                   | \$724   | \$271              | \$1,177              |
|                          | Ice  | Shore<br>Party/Charter          | \$29,083<br>\$914             | \$24,177<br>\$510          | \$33,989<br>\$1,319        | \$1,078<br>\$15   | \$555<br>\$0       | \$1,602<br>\$30      |
|                          | ice  | Private/Rental                  | \$11,880                      | \$9,083                    | \$14,677                   | \$180   | \$61               | \$299                |
|                          |  | Shore                           | \$8,774                       | \$6,571                    | \$10,976                   | \$223   | \$92               | \$354                |
|                          | Tackle Used on Trip                              | Party/Charter                   | \$2,539                       | \$898                      | \$4,180                    | \$143   | \$1                | \$286                |
|                          |  | Private/Rental<br>Shore         | \$45,933<br>\$38,502          | \$32,185<br>\$29,379       | \$59,682<br>\$47,626       | \$1,317<br>\$1,805                                      | \$163<br>\$935     | \$2,470<br>\$2,676   |
|                          | Tournament Fees                                  | Party/Charter                   | \$1,260                       | \$0                        | \$3,698                    | \$0   | \$0                | \$0                  |
|                          |  | Private/Rental                  | \$2,793                       | \$737                      | \$4,849                    | \$4   | \$0                | \$13                 |
|                          | Gifte and Souvenire                              | Shore                           | \$47                          | \$0                        | \$116                      | \$0   | \$0                | \$0                  |
|                          | Gifts and Souvenirs                              | Party/Charter<br>Private/Rental | \$1,811<br>\$5,059            | \$713<br>\$2,384           | \$2,910<br>\$7,733         | \$622<br>\$795  | \$62<br>\$201      | \$1,182<br>\$1,390   |
|                          |  | Shore                           | \$7,050                       | \$4,200                    | \$9,900                    | \$1,205   | \$543              | \$1,866              |
| Equipment Expenditures   | Trip Total                                       | Party/Charter                   | \$104,907                     | \$57,147                   | \$155,053                  | \$10,352  | \$1,637            | \$19,109             |
|                          |  | Private/Rental<br>Shore         | \$434,337<br>\$317,954        | \$314,591<br>\$247,377     | \$554,084<br>\$388,553     | \$18,597<br>\$21,671                                    | \$4,576<br>\$9,639 | \$33,272<br>\$33,733 |
|                          | Mode Sub-Total                                   | All                             | \$857,198                     | \$619,115                  | \$1,097,690                | \$50,620  | \$15,852           | \$86,115             |
|                          | Tackle   | 7                               | \$35,393                      | \$31,055                   | \$39,731                   | \$498   | \$384              | \$613                |
|                          | Rods & Reels                                     |                                 | \$73,200                      | \$62,386                   | \$84,013                   | \$1,103   | \$754              | \$1,453              |
|                          | Other Gear<br>Camping Equipment                  |                                 | \$28,305<br>\$261             | \$24,110<br>\$135          | \$32,499<br>\$387          | \$695<br>\$106  | \$470<br>\$0       | \$919<br>\$251       |
|                          | Binnoculars                                      |                                 | \$3,989                       | \$2,553                    | \$5,425                    | \$60  | \$0                | \$145                |
|                          | Clothing   |                                 | \$24,156                      | \$19,867                   | \$28,445                   | \$260   | \$155              | \$365                |
|                          | Taxidermy  |                                 | \$4,918                       | \$238                      | \$9,597                    | \$181   | \$0                | \$383                |
|                          | Magazine Subscriptions Club Dues                 |                                 | \$6,840<br>\$2,065            | \$5,510<br>\$1,733         | \$8,171<br>\$2,397         | \$63<br>\$16  | \$30<br>\$0        | \$97<br>\$31         |
|                          | License Fees                                     |                                 | \$27,184                      | \$24,255                   | \$30,112                   | \$2,501   | \$2,182            | \$2,820              |
|                          | New Boat Purchase                                |                                 | \$611,670                     | \$350,633                  | \$872,706                  | \$1,753   | \$0                | \$4,44               |
|                          | Used Boat Purchase                               |                                 | \$2,663                       | \$314                      | \$5,011<br>\$17,116        | \$0<br>\$0  | \$0<br>\$0         | \$0                  |
|                          | New Canoe Purchase Used Canoe Purchase           |                                 | \$10,983<br>\$0               | \$4,850<br>\$0             | \$17,116<br>\$0            | \$0<br>\$0  | \$0<br>\$0         | \$(<br>\$(           |
|                          | New Accessory Purchase                           |                                 | \$64,687                      | \$42,950                   | \$86,424                   | \$86  | \$0                | \$24                 |
|                          | Used Accessory Purchase                          |                                 | \$32                          | \$0                        | \$85                       | \$0   | \$0                | \$(                  |
|                          | Boat Insurance                                   |                                 | \$33,444<br>\$27,201          | \$25,443                   | \$41,445<br>\$47,283       | \$59<br>\$102   | \$0<br>\$0         | \$136<br>\$252       |
|                          | Boat Maintenance<br>Boat Registration            |                                 | \$37,201<br>\$9,330           | \$27,119<br>\$7,760        | \$47,283<br>\$10,901       | \$102<br>\$23   | \$0<br>\$0         | \$252<br>\$50        |
|                          | Boat Storage                                     |                                 | \$23,461                      | \$15,389                   | \$31,533                   | \$158   |                    | \$362                |
|                          | Boat Purchase Fees                               |                                 | \$19,365                      | \$9,834                    | \$28,897                   | \$0   | \$0                | \$(                  |
|                          | New Vehicle Purchase Used Vehicle Purchase       |                                 | \$177,910<br>\$23,270         | \$75,281<br>\$10,204       | \$280,540<br>\$36,336      | \$0<br>\$887  |                    | \$0<br>\$2,630       |
|                          | Vehicle Insurance                                |                                 | \$23,270<br>\$30,250          | \$10,204                   | \$36,336<br>\$37,629       | \$436<br>\$436  | \$0<br>\$0         | \$2,630              |
|                          | Vehicle Maintenance                              |                                 | \$21,462                      | \$14,515                   | \$28,409                   | \$145   | \$0                | \$310                |
|                          | Vehicle Purchase Fees                            |                                 | \$9,417                       | \$5,214                    | \$13,621                   | \$0   |                    | \$0                  |
|                          | New Home Purchase                                |                                 | \$697,070<br>\$74,076         | \$42,934                   | \$1,351,206<br>\$154,631   | \$0<br>\$121  | \$0<br>\$0         | \$1                  |
|                          | Second Home Insurance<br>Second Home Maintenance |                                 | \$74,076<br>\$103,426         | \$0<br>\$37,606            | \$154,621<br>\$169,245     | \$121<br>\$666  | \$0<br>\$0         | \$359<br>\$1,723     |
|                          | Second Home Property Tax                         |                                 | \$21,812                      | \$8,022                    | \$35,602                   | \$1,238   | \$0                | \$3,54               |
|                          | Second Home Purchase Fee                         |                                 | \$40,451                      | \$9,612                    | \$71,290                   | \$2,752   | \$0                | \$8,15°              |
|                          | Real Estate Commissions                          |                                 | \$34,017                      | \$713                      | \$67,322                   | \$4,153   |                    | \$12,300             |
| State Total Expenditures | Total Annual                                     |                                 | \$2,252,307<br>\$3,178,188    | \$1,530,522<br>\$2,172,914 | \$2,974,093<br>\$4,186,596 | \$18,062  | \$7,426            | \$28,698             |
| State Total Expenditures |  |                                 | φ3,178,188                    | φ∠,17∠,914                 | 94,180,59b                 |   | 1                  |                      |

Table 179. Total Economic Impacts Generated in Texas from Marine Recreational Fishing Expenditures by Resident Status in 2006 (in thousands of dollars except employment is total jobs)

| TX                    |                 | Expenditures | Direct Impact | Indirect Impact | Induced Impact | Total Impact |
|-----------------------|-----------------|--------------|---------------|-----------------|----------------|--------------|
| Impact Type           | Resident Status | \$3,109,506  | \$2,241,411   | \$991,964       | \$858,649      | \$4,092,024  |
| Output (\$1,000)      | Resident        |              |               |                 |                |              |
|                       | Non-Resident    | \$68,682     | \$56,407      | \$24,439        | \$24,142       | \$104,987    |
|                       | Total           | \$3,178,188  | \$2,297,817   | \$1,016,403     | \$882,791      | \$4,197,011  |
| Value Added (\$1,000) | Resident Status | \$3,109,506  | \$1,048,995   | \$538,416       | \$504,976      | \$2,092,387  |
|                       | Resident        |              |               |                 |                |              |
|                       | Non-Resident    | \$68,682     | \$34,228      | \$13,038        | \$15,237       | \$62,504     |
|                       | Total           | \$3,178,188  | \$1,083,223   | \$551,455       | \$520,213      | \$2,154,891  |
| Income (\$1,000)      | Resident Status | \$3,109,506  | \$705,854     | \$325,699       | \$259,757      | \$1,291,311  |
|                       | Resident        |              |               |                 |                |              |
|                       | Non-Resident    | \$68,682     | \$18,665      | \$7,320         | \$8,854        | \$34,839     |
|                       | Total           | \$3,178,188  | \$724,519     | \$333,019       | \$268,611      | \$1,326,150  |
| Employment (Jobs)     | Resident Status | \$3,109,506  | 19,729        | 6,670           | 6,812          | 33,211       |
| , ,                   | Resident        |              |               |                 |                |              |
|                       | Non-Resident    | \$68,682     | 610           | 143             | 212            | 965          |
|                       | Total           | \$3,178,188  | 20,339        | 6,813           | 7,024          | 34,175       |

Table 180. Total Sales/Output Generated in Texas from Marine Recreational Fishing in 2006 (in thousands of dollars)

| donars)           | TX                       | Expenditures | Direct Impact | Indirect Impact            | Induced Impact    | Total Impact       |
|-------------------|--------------------------|--------------|---------------|----------------------------|-------------------|--------------------|
| Impact Type       | Impact Category          | \$185,704    |               | \$98,826                   | \$58,532          | \$332,831          |
| Trip Impacts      | Private Transportation   | 1            | <b>4 3</b> ,  | ****                       | <b>****</b>       | <del>,</del> ,,,,, |
|                   | Public Transportation    | \$11,812     | \$11,812      | \$5,056                    | \$5,593           | \$22,461           |
|                   | Auto Rental              | \$3,171      | \$3,171       | \$1,832                    | \$1,063           | \$6,066            |
|                   | Food from Grocery Stores | \$135,092    | \$68,365      | \$35,602                   | \$25,814          | \$129,780          |
|                   | Food from Restaurants    | \$107,606    | \$107,606     | \$55,212                   | \$41,942          | \$204,760          |
|                   | Lodging                  | \$143,007    | \$143,007     | \$57,627                   | \$54,660          | \$255,294          |
|                   | Boat Fuel                | \$62,016     | \$58,600      | \$33,003                   | \$19,546          | \$111,148          |
|                   | Boat & Equipment Rental  | \$2,691      | \$2,691       | \$1,072                    | \$1,011           | \$4,773            |
|                   | Charter Fees             | \$54,041     | \$54,041      | \$21,520                   | \$20,310          | \$95,872           |
|                   | Charter Crew Tips        | \$1,336      | \$1,336       | \$532                      | \$502             | \$2,371            |
|                   | Catch Processing         | \$215        | \$215         | \$86                       | \$81              | \$382              |
|                   | Access & Parking         | \$5,759      | \$5,759       | \$2,510                    | \$2,124           | \$10,392           |
|                   | Bait                     | \$62,495     | \$27,736      | \$12,204                   | \$13,019          | \$52,960           |
|                   | Ice                      | \$21,986     | \$11,465      | \$5,012                    | \$4,261           | \$20,739           |
|                   | Tackle Used on Trip      | \$90,240     | \$49,687      | \$17,417                   | \$21,985          | \$89,090           |
|                   | Tournament Fees          | \$4,104      | \$4,104       | \$1,634                    | \$1,542           | \$7,280            |
|                   | Gifts and Souvenirs      | \$16,542     | \$6,443       | \$1,492                    | \$3,335           | \$11,270           |
|                   | Trip Total               | \$907,818    | \$731,512     | \$350,637                  | \$275,322         | \$1,357,470        |
| Durable Impacts   | Tackle                   | \$35,891     | \$19,762      | \$8,721                    | \$7,826           | \$36,310           |
| Durable Illipacts | Rods & Reels             | \$74,303     | \$40,912      | \$18,055                   | \$16,202          | \$75,170           |
|                   | Other Gear               | \$28,999     | \$15,967      | \$7,047                    | \$6,323           | \$29,337           |
|                   | Camping Equipment        | \$367        | \$177         | \$78                       | \$53              | \$309              |
|                   | Binnoculars              | \$4,049      | \$3,370       | \$1,214                    | \$1,237           | \$5,821            |
|                   | Clothing                 | \$24,416     | \$16,000      | \$7,449                    | \$5,106           | \$28,556           |
|                   | Taxidermy                | \$5,099      | \$5,099       | \$3,029                    | \$1,942           | \$10,070           |
|                   | Magazine Subscriptions   | \$6,904      | \$2,837       | \$1,206                    | \$994             | \$5,037            |
|                   | Club Dues                | \$2,080      | \$2,080       | \$828                      | \$782             | \$3,690            |
|                   | License Fees             | \$29,684     | \$27,184      | \$0                        | \$24,794          | \$51,978           |
|                   | New Boat Purchase        | \$613,422    | \$169,306     | \$60,706                   | \$73,947          | \$303,959          |
|                   | Used Boat Purchase       | \$2,663      | \$2,663       | \$828                      | \$1,269           | \$4,760            |
|                   | New Canoe Purchase       | \$10,983     | \$3,031       | \$1,087                    | \$1,324           | \$5,442            |
|                   | Used Canoe Purchase      | \$0          | \$0           | \$0                        | \$0               | \$0                |
|                   | New Accessory Purchase   | \$64,773     | \$45,018      | \$23,286                   | \$19,045          | \$87,349           |
|                   | Used Accessory Purchase  | \$32         | \$32          | <del>Ψ20,200</del><br>\$10 | \$15              | \$58               |
|                   | Boat Insurance           | \$33,502     | \$33,502      | \$16,508                   | \$12,667          | \$62,678           |
|                   | Boat Maintenance         | \$37,303     | \$10,296      | \$4,315                    | \$2,676           | \$17,286           |
|                   | Boat Registration        | \$9,353      | \$9,330       | \$0                        | \$7,047           | \$16,377           |
|                   | Boat Storage             | \$23,619     | \$23,619      | \$14,115                   | \$7,996           | \$45,730           |
|                   | Boat Purchase Fees       | \$19,365     | \$19,365      | \$6,866                    | \$8,935           | \$35,167           |
|                   | New Vehicle Purchase     | \$177,910    | \$51,103      | \$14,313                   | \$7,651           | \$73,067           |
|                   | Used Vehicle Purchase    | \$24,157     | \$24,157      | \$7,515                    | \$11,514          | \$43,186           |
|                   | Vehicle Insurance        | \$30,685     | \$30,685      | \$15,120                   | \$11,602          | \$57,407           |
|                   | Vehicle Maintenance      | \$21,607     | \$21,607      | \$6,392                    | \$8,222           | \$36,221           |
|                   | Vehicle Purchase Fees    | \$9,417      | \$9,417       | \$3,339                    | \$4,345           | \$17,102           |
|                   | New Home Purchase        | \$697,070    | \$697,070     | \$339,948                  | \$282,744         | \$1,319,762        |
|                   | Second Home Insurance    | \$74,197     | \$74,197      | \$36,560                   | \$28,054          | \$138,811          |
|                   | Second Home Maintenance  | \$104,092    | \$104,092     | \$48,902                   | \$42,482          | \$195,475          |
|                   | Second Home Property Tax | \$23,049     | \$23,049      | \$2,347                    | \$692             | \$26,088           |
|                   | Second Home Purchase Fee | \$43,203     | \$43,203      | \$4,398                    | \$1,297           | \$48,898           |
|                   | Real Estate Commissions  | \$38,170     | \$38,170      | \$11,583                   | \$8,686           | \$58,438           |
|                   | Total Annual             | \$2,270,369  | \$1,566,305   | \$665,766                  | \$607,469         | \$2,839,540        |
| Total             |                          | \$3,178,188  | \$2,297,817   | \$1,016,403                | \$882,791         | \$4,197,011        |
| i Otai            | l .                      | ψο, πο, που  | ΨΞ,ΞΟΙ,ΟΙΙ    | ψ1,010,400                 | ψ00 <b>2</b> ,701 | Ψ1,101,011         |

Table 181. Total Value-Added Generated in Texas from Marine Recreational Fishing in 2006 (in thousands of dollars)

| uonars)           | TX   | Expenditures      | Direct Impact | Indirect Impact  | Induced Impact    | Total Impact  |
|-------------------|--|-------------------|---------------|------------------|-------------------|---------------|
| Impact Type       | Impact Category                            | \$185,704         |               | \$54,337         | \$34,423          | \$172,274     |
| Trip Impacts      | Private Transportation                     | 1                 | , , , , , , , | <del>+,</del>    | Ţ :, · <b>_</b> 0 | , -,-,-,      |
|                   | Public Transportation                      | \$11,812          | \$6,864       | \$2,570          | \$3,289           | \$12,723      |
|                   | Auto Rental                                | \$3,171           | \$1,323       | \$953            | \$625             | \$2,901       |
|                   | Food from Grocery Stores                   | \$135,092         | \$33,858      | \$16,504         | \$15,181          | \$65,544      |
|                   | Food from Restaurants                      | \$107,606         | \$51,834      | \$25,504         | \$24,667          | \$102,004     |
|                   | Lodging                                    | \$143,007         | \$84,444      | \$31,982         | \$32,146          | \$148,572     |
|                   | Boat Fuel                                  | \$62,016          | \$27,890      | \$18,146         | \$11,495          | \$57,531      |
|                   | Boat & Equipment Rental                    | \$2,691           | \$1,541       | \$590            | \$595             | \$2,725       |
|                   | Charter Fees                               | \$54,041          | \$30,940      | \$11,851         | \$11,945          | \$54,736      |
|                   | Charter Crew Tips                          | \$1,336           | \$765         | \$293            | \$295             | \$1,354       |
|                   | Catch Processing                           | \$215             | \$123         | \$47             | \$48              | \$218         |
|                   | Access & Parking                           | \$5,759           | \$2,999       | \$1,400          | \$1,249           | \$5,647       |
|                   | Bait                                       | \$62,495          | \$15,797      | \$6,368          | \$7,657           | \$29,822      |
|                   | Ice  | \$21,986          | \$5,876       | \$2,673          | \$2,506           | \$11,054      |
|                   | Tackle Used on Trip                        | \$90,240          | \$30,982      | \$9,784          | \$12,930          | \$53,696      |
|                   | Tournament Fees                            | \$4,104           | \$2,349       | \$900            | \$907             | \$4,156       |
|                   | Gifts and Souvenirs                        | \$16,542          | \$4,837       | \$846            | \$1,961           | \$7,644       |
|                   | Trip Total                                 | \$907,818         | \$385,935     | \$184,747        | \$161,918         | \$732,601     |
| Durable Impacts   | Tackle                                     | \$35,891          | \$7,594       | \$4,454          | \$4,603           | \$16,650      |
| Durable Illipacis | Rods & Reels                               | \$74,303          | \$15,720      | \$9,221          | \$9,528           | \$34,470      |
|                   | Other Gear                                 | \$28,999          | \$6,135       | \$3,599          | \$3,719           | \$13,453      |
|                   | Camping Equipment                          | \$367             | \$46          | \$40             | \$31              | \$13,433      |
|                   | Binnoculars                                | \$4,049           | \$1,871       | \$614            | \$727             | \$3,212       |
|                   | Clothing                                   | \$24,416          | \$4,589       | \$3,975          | \$3,003           | \$11,567      |
|                   | Taxidermy                                  | \$5,099           | \$1,529       | \$1,848          | \$1,142           | \$4,519       |
|                   | Magazine Subscriptions                     | \$6,904           | \$1,202       | \$645            | \$585             | \$2,431       |
|                   | Club Dues                                  | \$2,080           | \$1,191       | \$456            | \$460             | \$2,431       |
|                   | License Fees                               | \$29,684          | \$29,684      | \$0              | \$15,612          | \$45,296      |
|                   | New Boat Purchase                          | \$613,422         | \$103,097     | \$33,989         | \$43,489          | \$180,575     |
|                   | Used Boat Purchase                         | \$2,663           | \$1,771       | \$470            | \$746             | \$2,987       |
|                   | New Canoe Purchase                         | \$10,983          | \$1,846       | \$609            | \$740<br>\$779    | \$3,233       |
|                   | Used Canoe Purchase                        | \$10,983          | \$1,840       | \$009            | \$0               | φ3,233<br>\$0 |
|                   | New Accessory Purchase                     | \$64,773          | \$21,636      | \$11,023         | \$11,200          | \$43,860      |
|                   | Used Accessory Purchase                    | \$32              | \$21,030      | \$6              | \$11,200          | \$36          |
|                   | Boat Insurance                             | \$33,502          | \$13,431      | \$11,490         | \$7,450           | \$32,371      |
|                   | Boat Maintenance                           | \$37,303          | \$2,722       | \$1,490          | \$1,574           | \$6,258       |
|                   | Boat Registration                          | \$9,353           | \$9,353       | \$1,962          | \$4,153           | \$13,507      |
|                   | Boat Storage                               | \$23,619          | \$7,021       | \$8,158          | \$4,703           | \$19,882      |
|                   | Boat Purchase Fees                         | \$19,365          | \$12,380      | \$3,970          | \$5,255           | \$21,604      |
|                   | New Vehicle Purchase                       | \$177,910         | \$6,740       | \$6,984          | \$4,499           | \$18,223      |
|                   | Used Vehicle Purchase                      | \$24,157          | \$16,067      | \$4,261          | \$6,771           | \$27,100      |
|                   | Vehicle Insurance                          | \$30,685          | \$10,007      | \$10,524         | \$6,823           | \$29,649      |
|                   | Vehicle Maintenance                        | \$21,607          | \$10,168      | \$3,487          | \$4,835           | \$18,490      |
|                   | Vehicle Waintenance  Vehicle Purchase Fees | \$9,417           | \$6,020       | \$1,930          | \$2,555           | \$10,506      |
|                   | New Home Purchase                          | \$697,070         | \$250,698     | \$182,748        | \$166,283         | \$599,729     |
|                   | Second Home Insurance                      | \$74,197          | \$29,746      | \$25,447         | \$16,499          | \$71,692      |
|                   | Second Home Maintenance                    | \$104,092         | \$36,762      | \$24,228         | \$24,984          | \$85,974      |
|                   | Second Home Property Tax                   | \$23,049          | \$20,581      | \$1,290          | \$407             | \$22,277      |
|                   | Second Home Purchase Fee                   | \$43,203          | \$38,577      | \$2,417          | \$763             | \$41,756      |
|                   | Real Estate Commissions                    | \$38,170          | \$26,787      | \$6,863          | \$5,108           | \$38,758      |
|                   | Total Annual                               | \$2,270,369       | \$697,288     | \$366,707        | \$358,295         | \$1,422,290   |
| Total             | i otal Allitual                            | \$3,178,188       | \$1,083,223   | \$551,455        | \$520,213         | \$2,154,891   |
| i otai            |  | <b>Φ3,170,100</b> | \$1,003,223   | <b>Ф</b> 551,455 | \$520,213         | \$2,154,691   |

Table 182. Total Income Generated in Texas from Marine Recreational Fishing in 2006 (in thousands of dollars)

| ĺ               | TX                       | Expenditures | Direct Impact | Indirect Impact | Induced Impact | Total Impact |
|-----------------|--------------------------|--------------|---------------|-----------------|----------------|--------------|
| Impact Type     | Impact Category          | \$185,704    | \$43,010      | \$27,036        | \$17,707       | \$87,753     |
| Trip Impacts    | Private Transportation   |              |               |                 |                |              |
|                 | Public Transportation    | \$11,812     | \$5,125       | \$1,589         | \$1,692        | \$8,405      |
|                 | Auto Rental              | \$3,171      | \$697         | \$582           | \$322          | \$1,601      |
|                 | Food from Grocery Stores | \$135,092    | \$21,268      | \$9,864         | \$7,809        | \$38,941     |
|                 | Food from Restaurants    | \$107,606    | \$36,513      | \$14,286        | \$12,688       | \$63,488     |
|                 | Lodging                  | \$143,007    | \$47,486      | \$18,450        | \$16,536       | \$82,471     |
|                 | Boat Fuel                | \$62,016     | \$14,363      | \$9,029         | \$5,913        | \$29,305     |
|                 | Boat & Equipment Rental  | \$2,691      | \$866         | \$357           | \$306          | \$1,529      |
|                 | Charter Fees             | \$54,041     | \$17,391      | \$7,173         | \$6,144        | \$30,708     |
|                 | Charter Crew Tips        | \$1,336      | \$430         | \$177           | \$152          | \$759        |
|                 | Catch Processing         | \$215        | \$69          | \$29            | \$24           | \$122        |
|                 | Access & Parking         | \$5,759      | \$1,672       | \$892           | \$642          | \$3,207      |
|                 | Bait                     | \$62,495     | \$11,752      | \$3,899         | \$3,938        | \$19,589     |
|                 | Ice                      | \$21,986     | \$3,602       | \$1,546         | \$1,289        | \$6,436      |
|                 | Tackle Used on Trip      | \$90,240     | \$20,766      | \$5,872         | \$6,651        | \$33,289     |
|                 | Tournament Fees          | \$4,104      | \$1,321       | \$545           | \$467          | \$2,332      |
|                 | Gifts and Souvenirs      | \$16,542     | \$3,481       | \$498           | \$1,009        | \$4,988      |
|                 | Trip Total               | \$907,818    | \$229,811     | \$101,823       | \$83,290       | \$414,924    |
| Durable Impacts | Tackle                   | \$35,891     | \$6,446       | \$2,792         | \$2,368        | \$11,605     |
|                 | Rods & Reels             | \$74,303     | \$13,345      | \$5,779         | \$4,901        | \$24,026     |
|                 | Other Gear               | \$28,999     | \$5,208       | \$2,255         | \$1,913        | \$9,377      |
|                 | Camping Equipment        | \$367        | \$40          | \$24            | \$16           | \$81         |
|                 | Binnoculars              | \$4,049      | \$1,073       | \$390           | \$374          | \$1,838      |
|                 | Clothing                 | \$24,416     | \$3,825       | \$2,350         | \$1,545        | \$7,720      |
|                 | Taxidermy                | \$5,099      | \$1,318       | \$1,004         | \$588          | \$2,910      |
|                 | Magazine Subscriptions   | \$6,904      | \$804         | \$390           | \$301          | \$1,496      |
|                 | Club Dues                | \$2,080      | \$669         | \$276           | \$236          | \$1,182      |
|                 | License Fees             | \$29,684     | \$27,222      | \$0             | \$9,038        | \$36,259     |
|                 | New Boat Purchase        | \$613,422    | \$68,972      | \$20,123        | \$22,370       | \$111,465    |
|                 | Used Boat Purchase       | \$2,663      | \$1,247       | \$277           | \$384          | \$1,908      |
|                 | New Canoe Purchase       | \$10,983     | \$1,235       | \$360           | \$401          | \$1,996      |
|                 | Used Canoe Purchase      | \$0          | \$0           | \$0             | \$0            | \$0          |
|                 | New Accessory Purchase   | \$64,773     | \$16,007      | \$7,047         | \$5,761        | \$28,816     |
|                 | Used Accessory Purchase  | \$32         | \$15          | \$3             | \$5            | \$23         |
|                 | Boat Insurance           | \$33,502     | \$8,966       | \$6,344         | \$3,832        | \$19,142     |
|                 | Boat Maintenance         | \$37,303     | \$2,046       | \$1,202         | \$809          | \$4,058      |
|                 | Boat Registration        | \$9,353      | \$8,577       | \$0             | \$2,146        | \$10,723     |
|                 | Boat Storage             | \$23,619     | \$3,655       | \$5,926         | \$2,419        | \$12,000     |
|                 | Boat Purchase Fees       | \$19,365     | \$8,102       | \$2,723         | \$2,703        | \$13,528     |
|                 | New Vehicle Purchase     | \$177,910    | \$4,744       | \$4,484         | \$2,315        | \$11,542     |
|                 | Used Vehicle Purchase    | \$24,157     | \$11,316      | \$2,509         | \$3,483        | \$17,308     |
|                 | Vehicle Insurance        | \$30,685     | \$8,212       | \$5,811         | \$3,510        | \$17,532     |
|                 | Vehicle Maintenance      | \$21,607     | \$7,779       | \$2,086         | \$2,487        | \$12,352     |
|                 | Vehicle Purchase Fees    | \$9,417      | \$3,940       | \$1,324         | \$1,314        | \$6,579      |
|                 | New Home Purchase        | \$697,070    | \$218,331     | \$119,998       | \$85,535       | \$423,864    |
|                 | Second Home Insurance    | \$74,197     | \$19,856      | \$14,050        | \$8,487        | \$42,393     |
|                 | Second Home Maintenance  | \$104,092    | \$35,429      | \$15,390        | \$12,852       | \$63,670     |
|                 | Second Home Property Tax | \$23,049     | \$0           | \$833           | \$209          | \$1,042      |
|                 | Second Home Purchase Fee | \$43,203     | \$0           | \$1,561         | \$392          | \$1,954      |
|                 | Real Estate Commissions  | \$38,170     | \$6,326       | \$3,883         | \$2,628        | \$12,837     |
|                 | Total Annual             | \$2,270,369  | \$494,708     | \$231,196       | \$185,321      | \$911,226    |
| Total           |                          | \$3,178,188  | \$724,519     | \$333,019       | \$268,611      | \$1,326,150  |

Table 183. Total Employment Generated in Texas from Marine Recreational Fishing in 2006 (employment is total jobs, expenditures are in thousands of dollars)

| J ,             | TX thousands of                            |             | Direct Impact | Indirect Impact | Induced Impact | Total Impact |
|-----------------|--|-------------|---------------|-----------------|----------------|--------------|
| Impact Type     | Impact Category                            | \$185,704   | 890           |                 | 464            | 1,720        |
| Trip Impacts    | Private Transportation                     | ******      |               |                 |                | .,           |
|                 | Public Transportation                      | \$11,812    | 171           | 29              | 44             | 245          |
|                 | Auto Rental                                | \$3,171     | 19            | 13              | 8              | 40           |
|                 | Food from Grocery Stores                   | \$135,092   | 643           | 257             | 205            | 1,105        |
|                 | Food from Restaurants                      | \$107,606   | 2,106         |                 | 333            | 2,779        |
|                 | Lodging                                    | \$143,007   | 1,639         | 400             | 434            | 2,472        |
|                 | Boat Fuel                                  | \$62,016    | 297           | 122             | 155            | 575          |
|                 | Boat & Equipment Rental                    | \$2,691     | 42            | 8               | 8              | 58           |
|                 | Charter Fees                               | \$54,041    | 851           | 161             | 161            | 1,173        |
|                 | Charter Crew Tips                          | \$1,336     | 21            | 4               | 4              | 29           |
|                 | Catch Processing                           | \$215       | 3             | 1               | 1              | 5            |
|                 | Access & Parking                           | \$5,759     | 76            |                 | 17             | 110          |
|                 | Bait                                       | \$62,495    | 465           | 76              | 103            | 645          |
|                 | Ice  | \$21,986    | 110           |                 | 34             | 174          |
|                 | Tackle Used on Trip                        | \$90,240    | 716           | 124             | 174            | 1.015        |
|                 | Tournament Fees                            | \$4,104     | 65            | 124             | 174            | 89           |
|                 | Gifts and Souvenirs                        | \$16,542    | 184           | 11              | 26             | 222          |
|                 | Trip Total                                 | \$907,818   | 8,299         | 1,972           | 2,184          | 12,456       |
| Durable Impacts | Tackle                                     | \$35,891    | 81            | 51              | 62             | 194          |
| Durable Impacts | Rods & Reels                               | \$74,303    | 169           | 105             | 129            | 402          |
|                 | Other Gear                                 | \$28,999    | 66            | 41              | 50             | 157          |
|                 | Camping Equipment                          | \$367       | 1             | 0               | 0              | 137          |
|                 | Binnoculars                                | \$4,049     | 15            | 7               | 10             | 32           |
|                 | Clothing                                   | \$24,416    | 143           | 45              | 41             | 229          |
|                 | Taxidermy                                  | \$5,099     | 78            | 38              | 15             | 132          |
|                 | Magazine Subscriptions                     | \$6,904     | 13            | 7               | 8              | 28           |
|                 | Club Dues                                  | \$2,080     | 33            | 6               | 6              | 45           |
|                 | License Fees                               | \$29,684    | 480           |                 |                | 697          |
|                 | New Boat Purchase                          | \$613,422   | 3,486         | 426             | 587            | 4,498        |
|                 | Used Boat Purchase                         | \$2,663     | 23            | 6               | 10             | 39           |
|                 | New Canoe Purchase                         | \$10,983    | 62            | 8               | 11             | 81           |
|                 | Used Canoe Purchase                        | \$0         | 0             |                 |                | 0            |
|                 | New Accessory Purchase                     | \$64,773    | 488           | 122             | 151            | 761          |
|                 | Used Accessory Purchase                    | \$32        | 0             |                 | 0              | 0            |
|                 | Boat Insurance                             | \$33,502    | 135           | 110             |                | 345          |
|                 | Boat Maintenance                           | \$37,303    | 47            | 21              | 21             | 90           |
|                 | Boat Registration                          | \$9,353     | 151           | 0               | 56             | 207          |
|                 | Boat Storage                               | \$23,619    | 43            | 87              | 63             | 194          |
|                 | Boat Purchase Fees                         | \$19,365    | 114           | 63              | 71             | 248          |
|                 | New Vehicle Purchase                       | \$177,910   | 47            | 85              | 61             | 193          |
|                 | Used Vehicle Purchase                      | \$24,157    | 211           | 54              | 91             | 356          |
|                 | Vehicle Insurance                          | \$30,685    | 123           | 101             | 92             | 316          |
|                 | Vehicle Maintenance                        | \$21,607    | 270           |                 | 65             | 382          |
|                 | Vehicle Maintenance  Vehicle Purchase Fees | \$9,417     | 55            | 31              | 34             | 120          |
|                 | New Home Purchase                          | \$697,070   | 4,489         | 2,663           | 2,243          | 9,396        |
|                 | Second Home Insurance                      | \$74,197    | 298           |                 | 223            | 764          |
|                 | Second Home Maintenance                    | \$104,092   | 726           |                 | 337            | 1,385        |
|                 | Second Home Property Tax                   | \$23,049    | 0             |                 | 5              | 25           |
|                 | Second Home Purchase Fee                   | \$43,203    | 0             |                 | 10             | 47           |
|                 | Real Estate Commissions                    | \$38,170    | 192           | 94              | 69             | 354          |
|                 | Total Annual                               | \$2,270,369 | 12,039        | 4,840           | 4,840          | 21,720       |
| Total           | i Olai Alliluai                            | \$3,178,188 | 20,339        | 6,813           | 7,024          | 34,175       |
| างเลา           |  | φ3,170,100  | 20,339        | 0,013           | 1,024          | 34,173       |

Table 184. Total Economic Impacts Generated in Texas from Marine Recreational Fishing Trip Expenditures by Resident Status and Mode in 2006 (in thousands of dollars except employment is total jobs)

| T.             | Y               | Expenditures (\$1,000) | Output (\$1,000) | Value Added (\$1,000) | Income (\$1,000) | Employment (Jobs) |
|----------------|-----------------|------------------------|------------------|-----------------------|------------------|-------------------|
| Fishing Mode   | Resident Status | \$104.907              |                  | \$98,459              | . , ,            |                   |
|                |                 | \$104,907              | Ψ170,301         | ψ90,439               | Ψ33,702          | 1,327             |
| Party/Charter  | Resident        |                        |                  |                       |                  |                   |
|                | Non-Resident    | \$10,352               | \$17,544         | \$9,737               | \$5,560          | 186               |
|                | Total           | \$115,259              | \$194,106        | \$108,196             | \$61,322         | 2,113             |
| Private/Rental | Resident Status | \$434,337              | \$642,548        | \$343,173             | \$193,323        | 5,576             |
|                | Resident        |                        |                  |                       |                  |                   |
|                | Non-Resident    | \$18,597               | \$29,999         | \$16,230              | \$9,473          | 279               |
|                | Total           | \$452,934              | \$672,547        | \$359,403             | \$202,796        | 5,855             |
| Shore          | Resident Status | \$317,954              | \$457,473        | \$247,159             | \$140,707        | 4,195             |
|                | Resident        |                        |                  |                       |                  |                   |
|                | Non-Resident    | \$21,671               | \$33,344         | \$17,844              | \$10,099         | 292               |
|                | Total           | \$339,625              | \$490,817        | \$265,002             | \$150,806        | 4,487             |
| Total          | Resident Status | \$857,198              | \$1,276,582      | \$688,790             | \$389,792        | 11,698            |
|                | Resident        |                        |                  |                       |                  |                   |
|                | Non-Resident    | \$50,620               | \$80,888         | \$43,810              | \$25,132         | 757               |
|                | Total           | \$907,818              | \$1,357,470      | \$732,601             | \$414,924        | 12,456            |

Table 185. Federal and State Tax Impacts Generated in Texas from Marine Recreational Fishing in 2006 (in thousands of dollars)

| Category                                     | Entity                               |           |          | Household Expenditures | Enterprises (Corporations) | Indirect Business Tax | Total     |
|--|--------------------------------------|-----------|----------|------------------------|----------------------------|-----------------------|-----------|
| Transfers                                    | Enterprises (Corporations)           | \$1,087   |          |                        |                            |                       | \$1,087   |
| Enterprise Sub-Total                         | Enterprises (Corporations)           | \$1,087   |          |                        |                            |                       | \$1,087   |
| Corporate Profits Tax                        | Federal Government Non-Defense       |           |          |                        | \$57,633                   | -                     | \$57,633  |
| Indirect Business Tax: Custom Duty           | Federal Government Non-Defense       |           |          |                        |                            | \$6,394               | \$6,394   |
| Indirect Business Tax: Excixe Tax            | Federal Government Non-Defense       |           |          |                        |                            | \$17,234              | \$17,234  |
| Indirect Business Tax: Fed Non Taxes         | Federal Government Non-Defense       |           |          |                        |                            | \$7,813               | \$7,813   |
| Personal Tax: Estate and Gift Tax            | Federal Government Non-Defense       |           |          |                        |                            | -                     |           |
| Personal Tax:Income Tax                      | Federal Government Non-Defense       |           |          | \$108,070              |                            |                       | \$108,070 |
| Personal Tax: Non Taxes (Fines-Fees)         | Federal Government Non-Defense       |           |          |                        |                            |                       |           |
| Social Insurance Tax-Employee Contribution   | Federal Government Non-Defense       | \$59,184  | \$11,103 |                        |                            |                       | \$70,287  |
| Social Insurance Tax-Employer Contribution   | Federal Government Non-Defense       | \$60,060  |          |                        |                            |                       | \$2,570   |
| Federal Non Defense Sub-Total                | Federal Government Non-Defense       | \$119,244 | \$11,103 | \$108,070              | \$57,633                   | \$31,441              | \$327,491 |
| Corporate Profit Tax                         | State/Local Government Non-Education |           |          |                        |                            | •                     | \$0       |
| Dividends                                    | State/Local Government Non-Education |           |          |                        |                            |                       | \$8,168   |
| Indirect Business Tax: Motor Vehicle License | State/Local Government Non-Education |           |          |                        |                            | \$1,580               | \$1,580   |
| Indirect Business Tax: Other Taxes           | State/Local Government Non-Education |           |          |                        |                            | \$10,965              | \$10,965  |
| Indirect Business Tax: Property Tax          | State/Local Government Non-Education |           |          |                        |                            | \$86,854              | \$86,854  |
| Indirect Business Tax: S/L Non Taxes         | State/Local Government Non-Education |           |          |                        |                            | \$6,308               | \$6,308   |
| Indirect Business Tax: Sales Tax             | State/Local Government Non-Education |           |          |                        |                            | \$80,697              | \$80,697  |
| Indirect Business Tax: Severance Tax         | State/Local Government Non-Education |           |          |                        |                            | \$7,737               | \$7,737   |
| Personal Tax: Estate and Gift Tax            | State/Local Government Non-Education |           |          |                        |                            |                       |           |
| Personal Tax: Income Tax                     | State/Local Government Non-Education |           |          | \$0                    |                            |                       | \$0       |
| Personal Tax: Motor Vehicle License          | State/Local Government Non-Education |           |          | \$1,235                |                            |                       | \$1,235   |
| Personal Tax: Non Taxes (Fines-Fees)         | State/Local Government Non-Education |           |          | \$6,990                |                            |                       | \$6,990   |
| Personal Tax: Other Tax (Fish/Hunt)          | State/Local Government Non-Education |           |          | \$478                  |                            |                       | \$478     |
| Personal Tax: Property Tax                   | State/Local Government Non-Education |           |          | \$850                  |                            |                       | \$850     |
|  | State/Local Government Non-Education | \$642     |          |                        |                            |                       | \$642     |
| Social Insurance Tax-Employer Contribution   | State/Local Government Non-Education | \$2,570   | •        |                        |                            |                       | \$2,570   |
| State/Local Sub-Total                        | State/Local Government Non-Education | \$3,212   |          | \$9,554                | \$8,168                    | \$194,141             | \$215,074 |
| Total  | All                                  | \$123,543 | \$11,103 | \$117,624              | \$65,801                   | \$225.581             | \$543,652 |

## **PACIFIC REGION TABLES**

Alaska California Oregon Washington Table 186. Mean Expenditures by Mode and Resident Status in Alaska in 2006

|                         | AK  |  | dent Status in     | Resider        | nt Status        |              |
|-------------------------|---|--|--------------------|----------------|------------------|--------------|
|                         |   |  | Resid              |                | Non-Res          |              |
| Even and distance Trans | Francistina Catanani                        | Fishing Made                                     | Mean Expenditure   | Standard Error | Mean Expenditure | Standard Err |
| Expenditure Type        | Expenditure Category Private Transportation | Fishing Mode                                     | \$25.16            | 4.24           | \$28.88          | 9            |
| Trip Expenditures       | Private Transportation                      | Party/Charter<br>Private/Rental                  | \$14.87            | 2.28           | \$20.47          | 10           |
|                         |   | Shore  | \$14.87            | 3.68           | ·                | 2            |
|                         | Public Transportation                       | Party/Charter                                    | \$0.00             | 3.00           |                  | 17           |
|                         | r ubile Transportation                      | Private/Rental                                   | \$0.20             | 0.2            |                  | 19           |
|                         |   | Shore  | \$0.00             | 0.2            | \$77.68          | 28           |
|                         | Auto Rental                                 | Party/Charter                                    | \$1.02             | 1.02           |                  | 8            |
|                         | , tato ito ita                              | Private/Rental                                   | \$0.00             | 0              |                  | 2            |
|                         |   | Shore  | \$0.00             | 0              |                  | 10           |
|                         | Food from Grocery Stores                    | Party/Charter                                    | \$13.47            | 2.02           |                  |              |
|                         |   | Private/Rental                                   | \$13.23            | 2              | \$30.31          | 7            |
|                         |   | Shore  | \$19.78            | 3.94           |                  | 4            |
|                         | Food from Restaurants                       | Party/Charter                                    | \$21.21            | 3.69           |                  |              |
|                         |   | Private/Rental                                   | \$2.60             | 0.79           |                  | 5            |
|                         |   | Shore  | \$4.17             | 1.84           |                  | 4            |
|                         | Lodging                                     | Party/Charter                                    | \$30.51            | 8              |                  | 2            |
|                         |   | Private/Rental                                   | \$1.57             | 0.49           | \$53.24          | 13           |
|                         |   | Shore  | \$12.79            | 6.09           | \$21.46          | 4            |
|                         | Boat Fuel                                   | Private/Rental                                   | \$27.80            | 3.46           | \$19.97          | 3            |
|                         | Boat & Equipment Rental                     | Party/Charter                                    | \$0.00             | 0              |                  |              |
|                         |   | Private/Rental                                   | \$8.94             | 1.72           |                  | 2            |
|                         |   | Shore  | \$0.00             | 0              | *                |              |
|                         | Charter Fees                                | Party/Charter                                    | \$136.68           | 18.13          | \$227.25         | 33           |
|                         | Charter Crew Tips                           | Party/Charter                                    | \$5.20             | 1.63           |                  |              |
|                         | Catch Processing                            | Party/Charter                                    | \$1.82             | 1.03           | \$26.48          | 4            |
|                         | _   | Private/Rental                                   | \$0.84             | 0.49           | \$6.79           |              |
|                         |   | Shore  | \$3.53             | 3.71           | \$9.50           | ;            |
|                         | Access & Parking                            | Party/Charter                                    | \$0.10             | 0.08           | \$0.37           | (            |
|                         | · ·   | Private/Rental                                   | \$2.72             | 0.68           | \$0.70           | (            |
|                         |   | Shore  | \$0.08             | 0.08           | \$0.60           | (            |
|                         | Bait  | Party/Charter                                    | \$0.00             | 0              | \$0.31           |              |
|                         |   | Private/Rental                                   | \$4.73             | 0.69           | \$1.88           | (            |
|                         |   | Shore  | \$1.49             | 0.76           | \$0.05           | (            |
|                         | Ice   | Party/Charter                                    | \$1.43             | 0.48           | \$0.64           |              |
|                         |   | Private/Rental                                   | \$1.69             | 0.33           | \$0.48           |              |
|                         |   | Shore  | \$0.21             | 0.12           | \$0.05           |              |
|                         | Tackle Used on Trip                         | Party/Charter                                    | \$1.15             | 0.69           | \$6.33           | 2            |
|                         | -   | Private/Rental                                   | \$4.82             | 1.64           | \$7.85           |              |
|                         |   | Shore  | \$5.18             | 2.41           | \$11.45          | ,            |
|                         | Tournament Fees                             | Party/Charter                                    | \$1.66             | 0.62           | \$0.89           | (            |
|                         |   | Private/Rental                                   | \$1.54             | 0.64           | \$0.39           |              |
|                         |   | Shore  | \$0.00             | 0              |                  | (            |
|                         | Gifts and Souvenirs                         | Party/Charter                                    | \$2.66             | 1.31           | \$23.30          | ,            |
|                         |   | Private/Rental                                   | \$0.23             | 0.14           |                  | ,            |
|                         |   | Shore  | \$0.00             | 0              |                  | 4            |
|                         | Trip Total                                  | Party/Charter                                    | \$242.08           | 42.94          |                  | 107          |
|                         |   | Private/Rental                                   | \$85.79            | 15.55          |                  | 7:           |
|                         |   | Shore  | \$60.17            | 22.61          | \$197.02         | 70           |
| uipment Expenditures    | Tackle                                      | -  | \$52.16            | 6.88           |                  |              |
|                         | Rods & Reels                                |  | \$85.41            | 14.49          |                  |              |
|                         | Other Gear                                  |  | \$29.70<br>\$3.79  | 4.5            |                  |              |
|                         | Camping Equipment                           |  | \$3.78<br>\$11.60  | 1.7            | \$2.28           |              |
|                         | Binnoculars                                 | <del>                                     </del> | \$11.69<br>\$25.37 | 6.83           | \$1.73<br>\$5.46 |              |
|                         | Clothing<br>Taxidermy                       | 1  | \$25.37<br>\$14.87 | 5.12<br>4.45   |                  |              |
|                         | Magazine Subscriptions                      | <del> </del>                                     | \$14.87            | 0.61           | \$6.36           |              |
|                         | Club Dues                                   |  | \$1.68             | 0.54           |                  |              |
|                         | License Fees                                |  | \$26.15            | 0.54           | \$96.43          |              |
|                         | New Boat Purchase                           |  | \$254.54           | 168.42         |                  | 4            |
|                         | Used Boat Purchase                          |  | \$0.00             | 0              |                  |              |
|                         | New Canoe Purchase                          |  | \$38.39            | 29.78          |                  |              |
|                         | Used Canoe Purchase                         |  | \$0.00             | 0              |                  |              |
|                         | New Accessory Purchase                      |  | \$63.01            | 22.95          |                  |              |
|                         | Used Accessory Purchase                     |  | \$0.00             | 0              |                  | '            |
|                         | Boat Insurance                              |  | \$53.84            | 11.66          |                  |              |
|                         | Boat Maintenance                            | İ  | \$54.39            | 12.2           |                  |              |
|                         | Boat Registration                           | 1  | \$19.20            | 3.63           |                  |              |
|                         | Boat Storage                                |  | \$25.63            | 9.35           |                  |              |
|                         | Boat Purchase Fees                          | İ  | \$1.20             | 0.69           |                  |              |
|                         | New Vehicle Purchase                        | İ  | \$444.91           | 401.86         |                  |              |
|                         | Used Vehicle Purchase                       |  | \$0.00             | 0              | ·                |              |
|                         | Vehicle Insurance                           |  | \$4.05             | 3.13           |                  |              |
|                         | Vehicle Maintenance                         | İ  | \$0.98             | 0.91           | \$1.30           |              |
|                         | Vehicle Walltenance Vehicle Purchase Fees   | 1  | \$16.95            | 15.31          |                  |              |
|                         | New Home Purchase                           | 1  | \$0.00             | 0              |                  | 3            |
|                         | Second Home Insurance                       |  | \$8.65             | 6.11           |                  | 1            |
|                         | Second Home Maintenance                     |  | \$30.95            | 21.3           | \$23.00          | 1            |
|                         | Second Home Property Tax                    | 1  | \$35.58            | 26.38          |                  |              |
|                         | Second Home Purchase Fee                    |  | \$30.83            | 30.8           |                  |              |
|                         |   | 1  | \$57.19            | 57.12          |                  |              |
|                         | Real Estate Commissions                     |  |                    |                |                  |              |

Table 187. Total Marine Recreational Fishing Expenditures in Alaska by Resident Status in 2006 (in thousands of dollars)

| Trip Expenditures Private Tri Public Tr  Auto Food from Food from Lo Bo Boat & Equ Charter Catch I  Access  Tackle U  Tourna Gifts and Gifts and Charter Catch I  Access  I  Boat Requipment Expenditures  Tri  Mode Tr Rods Outh Camping Binn Cit Tax Magazine Clu Licee New Boo Used Boo New Can Used Car New Access Used Acces Boat I Boat M Boat M Boat M Boat M Boat M Boat M Boat Vehicle I Vehicle I Vehicle I  | AK                                   |                                 |                              |                       |                        | nt Status                    |                        |                      |  |
|--|--------------------------------------|---------------------------------|------------------------------|-----------------------|------------------------|------------------------------|------------------------|----------------------|--|
| Trip Expenditures  Private Tri  Public Tr  Auto  Food from  Food from  Lo  Bo Boat & Equ  Chare Catch I  Access  Tackle U  Tourna  Gifts and  Gifts and  Equipment Expenditures  Tri  Mode Tr  Rods Outh Camping Binn Ci Tax Magazine Clu Licee New Boo Used Boo New Can Used Car New Acces Used Acces Boat I Boat M B |                                      |                                 | Tatal Famou ditana           | Resident              | Harris Barrad          |                              | lon-Resident           |                      |  |
| Trip Expenditures  Private Tri  Public Tr  Auto  Food from  Food from  Lo  Bo Boat & Equ  Chart Charter Catch I  Access  Tackle U  Tourna  Gifts and  Gifts and  Equipment Expenditures  Tri  Mode Tr  Rods Outh Camping Binr Cli Camping Binr Cli Tax Magazine Clu Licee New Boo Used Boo New Acces Used | cpenditure Category                  | Fishing Mode                    | Total Expenditure<br>\$1,456 | Lower Bound<br>\$942  | Upper Bound<br>\$1,971 | Total Expenditure<br>\$7,322 | Lower Bound<br>\$2,746 | \$11,89              |  |
| Public Tr  Auto Food from to the property of t | ivate Transportation                 | Party/Charter                   | \$1,430                      | φ542                  | φ1,971                 | φ1,322                       | \$2,740                | \$11,09              |  |
| Food from a Food from a Food from a Food from a Food from a Food from a Food from a Food from a Food Food Food Food Food Food Food Fo  | . rato 1 ranoportation               | Private/Rental                  | \$4,993                      | \$3,470               | \$6,516                | \$3,189                      | \$0                    | \$6,41               |  |
| Food from a Food from a Food from a Food from a Food from a Food from a Food from a Food from a Food Food Food Food Food Food Food Fo  |                                      | Shore                           | \$1,120                      | \$478                 | \$1,761                | \$440                        | \$207                  | \$672                |  |
| Food from Food from Food from Lo Bo Boat & Equ Charter Catch I  Access  Tackle U  Tourna  Gifts an  Equipment Expenditures  Tri  Mode T. Rods Oth Camping Binr Cli Tax Magazine Clu Licet New Boo Used Boo New Can Used Car New Acces Used Acces Used Acce Used Rod New Acces Used Acces Boat I Boat M Boat R Boat R Boat P New Vehicle Used Vehicle I Vehicle I   | ublic Transportation                 | Party/Charter                   | \$0                          | \$0                   | \$0                    | \$26,773                     | \$18,133               | \$35,412             |  |
| Food from Food from Food from Lo Bo Boat & Equ Charter Catch I  Access  Access  Tackle U  Tourna  Gifts an  Equipment Expenditures  Tri  Mode T. Rods Oth Camping Binr Cli Tax Magazine Clu Licet New Boo Used Boo New Can Used Car New Acces Used Acces Boat I Boat M Boat R Boat R Boat P New Vehicle Vehicle I Vehicle I  |                                      | Private/Rental                  | \$67                         | \$0                   | \$199                  | \$20,099                     | \$13,760               | \$26,438             |  |
| Food from Food from Food from Lo Bo Boat & Equ Charter Catch I  Access  Access  Tackle U  Tourna  Gifts an  Equipment Expenditures  Tri  Mode T. Rods Oth Camping Binr Cli Tax Magazine Clu Licet New Boo Used Boo New Can Used Car New Acces Used Acces Boat I Boat M Boat R Boat R Boat P New Vehicle Vehicle I Vehicle I  |                                      | Shore                           | \$0                          | \$0                   | \$0                    | \$3,957                      | \$1,107                | \$6,80               |  |
| Food from  Lo  Bo  Boat & Equ  Charter Catch I  Access  Access  Tackle U  Tourna  Gifts an  Equipment Expenditures  Tri  Mode T.  Rods Oth Camping Binr Cli Tax Magazine Clu Licet New Boo Used Boo New Can Used Car New Acces Used Acces Boat I Boat M Boat R Boat R Boat P New Vehicle I Vehicle I Vehicle I   | Auto Rental                          | Party/Charter<br>Private/Rental | \$59                         | \$0<br>\$0            | \$175                  | \$9,663                      | \$5,465                | \$13,86              |  |
| Food from  Lo  Bo  Boat & Equ  Charter Catch I  Access  Access  Tourna  Gifts an  Equipment Expenditures  Tri  Mode T. Rods Oth Camping Binr Cli Tax Magazine Clu Licet New Boo Used Boo New Can Used Car New Acces Used Acces Boat I Boat M Boat R Boat R Boat P New Vehicle I Vehicle I Vehicle I  |                                      | Shore                           | \$0<br>\$0                   | \$0                   | \$0<br>\$0             | \$1,145<br>\$1,274           | \$317<br>\$218         | \$1,972<br>\$2,33    |  |
| Food from  Lo  Bo  Boat & Equ  Charter Catch I  Access  Access  Tackle U  Tourna  Gifts an  Equipment Expenditures  Tri  Mode T.  Rods Oth Camping Binr Cli Tax Magazine Clu Licet New Boo Used Boo New Can Used Car New Acces Used Acces Boat I Boat M Boat R Boat R Boat P New Vehicle I Vehicle I Vehicle I   | d from Grocery Stores                | Party/Charter                   | \$780                        | \$530                 | \$1,029                | \$3,901                      | \$2,291                | \$5,510              |  |
| Equipment Expenditures  Tackle U  Tourna  Gifts an  Equipment Expenditures  Tri  Mode T. Rods Oth Camping Binr Cli Tax Magazine Clu Licet New Boo Used Boo New Can Used Car New Acces Used Acces Boat I Boat M Boat R Boat R Boat P New Vehicle Vehicle I  | a G. 666. y 6.6.66                   | Private/Rental                  | \$4,441                      | \$3,100               | \$5,782                | \$4,723                      | \$2,515                | \$6,93               |  |
| Equipment Expenditures  Tackle U  Tourna  Gifts an  Equipment Expenditures  Tri  Mode T. Rods Oth Camping Binr Cli Tax Magazine Clu Licet New Boo Used Boo New Can Used Car New Acces Used Acces Boat I Boat M Boat R Boat R Boat P New Vehicle Vehicle I  |                                      | Shore                           | \$1,715                      | \$1,007               | \$2,422                | \$713                        | \$235                  | \$1,19               |  |
| Equipment Expenditures  Tackle L  Tourna  Gifts an  Equipment Expenditures  Tri  Mode  T.  Rods  Oth  Camping  Binr  Cli  Tax  Magazine  Clu  Licet  New Bo  Used Bo  New Can  Used Car  New Acces  Used Acces  Boat I  Boat M  Boat R  Boat P  New Vehicle I  Vehicle I   | od from Restaurants                  | Party/Charter                   | \$1,228                      | \$782                 | \$1,674                | \$4,893                      | \$3,076                | \$6,71               |  |
| Equipment Expenditures  Tackle L  Tourna  Gifts an  Equipment Expenditures  Tri  Mode  T.  Rods  Oth  Camping  Binr  Cli  Tax  Magazine  Clu  Licet  New Bo  Used Bo  New Can  Used Car  New Acces  Used Acces  Boat I  Boat M  Boat R  Boat P  New Vehicle I  Vehicle I   |                                      | Private/Rental                  | \$873                        | \$349                 | \$1,398                | \$4,393                      | \$2,753                | \$6,033              |  |
| Equipment Expenditures  Tackle L  Tourna  Gifts an  Equipment Expenditures  Tri  Mode  T.  Rods  Oth  Camping  Binr  Cli  Tax  Magazine  Clu  Licet  New Bo  Used Bo  New Can  Used Car  New Acces  Used Acces  Boat I  Boat M  Boat R  Boat P  New Vehicle I  Vehicle I   |                                      | Shore                           | \$362                        | \$47                  | \$677                  | \$721                        | \$228                  | \$1,215              |  |
| Equipment Expenditures  Tackle U  Tourna  Gifts an  Gifts an  Equipment Expenditures  Tri  Mode  T.  Rods  Oth  Camping  Binr  Ci  Tax  Magazine  Clu  Licet  New Bo  Used Bo  New Can  Used Car  New Acces  Used Acces  Boat I  Boat M  Boat R  Boat R  Boat P  New Vehicle I  Vehicle I  | Lodging                              | Party/Charter                   | \$1,766<br>\$527             | \$833                 | \$2,699                | \$22,108                     | \$11,924               | \$32,292             |  |
| Equipment Expenditures  Tackle U  Tourna  Gifts an  Gifts an  Equipment Expenditures  Tri  Mode  T.  Rods  Oth  Camping  Binr  Ci  Tax  Magazine  Clu  Licet  New Bo  Used Bo  New Can  Used Car  New Acces  Used Acces  Boat I  Boat M  Boat R  Boat R  Boat P  New Vehicle I  Vehicle I  |                                      | Private/Rental                  |                              | \$204                 | \$851<br>\$2,152       | \$8,295                      | \$4,042<br>\$595       | \$12,547<br>\$1,59   |  |
| Equipment Expenditures  Tackle U  Tourna  Gifts an  Gifts an  Equipment Expenditures  Tri  Mode  T.  Rods  Oth  Camping  Binr  Ci  Tax  Magazine  Clu  Licet  New Bo  Used Bo  New Can  Used Car  New Acces  Used Acces  Boat I  Boat M  Boat R  Boat R  Boat P  New Vehicle I  Vehicle I  | Boat Fuel                            | Shore<br>Private/Rental         | \$1,109<br>\$9,334           | \$66<br>\$6,997       | \$11,670               | \$1,093<br>\$3,111           | \$1,936                | \$4,28               |  |
| Charter Catch I  Access  Access  Access  Tackle U  Tourna  Gifts and Gifts a | t & Equipment Rental                 | Party/Charter                   | \$9,334                      | \$0,997               | \$11,070               | \$0                          | \$1,930                | \$4,28               |  |
| Charter Catch I  Access  Access  Tackle L  Tourna  Gifts an  Gifts an  Gifts an  Equipment Expenditures  Tri  Mode T. Rods Oth Camping Binr Cin Tax Magazine Clu Licee New Bo. Used Boo New Can Used Car New Acces Used Acces Used Acces Boat I Boat M Boat R Boat R Boat P New Vehi Used Vehicle I Vehicle I  | it & Equipment Nentai                | Private/Rental                  | \$3,000                      | \$1,855               | \$4,145                | \$919                        | \$288                  | \$1,55               |  |
| Charter Catch I  Access  Access  Tackle L  Tourna  Gifts an  Gifts an  Gifts an  Equipment Expenditures  Tri  Mode T. Rods Oth Camping Binr Cin Tax Magazine Clu Licee New Bo. Used Boo New Can Used Car New Acces Used Vede Used Vehicle I Vehicle I  |                                      | Shore                           | \$0                          | \$0                   | \$0                    | \$200                        | \$0                    | \$570                |  |
| Catch I  Access  Tackle U  Tourna  Gifts and  Gifts and  Mode  T.  Rods  Oth  Camping  Binr  CI:  Tax  Magazine  Ciu  Licet  New Boo  Used Boo  New Can  Used Car  New Acces  Used Acces  Boat I  Boat M  Boat R  Boat P  New Vehicle I  Vehicle I   | Charter Fees                         | Party/Charter                   | \$7,911                      | \$5,624               | \$10,198               | \$57,612                     | \$40,476               | \$74,748             |  |
| Tackle U  Tourna  Gifts and  Gifts and  Mode T. Rods Oth Camping Binr Cil Tax Magazine Clu Licet New Boo Used Boo New Can Used Car New Acces Used Acces Boat I Boat M Boat R Boat P New Vehicle Vehicle I  | Charter Crew Tips                    | Party/Charter                   | \$301                        | \$112                 | \$489                  | \$994                        | \$495                  | \$1,493              |  |
| Tackle U  Tourna  Gifts and  Gifts and  Mode Ti Rods Oth Camping Binr Ci Tax Magazine Clu Licet New Boo Used Boo New Can Used Car New Acces Used Vede Used Vehicle I Vehicle I  | Catch Processing                     | Party/Charter                   | \$106                        | \$0                   | \$223                  | \$6,712                      | \$4,463                | \$8,962              |  |
| Tackle U  Tourna  Gifts and  Gifts and  Mode  Ti  Rods  Oth  Camping  Binr  Cli  Tax  Magazine  Clu  Licet  New Boo  Used Boo  New Can  Used Car  New Acces  Used Acces  Used Acces  Boat I  Boat M  Boat R  Boat P  New Vehicle  Vehicle I  |                                      | Private/Rental                  | \$283                        | \$0                   | \$604                  | \$1,057                      | \$474                  | \$1,640              |  |
| Tackle U  Tourna  Gifts and  Gifts and  Mode  Ti  Rods  Oth  Camping  Binr  Cli  Tax  Magazine  Clu  Licet  New Boo  Used Boo  New Can  Used Car  New Acces  Used Acces  Used Acces  Boat I  Boat M  Boat R  Boat P  New Vehicle  Vehicle I  | A                                    | Shore                           | \$306                        | \$0                   | \$936                  | \$484                        | \$103                  | \$864                |  |
| Tackle U  Tourna  Gifts and  Gifts and  Mode  Ti  Rods  Oth  Camping  Binr  Ci  Tax  Magazine  Clu  Licet  New Boo  Used Boo  New Can  Used Car  New Acces  Used Acces  Boat I  Boat M  Boat R  Boat P  New Vehicle  Vehicle I   | Access & Parking                     | Party/Charter<br>Private/Rental | \$6<br>\$914                 | \$0<br>\$461          | \$16<br>\$1,367        | \$94<br>\$109                | \$34<br>\$10           | \$154<br>\$209       |  |
| Tackle U  Tourna  Gifts and  Gifts and  Mode  Ti  Rods  Oth  Camping  Binr  Ci  Tax  Magazine  Clu  Licet  New Boo  Used Boo  New Can  Used Car  New Acces  Used Acces  Used Acces  Boat I  Boat M  Boat R  Boat P  New Vehicle  Vehicle I   |                                      | Shore                           | \$914                        | \$461                 |                        | \$109                        | \$10                   | \$60                 |  |
| Tackle U  Tourna  Gifts and  Gifts and  Mode  Ti  Rods  Oth  Camping  Binr  Ci  Tax  Magazine  Clu  Licet  New Boo  Used Boo  New Can  Used Car  New Acces  Used Acces  Boat I  Boat M  Boat R  Boat P  New Vehicle  Vehicle I   | Bait                                 | Party/Charter                   | \$0                          | \$0                   | \$21<br>\$0            | \$77                         | \$4                    | \$15                 |  |
| Tackle L  Tourna  Gifts and  Gifts and  Mode  Ti  Rods  Oth  Camping  Binn  Ci  Tax  Magazine  Clu  Licet  New Boo  Used Boo  New Can  Used Car  New Acces  Used Acces  Boat I  Boat M  Boat R  Boat P  New Vehicle  Vehicle I   | Dait                                 | Private/Rental                  | \$1,589                      | \$1,125               | \$2,052                | \$294                        | \$159                  | \$428                |  |
| Tackle L  Tourna  Gifts and  Gifts and  Mode  Ti  Rods  Oth  Camping  Binn  Ci  Tax  Magazine  Clu  Licet  New Boo  Used Boo  New Can  Used Car  New Acces  Used Acces  Boat I  Boat M  Boat R  Boat P  New Vehicle  Vehicle I   |                                      | Shore                           | \$130                        | \$0                   | \$259                  | \$2                          | \$0                    | \$7                  |  |
| Equipment Expenditures  Tri  Mode Tr Rods Oth Camping Binr Ci Tax Magazine Clu Licee New Bo Used Bo New Can Used Car New Acces Used Acces Used Acces Used Acces Used Acces Used Acces Used Acces Used Acces Used Acces Used Acces Used Acces Used Acces Used Car New Acces Used Acces Used Acces Used Acces Used Acces Used Acces Used Acces Used Acces Used Vedec Used Vehicle I Vehicle I  | Ice                                  | Party/Charter                   | \$83                         | \$27                  | \$138                  | \$163                        | \$59                   | \$267                |  |
| Equipment Expenditures  Tri  Mode Tr Rods Oth Camping Binr Ci Tax Magazine Clu Licet New Bo Used Bo New Can Used Car New Acces Used Accet Used Accet Boat I Boat M Boat R Boat P New Vehicle Vehicle I   |                                      | Private/Rental                  | \$569                        | \$350                 | \$787                  | \$75                         | \$34                   | \$116                |  |
| Equipment Expenditures  Tri  Mode Tr Rods Oth Camping Binr Ci Tax Magazine Clu Licet New Bo Used Bo New Can Used Car New Acces Used Accet Used Accet Boat I Boat M Boat R Boat P New Vehicle Vehicle I   |                                      | Shore                           | \$19                         | \$0                   | \$39                   | \$3                          | \$0                    | \$6                  |  |
| Equipment Expenditures  Tri  Mode T. Rods Oth Camping Binn Cit Tax Magazine Clu Licet New Bo Used Bo New Can Used Car New Acces Used Accet Boat I Boat M Boat R Boat P New Vehicle Vehicle I   | ackle Used on Trip                   | Party/Charter                   | \$67                         | \$0                   | \$145                  | \$1,604                      | \$538                  | \$2,670              |  |
| Equipment Expenditures  Tri  Mode T. Rods Oth Camping Binn Cit Tax Magazine Clu Licet New Bo Used Bo New Can Used Car New Acces Used Accet Boat I Boat M Boat R Boat P New Vehicle Vehicle I   |                                      | Private/Rental                  | \$1,618                      | \$538                 | \$2,698                | \$1,223                      | \$711                  | \$1,735              |  |
| Equipment Expenditures  Tri  Mode T. Rods Oth Camping Binn Cit Tax Magazine Clu Licet New Bo Used Bo New Can Used Car New Acces Used Accet Boat I Boat M Boat R Boat P New Vehicle Vehicle I   | <b>-</b>                             | Shore                           | \$449                        | \$36                  | \$862                  | \$583                        | \$239                  | \$928                |  |
| Equipment Expenditures  Mode T. Rods Oth Camping Binr C.I. Tax Magazine Clu Lices New Boo Used Boo New Can Used Car New Acces Used Acces Boat I Boat M Boat R Boat P New Vehicle Vehicle I   | Tournament Fees                      | Party/Charter                   | \$96<br>\$517                | \$25<br>\$97          | \$167<br>\$936         | \$227<br>\$60                | \$96<br>\$0            | \$358<br>\$133       |  |
| Equipment Expenditures  Mode T. Rods Oth Camping Binr C.I. Tax Magazine Clu Lices New Boo Used Boo New Can Used Car New Acces Used Acces Boat I Boat M Boat R Boat P New Vehicle Vehicle I   |                                      | Private/Rental<br>Shore         | \$0                          | \$0                   | \$0                    | \$4                          | \$0                    | \$130                |  |
| Equipment Expenditures  Mode T. Rods Oth Camping Binr C.I. Tax Magazine Clu Lices New Boo Used Boo New Can Used Car New Acces Used Acces Boat I Boat M Boat R Boat P New Vehicle Vehicle I   | Sifts and Souvenirs                  | Party/Charter                   | \$154                        | \$4                   | \$304                  | \$5,906                      | \$4,016                | \$7,796              |  |
| Mode T. Rods Oth Camping Binr Cl. Tax Magazine Clu Licer New Boo Used Boo New Can Used Car New Acces Used Acces Boat I Boat M Boat R Boat P New Vehicle Vehicle I  |                                      | Private/Rental                  | \$77                         | \$0                   | \$170                  | \$2,766                      | \$1,575                | \$3,956              |  |
| Mode T. Rods Oth Camping Binr Cl. Tax Magazine Clu Licer New Boo Used Boo New Can Used Car New Acces Used Acces Boat I Boat M Boat R Boat P New Vehicle Vehicle I  |                                      | Shore                           | \$0                          | \$0                   | \$0                    | \$530                        | \$98                   | \$963                |  |
| T Rods Oth Camping Binr Cl: Tax Magazine Cl: Licet New Bo. Used Bo New Can Used Car New Acces Used Accet Boat I Boat M Boat R Boat P New Vehicle Vehicle I   | Trip Total                           | Party/Charter                   | \$14,012                     | \$8,878               | \$19,229               | \$148,050                    | \$93,815               | \$202,284            |  |
| T Rods Oth Camping Binr Cl: Tax Magazine Cl: Licet New Bo. Used Bo New Can Used Car New Acces Used Accet Boat I Boat M Boat R Boat P New Vehicle Vehicle I   |                                      | Private/Rental                  | \$28,802                     | \$18,546              | \$39,175               | \$51,457                     | \$28,574               | \$74,394             |  |
| T Rods Oth Camping Binr Cl: Tax Magazine Cl: Licet New Bo. Used Bo New Can Used Car New Acces Used Accet Boat I Boat M Boat R Boat P New Vehicle Vehicle I   | M. I. O. I. T. G. I.                 | Shore                           | \$5,217                      | \$1,636               | \$9,129                | \$10,035                     | \$3,030                | \$17,219             |  |
| Rods Oth Camping Binr Clr Tax Magazine Clu Licee New Bo Used Bo New Can Used Car New Acces Used Acces Boat I Boat M Boat R Boat P New Vehicle Vehicle I  | Mode Sub-Total<br>Tackle             | All                             | \$48,030<br>\$6,251          | \$29,060<br>\$4,635   | \$67,533<br>\$7,867    | \$209,542<br>\$4,087         | \$125,418<br>\$2,967   | \$293,898<br>\$5,207 |  |
| Oth Camping Binr Cil Tax Magazine Clu Licer New Boo Used Boo New Can Used Car New Acces Used Accet Boat I Boat M Boat R Boat P New Vehicle Vehicle I   | Rods & Reels                         |                                 | \$10,235                     | \$6,832               | \$13,638               | \$6,487                      | \$4,223                | \$8,750              |  |
| Camping Bint CI Tax Magazine Clu Licet New Boo Used Boo New Can Used Car New Acces Used Accet Boat I Boat M Boat R Boat P New Vehicle Vehicle I  | Other Gear                           |                                 | \$3,559                      | \$2,502               | \$4,616                | \$1,862                      | \$1,119                | \$2,604              |  |
| Binr Cli Tax Magazine Cli Licet New Bo Used Bo New Can Used Car New Acces Used Acces Boat I Boat M Boat R Boat P New Vehicle Vehicle I   | amping Equipment                     |                                 | \$453                        | \$54                  | \$852                  | \$450                        | \$0                    | \$909                |  |
| Cle Tax A Magazine Clu Licee New Boo Used Boo New Can Used Car New Acces Used Acces Boat I Boat M Boat R Boat Pu New Vehicle Vehicle I   | Binnoculars                          |                                 | \$1,401                      | \$0                   | \$3,004                | \$341                        | \$0                    | \$864                |  |
| Magazine Clu Licet New Bo Used Bo New Can Used Car New Acces Used Acces Boat I Boat M Boat R Boat P New Vehicle Vehicle I  | Clothing                             |                                 | \$3,040                      | \$1,837               | \$4,243                | \$1,075                      | \$691                  | \$1,460              |  |
| Clu Licet New Boo Used Bo New Can Used Car New Acces Used Acces Boat I Boat M Boat R Boat Pu New Vehi Used Vehicle Vehicle I   | Taxidermy                            |                                 | \$1,781                      | \$737                 | \$2,826                | \$635                        | \$195                  | \$1,075              |  |
| Licer New Boo Used Boo New Can Used Car New Acces Used Accet Boat I Boat M Boat R Boat P New Vehicle Vehicle I   | gazine Subscriptions                 | ļ                               | \$220                        | \$77                  | \$364                  | \$1,253                      | \$791                  | \$1,715              |  |
| New Bo Used Bo New Can Used Car New Acces Used Acces Boat I Boat M Boat R Boat P New Vehicle Vehicle I   | Club Dues                            | 1                               | \$201                        | \$75                  | \$328                  | \$276                        | \$138                  | \$414                |  |
| Used Bo New Can Used Car New Acces Used Acces Boat I Boat M Boat R Boat Pu New Vehi Used Vehicle Vehicle I   | License Fees                         | <del> </del>                    | \$3,133<br>\$30,502          | \$2,428<br>\$0        | \$3,838<br>\$70,057    | \$18,990<br>\$11,443         | \$16,490<br>\$0        | \$21,490<br>\$28,525 |  |
| New Can Used Car New Acces Used Accet Boat I Boat M Boat R Boat P New Vehicle Vehicle I  | New Boat Purchase Ised Boat Purchase | +                               | \$30,502                     | \$0                   | \$70,057               | \$11,443                     |                        |                      |  |
| Used Car New Acces Used Acces Boat I Boat M Boat R Boat P New Vehi Used Vehicle Vehicle I Vehicle P  | ew Canoe Purchase                    | 1                               | \$4,600                      | \$0                   | \$11,594               | \$0<br>\$0                   | \$0                    |                      |  |
| New Acces Used Acces Boat M Boat M Boat R Boat Pu New Vehi Used Veh Vehicle I Vehicle P  | sed Canoe Purchase                   |                                 | \$0                          | \$0                   |                        | \$0                          | \$0                    |                      |  |
| Used Acces Boat I Boat M Boat R Boat Pu New Vehi Used Vehicle Vehicle I Vehicle P  | Accessory Purchase                   |                                 | \$7,550                      | \$2,160               | \$12,941               | \$2,278                      |                        |                      |  |
| Boat M Boat R Boat Pu New Vehi Used Veh Vehicle Vehicle I  | d Accessory Purchase                 |                                 | \$0                          | \$0                   | \$0                    | \$0                          | \$0                    | \$(                  |  |
| Boat R Boat Boat Pu New Vehi Used Veh Vehicle Vehicle  | Boat Insurance                       |                                 | \$6,452                      | \$3,714               |                        | \$1,657                      | \$61                   | \$3,253              |  |
| Boat Pul New Vehi Used Veh Vehicle Vehicle I   | Boat Maintenance                     |                                 | \$6,518                      | \$3,652               | \$9,383                | \$1,465                      | \$221                  | \$2,70               |  |
| Boat Pui<br>New Vehi<br>Used Veh<br>Vehicle<br>Vehicle I<br>Vehicle P  | Boat Registration                    | 1                               | \$2,301                      | \$1,448               | \$3,154                | \$649                        | \$158                  | \$1,13               |  |
| New Vehi Used Veh Vehicle Vehicle I Vehicle I  | Boat Storage                         | 1                               | \$3,071<br>\$143             | \$874<br>\$0          |                        | \$1,250<br>\$0               | \$0<br>\$0             | \$2,67°              |  |
| Used Veh Vehicle Vehicle I Vehicle I   | Boat Purchase Fees Weblicle Purchase | 1                               | \$143<br>\$53,314            | \$0                   | \$306<br>\$147,699     | \$0<br>\$3,347               | \$0<br>\$0             |                      |  |
| Vehicle<br>Vehicle I<br>Vehicle P  | ed Vehicle Purchase                  | 1                               | \$55,514                     | \$0                   | \$147,699              | \$3,34 <i>7</i><br>\$0       |                        |                      |  |
| Vehicle I<br>Vehicle P   | Vehicle Insurance                    | 1                               | \$485                        | \$0                   |                        | \$112                        | \$0                    |                      |  |
| Vehicle P  | ehicle Maintenance                   |                                 | \$117                        | \$0                   |                        | \$257                        | \$0                    |                      |  |
|  | hicle Purchase Fees                  |                                 | \$2,031                      | \$0                   |                        | \$0                          | \$0                    |                      |  |
| New Hor  | ew Home Purchase                     |                                 | \$0                          | \$0                   |                        | \$9,388                      | \$0                    |                      |  |
|  | ond Home Insurance                   |                                 | \$1,037                      | \$0                   |                        | \$2,682                      | \$0                    |                      |  |
|  | nd Home Maintenance                  |                                 | \$3,708                      | \$0                   | \$8,710                | \$4,530                      | \$0                    |                      |  |
|  | nd Home Property Tax                 | 1                               | \$4,264                      | \$0                   |                        | \$117                        | \$0                    |                      |  |
|  | nd Home Purchase Fee                 | ļ                               | \$3,695                      | \$0                   |                        | \$0                          | \$0                    |                      |  |
|  | I Estate Commissions                 | 1                               | \$6,853                      | \$0                   |                        | \$0                          | \$0                    |                      |  |
| State Total Expenditures   | Total Annual                         | 1                               | \$166,916<br>\$499,116       | \$62,490<br>\$266,672 | \$271,342<br>\$732,325 | \$74,628                     | \$49,704               | \$99,55              |  |

Table 188. Total Economic Impacts Generated in Alaska from Marine Recreational Fishing Expenditures by Resident Status in 2006 (in thousands of dollars except employment is total jobs)

| AK                    | ·               | Expenditures | Direct Impact | Indirect Impact | Induced Impact | Total Impact |
|-----------------------|-----------------|--------------|---------------|-----------------|----------------|--------------|
| Impact Type           | Resident Status | \$214,946    |               |                 | \$25,104       |              |
| Output (\$1,000)      | Resident        |              |               |                 |                |              |
|                       | Non-Resident    | \$284,170    | \$227,844     | \$77,984        | \$90,501       | \$396,329    |
|                       | Total           | \$499,116    | \$335,476     | \$111,425       | \$115,605      | \$562,505    |
| Value Added (\$1,000) | Resident Status | \$214,946    | \$56,308      | \$18,681        | \$15,460       | \$90,448     |
|                       | Resident        |              |               |                 |                |              |
|                       | Non-Resident    | \$284,170    | \$138,350     | \$40,849        | \$63,276       | \$242,475    |
|                       | Total           | \$499,116    | \$194,658     | \$59,529        | \$78,736       | \$332,923    |
| Income (\$1,000)      | Resident Status | \$214,946    | \$31,022      | \$10,460        | \$7,884        | \$49,366     |
|                       | Resident        |              |               |                 |                |              |
|                       | Non-Resident    | \$284,170    | \$93,660      | \$23,591        | \$40,254       | \$157,504    |
|                       | Total           | \$499,116    | \$124,682     | \$34,051        | \$48,138       | \$206,871    |
| Employment (Jobs)     | Resident Status | \$214,946    | 1,073         | 235             | 226            | 1,535        |
|                       | Resident        |              |               |                 |                |              |
|                       | Non-Resident    | \$284,170    | 3,409         | 573             | 901            | 4,883        |
|                       | Total           | \$499,116    | 4,482         | 809             | 1,127          | 6,418        |

Table 189. Total Sales/Output Generated in Alaska from Marine Recreational Fishing in 2006 (in thousands of dollars)

| or donars)      | AK                       | Expenditures | Direct Impact | Indirect Impact | Induced Impact | Total Impact |
|-----------------|--------------------------|--------------|---------------|-----------------|----------------|--------------|
| Impact Type     | Impact Category          | \$18,519     | \$17,499      | \$8,965         | \$3,816        | \$30,280     |
| Trip Impacts    | Private Transportation   | 1            | <b>4</b> ,    | <b>4</b> 2,222  | 40,010         | <b>****</b>  |
|                 | Public Transportation    | \$50,896     | \$50,896      | \$18,982        | \$15,756       | \$85,634     |
|                 | Auto Rental              | \$12,141     | \$12,141      | \$5,577         | \$2,607        | \$20,325     |
|                 | Food from Grocery Stores | \$16,271     | \$5,911       | \$1,623         | \$1,638        | \$9,171      |
|                 | Food from Restaurants    | \$12,471     | \$12,471      | \$3,191         | \$3,295        | \$18,956     |
|                 | Lodging                  | \$34,898     | \$34,898      | \$10,748        | \$8,987        | \$54,634     |
|                 | Boat Fuel                | \$12,445     | \$11,759      | \$6,025         | \$2,561        | \$20,345     |
|                 | Boat & Equipment Rental  | \$4,119      | \$4,119       | \$1,313         | \$1,041        | \$6,473      |
|                 | Charter Fees             | \$65,523     | \$65,523      | \$20,874        | \$16,594       | \$102,991    |
|                 | Charter Crew Tips        | \$1,295      | \$1,295       | \$413           | \$328          | \$2,035      |
|                 | Catch Processing         | \$8,948      | \$8,948       | \$2,851         | \$2,267        | \$14,066     |
|                 | Access & Parking         | \$1,161      | \$1,161       | \$412           | \$285          | \$1,858      |
|                 | Bait                     | \$2,092      | \$1,165       | \$498           | \$373          | \$2,036      |
|                 | Ice                      | \$911        | \$363         | \$90            | \$99           | \$552        |
|                 | Tackle Used on Trip      | \$5,545      | \$2,987       | \$764           | \$903          | \$4,653      |
|                 | Tournament Fees          | \$904        | \$904         | \$288           | \$228          | \$1,420      |
|                 | Gifts and Souvenirs      | \$9,433      | \$2,756       | \$493           | \$1,005        | \$4,253      |
|                 | Trip Total               | \$257,572    | \$234,795     | \$83,106        | \$61,782       | \$379,683    |
| Durable Impacts | Tackle                   | \$10,337     | \$5,568       | \$1,921         | \$819          | \$8,308      |
|                 | Rods & Reels             | \$16,722     | \$9,006       | \$3,107         | \$1,325        | \$13,439     |
|                 | Other Gear               | \$5,421      | \$2,920       | \$1,007         | \$430          | \$4,356      |
|                 | Camping Equipment        | \$903        | \$433         | \$114           | \$110          | \$657        |
|                 | Binnoculars              | \$1,741      | \$0           | \$0             | \$0            | \$0          |
|                 | Clothing                 | \$4,116      | \$2,635       | \$1,106         | \$358          | \$4,099      |
|                 | Taxidermy                | \$2,417      | \$2,417       | \$1,187         | \$775          | \$4,379      |
|                 | Magazine Subscriptions   | \$1,473      | \$477         | \$140           | \$101          | \$718        |
|                 | Club Dues                | \$477        | \$477         | \$152           | \$121          | \$750        |
|                 | License Fees             | \$22,123     | \$3,133       | \$0             | \$30,968       | \$34,101     |
|                 | New Boat Purchase        | \$41,944     | \$11,512      | \$3,202         | \$3,399        | \$18,113     |
|                 | Used Boat Purchase       | \$0          | \$0           | \$0             | \$0            | \$0          |
|                 | New Canoe Purchase       | \$4,600      | \$1,263       | \$351           | \$372          | \$1,986      |
|                 | Used Canoe Purchase      | \$0          | \$0           | \$0             | \$0            | \$0          |
|                 | New Accessory Purchase   | \$9,828      | \$4,061       | \$915           | \$1,329        | \$6,305      |
|                 | Used Accessory Purchase  | \$0          | \$0           | \$0             | \$0            | \$0          |
|                 | Boat Insurance           | \$8,109      | \$8,109       | \$3,146         | \$2,022        | \$13,276     |
|                 | Boat Maintenance         | \$7,983      | \$2,191       | \$394           | \$313          | \$2,898      |
|                 | Boat Registration        | \$2,949      | \$2,301       | \$0             | \$2,241        | \$4,542      |
|                 | Boat Storage             | \$4,320      | \$4,320       | \$2,231         | \$917          | \$7,469      |
|                 | Boat Purchase Fees       | \$143        | \$143         | \$34            | \$43           | \$221        |
|                 | New Vehicle Purchase     | \$56,661     | \$441         | \$84            | \$62           | \$587        |
|                 | Used Vehicle Purchase    | \$0          | \$0           | \$0             | \$0            | \$0          |
|                 | Vehicle Insurance        | \$597        | \$597         | \$232           | \$149          | \$977        |
|                 | Vehicle Maintenance      | \$374        | \$374         | \$70            | \$99           | \$543        |
|                 | Vehicle Purchase Fees    | \$2,031      | \$2,031       | \$485           | \$613          | \$3,130      |
|                 | New Home Purchase        | \$9,388      | \$9,388       | \$2,697         | \$2,718        | \$14,803     |
|                 | Second Home Insurance    | \$3,719      | \$3,719       | \$1,442         | \$929          | \$6,090      |
|                 | Second Home Maintenance  | \$8,238      | \$8,238       | \$2,054         | \$2,423        | \$12,715     |
|                 | Second Home Property Tax | \$4,381      | \$4,381       | \$302           | \$69           | \$4,752      |
|                 | Second Home Purchase Fee | \$3,695      | \$3,695       | \$255           | \$58           | \$4,007      |
|                 | Real Estate Commissions  | \$6,853      | \$6,853       | \$1,692         | \$1,057        | \$9,602      |
|                 | Total Annual             | \$241,544    | \$100,681     | \$28,319        |                | \$182,823    |
| Total           |                          | \$499,116    | \$335,476     | \$111,425       | \$115,605      | \$562,505    |

Table 190. Total Value-Added Generated in Alaska from Marine Recreational Fishing in 2006 (in thousands of dollars)

|                 | AK                       | Expenditures               | Direct Impact | Indirect Impact | Induced Impact | <b>Total Impact</b> |
|-----------------|--------------------------|----------------------------|---------------|-----------------|----------------|---------------------|
| Impact Type     | Impact Category          | \$18,519                   | \$7,797       | \$4,858         | \$2,350        | \$15,005            |
| Trip Impacts    | Private Transportation   | 1                          |               | . ,             |                |                     |
|                 | Public Transportation    | \$50,896                   | \$27,602      | \$9,062         | \$9,703        | \$46,367            |
|                 | Auto Rental              | \$12,141                   | \$5,033       | \$2,735         | \$1,605        | \$9,373             |
|                 | Food from Grocery Stores | \$16,271                   | \$3,546       | \$850           | \$1,009        | \$5,404             |
|                 | Food from Restaurants    | \$12,471                   | \$6,522       | \$1,628         | \$2,029        | \$10,180            |
|                 | Lodging                  | \$34,898                   | \$20,794      | \$5,829         | \$5,534        | \$32,158            |
|                 | Boat Fuel                | \$12,445                   | \$5,240       | \$3,265         | \$1,577        | \$10,081            |
|                 | Boat & Equipment Rental  | \$4,119                    | \$2,303       | \$710           | \$641          | \$3,655             |
|                 | Charter Fees             | \$65,523                   | \$36,642      | \$11,293        | \$10,219       | \$58,154            |
|                 | Charter Crew Tips        | \$1,295                    | \$724         | \$223           | \$202          | \$1,149             |
|                 | Catch Processing         | \$8,948                    | \$5,004       | \$1,542         | \$1,396        | \$7,942             |
|                 | Access & Parking         | \$1,161                    | \$585         | \$227           | \$175          | \$987               |
|                 | Bait                     | \$2,092                    | \$574         | \$245           | \$230          | \$1.048             |
|                 | Ice                      | \$911                      | \$224         | \$49            | \$61           | \$334               |
|                 | Tackle Used on Trip      | \$5,545                    | \$1,908       | \$417           | \$556          | \$2,881             |
|                 | Tournament Fees          | \$904                      | \$505         | \$156           | \$141          | \$802               |
|                 | Gifts and Souvenirs      | \$9,433                    | \$2,069       | \$271           | \$619          | \$2,958             |
|                 | Trip Total               | \$257,572                  | \$127,073     | \$43,359        | \$38,046       | \$208,478           |
| Durable Impacts | Tackle                   | \$10,337                   | \$808         | \$994           | \$505          | \$2,306             |
| Darabio impaoto | Rods & Reels             | \$16,722                   | \$1,306       | \$1,607         | \$816          | \$3,730             |
|                 | Other Gear               | \$5,421                    | \$423         | \$521           | \$265          | \$1,209             |
|                 | Camping Equipment        | \$903                      | \$162         | \$58            | \$68           | \$287               |
|                 | Binnoculars              | \$1,741                    | \$0           | \$0             | \$0            | \$0                 |
|                 | Clothing                 | \$4,116                    | \$291         | \$563           | \$221          | \$1,074             |
|                 | Taxidermy                | \$2,417                    | \$897         | \$721           | \$478          | \$2,096             |
|                 | Magazine Subscriptions   | \$1,473                    | \$185         | \$74            | \$62           | \$322               |
|                 | Club Dues                | \$477                      | \$267         | \$82            | \$74           | \$423               |
|                 | License Fees             | \$22,123                   | \$22,123      | \$0             | \$26,366       | \$48,489            |
|                 | New Boat Purchase        | \$41,944                   | \$6,943       | \$1,745         | \$2,093        | \$10,781            |
|                 | Used Boat Purchase       | \$0                        | \$0           | \$0             | \$0            | \$0                 |
|                 | New Canoe Purchase       | \$4,600                    | \$761         | \$191           | \$229          | \$1,182             |
|                 | Used Canoe Purchase      | \$0                        | \$0           | \$0             | \$0            | \$0                 |
|                 | New Accessory Purchase   | \$9,828                    | \$2,774       | \$500           | \$819          | \$4,093             |
|                 | Used Accessory Purchase  | \$0                        | \$0           | \$0             | \$0            | \$0                 |
|                 | Boat Insurance           | \$8,109                    | \$3,204       | \$2,311         | \$1,245        | \$6,760             |
|                 | Boat Maintenance         | \$7,983                    | \$538         | \$204           | \$193          | \$935               |
|                 | Boat Registration        | \$2,949                    | \$2,949       | \$0             | \$1,629        | \$4,579             |
|                 | Boat Storage             | \$4,320                    | \$1,097       | \$1,283         | \$565          | \$2.945             |
|                 | Boat Purchase Fees       | \$143                      | \$92          | \$19            | \$27           | \$138               |
|                 | New Vehicle Purchase     | \$56,661                   | \$77          | \$43            | \$38           | \$158               |
|                 | Used Vehicle Purchase    | \$0                        | \$0           | \$0             | \$0            | \$0                 |
|                 | Vehicle Insurance        | \$597                      | \$236         | \$170           | \$92           | \$497               |
|                 | Vehicle Maintenance      | \$374                      | \$180         | \$40            |                | \$281               |
|                 | Vehicle Purchase Fees    | \$2,031                    | \$1,306       | \$272           | \$378          | \$1,956             |
|                 | New Home Purchase        | \$9,388                    | \$4,004       | \$1,438         | \$1,674        | \$7,116             |
|                 | Second Home Insurance    | \$3,719                    | \$1,469       | \$1,060         |                | \$3,101             |
|                 | Second Home Maintenance  | \$8,238                    | \$3,473       | \$974           | \$1,492        | \$5,939             |
|                 | Second Home Property Tax | \$4,381                    | \$3,912       | \$169           | \$42           | \$4,123             |
|                 | Second Home Purchase Fee | \$3,695                    | \$3,299       | \$143           | \$36           | \$3,477             |
|                 | Real Estate Commissions  | \$6,853                    | \$4,809       | \$989           | \$651          | \$6,449             |
|                 | Total Annual             | \$241,544                  | \$67,585      | \$16,170        |                | \$124,445           |
| Total           | i otai Ailiidai          | \$499,116                  | \$194,658     | \$59,529        | \$78,736       | \$332,923           |
| าบเสา           |                          | <b>Ψ<sup>4</sup>33,110</b> | ψ134,030      | დაშ,ა29         | \$10,130       | ψυυΖ,5Ζυ            |

Table 191. Total Income Generated in Alaska from Marine Recreational Fishing in 2006 (in thousands of dollars)

| uonars)         |  |                    |                |              |                |                  |
|-----------------|--|--------------------|----------------|--------------|----------------|------------------|
|                 | AK                                     |                    |                |              | Induced Impact |                  |
| Impact Type     | Impact Category                        | \$18,519           | \$4,042        | \$2,282      | \$1,198        | \$7,522          |
| Trip Impacts    | Private Transportation                 |                    |                |              |                |                  |
|                 | Public Transportation                  | \$50,896           | \$20,714       | \$5,391      | \$4,946        | \$31,051         |
|                 | Auto Rental                            | \$12,141           | \$2,605        | \$1,590      | \$818          | \$5,014          |
|                 | Food from Grocery Stores               | \$16,271           | \$2,240        | \$489        | \$514          | \$3,243          |
|                 | Food from Restaurants                  | \$12,471           | \$4,592        | \$892        | \$1,034        | \$6,519          |
|                 | Lodging                                | \$34,898           | \$11,699       | \$3,283      | \$2,821        | \$17,803         |
|                 | Boat Fuel                              | \$12,445           | \$2,716        | \$1,533      | \$804          | \$5,054          |
|                 | Boat & Equipment Rental                | \$4,119            | \$1,294        | \$420        | \$327          | \$2,040          |
|                 | Charter Fees                           | \$65,523           | \$20,580       | \$6,674      | \$5,209        | \$32,464         |
|                 | Charter Crew Tips                      | \$1,295            | \$407          | \$132        | \$103          | \$641            |
|                 | Catch Processing                       | \$8,948            | \$2,811        | \$911        | \$712          | \$4,434          |
|                 | Access & Parking                       | \$1,161            | \$326          | \$143        | \$89           | \$559            |
|                 | Bait                                   | \$2,092            | \$452          | \$153        | \$117          | \$721            |
|                 | Ice                                    | \$911              | \$138          | \$28         | \$31           | \$196            |
|                 | Tackle Used on Trip                    | \$5,545            | \$1,276        | \$235        | \$283          | \$1,794          |
|                 | Tournament Fees                        | \$904              | \$284          | \$92         | \$72           | \$448            |
|                 | Gifts and Souvenirs                    | \$9,433            | \$1,489        | \$149        | \$315          | \$1,954          |
|                 | Trip Total                             | \$257,572          | \$77,664       | \$24,397     | \$19,395       | \$121,456        |
| Durable Impacts | Tackle                                 | \$10,337           | \$686          | \$625        | \$257          | \$1,568          |
| Durable Impacts | Rods & Reels                           | \$16,722           | \$1,109        | \$1,012      | \$416          | \$2,537          |
|                 | Other Gear                             | \$5,421            | \$360          | \$328        | \$135          | \$822            |
|                 | Camping Equipment                      | \$903              | \$141          | \$36         | \$34           | \$212            |
|                 | Binnoculars                            | \$1,741            | \$0            | \$0          | \$0            | \$0              |
|                 | Clothing                               | \$4,116            | \$242          | \$333        | \$113          | \$688            |
| -               | Taxidermy                              | \$2,417            | \$776          | \$389        | \$244          | \$1,409          |
|                 | Magazine Subscriptions                 | \$1,473            | \$125          | \$44         | \$32           | \$201            |
|                 | Club Dues                              | \$477              | \$150          | \$49         | \$38           | \$236            |
|                 | License Fees                           | \$22,123           | \$20,288       | \$0          | \$21,175       | \$41,463         |
|                 | New Boat Purchase                      | \$41,944           | \$4,641        | \$970        | \$1,067        | \$6,679          |
|                 | Used Boat Purchase                     | \$0                | \$0            | \$0          | \$1,007        | \$0,079          |
|                 | New Canoe Purchase                     | \$4,600            | \$509          | \$106        | \$117          | \$732            |
|                 | Used Canoe Purchase                    | \$0                | \$0            | \$100        | \$117          | \$132            |
|                 | New Accessory Purchase                 | \$9,828            | \$1,937        | \$280        | \$417          | \$2,635          |
|                 |  | \$9,828            | \$1,937        | \$200        | \$0            | \$2,033          |
|                 | Used Accessory Purchase Boat Insurance | \$8,109            | \$2,138        | \$1,214      | \$635          | \$3,987          |
|                 | Boat Maintenance                       |                    | \$402          | \$1,214      | \$98           | \$625            |
|                 |  | \$7,983<br>\$2,949 |                | \$124        | \$1,095        | \$3,800          |
|                 | Boat Registration                      |                    | \$2,705        | \$949        | \$288          |                  |
|                 | Boat Storage                           | \$4,320            | \$572<br>\$60  |              |                | \$1,809          |
|                 | Boat Purchase Fees                     | \$143<br>\$56,661  | \$74           | \$12<br>\$27 | \$14<br>\$19   | \$86<br>\$120    |
|                 | New Vehicle Purchase                   | \$56,661           | \$74<br>\$0    | \$27<br>\$0  | \$19           | \$120            |
|                 | Used Vehicle Purchase                  |                    |                | \$0<br>\$89  | \$0<br>\$47    |                  |
|                 | Vehicle Insurance                      | \$597              | \$157          | \$89<br>\$23 |                | \$293<br>\$101   |
|                 | Vehicle Maintenance                    | \$374              | \$138<br>\$955 | 7 -          | \$31<br>\$103  | \$191<br>\$1,222 |
|                 | Vehicle Purchase Fees                  | \$2,031            | \$855          | \$176        | \$193          | \$1,223          |
|                 | New Home Purchase                      | \$9,388            | \$3,487        | \$951        | \$853          | \$5,291          |
|                 | Second Home Insurance                  | \$3,719            | \$981          | \$556        | \$292          | \$1,829          |
|                 | Second Home Maintenance                | \$8,238            | \$3,347        | \$617        | \$761          | \$4,725          |
|                 | Second Home Property Tax               | \$4,381            | \$0            | \$114        | \$22           | \$136            |
|                 | Second Home Purchase Fee               | \$3,695            | \$0            | \$96         | \$18           | \$115            |
|                 | Real Estate Commissions                | \$6,853            | \$1,136        | \$532        | \$332          | \$2,000          |
|                 | Total Annual                           | \$241,544          | \$47,018       | \$9,654      | \$28,742       | \$85,414         |
| Total           |  | \$499,116          | \$124,682      | \$34,051     | \$48,138       | \$206,871        |

Table 192. Total Employment Generated in Alaska from Marine Recreational Fishing in 2006 (employment is total jobs, expenditures are in thousands of dollars)

|                 | AK                       |           | Direct Impact | Indirect Impact | Induced Impact | Total Impact |
|-----------------|--------------------------|-----------|---------------|-----------------|----------------|--------------|
| Impact Type     | Impact Category          | \$18,519  | 90            | 32              | 34             | 157          |
| Trip Impacts    | Private Transportation   | 1         |               |                 |                |              |
|                 | Public Transportation    | \$50,896  | 841           | 123             | 142            | 1,106        |
|                 | Auto Rental              | \$12,141  | 72            | 41              | 23             | 137          |
|                 | Food from Grocery Stores | \$16,271  | 64            | 12              | 15             | 91           |
|                 | Food from Restaurants    | \$12,471  | 216           | 26              | 30             | 272          |
|                 | Lodging                  | \$34,898  | 459           | 84              | 81             | 624          |
|                 | Boat Fuel                | \$12,445  | 61            | 22              | 23             | 105          |
|                 | Boat & Equipment Rental  | \$4,119   | 71            | 11              | 9              | 91           |
|                 | Charter Fees             | \$65,523  | 1,125         | 181             | 149            | 1,455        |
|                 | Charter Crew Tips        | \$1,295   | 22            | 4               | 3              | 29           |
|                 | Catch Processing         | \$8,948   | 154           | 25              | 20             | 199          |
|                 | Access & Parking         | \$1,161   | 17            | 4               | 3              | 23           |
|                 | Bait                     | \$2,092   | 24            | 3               | 3              | 30           |
|                 | Ice                      | \$911     | 4             | 1               | 1              | 6            |
|                 | Tackle Used on Trip      | \$5,545   | 43            | 6               | 8              | 57           |
|                 | Tournament Fees          | \$904     | 16            | 2               | 2              | 20           |
|                 | Gifts and Souvenirs      | \$9,433   | 79            | 4               | 9              | 92           |
|                 | Trip Total               | \$257,572 | 3,356         | 580             | 556            | 4,493        |
| Durable Impacts | Tackle                   | \$10,337  | 34            | 14              | 7              | 56           |
| ,               | Rods & Reels             | \$16,722  | 56            | 22              | 12             | 90           |
|                 | Other Gear               | \$5,421   | 18            | 7               | 4              | 29           |
|                 | Camping Equipment        | \$903     | 3             | 1               | 1              | 4            |
|                 | Binnoculars              | \$1,741   | 0             | 0               | 0              | C            |
|                 | Clothing                 | \$4,116   | 31            | 8               | 3              | 42           |
|                 | Taxidermy                | \$2,417   | 32            | 16              | 7              | 55           |
|                 | Magazine Subscriptions   | \$1,473   | 2             | 1               | 1              | 4            |
|                 | Club Dues                | \$477     | 8             | 1               | 1              | 11           |
|                 | License Fees             | \$22,123  | 296           | 0               | 362            | 659          |
|                 | New Boat Purchase        | \$41,944  | 253           | 25              | 31             | 309          |
|                 | Used Boat Purchase       | \$0       | 0             | 0               | 0              |              |
|                 | New Canoe Purchase       | \$4,600   | 28            | 3               | 3              | 34           |
|                 | Used Canoe Purchase      | \$0       | 0             | 0               | 0              |              |
|                 | New Accessory Purchase   | \$9,828   | 68            | 7               | 12             | 87           |
|                 | Used Accessory Purchase  | \$0       | 0             | 0               | 0              | C            |
|                 | Boat Insurance           | \$8,109   | 33            | 23              | 18             | 74           |
|                 | Boat Maintenance         | \$7,983   | 10            | 3               | 3              | 16           |
|                 | Boat Registration        | \$2,949   | 40            | 0               | 23             | 63           |
|                 | Boat Storage             | \$4,320   | 9             | 18              | 8              | 35           |
|                 | Boat Purchase Fees       | \$143     | 1             | 0               | 0              | 2            |
|                 | New Vehicle Purchase     | \$56,661  | 2             | 1               | 1              | 4            |
|                 | Used Vehicle Purchase    | \$0       | 0             | 0               | 0              |              |
|                 | Vehicle Insurance        | \$597     | 2             | 2               | 1              | 5            |
|                 | Vehicle Maintenance      | \$374     | 5             | 1               | 1              | 6            |
|                 | Vehicle Purchase Fees    | \$2,031   | 12            | 5               | 6              |              |
|                 | New Home Purchase        | \$9,388   | 53            | 24              | 24             | 101          |
|                 | Second Home Insurance    | \$3,719   | 15            | 11              | 8              |              |
|                 | Second Home Maintenance  | \$8,238   | 50            | 15              | 22             | 87           |
|                 | Second Home Property Tax | \$4,381   | 0             | 3               | 1              | 4            |
|                 | Second Home Purchase Fee | \$3,695   | 0             | 3               | 1              | 3            |
|                 | Real Estate Commissions  | \$6,853   | 65            | 15              | 10             | 90           |
|                 | Total Annual             | \$241,544 | 1,126         | 229             | 571            | 1,925        |
| Total           |                          | \$499,116 | 4,482         | 809             | 1,127          | 6,418        |

Table 193. Total Economic Impacts Generated in Alaska from Marine Recreational Fishing Trip Expenditures by Resident Status and Mode in 2006 (in thousands of dollars except employment is total jobs)

|                | J ==================================== |                        | 0 0 0 ( 00       |                       | -pp              |                   |
|----------------|--|------------------------|------------------|-----------------------|------------------|-------------------|
| Α              | K                                      | Expenditures (\$1,000) | Output (\$1,000) | Value Added (\$1,000) | Income (\$1,000) | Employment (Jobs) |
| Fishing Mode   | Resident Status                        | \$14,012               | \$20,952         | \$11,694              | \$6,555          | 265               |
| Party/Charter  | Resident                               |                        |                  |                       |                  |                   |
| -              | Non-Resident                           | \$148,050              | \$224,813        | \$124,490             | \$72,239         | 2,810             |
|                | Total                                  | \$162,061              | \$245,765        | \$136,185             | \$78,793         | 3,075             |
| Private/Rental | Resident Status                        | \$28,802               | \$38,901         | \$20,354              | \$11,000         | 322               |
|                | Resident                               |                        |                  |                       |                  |                   |
|                | Non-Resident                           | \$51,457               | \$74,346         | \$40,678              | \$24,912         | 865               |
|                | Total                                  | \$80,259               | \$113,246        | \$61,031              | \$35,912         | 1,187             |
| Shore          | Resident Status                        | \$5,217                | \$6,089          | \$3,376               | \$1,900          | 60                |
|                | Resident                               |                        |                  |                       |                  |                   |
|                | Non-Resident                           | \$10,035               | \$14,582         | \$7,886               | \$4,851          | 170               |
|                | Total                                  | \$15,252               | \$20,671         | \$11,262              | \$6,751          | 231               |
| Total          | Resident Status                        | \$48,030               | \$65,941         | \$35,424              | \$19,455         | 648               |
|                | Resident                               |                        |                  |                       |                  |                   |
|                | Non-Resident                           | \$209,542              | \$313,741        | \$173,054             | \$102,002        | 3,845             |
|                | Total                                  | \$257.572              | \$379.683        | \$208.478             | \$121.456        | 4 493             |

Table 194. Federal and State Tax Impacts Generated in Alaska from Marine Recreational Fishing in 2006 (in thousands of dollars)

| Catarani                                     | Entity                               |          |         |                        | Enterprises (Corporations) |                       | Total    |
|--|--------------------------------------|----------|---------|------------------------|----------------------------|-----------------------|----------|
| Category                                     | ,                                    |          |         | Househola Expenditures | Enterprises (Corporations) | Indirect Business Tax |          |
| Transfers                                    | Enterprises (Corporations)           | \$163    |         |                        |                            |                       | \$163    |
| Enterprise Sub-Total                         | Enterprises (Corporations)           | \$163    | •       |                        |                            |                       | \$163    |
| Corporate Profits Tax                        | Federal Government Non-Defense       |          | *       |                        | \$8,831                    |                       | \$8,831  |
| Indirect Business Tax: Custom Duty           | Federal Government Non-Defense       |          |         | -                      | •                          | \$375                 |          |
| Indirect Business Tax: Excixe Tax            | Federal Government Non-Defense       |          |         |                        |                            | \$1,012               | * /-     |
| Indirect Business Tax: Fed Non Taxes         | Federal Government Non-Defense       |          |         |                        |                            | \$459                 | \$459    |
| Personal Tax: Estate and Gift Tax            | Federal Government Non-Defense       |          |         |                        |                            |                       |          |
| Personal Tax:Income Tax                      | Federal Government Non-Defense       |          |         | \$15,681               |                            |                       | \$15,681 |
| Personal Tax: Non Taxes (Fines-Fees)         | Federal Government Non-Defense       |          |         |                        |                            |                       |          |
| Social Insurance Tax-Employee Contribution   | Federal Government Non-Defense       | \$8,356  | \$1,246 |                        |                            |                       | \$9,602  |
| Social Insurance Tax-Employer Contribution   | Federal Government Non-Defense       | \$8,480  |         |                        |                            |                       | \$699    |
| Federal Non Defense Sub-Total                | Federal Government Non-Defense       | \$16,836 | \$1,246 | \$15,681               | \$8,831                    | \$1,847               | \$44,440 |
| Corporate Profit Tax                         | State/Local Government Non-Education |          |         |                        |                            |                       | \$8,239  |
| Dividends                                    | State/Local Government Non-Education |          |         |                        |                            |                       | \$4,000  |
| Indirect Business Tax: Motor Vehicle License | State/Local Government Non-Education |          |         |                        |                            | \$162                 | \$162    |
| Indirect Business Tax: Other Taxes           | State/Local Government Non-Education |          |         |                        |                            | \$321                 | \$321    |
| Indirect Business Tax: Property Tax          | State/Local Government Non-Education |          |         |                        |                            | \$6,278               | \$6,278  |
| Indirect Business Tax: S/L Non Taxes         | State/Local Government Non-Education |          |         |                        |                            | \$15,021              | \$15,021 |
| Indirect Business Tax: Sales Tax             | State/Local Government Non-Education |          |         |                        |                            | \$885                 | \$885    |
| Indirect Business Tax: Severance Tax         | State/Local Government Non-Education |          |         |                        |                            | \$7.470               | \$7,470  |
| Personal Tax: Estate and Gift Tax            | State/Local Government Non-Education |          |         |                        |                            | i                     | 1.       |
| Personal Tax: Income Tax                     | State/Local Government Non-Education |          |         | \$0                    |                            |                       | \$0      |
| Personal Tax: Motor Vehicle License          | State/Local Government Non-Education |          |         | \$241                  |                            | i.                    | \$241    |
| Personal Tax: Non Taxes (Fines-Fees)         | State/Local Government Non-Education |          |         | \$714                  |                            | i.                    | \$714    |
| Personal Tax: Other Tax (Fish/Hunt)          | State/Local Government Non-Education |          |         | \$659                  |                            |                       | \$659    |
| Personal Tax: Property Tax                   | State/Local Government Non-Education |          |         | \$107                  |                            |                       | \$107    |
|  | State/Local Government Non-Education | \$175    |         |                        |                            |                       | \$175    |
| Social Insurance Tax-Employer Contribution   | State/Local Government Non-Education | \$699    |         |                        |                            |                       | \$699    |
| State/Local Sub-Total                        | State/Local Government Non-Education | \$874    |         | \$1,721                |                            |                       | \$44,971 |
| Total  | All                                  | \$17,872 | \$1,246 | \$17,402               | \$21,070                   | \$31,984              | \$89,573 |

|                             | Expenditures by Mod  |                |  |   | nt Status   |             |
|-----------------------------|--|----------------|--|---|---|-------------|
|                             |  |                | Resid  |   | Non-Res   | ident       |
|                             |  |                | Mean Expenditure   | Standard Error                                    | Mean Expenditure  | Standard Er |
| Expenditure Type            | Expenditure Category   | Fishing Mode   | \$21.03  | 2.21  | \$61.12   | 2           |
| Trip Expenditures           | Private Transportation   | Party/Charter  |  |   |   |             |
|                             |  | Private/Rental | \$18.61  | 1.93  | \$22.79   | 9           |
|                             |  | Shore          | \$11.69  | 1.46  | \$7.49  |             |
|                             | Public Transportation  | Party/Charter  | \$0.01   | 0.01  | \$16.78   | •           |
|                             |  | Private/Rental | \$0.04   | 0.04  | \$4.49  |             |
|                             |  | Shore          | \$0.37   | 0.35  | \$6.45  |             |
|                             | Auto Rental  | Party/Charter  | \$0.00   | 0   | \$15.61   |             |
|                             |  | Private/Rental | \$0.00   | 0   |   |             |
|                             |  | Shore          | \$0.00   | 0   | \$0.93  |             |
|                             | Food from Grocery Stores   | Party/Charter  | \$11.51  | 1.28  | \$12.56   |             |
|                             | rood from Grocery Stores   | Private/Rental | \$12.96  | 0.99  | \$7.56  |             |
|                             |  |                |  | 0.84  |   |             |
|                             | Food from Doots  | Shore          | \$7.02   |   |   |             |
|                             | Food from Restaurants  | Party/Charter  | \$12.25  | 1.83  | \$18.16   |             |
|                             |  | Private/Rental | \$5.21   | 0.93  | \$7.46  |             |
|                             |  | Shore          | \$5.67   | 1   | \$2.67  |             |
|                             | Lodging  | Party/Charter  | \$7.02   | 1.81  | \$32.46   |             |
|                             |  | Private/Rental | \$4.40   | 1.29  | \$5.29  |             |
|                             |  | Shore          | \$3.86   | 1.14  | \$2.59  |             |
|                             | Boat Fuel  | Private/Rental | \$29.57  | 4.15  | \$10.08   |             |
|                             | Boat & Equipment Rental  | Party/Charter  | \$0.06   | 0.06  | \$0.00  |             |
|                             |  | Private/Rental | \$10.49  | 2.43  | \$3.60  |             |
|                             |  | Shore          | \$0.19   | 0.13  |   |             |
|                             | Charter Fees   | Party/Charter  | \$93.95  | 8.47  | \$87.76   | 2           |
|                             | Charter Crew Tips  | Party/Charter  | \$8.87   | 1.24  | \$7.04  |             |
|                             | Catch Processing   | Party/Charter  | \$0.32   | 0.17  | \$0.25  |             |
|                             | Catch i locessing  | Private/Rental | \$0.32   | 0.17  | \$0.25  |             |
|                             |  | Shore          | \$0.00   | 0   |   |             |
|                             | A 0 D 1-1  |                |  |   |   |             |
|                             | Access & Parking   | Party/Charter  | \$1.47   | 0.26  |   |             |
|                             |  | Private/Rental | \$0.90   | 0.18  |   |             |
|                             |  | Shore          | \$0.99   | 0.23  | \$0.00  |             |
|                             | Bait   | Party/Charter  | \$0.55   | 0.22  | \$0.07  |             |
|                             |  | Private/Rental | \$6.78   | 0.57  | \$1.37  |             |
|                             |  | Shore          | \$3.35   | 0.46  |   |             |
|                             | Ice  | Party/Charter  | \$2.19   | 0.39  | \$0.28  |             |
|                             |  | Private/Rental | \$1.87   | 0.2   | \$1.22  |             |
|                             |  | Shore          | \$0.74   | 0.16  | \$0.02  |             |
|                             | Tackle Used on Trip  | Party/Charter  | \$26.64  | 6.67  | \$12.94   |             |
|                             | ·  | Private/Rental | \$20.53  | 3.89  | \$8.08  |             |
|                             |  | Shore          | \$16.04  | 5.36  |   |             |
|                             | Tournament Fees  | Party/Charter  | \$3.66   | 0.41  | \$1.70  |             |
|                             | Tournament Tees  | Private/Rental | \$0.38   | 0.21  | \$0.00  |             |
|                             |  | Shore          | \$0.13   | 0.12  | \$0.21  |             |
|                             | Gifts and Souvenirs  | Party/Charter  | \$1.73   | 0.47  | \$12.38   |             |
|                             | Onto and oddvening   | Private/Rental | \$0.79   | 0.32  | \$2.38  |             |
|                             |  | Shore          | \$0.79   | 0.32  |   |             |
|                             | Trin Total   |                |  | 25.49   |   | 9           |
|                             | Trip Total   | Party/Charter  | \$191.27<br>\$112.53   | 17.12   | \$75.64   | 3           |
|                             |  | Private/Rental |  |   |   |             |
| lana and Francis difference | T11-   | Shore          | \$50.55  | 11.53   | \$23.29   | 1           |
| ipment Expenditures         | Tackle   |                | \$111.73   | 10.26   |   |             |
|                             | Rods & Reels   |                | \$229.22   | 21.45   |   |             |
|                             | Other Gear   |                | \$75.84  | 11.42   | \$12.46   |             |
|                             | Camping Equipment  | 1              | \$0.44   | 0.22  | \$0.20  |             |
|                             | Binnoculars  |                | \$0.11   | 0.06  |   | 2           |
|                             | Clothing   |                | \$64.72  | 7.01  | \$1.24  |             |
|                             | Taxidermy  |                | \$3.91   | 1.35  | \$1.73  |             |
|                             | Magazine Subscriptions   |                | \$21.46  | 2.17  | \$3.45  |             |
|                             | Club Dues  |                | \$26.28  | 5.15  | \$1.98  |             |
|                             | License Fees   |                | \$40.99  | 2.39  | \$70.20   | 1           |
|                             | New Boat Purchase  |                | \$4.79   | 2.48  |   |             |
|                             | Used Boat Purchase   |                | \$0.00   |   |   |             |
|                             | New Canoe Purchase   |                | \$8.65   | 3.99  |   |             |
|                             | Used Canoe Purchase  | 1              | \$0.26   | 0.26  |   |             |
|                             | New Accessory Purchase   | <u> </u>       | \$16.39  | 3.3   |   | 3           |
|                             | Used Accessory Purchase  | 1              | \$0.00   | 0.5   |   |             |
|                             | Boat Insurance   | 1              | \$104.47   | 15.91   |   | 1           |
|                             | Boat Maintenance   | 1              |  |   |   |             |
|                             |  | 1              | \$9.59   | 2.06  |   |             |
|                             | Boat Registration  | 1              | \$2.78   | 0.44  |   |             |
|                             | Boat Storage   |                | \$1.66   |   |   |             |
|                             |  | i              | \$0.05   | 0.04  |   |             |
|                             | Boat Purchase Fees   |                |  | 00 00   | \$0.00  |             |
|                             |  |                | \$205.38   | 86.29   | Ψ0.00   |             |
|                             | Boat Purchase Fees   |                | \$205.38<br>\$12.55  | 7.69  |   |             |
|                             | Boat Purchase Fees<br>New Vehicle Purchase   |                |  |   |   |             |
|                             | Boat Purchase Fees New Vehicle Purchase Used Vehicle Purchase  |                | \$12.55<br>\$47.91   | 7.69  | \$0.00<br>\$0.33  |             |
|                             | Boat Purchase Fees New Vehicle Purchase Used Vehicle Purchase Vehicle Insurance Vehicle Maintenance  |                | \$12.55<br>\$47.91<br>\$1.85   | 7.69<br>8.93<br>0.82                              | \$0.00<br>\$0.33<br>\$0.99  |             |
|                             | Boat Purchase Fees New Vehicle Purchase Used Vehicle Purchase Vehicle Insurance Vehicle Maintenance Vehicle Purchase Fees  |                | \$12.55<br>\$47.91<br>\$1.85<br>\$7.58                               | 7.69<br>8.93<br>0.82<br>3.03                      | \$0.00<br>\$0.33<br>\$0.99<br>\$0.00  |             |
|                             | Boat Purchase Fees New Vehicle Purchase Used Vehicle Purchase Vehicle Insurance Vehicle Maintenance Vehicle Purchase Fees New Home Purchase  |                | \$12.55<br>\$47.91<br>\$1.85<br>\$7.58<br>\$4.58                     | 7.69<br>8.93<br>0.82                              | \$0.00<br>\$0.33<br>\$0.99<br>\$0.00<br>\$0.00  |             |
|                             | Boat Purchase Fees New Vehicle Purchase Used Vehicle Purchase Vehicle Insurance Vehicle Maintenance Vehicle Purchase Fees New Home Purchase Second Home Insurance                          |                | \$12.55<br>\$47.91<br>\$1.85<br>\$7.58<br>\$4.58                     | 7.69<br>8.93<br>0.82<br>3.03<br>4.19              | \$0.00<br>\$0.33<br>\$0.99<br>\$0.00<br>\$0.00<br>\$95.65                                 | 9           |
|                             | Boat Purchase Fees New Vehicle Purchase Used Vehicle Purchase Vehicle Insurance Vehicle Maintenance Vehicle Purchase Fees New Home Purchase Second Home Insurance Second Home Maintenance  |                | \$12.55<br>\$47.91<br>\$1.85<br>\$7.58<br>\$4.58<br>\$0.00           | 7.69<br>8.93<br>0.82<br>3.03<br>4.19<br>0         | \$0.00<br>\$0.33<br>\$0.99<br>\$0.00<br>\$0.00<br>\$95.65<br>\$896.72                     | 9           |
|                             | Boat Purchase Fees New Vehicle Purchase Used Vehicle Purchase Vehicle Insurance Vehicle Maintenance Vehicle Purchase Fees New Home Purchase Second Home Insurance Second Home Property Tax |                | \$12.55<br>\$47.91<br>\$1.85<br>\$7.58<br>\$4.58<br>\$0.00<br>\$0.05 | 7.69<br>8.93<br>0.82<br>3.03<br>4.19<br>0<br>0.02 | \$0.00<br>\$0.33<br>\$0.99<br>\$0.00<br>\$0.00<br>\$95.65<br>\$886.72<br>\$0.00           | 9 86        |
|                             | Boat Purchase Fees New Vehicle Purchase Used Vehicle Purchase Vehicle Insurance Vehicle Maintenance Vehicle Purchase Fees New Home Purchase Second Home Insurance Second Home Maintenance  |                | \$12.55<br>\$47.91<br>\$1.85<br>\$7.58<br>\$4.58<br>\$0.00           | 7.69<br>8.93<br>0.82<br>3.03<br>4.19<br>0         | \$0.00<br>\$0.33<br>\$0.99<br>\$0.00<br>\$0.00<br>\$95.65<br>\$896.72<br>\$0.00<br>\$0.00 | 9           |

Table 196. Total Marine Recreational Fishing Expenditures in California by Resident Status in 2006 (in thousands of dollars)

| thousands of doll        | ,                                       |  | T                      |                        | Danisla                | t Status           |                 |                     |  |
|--------------------------|---|--|------------------------|------------------------|------------------------|--------------------|-----------------|---------------------|--|
|                          | CA                                      |  |                        | Resident               | Resider                | Non-Resident       |                 |                     |  |
|                          |   |  | Total Expenditure      | Lower Bound            | Upper Bound            | Total Expenditure  |                 | Upper Bound         |  |
| Expenditure Type         | Expenditure Category                    | Fishing Mode                                     | \$8,210                | \$6,338                | \$10,081               | \$7,740            | \$2,300         | \$13,179            |  |
| Trip Expenditures        | Private Transportation                  | Party/Charter<br>Private/Rental                  | \$12,296               | \$9,689                | \$14,904               | \$6,886            | \$1,226         | \$12,546            |  |
|                          |   | Shore  | \$23,558               | \$17,654               | \$29,462               | \$7,819            | \$1,220         | \$15,735            |  |
|                          | Public Transportation                   | Party/Charter                                    | \$5                    | \$0                    | \$12                   | \$2,125            | \$764           | \$3,487             |  |
|                          |   | Private/Rental                                   | \$26                   | \$0                    |                        | \$1,356            | \$0             | \$3,799             |  |
|                          | Auto Dontol                             | Shore  | \$737                  | \$0                    | \$2,116                | \$6,736            | \$0             | \$18,208            |  |
|                          | Auto Rental                             | Party/Charter<br>Private/Rental                  | \$0<br>\$0             | \$0<br>\$0             | \$0<br>\$0             | \$1,976<br>\$0     | \$249<br>\$0    | \$3,704<br>\$0      |  |
|                          |   | Shore  | \$0                    | \$0                    | \$0                    | \$973              | \$0             | \$3,159             |  |
|                          | Food from Grocery Stores                | Party/Charter                                    | \$4,494                | \$3,417                | \$5,570                | \$1,590            | \$266           | \$2,915             |  |
|                          |   | Private/Rental                                   | \$8,562                | \$7,179                | \$9,945                | \$2,284            | \$637           | \$3,931             |  |
|                          |   | Shore  | \$14,142               | \$10,735               | \$17,549               | \$2,308            | \$0             | \$5,885             |  |
|                          | Food from Restaurants                   | Party/Charter<br>Private/Rental                  | \$4,782<br>\$3,445     | \$3,307<br>\$2,228     | \$6,258<br>\$4,662     | \$2,299<br>\$2,253 | \$1,300<br>\$0  | \$3,299<br>\$4,720  |  |
|                          |   | Shore  | \$11,432               | \$7,446                | \$15,418               | \$2,791            | \$0             | \$7,193             |  |
|                          | Lodging                                 | Party/Charter                                    | \$2,741                | \$1,333                | \$4,148                | \$4,110            | \$2,068         | \$6,152             |  |
|                          |   | Private/Rental                                   | \$2,908                | \$1,234                | \$4,582                | \$1,597            | \$181           | \$3,014             |  |
|                          |   | Shore  | \$7,786                | \$3,278                | \$12,295               | \$2,702            | \$0             | \$7,390             |  |
|                          | Boat Fuel                               | Private/Rental                                   | \$19,541               | \$14,050               | \$25,032               | \$3,046            | \$1,081         | \$5,012             |  |
|                          | Boat & Equipment Rental                 | Party/Charter<br>Private/Rental                  | \$24<br>\$6,932        | \$3,759                | \$66<br>\$10,104       | \$0<br>\$1,089     | \$0<br>\$0      | \$0<br>\$2,276      |  |
|                          |   | Shore  | \$384                  | \$0                    | \$907                  | \$0                | \$0             | \$0                 |  |
|                          | Charter Fees                            | Party/Charter                                    | \$36,677               | \$29,258               | \$44,096               | \$11,113           | \$3,915         | \$18,311            |  |
|                          | Charter Crew Tips                       | Party/Charter                                    | \$3,463                | \$2,453                | \$4,474                | \$892              | \$555           | \$1,228             |  |
|                          | Catch Processing                        | Party/Charter                                    | \$125                  | \$0                    |                        | \$32               | \$0             |                     |  |
|                          |   | Private/Rental                                   | \$0<br>\$0             | \$0<br>\$0             | \$0<br>\$0             | \$0<br>\$0         | \$0<br>\$0      | \$0<br>\$0          |  |
|                          | Access & Parking                        | Shore<br>Party/Charter                           | \$573                  | \$366                  | \$780                  | \$198              | \$0             | \$427               |  |
|                          |   | Private/Rental                                   | \$594                  | \$364                  | \$824                  | \$401              | \$0             | \$1,102             |  |
|                          |   | Shore  | \$2,001                | \$1,094                | \$2,909                | \$0                | \$0             | \$0                 |  |
|                          | Bait                                    | Party/Charter                                    | \$214                  | \$43                   | \$386                  | \$9                | \$1             | \$17                |  |
|                          |   | Private/Rental<br>Shore                          | \$4,479<br>\$6,757     | \$3,692<br>\$4,887     | \$5,266<br>\$8,627     | \$414<br>\$108     | \$0             | \$912<br>\$289      |  |
|                          | Ice                                     | Party/Charter                                    | \$856                  | \$4,667<br>\$547       | \$1,164                | \$36               | \$10            | \$208               |  |
|                          | 100                                     | Private/Rental                                   | \$1,233                | \$963                  | \$1,503                | \$369              | \$0             | \$772               |  |
|                          |   | Shore  | \$1,495                | \$860                  | \$2,131                | \$23               | \$0             | \$67                |  |
|                          | Tackle Used on Trip                     | Party/Charter                                    | \$10,400               | \$5,199                | \$15,601               | \$1,639            | \$611           | \$2,666             |  |
|                          |   | Private/Rental                                   | \$13,568               | \$8,470                | \$18,667               | \$2,442            | \$178           | \$4,706             |  |
|                          | Tournament Fees                         | Shore<br>Party/Charter                           | \$32,316<br>\$1,428    | \$11,072<br>\$1,086    | \$53,560<br>\$1,770    | \$423<br>\$215     | \$0<br>\$122    | \$1,187<br>\$308    |  |
|                          | Tournament rees                         | Private/Rental                                   | \$250                  | \$1,000                | \$516                  | \$0                | \$122           | \$0                 |  |
|                          |   | Shore  | \$258                  | \$0                    | \$731                  | \$221              | \$0             | \$688               |  |
|                          | Gifts and Souvenirs                     | Party/Charter                                    | \$676                  | \$311                  | \$1,041                | \$1,568            | \$507           | \$2,628             |  |
|                          |   | Private/Rental                                   | \$525                  | \$106                  | \$943                  | \$718              | \$0             | \$1,913             |  |
| Equipment Expenditures   | Trip Total                              | Shore<br>Party/Charter                           | \$1,002<br>\$74,668    | \$0<br>\$53,659        | \$2,137<br>\$95,701    | \$217<br>\$35,543  | \$0<br>\$12,668 | \$748<br>\$58,449   |  |
| Equipment Expenditures   | Trip Total                              | Private/Rental                                   | \$74,359               | \$51,735               | \$97,023               | \$22,856           | \$3,303         | \$44,702            |  |
|                          |   | Shore  | \$101,869              | \$57,024               | \$147,842              | \$24,321           | \$0             | \$60,550            |  |
|                          | Mode Sub-Total                          | All  | \$250,896              | \$162,418              | \$340,566              | \$82,720           | \$15,971        | \$163,701           |  |
|                          | Tackle                                  |  | \$263,630              | \$206,533              | \$320,727              | \$3,730            | \$0             | \$8,244             |  |
|                          | Rods & Reels<br>Other Gear              |  | \$540,842<br>\$178,940 | \$422,115<br>\$121,933 | \$659,569<br>\$235,947 | \$4,806<br>\$3,327 | \$0<br>\$0      | \$10,769<br>\$7,681 |  |
|                          | Camping Equipment                       |  | \$1,028                | \$20                   | \$2,037                | \$5,527<br>\$55    | \$0             |                     |  |
|                          | Binnoculars                             |  | \$270                  | \$0                    | \$545                  | \$6,431            | \$0             | \$18,713            |  |
|                          | Clothing                                |  | \$152,699              | \$115,451              | \$189,946              | \$330              | \$0             | \$744               |  |
|                          | Taxidermy                               |  | \$9,220                | \$2,907                | \$15,532               | \$462              | \$0             | \$1,189             |  |
|                          | Magazine Subscriptions Club Dues        | <b> </b>   | \$50,636<br>\$62,016   | \$38,879<br>\$37,069   | \$62,393<br>\$86,963   | \$922<br>\$528     | \$0<br>\$0      | \$2,288<br>\$1,281  |  |
|                          | License Fees                            |  | \$96,707               | \$80,603               | \$112,811              | \$18,735           | \$0             |                     |  |
|                          | New Boat Purchase                       |  | \$11,301               | \$0                    | \$22,826               | \$0                | \$0             | \$0                 |  |
|                          | Used Boat Purchase                      |  | \$2                    | \$0                    |                        | \$578              | \$0             | \$1,728             |  |
|                          | New Canoe Purchase Used Canoe Purchase  | -  | \$20,408<br>\$619      | \$1,818<br>\$0         | \$38,997<br>\$1,833    | \$0<br>\$0         | \$0<br>\$0      |                     |  |
|                          | New Accessory Purchase                  | <b>-</b>   | \$38,669               | \$22,755               | \$1,633<br>\$54,584    | \$11,317           | \$0             |                     |  |
|                          | Used Accessory Purchase                 |  | \$0                    | \$0                    | \$0                    | \$0                | \$0             | \$0                 |  |
|                          | Boat Insurance                          |  | \$246,503              | \$167,220              | \$325,786              | \$5,347            | \$0             | \$15,035            |  |
|                          | Boat Maintenance                        | <b>.</b>   | \$22,635               | \$12,722               | \$32,549               | \$805              | \$0             |                     |  |
|                          | Boat Registration Boat Storage          | <del>                                     </del> | \$6,558<br>\$3,919     | \$4,396<br>\$0         | \$8,720<br>\$7,883     | \$1,225<br>\$1,463 | \$0<br>\$0      |                     |  |
|                          | Boat Storage Boat Purchase Fees         | <b>+</b>   | \$3,919<br>\$127       | \$0                    |                        | \$1,463            |                 |                     |  |
|                          | New Vehicle Purchase                    | <u> </u>   | \$484,597              | \$81,988               | \$887,206              | \$0                | \$0             | \$0                 |  |
|                          | Used Vehicle Purchase                   |  | \$29,610               | \$0                    | \$65,296               | \$0                | \$0             | \$0                 |  |
|                          | Vehicle Insurance                       | ļ  | \$113,054              | \$69,623               | \$156,484              | \$88               | \$0             |                     |  |
|                          | Vehicle Maintenance                     | <b></b>  | \$4,374<br>\$17,904    | \$571                  | \$8,176<br>\$32,043    | \$265              | \$0             |                     |  |
|                          | Vehicle Purchase Fees New Home Purchase | <del>                                     </del> | \$17,894<br>\$10,801   | \$3,745<br>\$0         |                        | \$0<br>\$0         | \$0<br>\$0      |                     |  |
|                          | Second Home Insurance                   | <u> </u>   | \$10,801               | \$0                    |                        | \$25,526           | \$0             |                     |  |
|                          | Second Home Maintenance                 |  | \$122                  | \$6                    | \$237                  | \$239,309          | \$0             | \$696,230           |  |
|                          | Second Home Property Tax                |  | \$92                   | \$0                    |                        | \$0                |                 |                     |  |
|                          | Second Home Purchase Fee                | <del>                                     </del> | \$6                    | \$0<br>\$0             |                        | \$0                |                 |                     |  |
|                          | Real Estate Commissions Total Annual    |  | \$69<br>\$2,367,356    | \$0<br>\$1,850,362     |                        | \$0<br>\$325,257   | \$0<br>\$0      |                     |  |
| State Total Expenditures | i otal Allita                           | i  | \$3,026,230            | \$2,028,751            | \$4,230,141            | ψ020,201           | Ψ               | ΨO-11,02-4          |  |
|                          |   | •  |                        |                        |                        |                    |                 |                     |  |

Table 197. Total Economic Impacts Generated in California from Marine Recreational Fishing Expenditures by Resident Status in 2006 (in thousands of dollars except employment is total jobs)

| CA                    | `               | Expenditures | Direct Impact | Indirect Impact | Induced Impact | Total Impact |
|-----------------------|-----------------|--------------|---------------|-----------------|----------------|--------------|
|                       | D 1 1 1 01 - 1  |              |               |                 |                |              |
| Impact Type           | Resident Status | \$2,618,252  | \$1,654,777   | \$647,982       | \$684,060      | \$2,986,819  |
| Output (\$1,000)      | Resident        |              |               |                 |                |              |
|                       | Non-Resident    | \$407,978    | \$368,540     | \$147,318       | \$196,501      | \$712,358    |
|                       | Total           | \$3,026,230  | \$2,023,316   | \$795,299       | \$880,561      | \$3,699,176  |
| Value Added (\$1,000) | Resident Status | \$2,618,252  | \$752,465     | \$373,126       | \$406,737      | \$1,532,329  |
|                       | Resident        |              |               |                 |                |              |
|                       | Non-Resident    | \$407,978    | \$182,803     | \$78,261        | \$124,924      | \$385,988    |
|                       | Total           | \$3,026,230  | \$935,268     | \$451,387       | \$531,662      | \$1,918,317  |
| Income (\$1,000)      | Resident Status | \$2,618,252  | \$563,511     | \$231,248       | \$223,129      | \$1,017,889  |
|                       | Resident        |              |               |                 |                |              |
|                       | Non-Resident    | \$407,978    | \$153,766     | \$50,065        | \$75,890       | \$279,721    |
|                       | Total           | \$3,026,230  | \$717,277     | \$281,314       | \$299,019      | \$1,297,610  |
| Employment (Jobs)     | Resident Status | \$2,618,252  | 9,418         | 3,839           | 5,044          | 18,300       |
|                       | Resident        |              |               |                 |                |              |
|                       | Non-Resident    | \$407,978    | 2,702         | 928             | 1,523          | 5,153        |
|                       | Total           | \$3,026,230  | 12,120        | 4,767           | 6,567          | 23,454       |

Table 198. Total Sales/Output Generated in California from Marine Recreational Fishing in 2006 (in thousands of dollars)

| liousanus or don | CA  | Expenditures  | Direct Impact   | Indirect Impact  | Induced Impact   | Total Impact   |
|------------------|---|---|---|--|--|--|
| Impact Type      | Impact Category   | \$66,509  | \$62,844  | \$21,120   | \$18,342   | \$102,306  |
| Trip Impacts     | Private Transportation  |   |   |  |  |  |
| ' '              | Public Transportation   | \$10,987  | \$10,987  | \$4,356  | \$5,466  | \$20,809   |
|                  | Auto Rental   | \$2,949   | \$2,949   | \$1,617  | \$1,039  | \$5,605  |
|                  | Food from Grocery Stores  | \$33,380  | \$16,830  | \$7,700  | \$6,831  | \$31,361   |
|                  | Food from Restaurants   | \$27,004  | \$27,004  | \$12,621   | \$11,369   | \$50,995   |
|                  | Lodging   | \$21,845  | \$21,845  | \$8,909  | \$8,963  | \$39,716   |
|                  | Boat Fuel   | \$22,587  | \$21,343  | \$7,173  | \$6,228  | \$34,744   |
|                  | Boat & Equipment Rental   | \$8,428   | \$8,428   | \$3,205  | \$3,470  | \$15,102   |
|                  | Charter Fees  | \$47,790  | \$47,790  | \$18,174   | \$19,676   | \$85,641   |
|                  | Charter Crew Tips   | \$4,355   | \$4,355   | \$1,656  | \$1,793  | \$7,805  |
|                  | Catch Processing  | \$158   | \$158   | \$60   | \$65   | \$282  |
|                  | Access & Parking  | \$3,768   | \$3,768   | \$1,553  | \$1,515  | \$6,836  |
|                  | Bait  | \$11,980  | \$5,387   | \$2,226  | \$2,766  | \$10,379   |
|                  | Ice   | \$4,012   | \$2,098   | \$912  | \$851  | \$3,861  |
|                  | Tackle Used on Trip   | \$60,788  | \$33,735  | \$12,547   | \$16,005   | \$62,287   |
|                  | Tournament Fees   | \$2,371   | \$2,371   | \$902  | \$976  | \$4,250  |
|                  | Gifts and Souvenirs   | \$4,706   | \$1,833   | \$459  | \$1,005  | \$3,297  |
|                  | Trip Total  | \$333,616   | \$273,724   | \$105,191  | \$106,361  | \$485,276  |
| Durable Impacts  | Tackle  | \$267,360   | \$148,373   | \$66,766   | \$59,782   | \$274,921  |
|                  | Rods & Reels  | \$545,648   | \$302,811   | \$136,261  | \$122,007  | \$561,079  |
|                  | Other Gear  | \$182,266   | \$101,150   | \$45,516   | \$40,755   | \$187,421  |
|                  | Camping Equipment   | \$1,083   | \$524   | \$223  | \$191  | \$938  |
|                  | Binnoculars   | \$6,700   | \$5,575   | \$2,072  | \$2,229  | \$9,875  |
|                  | Clothing  | \$153,029   | \$107,754   | \$43,972   | \$45,193   | \$196,918  |
|                  | Taxidermy   | \$9,681   | \$9,681   | \$4,106  | \$5,366  | \$19,153   |
|                  | Magazine Subscriptions  | \$51,558  | \$22,627  | \$9,372  | \$8,883  | \$40,882   |
|                  | Club Dues   | \$62,543  | \$62,543  | \$23,785   | \$25,746   | \$112,074  |
|                  | License Fees  | \$115,442   | \$96,707  | \$0  | \$108,861  | \$205,568  |
|                  | New Boat Purchase   | \$11,301  | \$3,179   | \$1,153  | \$1,497  | \$5,829  |
|                  | Used Boat Purchase  | \$580   | \$580   | \$191  | \$296  | \$1,067  |
|                  | New Canoe Purchase  | \$20,408  | \$5,741   | \$2,081  | \$2,704  | \$10,526   |
|                  | Used Canoe Purchase   | \$619   | \$619   | \$204  | \$316  | \$1,139  |
|                  | New Accessory Purchase  | \$49,986  | \$34,975  | \$18,763   | \$16,133   | \$69,871   |
|                  | Used Accessory Purchase   | \$0   | \$0   | \$0  | \$0  | \$0  |
|                  | Boat Insurance  | \$251,851   | \$251,851   | \$113,202  | \$104,224  | \$469,276  |
|                  | Boat Maintenance  | \$23,440  | \$6,594   | \$2,307  | \$1,942  | \$10,843   |
|                  |   | Ψ <b>2</b> 0, <del>11</del> 0   | ψ0,007  | Ψ2,001   |  |  |
|                  | Boat Registration   | \$7,783   | \$6,558   | \$0  | \$7,301  | \$13,859   |
|                  | Boat Registration Boat Storage  |   |   |  |  | \$13,859<br>\$10,304   |
|                  |   | \$7,783<br>\$5,382<br>\$136   | \$6,558   | \$0<br>\$2,991<br>\$47   | \$7,301  |  |
|                  | Boat Storage  | \$7,783<br>\$5,382<br>\$136<br>\$484,597  | \$6,558<br>\$5,382<br>\$136<br>\$135,013  | \$0<br>\$2,991   | \$7,301<br>\$1,931   | \$10,304<br>\$249<br>\$195,729   |
|                  | Boat Storage<br>Boat Purchase Fees  | \$7,783<br>\$5,382<br>\$136   | \$6,558<br>\$5,382<br>\$136   | \$0<br>\$2,991<br>\$47   | \$7,301<br>\$1,931<br>\$67   | \$10,304<br>\$249  |
|                  | Boat Storage Boat Purchase Fees New Vehicle Purchase  | \$7,783<br>\$5,382<br>\$136<br>\$484,597  | \$6,558<br>\$5,382<br>\$136<br>\$135,013  | \$0<br>\$2,991<br>\$47<br>\$39,350   | \$7,301<br>\$1,931<br>\$67<br>\$21,366   | \$10,304<br>\$249<br>\$195,729   |
|                  | Boat Storage Boat Purchase Fees New Vehicle Purchase Used Vehicle Purchase  | \$7,783<br>\$5,382<br>\$136<br>\$484,597<br>\$29,610  | \$6,558<br>\$5,382<br>\$136<br>\$135,013<br>\$29,610  | \$0<br>\$2,991<br>\$47<br>\$39,350<br>\$9,765  | \$7,301<br>\$1,931<br>\$67<br>\$21,366<br>\$15,090   | \$10,304<br>\$249<br>\$195,729<br>\$54,466   |
|                  | Boat Storage Boat Purchase Fees New Vehicle Purchase Used Vehicle Purchase Vehicle Insurance Vehicle Maintenance Vehicle Purchase Fees  | \$7,783<br>\$5,382<br>\$136<br>\$484,597<br>\$29,610<br>\$113,142   | \$6,558<br>\$5,382<br>\$136<br>\$135,013<br>\$29,610<br>\$113,142<br>\$4,639<br>\$17,894  | \$0<br>\$2,991<br>\$47<br>\$39,350<br>\$9,765<br>\$50,855<br>\$1,263<br>\$6,155                                    | \$7,301<br>\$1,931<br>\$67<br>\$21,366<br>\$15,090<br>\$46,821   | \$10,304<br>\$249<br>\$195,729<br>\$54,466<br>\$210,819  |
|                  | Boat Storage Boat Purchase Fees New Vehicle Purchase Used Vehicle Purchase Vehicle Insurance Vehicle Maintenance  | \$7,783<br>\$5,382<br>\$136<br>\$484,597<br>\$29,610<br>\$113,142<br>\$4,639<br>\$17,894<br>\$10,801                                  | \$6,558<br>\$5,382<br>\$136<br>\$135,013<br>\$29,610<br>\$113,142<br>\$4,639<br>\$17,894<br>\$10,801                                  | \$0<br>\$2,991<br>\$47<br>\$39,350<br>\$9,765<br>\$50,855<br>\$1,263<br>\$6,155<br>\$4,603                         | \$7,301<br>\$1,931<br>\$67<br>\$21,366<br>\$15,090<br>\$46,821<br>\$1,971<br>\$8,805<br>\$4,870                          | \$10,304<br>\$249<br>\$195,729<br>\$54,466<br>\$210,819<br>\$7,873<br>\$32,853<br>\$20,274                                   |
|                  | Boat Storage Boat Purchase Fees New Vehicle Purchase Used Vehicle Purchase Vehicle Insurance Vehicle Maintenance Vehicle Purchase Fees New Home Purchase Second Home Insurance  | \$7,783<br>\$5,382<br>\$136<br>\$484,597<br>\$29,610<br>\$113,142<br>\$4,639<br>\$17,894<br>\$10,801<br>\$25,536                      | \$6,558<br>\$5,382<br>\$136<br>\$135,013<br>\$29,610<br>\$113,142<br>\$4,639<br>\$17,894<br>\$10,801<br>\$25,536                      | \$0<br>\$2,991<br>\$39,350<br>\$9,765<br>\$50,855<br>\$1,263<br>\$6,155<br>\$4,603<br>\$11,478                     | \$7,301<br>\$1,931<br>\$67<br>\$21,366<br>\$15,090<br>\$46,821<br>\$1,971<br>\$8,805<br>\$4,870<br>\$10,575              | \$10,304<br>\$249<br>\$195,729<br>\$54,466<br>\$210,819<br>\$7,873<br>\$32,853<br>\$20,274<br>\$47,589                       |
|                  | Boat Storage Boat Purchase Fees New Vehicle Purchase Used Vehicle Purchase Vehicle Insurance Vehicle Maintenance Vehicle Purchase Fees New Home Purchase  | \$7,783<br>\$5,382<br>\$136<br>\$484,597<br>\$29,610<br>\$113,142<br>\$4,639<br>\$17,894<br>\$10,801                                  | \$6,558<br>\$5,382<br>\$136<br>\$135,013<br>\$29,610<br>\$113,142<br>\$4,639<br>\$17,894<br>\$10,801                                  | \$0<br>\$2,991<br>\$47<br>\$39,350<br>\$9,765<br>\$50,855<br>\$1,263<br>\$6,155<br>\$4,603                         | \$7,301<br>\$1,931<br>\$67<br>\$21,366<br>\$15,090<br>\$46,821<br>\$1,971<br>\$8,805<br>\$4,870                          | \$10,304<br>\$249<br>\$195,729<br>\$54,466<br>\$210,819<br>\$7,873<br>\$32,853<br>\$20,274<br>\$47,589<br>\$442,286          |
|                  | Boat Storage Boat Purchase Fees New Vehicle Purchase Used Vehicle Purchase Vehicle Insurance Vehicle Maintenance Vehicle Purchase Fees New Home Purchase Second Home Insurance  | \$7,783<br>\$5,382<br>\$136<br>\$484,597<br>\$29,610<br>\$113,142<br>\$4,639<br>\$17,894<br>\$10,801<br>\$25,536                      | \$6,558<br>\$5,382<br>\$136<br>\$135,013<br>\$29,610<br>\$113,142<br>\$4,639<br>\$17,894<br>\$10,801<br>\$25,536                      | \$0<br>\$2,991<br>\$39,350<br>\$9,765<br>\$50,855<br>\$1,263<br>\$6,155<br>\$4,603<br>\$11,478<br>\$93,597         | \$7,301<br>\$1,931<br>\$67<br>\$21,366<br>\$15,090<br>\$46,821<br>\$1,971<br>\$8,805<br>\$4,870<br>\$10,575              | \$10,304<br>\$249<br>\$195,729<br>\$54,466<br>\$210,819<br>\$7,873<br>\$32,853<br>\$20,274<br>\$47,589<br>\$442,286          |
|                  | Boat Storage Boat Purchase Fees New Vehicle Purchase Used Vehicle Purchase Vehicle Insurance Vehicle Maintenance Vehicle Purchase Fees New Home Purchase Second Home Insurance  | \$7,783<br>\$5,382<br>\$136<br>\$484,597<br>\$29,610<br>\$113,142<br>\$4,639<br>\$17,894<br>\$10,801<br>\$25,536<br>\$239,431<br>\$92 | \$6,558<br>\$5,382<br>\$136<br>\$135,013<br>\$29,610<br>\$113,142<br>\$4,639<br>\$17,894<br>\$10,801<br>\$25,536<br>\$239,431<br>\$92 | \$0<br>\$2,991<br>\$47<br>\$39,350<br>\$9,765<br>\$50,855<br>\$1,263<br>\$6,155<br>\$4,603<br>\$11,478<br>\$93,597 | \$7,301<br>\$1,931<br>\$67<br>\$21,366<br>\$15,090<br>\$46,821<br>\$1,971<br>\$8,805<br>\$4,870<br>\$10,575<br>\$109,258 | \$10,304<br>\$249<br>\$195,729<br>\$54,466<br>\$210,819<br>\$7,873<br>\$32,853<br>\$20,274<br>\$47,589<br>\$442,286<br>\$104 |
|                  | Boat Storage Boat Purchase Fees New Vehicle Purchase Used Vehicle Purchase Vehicle Insurance Vehicle Maintenance Vehicle Purchase Fees New Home Purchase Second Home Insurance Second Home Maintenance Second Home Property Tax | \$7,783<br>\$5,382<br>\$136<br>\$484,597<br>\$29,610<br>\$113,142<br>\$4,639<br>\$17,894<br>\$10,801<br>\$25,536<br>\$239,431         | \$6,558<br>\$5,382<br>\$136<br>\$135,013<br>\$29,610<br>\$113,142<br>\$4,639<br>\$17,894<br>\$10,801<br>\$25,536<br>\$239,431         | \$0<br>\$2,991<br>\$39,350<br>\$9,765<br>\$50,855<br>\$1,263<br>\$6,155<br>\$4,603<br>\$11,478<br>\$93,597         | \$7,301<br>\$1,931<br>\$67<br>\$21,366<br>\$15,090<br>\$46,821<br>\$1,971<br>\$8,805<br>\$4,870<br>\$10,575<br>\$109,258 | \$10,304<br>\$249<br>\$195,729<br>\$54,466<br>\$210,819<br>\$7,873<br>\$32,853<br>\$20,274<br>\$47,589<br>\$442,286          |
|                  | Boat Storage Boat Purchase Fees New Vehicle Purchase Used Vehicle Purchase Vehicle Insurance Vehicle Maintenance Vehicle Purchase Fees New Home Purchase Second Home Insurance Second Home Purchase Second Home Purchase Fee    | \$7,783<br>\$5,382<br>\$136<br>\$484,597<br>\$29,610<br>\$113,142<br>\$4,639<br>\$17,894<br>\$10,801<br>\$25,536<br>\$239,431<br>\$92 | \$6,558<br>\$5,382<br>\$136<br>\$135,013<br>\$29,610<br>\$113,142<br>\$4,639<br>\$17,894<br>\$10,801<br>\$25,536<br>\$239,431<br>\$92 | \$0<br>\$2,991<br>\$47<br>\$39,350<br>\$9,765<br>\$50,855<br>\$1,263<br>\$6,155<br>\$4,603<br>\$11,478<br>\$93,597 | \$7,301<br>\$1,931<br>\$67<br>\$21,366<br>\$15,090<br>\$46,821<br>\$1,971<br>\$8,805<br>\$4,870<br>\$10,575<br>\$109,258 | \$10,304<br>\$249<br>\$195,729<br>\$54,466<br>\$210,819<br>\$7,873<br>\$32,853<br>\$20,274<br>\$47,589<br>\$442,286<br>\$104 |

Table 199. Total Value-Added Generated in California from Marine Recreational Fishing in 2006 (in thousands of dollars)

|                 | CA                       | Expenditures | Direct Impact | Indirect Impact | Induced Impact | Total Impact |
|-----------------|--------------------------|--------------|---------------|-----------------|----------------|--------------|
| Impact Type     | Impact Category          | \$66,509     | \$28,351      | \$10,607        | \$10,906       | \$49,864     |
| Trip Impacts    | Private Transportation   | 1            |               |                 |                |              |
| ' '             | Public Transportation    | \$10,987     | \$6,499       | \$2,181         | \$3,250        | \$11,930     |
|                 | Auto Rental              | \$2,949      | \$1,251       | \$842           | \$618          | \$2,711      |
|                 | Food from Grocery Stores | \$33,380     | \$8,841       | \$3,841         | \$4,061        | \$16,744     |
|                 | Food from Restaurants    | \$27,004     | \$13,768      | \$6,060         | \$6,760        | \$26,588     |
|                 | Lodging                  | \$21,845     | \$13,111      | \$4,989         | \$5,329        | \$23,430     |
|                 | Boat Fuel                | \$22,587     | \$9,628       | \$3,602         | \$3,703        | \$16,934     |
|                 | Boat & Equipment Rental  | \$8,428      | \$5,128       | \$1,804         | \$2,063        | \$8,995      |
|                 | Charter Fees             | \$47,790     | \$29,081      | \$10,229        | \$11,699       | \$51,009     |
|                 | Charter Crew Tips        | \$4,355      | \$2,650       | \$932           | \$1,066        | \$4,649      |
|                 | Catch Processing         | \$158        | \$96          | \$34            | \$39           | \$168        |
|                 | Access & Parking         | \$3,768      | \$2,106       | \$880           | \$901          | \$3,887      |
|                 | Bait                     | \$11,980     | \$3,214       | \$1,163         | \$1,644        | \$6,022      |
|                 | Ice                      | \$4,012      | \$1,114       | \$489           | \$506          | \$2,110      |
|                 | Tackle Used on Trip      | \$60,788     | \$21,069      | \$7,146         | \$9,517        | \$37,732     |
|                 | Tournament Fees          | \$2,371      | \$1,443       | \$508           | \$581          | \$2,531      |
|                 | Gifts and Souvenirs      | \$4,706      | \$1,376       |                 | \$598          | \$2,237      |
|                 | Trip Total               | \$333,616    |               |                 | \$63,241       | \$267,542    |
| Durable Impacts | Tackle                   | \$267,360    | \$54,417      | \$35,341        | \$35,546       | \$125,304    |
|                 | Rods & Reels             | \$545,648    | \$111,058     | \$72,127        | \$72,544       | \$255,730    |
|                 | Other Gear               | \$182,266    | \$37,098      | \$24,093        | \$24,233       | \$85,423     |
|                 | Camping Equipment        | \$1,083      | \$169         | \$116           | \$114          | \$399        |
|                 | Binnoculars              | \$6,700      | \$3,155       | \$1,110         | \$1,325        | \$5,591      |
|                 | Clothing                 | \$153,029    | \$45,257      | \$23,981        | \$26,871       | \$96,109     |
|                 | Taxidermy                | \$9,681      | \$5,533       | \$2,559         | \$3,190        | \$11,282     |
|                 | Magazine Subscriptions   | \$51,558     | \$10,583      | \$5,045         | \$5,282        | \$20,910     |
|                 | Club Dues                | \$62,543     | \$38,059      | \$13,386        | \$15,309       | \$66,753     |
|                 | License Fees             | \$115,442    | \$115,442     | \$0             | \$72,323       | \$187,765    |
|                 | New Boat Purchase        | \$11,301     | \$1,981       | \$654           | \$890          | \$3,525      |
|                 | Used Boat Purchase       | \$580        | \$390         | \$110           | \$176          | \$676        |
|                 | New Canoe Purchase       | \$20,408     | \$3,578       | \$1,181         | \$1,608        | \$6,366      |
|                 | Used Canoe Purchase      | \$619        | \$416         | \$117           | \$188          | \$721        |
|                 | New Accessory Purchase   | \$49,986     | \$17,020      | \$9,163         | \$9,593        | \$35,776     |
|                 | Used Accessory Purchase  | \$0          | \$0           |                 | \$0            | \$0          |
|                 | Boat Insurance           | \$251,851    | \$114,279     | \$80,202        | \$61,971       | \$256,452    |
|                 | Boat Maintenance         | \$23,440     | \$2,058       |                 | \$1,155        | \$4,329      |
|                 | Boat Registration        | \$7,783      | \$7,783       | \$0             | \$4,838        | \$12,621     |
|                 | Boat Storage             | \$5,382      | \$1,805       | \$1,732         | \$1,148        | \$4,685      |
|                 | Boat Purchase Fees       | \$136        | \$89          | \$28            | \$40           | \$157        |
| 1               | New Vehicle Purchase     | \$484,597    | \$16,930      |                 | \$12,704       | \$49,069     |
| 1               | Used Vehicle Purchase    | \$29,610     | \$19,888      |                 | \$8,973        | \$34,474     |
|                 | Vehicle Insurance        | \$113,142    | \$51,339      | \$36,030        |                | \$115,209    |
|                 | Vehicle Maintenance      | \$4,639      | \$2,391       | \$701           | \$1,172        | \$4,264      |
| 1               | Vehicle Purchase Fees    | \$17,894     | \$11,784      | \$3,635         | \$5,235        | \$20,654     |
| 1               | New Home Purchase        | \$10,801     | \$4,472       | \$2,548         | \$2,896        | \$9,916      |
| 1               | Second Home Insurance    | \$25,536     | \$11,587      | \$8,132         | \$6,288        | \$26,007     |
|                 | Second Home Maintenance  | \$239,431    | \$97,841      | \$47,642        | \$64,960       | \$210,443    |
|                 | Second Home Property Tax | \$92         | \$82          | \$5             | \$2            | \$89         |
|                 | Second Home Purchase Fee | \$6          | \$5           | \$0             |                | \$6          |
|                 | Real Estate Commissions  | \$69         | \$48          | \$12            | \$10           | \$70         |
|                 | Total Annual             | \$2,692,613  |               | . ,             | \$468,421      | \$1,650,775  |
| Total           |                          | \$3,026,230  | \$935,268     | \$451,387       | \$531,662      | \$1,918,317  |

Table 200. Total Income Generated in California from Marine Recreational Fishing in 2006 (in thousands of dollars)

| donars)         |   | 1           |                    |                     |                    |                       |
|-----------------|---|-------------|--------------------|---------------------|--------------------|-----------------------|
|                 | CA                                      |             |                    |                     | Induced Impact     |                       |
| Impact Type     | Impact Category                         | \$66,509    | \$14,672           | \$6,454             | \$5,983            | \$27,109              |
| Trip Impacts    | Private Transportation                  |             |                    | <u>.</u>            | •                  |                       |
|                 | Public Transportation                   | \$10,987    | \$4,849            | \$1,479             | \$1,783            | \$8,111               |
|                 | Auto Rental                             | \$2,949     | \$659              | \$544               | \$339              | \$1,542               |
|                 | Food from Grocery Stores                | \$33,380    | \$5,491            | \$2,420             |                    | \$10,140              |
|                 | Food from Restaurants                   | \$27,004    | \$9,697            | \$3,546             |                    | \$16,951              |
|                 | Lodging                                 | \$21,845    | \$7,378            | \$3,046             | \$2,924            | \$13,348              |
|                 | Boat Fuel                               | \$22,587    | \$4,983            | \$2,192             | \$2,032            | \$9,206               |
|                 | Boat & Equipment Rental                 | \$8,428     | \$2,883            | \$1,159             | \$1,132            | \$5,173               |
|                 | Charter Fees                            | \$47,790    | \$16,347           | \$6,572             | \$6,418            | \$29,337              |
|                 | Charter Crew Tips                       | \$4,355     | \$1,490            | \$599               | \$585              | \$2,674               |
|                 | Catch Processing                        | \$158       | \$54               | \$22                | \$21               | \$97                  |
|                 | Access & Parking                        | \$3,768     | \$1,174            | \$588               | \$494              | \$2,256               |
|                 | Bait                                    | \$11,980    | \$2,436            |                     |                    | \$4,098               |
|                 | Ice                                     | \$4,012     | \$685              | \$301               | \$278              | \$1,263               |
|                 | Tackle Used on Trip                     | \$60,788    | \$14,136           |                     | \$5,221            | \$23,881              |
|                 | Tournament Fees                         | \$2,371     | \$811              | \$326               | \$318              | \$1,456               |
| 1               | Gifts and Souvenirs                     | \$4,706     | \$990              | \$165               | \$328              | \$1,483               |
|                 | Trip Total                              | \$333,616   |                    |                     | \$34,693           | \$158,127             |
| Durable Impacts | Tackle                                  | \$267,360   | \$45,946           |                     | \$19,500           | \$88,448              |
|                 | Rods & Reels                            | \$545,648   | \$93,770           |                     | \$39,797           | \$180,511             |
|                 | Other Gear                              | \$182,266   | \$31,322           | \$15,681            | \$13,294           | \$60,297              |
|                 | Camping Equipment                       | \$1,083     | \$149              | \$74                | \$62               | \$285                 |
|                 | Binnoculars                             | \$6,700     |                    | \$750               | · ·                | \$3,303               |
|                 | Clothing                                | \$153,029   | \$37,707           | \$14,902            | \$14,741           | \$67,350              |
|                 | Taxidermy                               | \$9,681     | \$4,771            | \$1,423             | \$1,750            | \$7,943               |
|                 | Magazine Subscriptions                  | \$51,558    | \$7,141            | \$3,191             | \$2,897            | \$13,230              |
|                 | Club Dues                               | \$62,543    | \$21,394           | \$8,600             |                    | \$38,392              |
|                 | License Fees                            | \$115,442   | \$105,865          | \$0                 | \$46,579           | \$152,443             |
|                 | New Boat Purchase                       | \$11,301    | \$1,328            | \$410               | \$488              | \$2,227               |
|                 | Used Boat Purchase                      | \$580       | \$275              |                     | \$97               | \$440                 |
|                 | New Canoe Purchase                      | \$20,408    | \$2,398            |                     | \$882              | \$4,021               |
|                 | Used Canoe Purchase                     | \$619       | \$293              |                     | \$103              | \$469                 |
|                 | New Accessory Purchase                  | \$49,986    | \$12,660           | \$6,134             | \$5,262            | \$24,057              |
|                 | Used Accessory Purchase                 | \$0         | \$0                |                     | \$0                | \$0                   |
|                 | Boat Insurance                          | \$251,851   | \$76,287           | \$45,247            | \$33,996           | \$155,531             |
|                 | Boat Maintenance                        | \$23,440    | \$1,549            | \$722               | \$633              | \$2,904               |
|                 | Boat Registration                       | \$7,783     | \$7,137            | \$0                 | \$3,105            | \$10,243              |
|                 | Boat Storage                            | \$5,382     | \$935              | \$1,293             | \$630              | \$2,858               |
| 1               | Boat Purchase Fees                      | \$136       | \$59               | \$1,293             | \$22               | \$100                 |
| 1               | New Vehicle Purchase                    | \$484,597   | \$11,965           | \$12,952            | \$6,969            | \$31,886              |
|                 | Used Vehicle Purchase                   | \$29,610    | \$14,018           |                     | \$4,922            | \$22,443              |
|                 | Vehicle Insurance                       | \$113,142   | \$34,272           | \$20,327            | \$15,272           | \$69,871              |
|                 | Vehicle Maintenance                     | \$4,639     | \$1,828            | \$434               | \$643              | \$2,905               |
|                 |   | \$17,894    | \$7,714            | \$2,557             |                    | \$13,143              |
| 1               | Vehicle Purchase Fees New Home Purchase |             |                    |                     | \$2,872<br>\$1,590 |                       |
|                 |   | \$10,801    | \$3,894<br>\$7,725 | \$1,707<br>\$4,500  | \$1,589<br>\$2,450 | \$7,189               |
|                 | Second Home Insurance                   | \$25,536    | \$7,735            | \$4,588<br>\$31,360 | \$3,450            | \$15,772<br>\$161,101 |
|                 | Second Home Maintenance                 | \$239,431   | \$94,292           | \$31,260            | \$35,639           | \$161,191             |
|                 | Second Home Property Tax                | \$92        | \$0                | \$3                 | \$1                | \$4                   |
|                 | Second Home Purchase Fee                | \$6         | \$0                |                     |                    | \$0                   |
|                 | Real Estate Commissions                 | \$69        | \$11               | \$7                 | \$5                | \$24                  |
|                 | Total Annual                            | \$2,692,613 |                    | \$246,617           | \$264,325          | \$1,139,483           |
| Total           |   | \$3,026,230 | \$717,277          | \$281,314           | \$299,019          | \$1,297,610           |

Table 201. Total Employment Generated in California from Marine Recreational Fishing in 2006 (employment is total jobs, expenditures are inn thousands of dollars)

|                 | otal jobs, expenditures are |                     |          | Indirect Impact | Induced Impact | Total Impact |
|-----------------|-----------------------------|---------------------|----------|-----------------|----------------|--------------|
| Impact Type     | Impact Category             | \$66,509            |          | 109             | 135            |              |
| Trip Impacts    | Private Transportation      |                     |          |                 |                |              |
| • •             | Public Transportation       | \$10,987            | 150      | 26              | 40             | 216          |
|                 | Auto Rental                 | \$2,949             | 17       | 11              | 8              | 36           |
|                 | Food from Grocery Stores    | \$33,380            |          | 47              | 50             |              |
|                 | Food from Restaurants       | \$27,004            | 487      | 72              | 84             | 643          |
|                 | Lodging                     | \$21,845            | 225      | 59              | 66             |              |
|                 | Boat Fuel                   | \$22,587            | 78       | 37              | 46             | 161          |
|                 | Boat & Equipment Rental     | \$8,428             | 101      | 23              | 26             |              |
|                 | Charter Fees                | \$47,790            | 570      | 129             | 145            | 845          |
|                 | Charter Crew Tips           | \$4,355             | 52       | 12              | 13             |              |
|                 | Catch Processing            | \$158               | 2        | 0               | 0              | 3            |
|                 | Access & Parking            | \$3,768             | 38       | 11              | 11             | 60           |
|                 | Bait                        | \$11,980            | 76       | 14              | 20             | 110          |
|                 | Ice                         | \$4,012             | 15       | 5               | 6              | 27           |
|                 | Tackle Used on Trip         | \$60,788            | 468      | 84              | 118            | 670          |
|                 | Tournament Fees             | \$2,371             | 28       | 6               | 7              | 42           |
|                 | Gifts and Souvenirs         | \$4,706             | 43       | 3               | 7              | 53           |
|                 | Trip Total                  | \$333,616           | 2,705    | 648             | 784            | 4,138        |
| Durable Impacts | Tackle                      | \$267,360           | 634      | 384             | 441            | 1,459        |
| Durable Impacts | Rods & Reels                | \$545,648           | 1,293    | 784             | 900            |              |
|                 | Other Gear                  |                     | 432      | 262             | 301            | 995          |
|                 |                             | \$182,266           |          | 202             | 301            |              |
|                 | Camping Equipment           | \$1,083             | 22       | 12              | 16             | 51           |
|                 | Binnoculars                 | \$6,700             |          | 12              |                |              |
|                 | Clothing                    | \$153,029           | 755      | 259             | 333            | 1,347        |
|                 | Taxidermy                   | \$9,681<br>\$51,558 | 73<br>89 | 43<br>53        | 40<br>65       |              |
|                 | Magazine Subscriptions      |                     |          |                 |                | -            |
|                 | Club Dues                   | \$62,543            | 746      |                 | 190            |              |
|                 | License Fees                | \$115,442           | 1,282    | 0               | 873            | 2,155        |
|                 | New Boat Purchase           | \$11,301            | 55       | 8               | 11             | 74           |
|                 | Used Boat Purchase          | \$580               | 5        |                 | 2              | 8            |
|                 | New Canoe Purchase          | \$20,408            | 100      |                 | 20             | 133          |
|                 | Used Canoe Purchase         | \$619               | 5        | 1               | 2              | 550          |
|                 | New Accessory Purchase      | \$49,986            | 344      | 96              | 119            | 559          |
|                 | Used Accessory Purchase     | \$0                 | 0        |                 | 0              | 0.000        |
|                 | Boat Insurance              | \$251,851           | 890      | 650             | 768            |              |
|                 | Boat Maintenance            | \$23,440            | 28       | 12              | 14             | 54           |
|                 | Boat Registration           | \$7,783             | 86       | 0               | 58             |              |
|                 | Boat Storage                | \$5,382             | 9        | 18              | 14             | 42           |
|                 | Boat Purchase Fees          | \$136               | 1        | 0               | 0              | 2            |
|                 | New Vehicle Purchase        | \$484,597           | 129      | 223             | 158            | 510          |
|                 | Used Vehicle Purchase       | \$29,610            |          |                 | 111            | 415          |
|                 | Vehicle Insurance           | \$113,142           | 400      |                 | 345            |              |
|                 | Vehicle Maintenance         | \$4,639             | 50       | -               | 15             |              |
|                 | Vehicle Purchase Fees       | \$17,894            | 88       |                 | 65             |              |
|                 | New Home Purchase           | \$10,801            | 62       |                 | 36             |              |
|                 | Second Home Insurance       | \$25,536            |          |                 | 78             |              |
|                 | Second Home Maintenance     | \$239,431           | 1,503    |                 | 806            |              |
|                 | Second Home Property Tax    | \$92                | 0        |                 |                |              |
|                 | Second Home Purchase Fee    | \$6                 | 0        |                 | 0              |              |
|                 | Real Estate Commissions     | \$69                | 0        |                 | 0              |              |
|                 | Total Annual                | \$2,692,613         |          |                 | 5,783          | 19,316       |
| Total           |                             | \$3,026,230         | 12,120   | 4,767           | 6,567          | 23,454       |

Table 202. Total Economic Impacts Generated in California from Marine Recreational Fishing Trip Expenditures by Resident Status and Mode in 2006 (in thousands of dollars except employment is total jobs)

| C              | Α               | Expenditures (\$1,000) | Output (\$1,000) | Value Added (\$1,000) | Income (\$1,000) | Employment (Jobs) |
|----------------|-----------------|------------------------|------------------|-----------------------|------------------|-------------------|
| Fishing Mode   | Resident Status | \$74,668               | \$118,806        | \$68,513              | \$39,984         | 1,123             |
| Party/Charter  | Resident        |                        |                  |                       |                  |                   |
|                | Non-Resident    | \$35,543               | \$58,138         | \$32,469              | \$18,989         | 508               |
|                | Total           | \$110,210              | \$176,944        | \$100,982             | \$58,974         | 1,631             |
| Private/Rental | Resident Status | \$74,359               | \$102,141        | \$54,551              | \$31,716         | 754               |
|                | Resident        |                        |                  |                       |                  |                   |
|                | Non-Resident    | \$22,856               | \$33,554         | \$17,834              | \$10,487         | 259               |
|                | Total           | \$97,215               | \$135,694        | \$72,385              | \$42,203         | 1,013             |
| Shore          | Resident Status | \$101,869              | \$132,551        | \$72,630              | \$43,761         | 1,157             |
|                | Resident        |                        |                  |                       |                  |                   |
|                | Non-Resident    | \$24,321               | \$40,087         | \$21,545              | \$13,189         | 338               |
|                | Total           | \$126,191              | \$172,638        | \$94,175              | \$56,950         | 1,494             |
| Total          | Resident Status | \$250,896              | \$353,498        | \$195,694             | \$115,461        | 3,033             |
|                | Resident        |                        |                  |                       |                  |                   |
|                | Non-Resident    | \$82,720               | \$131,779        | \$71,848              | \$42,665         | 1,104             |
|                | Total           | \$333.616              | \$485.276        | \$267.542             | \$158.127        | 4.138             |

Table 203. Federal and State Tax Impacts Generated in California from Marine Recreational Fishing in 2006 (in thousands of dollars)

|  | able 205. Federal and State Tax Impacts Generated in Camorina from Marine Recreational Fishing in 2000 (in thousands of donars) |           |         |                        |                            |                       |           |
|--|---|-----------|---------|------------------------|----------------------------|-----------------------|-----------|
| Category                                     | Entity  |           |         | Household Expenditures | Enterprises (Corporations) | Indirect Business Tax | Total     |
| Transfers                                    | Enterprises (Corporations)  | \$1,116   |         |                        |                            |                       | \$1,116   |
| Enterprise Sub-Total                         | Enterprises (Corporations)  | \$1,116   |         |                        |                            |                       | \$1,116   |
| Corporate Profits Tax                        | Federal Government Non-Defense  |           |         |                        | \$44,535                   |                       | \$44,535  |
| Indirect Business Tax: Custom Duty           | Federal Government Non-Defense  |           | •       |                        |                            | \$4,180               | \$4,180   |
| Indirect Business Tax: Excixe Tax            | Federal Government Non-Defense  |           |         |                        |                            | \$11,268              | \$11,268  |
|  | Federal Government Non-Defense  |           |         |                        |                            | \$5,108               | \$5,108   |
| Personal Tax: Estate and Gift Tax            | Federal Government Non-Defense  |           |         |                        |                            |                       |           |
| Personal Tax:Income Tax                      | Federal Government Non-Defense  |           |         | \$111,737              |                            |                       | \$111,737 |
| Personal Tax: Non Taxes (Fines-Fees)         | Federal Government Non-Defense  |           |         |                        |                            |                       |           |
| Social Insurance Tax-Employee Contribution   | Federal Government Non-Defense  | \$65,816  | \$7,791 |                        |                            |                       | \$73,607  |
| Social Insurance Tax-Employer Contribution   | Federal Government Non-Defense  | \$66,791  |         |                        |                            |                       | \$5,514   |
| Federal Non Defense Sub-Total                | Federal Government Non-Defense  | \$132,608 | \$7,791 | \$111,737              | \$44,535                   | \$20,557              | \$317,227 |
| Corporate Profit Tax                         | State/Local Government Non-Education  |           |         |                        |                            |                       | \$11,591  |
| Dividends                                    | State/Local Government Non-Education  |           |         |                        |                            |                       | \$16,653  |
| Indirect Business Tax: Motor Vehicle License | State/Local Government Non-Education  |           |         |                        |                            | \$1,206               | \$1,206   |
| Indirect Business Tax: Other Taxes           | State/Local Government Non-Education  |           |         |                        |                            | \$11,711              | \$11,711  |
| Indirect Business Tax: Property Tax          | State/Local Government Non-Education  |           |         |                        |                            | \$44.839              | \$44,839  |
| Indirect Business Tax: S/L Non Taxes         | State/Local Government Non-Education  |           |         |                        |                            | \$5,390               |           |
| Indirect Business Tax: Sales Tax             | State/Local Government Non-Education  |           |         |                        |                            | \$67,992              | \$67,992  |
| Indirect Business Tax: Severance Tax         | State/Local Government Non-Education  |           |         |                        |                            | \$21                  | \$21      |
| Personal Tax: Estate and Gift Tax            | State/Local Government Non-Education  |           |         |                        |                            |                       |           |
| Personal Tax: Income Tax                     | State/Local Government Non-Education  |           |         | \$37,577               |                            |                       | \$37,577  |
| Personal Tax: Motor Vehicle License          | State/Local Government Non-Education  |           |         | \$1,207                |                            |                       | \$1,207   |
| Personal Tax: Non Taxes (Fines-Fees)         | State/Local Government Non-Education  |           |         | \$9,838                |                            |                       | \$9,838   |
| Personal Tax: Other Tax (Fish/Hunt)          | State/Local Government Non-Education  |           |         | \$253                  |                            |                       | \$253     |
| Personal Tax: Property Tax                   | State/Local Government Non-Education  |           |         | \$493                  |                            |                       | \$493     |
| Social Insurance Tax-Employee Contribution   | State/Local Government Non-Education  | \$1,378   | •       |                        |                            |                       | \$1,378   |
| Social Insurance Tax-Employer Contribution   | State/Local Government Non-Education  | \$5,514   |         |                        |                            |                       | \$5,514   |
| State/Local Sub-Total                        | State/Local Government Non-Education  | \$6,893   |         | \$49,368               | \$28,244                   | \$131,158             | \$215,663 |
| Total  | All   | \$140,616 | \$7,791 | \$161,105              | \$72,780                   | \$151,715             | \$534,006 |

|                      | OR                                   |  |                     | ent Status in Oregon in 2006 Resident Status |                  |    |  |
|----------------------|--------------------------------------|--|---------------------|--|------------------|----|--|
|                      |                                      |  | Reside              |  | Non-Res          |    |  |
|                      |                                      | T ==   | Mean Expenditure    | Standard Error                               | Mean Expenditure |    |  |
| Expenditure Type     | Expenditure Category                 | Fishing Mode                                     | \$25.42             | 3.49   | \$37.80          | 6  |  |
| Trip Expenditures    | Private Transportation               | Party/Charter                                    | ¢20.02              | 1 16   | ¢20 E0           |    |  |
|                      |                                      | Private/Rental                                   | \$20.02             | 1.46   |                  |    |  |
|                      | Public Transportation                | Shore<br>Party/Charter                           | \$18.00             | 2.86   |                  |    |  |
|                      | Public Transportation                |  | \$0.00              | 0.36   |                  |    |  |
|                      |                                      | Private/Rental                                   | \$0.36              |  |                  |    |  |
|                      | Auto Doutel                          | Shore  | \$0.00              | 0  |                  |    |  |
|                      | Auto Rental                          | Party/Charter                                    | \$0.00              | 0  |                  |    |  |
|                      |                                      | Private/Rental                                   | \$0.03              | 0.03   |                  |    |  |
|                      |                                      | Shore  | \$0.00              | 0  | \$0.00           |    |  |
|                      | Food from Grocery Stores             | Party/Charter                                    | \$11.10             | 1.74   |                  |    |  |
|                      |                                      | Private/Rental                                   | \$11.72             | 1.59   | \$14.62          | 4  |  |
|                      |                                      | Shore  | \$9.86              | 1.78   |                  |    |  |
|                      | Food from Restaurants                | Party/Charter                                    | \$19.34             | 4.21   | \$17.39          |    |  |
|                      |                                      | Private/Rental                                   | \$8.64              | 0.87   |                  |    |  |
|                      |                                      | Shore  | \$8.62              | 1.76   |                  |    |  |
|                      | Lodging                              | Party/Charter                                    | \$18.68             | 5.58   |                  |    |  |
|                      |                                      | Private/Rental                                   | \$11.09             | 1.52   |                  |    |  |
|                      |                                      | Shore  | \$13.09             | 3.37   | \$6.03           |    |  |
|                      | Boat Fuel                            | Private/Rental                                   | \$17.96             | 3.41   |                  |    |  |
|                      | Boat & Equipment Rental              | Party/Charter                                    | \$0.57              | 0.42   | \$0.14           | C  |  |
|                      |                                      | Private/Rental                                   | \$4.08              | 0.8  | \$5.17           | 2  |  |
|                      |                                      | Shore  | \$0.22              | 0.14   | \$0.00           |    |  |
|                      | Charter Fees                         | Party/Charter                                    | \$98.52             | 13.77  | \$131.05         | 26 |  |
|                      | Charter Crew Tips                    | Party/Charter                                    | \$3.25              | 0.68   | \$3.75           |    |  |
|                      | Catch Processing                     | Party/Charter                                    | \$0.51              | 0.33   | \$0.22           | (  |  |
|                      |                                      | Private/Rental                                   | \$0.15              | 0.07   | \$2.56           |    |  |
|                      |                                      | Shore  | \$0.00              | 0  |                  |    |  |
|                      | Access & Parking                     | Party/Charter                                    | \$0.10              | 0.06   | \$1.06           | (  |  |
|                      | <b>3</b>                             | Private/Rental                                   | \$0.60              | 0.12   |                  |    |  |
|                      |                                      | Shore  | \$0.15              | 0.11   | \$0.00           |    |  |
|                      | Bait                                 | Party/Charter                                    | \$0.20              | 0.09   |                  |    |  |
|                      |                                      | Private/Rental                                   | \$5.26              | 0.47   | \$2.29           |    |  |
|                      |                                      | Shore  | \$3.11              | 0.56   |                  |    |  |
|                      | Ice                                  | Party/Charter                                    | \$0.85              | 0.22   | \$0.96           |    |  |
|                      | 100                                  | Private/Rental                                   | \$1.91              | 0.23   |                  |    |  |
|                      |                                      | Shore  | \$1.04              | 0.23   |                  |    |  |
|                      | Tackle Used on Trip                  | Party/Charter                                    | \$1.90              | 0.82   |                  |    |  |
|                      | rackie osed on Trip                  | Private/Rental                                   | \$13.37             | 2.41   |                  |    |  |
|                      |                                      | Shore  | \$7.44              | 1.56   |                  |    |  |
|                      | Tournament Fees                      |  | \$0.08              | 0.08   |                  |    |  |
|                      | Tournament rees                      | Party/Charter                                    | \$0.08              | 0.00   |                  |    |  |
|                      |                                      | Private/Rental<br>Shore                          | \$0.23              | 0.12   |                  |    |  |
|                      | Gifts and Souvenirs                  |  | \$2.16              | 1.16   |                  |    |  |
|                      | Girls and Souverins                  | Party/Charter                                    | \$1.21              | 0.4  |                  |    |  |
|                      |                                      | Private/Rental<br>Shore                          | \$3.75              | 1.72   |                  |    |  |
|                      | Trin Total                           |  |                     | 32.65  |                  |    |  |
|                      | Trip Total                           | Party/Charter<br>Private/Rental                  | \$182.67            |  |                  |    |  |
|                      |                                      |  | \$96.63             | 13.87  | \$116.09         |    |  |
| innent Francisituses | Taakla                               | Shore  | \$65.28             | 14.09  |                  |    |  |
| ipment Expenditures  | Tackle                               |  | \$17.11             | 1.91   | \$7.90           |    |  |
|                      | Rods & Reels                         |  | \$62.22             | 10.19  |                  |    |  |
|                      | Other Gear                           | <del>                                     </del> | \$29.58             | 5.12   | \$6.65           |    |  |
|                      | Camping Equipment                    | <del>                                     </del> | \$18.07             | 14.36  |                  |    |  |
|                      | Binnoculars                          | <del>                                     </del> | \$1.35              | 0.94   |                  |    |  |
|                      | Clothing                             | <b> </b>   | \$12.22             | 1.95   |                  |    |  |
|                      | Taxidermy                            | <del>                                     </del> | \$2.68              | 1.95   |                  |    |  |
|                      | Magazine Subscriptions               | 1  | \$3.75              | 0.56   |                  |    |  |
|                      | Club Dues                            |  | \$1.03              | 0.26   |                  |    |  |
|                      | License Fees                         |  | \$37.31             | 3  |                  |    |  |
|                      | New Boat Purchase                    |  | \$23.68             | 13.18  |                  |    |  |
|                      | Used Boat Purchase                   |  | \$0.01              | 0.01   |                  |    |  |
|                      | New Canoe Purchase                   |  | \$0.00              | 0  | *                |    |  |
|                      | Used Canoe Purchase                  |  | \$0.96              | 0.95   |                  |    |  |
|                      | New Accessory Purchase               |  | \$14.64             | 4  |                  |    |  |
|                      | Used Accessory Purchase              |  | \$0.00              | 0  |                  |    |  |
|                      | Boat Insurance                       |  | \$12.90             | 2.83   |                  |    |  |
|                      | Boat Maintenance                     | <b></b>  | \$6.24              | 1.52   |                  |    |  |
|                      | Boat Registration                    | <b></b>  | \$7.84              | 1.16   |                  |    |  |
|                      | Boat Storage                         |  | \$1.24              | 0.53   |                  |    |  |
|                      | Boat Purchase Fees                   |  | \$0.04              | 0.02   |                  |    |  |
|                      | New Vehicle Purchase                 |  | \$22.26             | 12.34  |                  |    |  |
|                      | Used Vehicle Purchase                |  | \$18.60             | 13.21  | \$0.00           |    |  |
|                      | Vehicle Insurance                    |  | \$1.94              | 0.75   | \$7.25           |    |  |
|                      | Vehicle Maintenance                  |  | \$0.47              | 0.43   |                  |    |  |
|                      | Vehicle Purchase Fees                |  | \$2.65              | 2.27   |                  |    |  |
|                      | New Home Purchase                    |  | \$0.00              | 0  |                  |    |  |
|                      | Second Home Insurance                |  | \$9.98              | 4.18   |                  |    |  |
|                      | Second Home Maintenance              | 1  | \$36.24             | 18.57  |                  |    |  |
|                      | Second Home Property Tax             | <del>                                     </del> | \$1.91              | 1.73   |                  |    |  |
|                      | Second Home Purchase Fee             | <del>                                     </del> | \$0.42              | 0.42   |                  |    |  |
|                      |                                      | <del>                                     </del> |                     | 9.94   |                  |    |  |
|                      | Real Estate Commissions Total Annual |  | \$10.97<br>\$358.29 | 36.84  |                  | 1  |  |

Table 205. Total Marine Recreational Fishing Expenditures in Oregon by Resident Status in 2006 (in thousands of dollars)

| Expanditure Type  |                       | OR                       |                |                   | Resident | Resider     | t Status | Ion Posidont | Non-Resident      |  |  |  |
|---|-----------------------|--------------------------|----------------|-------------------|----------|-------------|----------|--------------|-------------------|--|--|--|
| Private Private   Expenditure Category   Flathing Mode   \$1,015   \$70.0   \$1,316   \$3020   \$3021   \$3021   \$3021   \$3021   \$30200   \$30200   \$30200   \$30200   \$3020  |                       |                          |                | Total Expenditure |          | Upper Bound |          |              | Upper Bound       |  |  |  |
| Public Transportation Public Transportation Public Transportation Public Transportation Public Transportation Public Transportation Public Transportation Public Transportation Public Transportation Public Transportation Protecting Size 20 80 822 877 8186 Size 30 90 80 822 877 8186 Size 30 90 80 80 822 877 8186 Auto Rental PartyCharter 30 90 80 80 80 80 80 80 80 80 80 80 80 80 80   | Expenditure Type      | Expenditure Category     | Fishing Mode   |                   |          |             |          |              | \$85              |  |  |  |
| Public Transportation   Party-Charter   \$0.0   \$0   | Trip Expenditures     | Private Transportation   |                |                   |          |             |          |              |                   |  |  |  |
| Public Transportation   Party/Charter   50   50   50   522   5377   5146  |                       |                          |                |                   |          |             |          |              | \$4,41            |  |  |  |
| Auto Rental  Auto Rental  Private/Rental  Auto Rental  Auto Rental  Auto Rental  Private Rental  Private Rental  Signature  Food from Grocery Stores  PartyCharter  Signature  Food from Grocery Stores  PartyCharter  Food from Restaurant  PartyCharter  Food from Restaurant  PartyCharter  Signature  PrivateRental  Signature  PrivateRental  Signature  PrivateRental  Signature  PrivateRental  Signature  Signature  Signature  PrivateRental  Signature  Signature  Signature  Signature  PrivateRental  Signature  Signatur  |                       | D. I.P. T.               |                |                   | . ,      |             |          |              | \$2,18            |  |  |  |
| Auto Rental Participater Auto Rental Participater Providenter Prov  |                       | Public Transportation    |                |                   |          |             |          |              | \$27<br>\$99      |  |  |  |
| Auto Renatal Party/Charter Prod from Grocery Stress Private Renatal Party/Charter Prod from Resiaurants Food f  |                       |                          |                |                   |          |             |          |              | \$ \$             |  |  |  |
| Froed from Grocery Stores   PartyCharter   \$50   \$50   \$50   \$60    |                       | Auto Rental              |                |                   |          |             |          |              |                   |  |  |  |
| Food from Grocery Stores   Party/Charter   \$442   \$294   \$501   \$345   \$455  |                       |                          |                |                   |          |             |          |              |                   |  |  |  |
| Private/Pental   \$3,139   \$2,296   \$3,962   \$1,025   \$571   \$116   \$107   \$116   \$107   \$116   \$116   \$107   \$116   \$116   \$107   \$116   \$107   \$116   \$107   \$116   \$107   \$10   |                       |                          | Shore          | \$0               |          |             | \$0      | \$0          | \$                |  |  |  |
| Shore   |                       | Food from Grocery Stores |                |                   |          |             |          |              | \$12              |  |  |  |
| Food from Restaurants   |                       |                          |                |                   |          |             |          |              | \$2,57            |  |  |  |
| PrivateRental   \$2,314   \$1,605   \$2,777   \$1,106   \$727   \$1,06   \$727   \$1,06   \$727   \$1,06   \$727   \$1,06   \$727   \$1,06   \$727   \$1,06   \$727   \$1,06   \$727   \$1,06   \$727   \$1,06   \$   |                       | 5                        |                |                   |          |             |          |              | \$1,12            |  |  |  |
| Shore   |                       | Food from Restaurants    |                |                   |          |             |          |              | \$38<br>\$1,49    |  |  |  |
| Lodging   |                       |                          |                |                   |          |             |          |              | \$70              |  |  |  |
| Boat Fuel   | l                     | Lodging                  |                |                   |          |             |          |              | \$57              |  |  |  |
| Boat Fuel   Private/Renat   \$4,800   \$3,010   \$6,000   \$974   \$460   \$0.00   \$774   \$460   \$0.00   \$774   \$460   \$774   \$752   \$90   \$775   \$90   \$9     |                       |                          | Private/Rental | \$2,969           | \$2,163  |             | \$2,928  |              | \$5,55            |  |  |  |
| Boat & Equipment Rental   Party/Charter   \$3.23   \$50   \$55   \$52   \$50   \$5    |                       |                          |                |                   |          |             |          |              | \$87              |  |  |  |
| Private/Rental   \$1,003   \$660   \$1,1518   \$570   \$0 |                       |                          |                |                   |          |             |          |              | \$1,48            |  |  |  |
| Charter Fees  |                       | Boat & Equipment Rental  |                |                   |          |             |          |              |                   |  |  |  |
| Charter Fees  |                       |                          |                |                   |          |             |          |              | \$1,20            |  |  |  |
| Catch Processing  | ŀ                     | Charter Fees             |                |                   |          |             |          |              | \$<br>\$3,08      |  |  |  |
| Catch Processing   Party/Charter   \$3-0   \$4-6   \$4-1   \$50   \$5   | ŀ                     |                          |                |                   |          |             |          |              | \$9               |  |  |  |
| Private/Rental   \$40   \$46   \$76   \$224   \$11     Shore   \$50   \$0   \$0   \$0   \$0   \$0   \$0   \$  | ļ                     |                          |                |                   |          |             |          |              | \$                |  |  |  |
| Access & Parking  |                       | _                        | Private/Rental |                   |          |             | \$284    |              | \$55              |  |  |  |
| PrivateRental   \$160   |                       |                          |                |                   |          |             |          |              | \$                |  |  |  |
| Shore   |                       | Access & Parking         |                |                   |          |             |          |              |                   |  |  |  |
| Bait  |                       |                          |                |                   |          |             |          |              |                   |  |  |  |
| Private/Rental   \$1,409   \$1,156   \$1,661   \$254   \$152   \$0   \$0   \$150   \$1  |                       | Bait                     |                |                   |          |             |          |              | \$<br>\$1         |  |  |  |
| Shore   |                       | Bait                     |                |                   |          |             |          |              | \$35              |  |  |  |
| Tackle Used on Trip   |                       |                          |                |                   |          |             |          |              | \$12              |  |  |  |
| Tackle Used on Trip   | İ                     | Ice                      | Party/Charter  | \$34              | \$16     | \$52        | \$16     | \$7          | \$2               |  |  |  |
| Tackle Used on Trip   |                       |                          |                |                   |          |             |          |              | \$21              |  |  |  |
| Private/Rental   \$3,562   \$2,310   \$4,853   \$806   \$349   \$Nore   \$1,222   \$721   \$1,723   \$375   \$96   \$9   |                       |                          |                |                   |          |             |          |              | \$3               |  |  |  |
| Shore   \$1.222   \$7.71   \$1.723   \$3.75   \$3.65  |                       | Tackle Used on Trip      |                |                   |          |             |          |              | \$3               |  |  |  |
| Tournament Fees   |                       |                          |                |                   |          |             |          |              | \$1,26<br>\$66    |  |  |  |
| Private/Rental   \$61   \$0   \$126   \$1   \$0   \$0   \$0   \$0   \$0   \$0   \$0   |                       | Tournament Fees          |                |                   |          |             |          |              | \$00              |  |  |  |
| Shore   So   So   So   So   So   So   So   S  |                       | roumament rees           |                |                   |          |             |          |              |                   |  |  |  |
| Private/Rental   \$326   \$113   \$537   \$325   \$137   \$100  |                       |                          |                |                   |          |             |          |              |                   |  |  |  |
| Shore   S616   S62   S1,170   S84   S0   Party/Charter   \$72,80   \$4,552   \$10,033   \$4,036   \$2,235   Shore   \$10,718   \$25,879   \$18,620   \$33,241   \$12,907   \$52,09   \$10,718   \$25,879   \$18,620   \$33,241   \$12,907   \$52,09   \$10,718   \$25,079   \$30,718   \$20,000   \$30,0   | İ                     | Gifts and Souvenirs      | Party/Charter  | \$86              | \$0      | \$177       | \$182    | \$60         | \$30              |  |  |  |
| Party/Charter   \$7.280   |                       |                          |                |                   |          |             |          |              | \$51              |  |  |  |
| Private/Rental   \$25,879   \$18,620   \$33,241   \$12,907   \$5,209   \$80   \$10,718   \$8,202   \$15,256   \$3,753   \$1,692   \$10,718   \$10,7  |                       |                          |                |                   |          |             |          |              | \$21              |  |  |  |
| Shore   \$10,718   \$6,202   \$15,256   \$3,753   \$1,992   | quipment Expenditures | Trip Total               |                |                   |          |             |          |              | \$5,86            |  |  |  |
| Mode Sub-Total   All   \$43,878   \$29,374   \$86,530   \$20,697   \$9,136     Tackle   |                       |                          |                |                   |          |             |          |              | \$20,66<br>\$5,92 |  |  |  |
| Tackle  |                       | Mode Sub-Total           |                |                   |          |             |          |              | \$32,44           |  |  |  |
| Rods & Reels  |                       |                          | A              |                   |          |             |          |              | \$1,33            |  |  |  |
| Camping Equipment   |                       |                          |                |                   |          |             |          |              | \$2,80            |  |  |  |
| Binnoculars   \$333   \$0   \$926   \$338   \$0   \$0   \$0   \$0   \$0   \$0   \$0   \$  | [                     | Other Gear               |                | \$8,596           |          |             | \$802    |              | \$1,23            |  |  |  |
| Clothing  |                       |                          |                |                   |          |             |          |              | \$                |  |  |  |
| Taxidermy   |                       |                          |                |                   |          |             |          |              |                   |  |  |  |
| Magazine Subscriptions  |                       |                          | <b>—</b>       |                   |          |             |          |              | \$1,13<br>\$89    |  |  |  |
| Club Dues   \$298   | ŀ                     |                          |                |                   |          |             |          |              | \$69              |  |  |  |
| License Fees   \$10,842   \$9,132   \$12,553   \$6,738   \$5,370   New Boat Purchase   \$6,882   \$0   \$14,390   \$0   \$0   \$0   New Canoe Purchase   \$2   \$0   \$6   \$0   \$0   \$0   New Canoe Purchase   \$0   \$0   \$0   \$0   \$0   \$0   \$0   \$  | ŀ                     |                          |                |                   |          |             |          |              | \$31              |  |  |  |
| New Boat Purchase   | ľ                     |                          |                |                   |          |             |          |              |                   |  |  |  |
| New Canoe Purchase   \$0   \$0   \$0   \$0   \$0   \$0   \$0   \$   |                       | New Boat Purchase        |                | \$6,882           | \$0      | \$14,390    | \$0      | \$0          | \$                |  |  |  |
| Used Canoe Purchase   \$278   | ļ                     |                          |                |                   |          |             |          |              |                   |  |  |  |
| New Accessory Purchase  |                       |                          |                |                   |          |             |          |              |                   |  |  |  |
| Used Accessory Purchase   \$0 \$0 \$0 \$0 \$0 \$0 \$0 \$0 \$0 \$0 \$0 \$0 \$0   |                       |                          |                |                   |          |             |          |              |                   |  |  |  |
| Boat Insurance         \$3,748         \$2,137         \$5,360         \$468         \$0           Boat Maintenance         \$1,814         \$945         \$2,682         \$361         \$0           Boat Registration         \$2,279         \$1,618         \$2,940         \$271         \$0           Boat Storage         \$359         \$55         \$664         \$1,527         \$0           Boat Purchase Fees         \$111         \$0         \$22         \$0         \$0           New Vehicle Purchase         \$6,469         \$0         \$13,495         \$54,944         \$0           Used Vehicle Purchase         \$5,404         \$0         \$12,928         \$0         \$0           Vehicle Insurance         \$563         \$137         \$988         \$874         \$0           Vehicle Maintenance         \$137         \$0         \$384         \$588         \$0           Vehicle Purchase Fees         \$769         \$0         \$2,061         \$1,838         \$0           New Home Purchase         \$0         \$0         \$0         \$0         \$0         \$0           Second Home Insurance         \$2,900         \$520         \$5,280         \$6,131         \$0           Second Home Maintenance   | -                     |                          |                |                   |          |             |          |              |                   |  |  |  |
| Boat Maintenance         \$1,814         \$945         \$2,682         \$361         \$0           Boat Registration         \$2,279         \$1,618         \$2,940         \$271         \$0           Boat Storage         \$359         \$55         \$664         \$1,527         \$0           Boat Purchase Fees         \$11         \$0         \$22         \$0         \$0           New Vehicle Purchase         \$6,469         \$0         \$13,495         \$54,954         \$0           Used Vehicle Purchase         \$5,404         \$0         \$12,928         \$0         \$0           Vehicle Insurance         \$563         \$137         \$988         \$874         \$0           Vehicle Maintenance         \$137         \$0         \$384         \$588         \$0           Vehicle Purchase Fees         \$769         \$0         \$2,061         \$1,838         \$0           New Home Purchase         \$0         \$0         \$0         \$0         \$0           Second Home Insurance         \$2,900         \$520         \$5,280         \$6,131         \$0           Second Home Maintenance         \$10,530         \$0         \$21,107         \$3,945         \$0           Second Home Property Tax         \$55   | ŀ                     |                          |                |                   |          |             |          |              |                   |  |  |  |
| Boat Registration         \$2,279         \$1,618         \$2,940         \$271         \$0           Boat Storage         \$359         \$55         \$664         \$1,527         \$0           Boat Purchase Fees         \$111         \$0         \$22         \$0         \$0           New Vehicle Purchase         \$6,469         \$0         \$13,495         \$54,954         \$0           Used Vehicle Purchase         \$5,404         \$0         \$12,928         \$0         \$0           Vehicle Insurance         \$563         \$137         \$988         \$874         \$0           Vehicle Maintenance         \$137         \$0         \$384         \$588         \$0           Vehicle Purchase Fees         \$769         \$0         \$2,061         \$1,838         \$0           New Home Purchase         \$0         \$0         \$0         \$0         \$0           Second Home Insurance         \$2,900         \$52         \$5,280         \$6,131         \$0           Second Home Maintenance         \$10,530         \$0         \$21,107         \$3,945         \$0           Second Home Property Tax         \$556         \$0         \$1,542         \$149         \$0           Second Home Purchase         \$1,   | l                     |                          |                |                   |          |             |          |              |                   |  |  |  |
| Boat Storage         \$359         \$55         \$664         \$1,527         \$0           Boat Purchase Fees         \$111         \$0         \$22         \$0         \$0           New Vehicle Purchase         \$6,469         \$0         \$13,495         \$54,954         \$0           Used Vehicle Purchase         \$5,404         \$0         \$12,928         \$0         \$0           Vehicle Insurance         \$563         \$137         \$988         \$8774         \$0           Vehicle Maintenance         \$137         \$0         \$334         \$588         \$0           Vehicle Purchase Fees         \$769         \$0         \$2,061         \$1,838         \$0           New Home Purchase         \$0         \$0         \$0         \$0         \$0           Second Home Insurance         \$2,900         \$520         \$5,280         \$6,131         \$0           Second Home Maintenance         \$10,530         \$0         \$21,107         \$3,945         \$0           Second Home Property Tax         \$556         \$0         \$1,542         \$149         \$0           Second Home Purchase Fee         \$122         \$0         \$362         \$0         \$0           Real Estate Commissions         \$   | ľ                     |                          |                |                   |          |             |          |              |                   |  |  |  |
| New Vehicle Purchase         \$6,469         \$0         \$13,495         \$54,954         \$0           Used Vehicle Purchase         \$5,404         \$0         \$12,928         \$0         \$0           Vehicle Insurance         \$563         \$137         \$988         \$874         \$0           Vehicle Maintenance         \$137         \$0         \$384         \$588         \$0           Vehicle Purchase Fees         \$769         \$0         \$2,061         \$1,838         \$0           New Home Purchase         \$0         \$0         \$0         \$0         \$0           Second Home Insurance         \$2,900         \$520         \$5,280         \$6,131         \$0           Second Home Maintenance         \$10,530         \$0         \$21,107         \$3,945         \$0           Second Home Property Tax         \$556         \$0         \$1,542         \$149         \$0           Second Home Purchase Fee         \$122         \$0         \$362         \$0         \$0           Real Estate Commissions         \$3,189         \$0         \$8,852         \$855         \$0   |                       | Boat Storage             |                | \$359             | \$55     | \$664       | \$1,527  | \$0          | \$3,10            |  |  |  |
| Used Vehicle Purchase         \$5,404         \$0         \$12,928         \$0         \$0           Vehicle Insurance         \$563         \$137         \$988         \$874         \$0           Vehicle Maintenance         \$137         \$0         \$384         \$588         \$0           Vehicle Purchase Fees         \$769         \$0         \$2,061         \$1,838         \$0           New Home Purchase         \$0         \$0         \$0         \$0         \$0           Second Home Insurance         \$2,900         \$520         \$5,280         \$6,131         \$0           Second Home Maintenance         \$10,530         \$0         \$21,107         \$3,945         \$0           Second Home Property Tax         \$556         \$0         \$1,542         \$149         \$0           Second Home Purchase Fee         \$122         \$0         \$362         \$0         \$0           Real Estate Commissions         \$3,189         \$0         \$8,852         \$855         \$0  | Ţ                     |                          |                |                   |          |             |          |              |                   |  |  |  |
| Vehicle Insurance         \$563         \$137         \$988         \$874         \$0           Vehicle Maintenance         \$137         \$0         \$384         \$588         \$0           Vehicle Purchase Fees         \$769         \$0         \$2,061         \$1,838         \$0           New Home Purchase         \$0         \$0         \$0         \$0         \$0         \$0           Second Home Insurance         \$2,900         \$520         \$5,280         \$6,131         \$0           Second Home Maintenance         \$10,530         \$0         \$21,107         \$3,945         \$0           Second Home Property Tax         \$556         \$0         \$1,542         \$149         \$0           Second Home Purchase Fee         \$122         \$0         \$362         \$0         \$0           Real Estate Commissions         \$3,189         \$0         \$8,852         \$855         \$0   | ļ                     |                          |                |                   |          |             |          |              |                   |  |  |  |
| Vehicle Maintenance         \$137         \$0         \$384         \$588         \$0           Vehicle Purchase Fees         \$769         \$0         \$2,061         \$1,838         \$0           New Home Purchase         \$0         \$0         \$0         \$0         \$0           Second Home Insurance         \$2,900         \$520         \$5,280         \$6,131         \$0           Second Home Maintenance         \$10,530         \$0         \$21,107         \$3,945         \$0           Second Home Property Tax         \$556         \$0         \$1,542         \$149         \$0           Second Home Purchase Fee         \$122         \$0         \$362         \$0         \$0           Real Estate Commissions         \$3,189         \$0         \$8,852         \$855         \$0   | ļ                     |                          |                |                   |          |             |          |              |                   |  |  |  |
| Vehicle Purchase Fees         \$769         \$0         \$2,061         \$1,838         \$0           New Home Purchase         \$0         \$0         \$0         \$0           Second Home Insurance         \$2,900         \$520         \$5,280         \$6,131         \$0           Second Home Maintenance         \$10,530         \$0         \$21,107         \$3,945         \$0           Second Home Property Tax         \$556         \$0         \$1,542         \$149         \$0           Second Home Purchase Fee         \$122         \$0         \$362         \$0         \$0           Real Estate Commissions         \$3,189         \$0         \$8,852         \$855         \$0   |                       |                          |                |                   |          |             |          |              |                   |  |  |  |
| New Home Purchase         \$0         \$0         \$0         \$0           Second Home Insurance         \$2,900         \$520         \$5,280         \$6,131         \$0           Second Home Maintenance         \$10,530         \$0         \$21,107         \$3,945         \$0           Second Home Property Tax         \$556         \$0         \$1,542         \$149         \$0           Second Home Purchase Fee         \$122         \$0         \$362         \$0         \$0           Real Estate Commissions         \$3,189         \$0         \$8,852         \$855         \$0   | -                     |                          |                |                   |          |             |          |              |                   |  |  |  |
| Second Home Insurance         \$2,900         \$520         \$5,280         \$6,131         \$0           Second Home Maintenance         \$10,530         \$0         \$21,107         \$3,945         \$0           Second Home Property Tax         \$556         \$0         \$1,542         \$149         \$0           Second Home Purchase Fee         \$122         \$0         \$362         \$0         \$0           Real Estate Commissions         \$3,189         \$0         \$8,852         \$855         \$0   | ŀ                     |                          |                |                   |          |             |          |              |                   |  |  |  |
| Second Home Maintenance         \$10,530         \$0         \$21,107         \$3,945         \$0           Second Home Property Tax         \$556         \$0         \$1,542         \$149         \$0           Second Home Purchase Fee         \$122         \$0         \$362         \$0         \$0           Real Estate Commissions         \$3,189         \$0         \$8,852         \$855         \$0   | ŀ                     |                          |                |                   |          |             |          |              |                   |  |  |  |
| Second Home Property Tax         \$556         \$0         \$1,542         \$149         \$0           Second Home Purchase Fee         \$122         \$0         \$362         \$0         \$0           Real Estate Commissions         \$3,189         \$0         \$8,852         \$855         \$0   | ľ                     |                          |                |                   |          |             |          |              |                   |  |  |  |
| Real Estate Commissions         \$3,189         \$0         \$8,852         \$855         \$0   | ļ                     |                          |                |                   |          |             |          | \$0          | \$44              |  |  |  |
|   |                       | Second Home Purchase Fee |                | \$122             | \$0      | \$362       | \$0      | \$0          | \$                |  |  |  |
| I Total Annual   \$104 116  \$83 124  \$125 107  \$84 400  \$0  |                       |                          |                |                   |          |             |          |              |                   |  |  |  |
| tate Total Expenditures \$253,090 \$121,634 \$403,109   |                       | Total Annual             |                | \$104,116         | \$83,124 |             | \$84,400 | \$0          | \$187,02          |  |  |  |

Table 206. Total Economic Impacts Generated in Oregon from Marine Recreational Fishing Expenditures by Resident Status in 2006 (in thousands of dollars except employment is total jobs)

|                       | ·               |              | 2             |                 | T              |              |
|-----------------------|-----------------|--------------|---------------|-----------------|----------------|--------------|
| OR                    |                 | Expenditures | Direct Impact | Indirect Impact | Induced Impact | Total Impact |
| Impact Type           | Resident Status | \$147,993    | \$105,369     | \$36,038        | \$41,000       | \$182,407    |
| Output (\$1,000)      | Resident        |              |               |                 |                |              |
|                       | Non-Resident    | \$105,097    | \$54,921      | \$19,716        | \$26,535       | \$101,171    |
|                       | Total           | \$253,090    | \$160,290     | \$55,754        | \$67,535       | \$283,578    |
| Value Added (\$1,000) | Resident Status | \$147,993    | \$56,295      | \$19,293        | \$24,243       | \$99,832     |
|                       | Resident        |              |               |                 |                |              |
|                       | Non-Resident    | \$105,097    | \$25,956      | \$10,616        | \$18,554       | \$55,125     |
|                       | Total           | \$253,090    | \$82,251      | \$29,909        | \$42,797       | \$154,957    |
| Income (\$1,000)      | Resident Status | \$147,993    | \$40,864      | \$11,966        | \$13,051       | \$65,882     |
|                       | Resident        |              |               |                 |                |              |
|                       | Non-Resident    | \$105,097    | \$18,611      | \$6,618         | \$12,643       | \$37,873     |
|                       | Total           | \$253,090    | \$59,475      | \$18,584        | \$25,694       | \$103,754    |
| Employment (Jobs)     | Resident Status | \$147,993    | 1,004         | 288             | 384            | 1,676        |
|                       | Resident        |              |               |                 |                |              |
|                       | Non-Resident    | \$105,097    | 432           | 155             | 264            | 851          |
|                       | Total           | \$253,090    | 1,436         | 443             | 648            | 2,527        |

Table 207. Total Sales/Output Generated in Oregon from Marine Recreational Fishing in 2006 (in thousands of dollars)

| ,                 | OR                              | Expenditures | Direct Impact     | Indirect Impact     | Induced Impact   | Total Impact               |
|-------------------|---------------------------------|--------------|-------------------|---------------------|------------------|----------------------------|
| Impact Type       | Impact Category                 | \$14,740     | \$8,936           | \$2,548             | \$3,144          | \$14,628                   |
| Trip Impacts      | Private Transportation          | 1            | 40,000            | <del>+</del> =,= := | 4-,              | * : :,===                  |
|                   | Public Transportation           | \$824        | \$824             | \$254               | \$344            | \$1,422                    |
|                   | Auto Rental                     | \$23         | \$23              | \$11                | \$6              | \$41                       |
|                   | Food from Grocery Stores        | \$7,780      | \$3,787           | \$1,596             |                  | \$6,718                    |
|                   | Food from Restaurants           | \$6,340      | \$6,340           | \$2,948             | \$2,268          | \$11,555                   |
|                   | Lodging                         | \$9,596      | \$9,596           | \$3,816             | \$3,325          | \$16,737                   |
|                   | Boat Fuel                       | \$5,783      | \$3,506           | \$1,000             | . ,              | \$5,739                    |
|                   | Boat & Equipment Rental         | \$1,729      | \$1,729           | \$645               | \$591            | \$2,965                    |
|                   | Charter Fees                    | \$6,095      | \$6,095           | \$2,275             | \$2,084          | \$10,454                   |
|                   | Charter Crew Tips               | \$192        | \$192             | \$72                | \$65             | \$329                      |
|                   | Catch Processing                | \$349        | \$349             | \$130               | \$119            | \$598                      |
|                   | Access & Parking                | \$219        | \$219             | \$87                | \$73             | \$378                      |
|                   | Bait                            | \$2,246      | \$1,622           | \$631               | \$782            | \$3,035                    |
|                   | Ice                             | \$900        | \$389             | \$130               |                  | \$661                      |
|                   | Tackle Used on Trip             | \$6,075      | \$3,414           | \$1,126             | \$1,395          | \$5,935                    |
|                   | Tournament Fees                 | \$65         | \$65              | \$24                | \$22             | <del>Ψ3,333</del><br>\$111 |
|                   | Gifts and Souvenirs             | \$1,619      | \$624             | \$137               | \$302            | \$1,063                    |
|                   | Trip Total                      | \$64,574     | \$47,707          | \$17,430            | \$17,231         | \$82,368                   |
| Durable Impacts   | Tackle                          | \$5,926      | \$3,330           | \$1,437             | \$1,136          | \$5,902                    |
| Durable illipacts | Rods & Reels                    | \$19,973     | \$11,223          | \$4,842             | \$3,829          | \$19,894                   |
|                   | Other Gear                      | \$9,398      | \$5,281           | \$2,278             | \$1,802          | \$9,361                    |
|                   | Camping Equipment               | \$5,252      | \$2,528           | \$975               | \$762            | \$4,265                    |
|                   | Binnoculars                     | \$731        | \$609             | \$241               | \$204            | \$1,053                    |
|                   | Clothing                        | \$4,252      | \$2,303           | \$1,041             | \$623            | \$3,967                    |
|                   | Taxidermy                       | \$1,136      | \$1,136           | \$762               | \$333            | \$2,232                    |
|                   | Magazine Subscriptions          | \$1,547      | \$615             | \$266               | \$175            | \$1,056                    |
|                   | Club Dues                       | \$494        | \$494             | \$184               | \$173            | \$847                      |
|                   | License Fees                    | \$17,581     | \$10,842          | \$0                 | \$19,082         | \$29,925                   |
|                   | New Boat Purchase               | \$6,882      | \$1,954           | \$667               | \$777            | \$3,398                    |
|                   | Used Boat Purchase              | \$2          | \$2               | \$1                 | \$1              | \$3,330<br>\$3             |
|                   | New Canoe Purchase              | \$0          | \$0               | \$0                 | \$0              | \$0<br>\$0                 |
|                   | Used Canoe Purchase             | \$278        | \$278             | \$83                | \$122            | \$483                      |
|                   | New Accessory Purchase          | \$4,255      | \$2,950           | \$1,486             | \$1,126          | \$5,562                    |
|                   | Used Accessory Purchase         | \$0          | \$0               | \$0                 | \$1,120          | \$0,50 <u>2</u>            |
|                   | Boat Insurance                  | \$4,217      | \$4,217           | \$1,823             | \$1,385          | \$7,424                    |
|                   | Boat Maintenance                | \$2,175      | \$618             |                     | \$1,383<br>\$142 | \$949                      |
|                   | Boat Registration               | \$2,173      | \$2,279           | \$0                 |                  | \$4,339                    |
|                   | Boat Storage                    | \$1,886      | \$1,886           | \$934               | \$561            | \$3,381                    |
|                   | Boat Storage Boat Purchase Fees | \$1,880      | \$1,000           | \$3                 | \$4              | \$19                       |
|                   | New Vehicle Purchase            | \$61,423     | \$21,480          | \$6,297             | \$2,501          | \$30,278                   |
|                   | Used Vehicle Purchase           | \$5,404      | \$5,404           | \$1,617             | \$2,382          | \$9,403                    |
|                   | Vehicle Insurance               | \$1,437      | \$1,437           | \$621               | \$472            | \$2,530                    |
|                   | Vehicle Maintenance             | \$725        | \$725             | \$199               | \$259            | \$2,530<br>\$1,183         |
|                   | Vehicle Purchase Fees           | \$2,606      | \$2,606           | \$808               | \$1,083          | \$4,498                    |
|                   | New Home Purchase               | \$2,000      | \$2,000           | \$000               | \$1,083          | \$4,490<br>\$0             |
|                   | Second Home Insurance           | \$9,031      | \$9,031           | \$3,903             | \$2,967          | \$0<br>\$15,902            |
|                   | Second Home Maintenance         | \$14,474     | \$14,474          | \$5,903<br>\$6,490  | \$5,493          | \$26,457                   |
|                   |                                 | \$705        | \$14,474<br>\$705 | \$6,490<br>\$64     | \$5,493<br>\$17  | \$787                      |
|                   | Second Home Property Tax        | \$122        | \$105<br>\$122    | \$64<br>\$11        | \$17             | \$187<br>\$137             |
|                   | Second Home Purchase Fee        |              |                   | \$11<br>\$1,101     |                  |                            |
|                   | Real Estate Commissions         | \$4,044      | \$4,044           | , ,                 | \$830            | \$5,976                    |
| <b>-</b>          | Total Annual                    | \$188,516    | \$112,583         | \$38,324            | \$50,304         | \$201,211                  |
| Total             |                                 | \$253,090    | \$160,290         | \$55,754            | \$67,535         | \$283,578                  |

Table 208. Total Value-Added Generated in Oregon from Marine Recreational Fishing in 2006 (in thousands of dollars)

| or donars)        | OR                       | Expenditures | Direct Impact                           | Indirect Impact | Induced Impact | Total Impact |
|-------------------|--------------------------|--------------|---|-----------------|----------------|--------------|
| Impact Type       | Impact Category          | \$14,740     | \$5,995                                 | \$1,428         | \$1,859        | \$9,282      |
| Trip Impacts      | Private Transportation   | 1 ' '        | ***                                     | * ,             | ,,,,,,         | , , ,        |
|                   | Public Transportation    | \$824        | \$460                                   | \$142           | \$204          | \$806        |
|                   | Auto Rental              | \$23         | \$8                                     | \$6             | \$4            | \$18         |
|                   | Food from Grocery Stores | \$7,780      |   | \$789           | *              | \$3,550      |
|                   | Food from Restaurants    | \$6,340      |   | \$1,345         | \$1,341        | \$5,746      |
|                   | Lodging                  | \$9,596      | \$5,431                                 | \$2,052         | \$1,966        | \$9,449      |
|                   | Boat Fuel                | \$5,783      | \$2,352                                 | \$560           | \$729          | \$3,642      |
|                   | Boat & Equipment Rental  | \$1,729      | \$978                                   | \$346           | \$350          | \$1,674      |
|                   | Charter Fees             | \$6,095      | \$3,448                                 | \$1,220         | \$1,232        | \$5,901      |
|                   | Charter Crew Tips        | \$192        | \$108                                   | \$38            | \$39           | \$185        |
|                   | Catch Processing         | \$349        | \$197                                   | \$70            | \$70           | \$337        |
|                   | Access & Parking         | \$219        | \$113                                   | \$48            | \$43           | \$204        |
|                   | Bait                     | \$2,246      | \$818                                   | \$343           | \$462          | \$1,623      |
|                   | Ice                      | \$900        | \$226                                   | \$72            | \$84           | \$382        |
|                   | Tackle Used on Trip      | \$6,075      | \$2,104                                 | \$634           | \$825          | \$3,563      |
|                   | Tournament Fees          | \$65         | \$37                                    | \$13            | \$13           | \$63         |
|                   | Gifts and Souvenirs      | \$1,619      | \$469                                   | \$78            |                | \$725        |
|                   | Trip Total               | \$64,574     | \$27,776                                | \$9,184         | \$10,189       | \$47,148     |
| Durable Impacts   | Tackle                   | \$5,926      | \$1,138                                 | \$736           | \$672          | \$2,546      |
| Durable Illipacts | Rods & Reels             | \$19,973     | \$3,835                                 | \$2,482         | \$2,264        | \$8,581      |
|                   | Other Gear               | \$9,398      | \$1,805                                 | \$1,168         | \$1,065        | \$4,038      |
|                   | Camping Equipment        | \$5,252      | \$756                                   | \$509           | \$451          | \$1,716      |
|                   | Binnoculars              | \$731        | \$309                                   | \$122           | \$120          | \$551        |
|                   | Clothing                 | \$4,252      | \$549                                   | \$565           | \$369          | \$1,483      |
|                   | Taxidermy                | \$1,136      | \$219                                   | \$402           | \$197          | \$819        |
|                   | Magazine Subscriptions   | \$1,547      | \$206                                   | \$139           | \$103          | \$448        |
|                   | Club Dues                | \$494        | \$279                                   | \$99            | \$100          | \$478        |
|                   | License Fees             | \$17,581     | \$17,581                                | \$0             |                | \$31,618     |
|                   | New Boat Purchase        | \$6,882      | \$1,150                                 | \$376           | \$459          | \$1,986      |
|                   | Used Boat Purchase       | \$2          | \$1                                     | \$0             | \$0            | \$2          |
|                   | New Canoe Purchase       | \$0          | \$0                                     | \$0             | \$0            | \$0          |
|                   | Used Canoe Purchase      | \$278        | \$183                                   | \$47            | \$72           | \$303        |
|                   | New Accessory Purchase   | \$4,255      | \$1,379                                 | \$680           | \$666          | \$2,725      |
|                   | Used Accessory Purchase  | \$0          | \$0                                     | \$0             |                | \$0          |
|                   | Boat Insurance           | \$4,217      | \$1,661                                 | \$1,252         | \$819          | \$3,731      |
|                   | Boat Maintenance         | \$2,175      | \$169                                   | \$92            | \$84           | \$345        |
|                   | Boat Registration        | \$2,549      | \$2,549                                 | \$0             | \$1,329        | \$3,878      |
|                   | Boat Storage             | \$1,886      | \$574                                   | \$559           | \$332          | \$1,464      |
|                   | Boat Purchase Fees       | \$11         | \$7                                     | \$2             | \$3            | \$11         |
|                   | New Vehicle Purchase     | \$61,423     | \$1,770                                 | \$2,943         | \$1,479        | \$6,192      |
|                   | Used Vehicle Purchase    | \$5,404      | \$3,564                                 | \$920           | \$1,409        | \$5,893      |
|                   | Vehicle Insurance        | \$1,437      | \$566                                   | \$427           | \$279          | \$1,272      |
|                   | Vehicle Maintenance      | \$725        | \$347                                   | \$108           | \$153          | \$608        |
|                   | Vehicle Purchase Fees    | \$2,606      | \$1,667                                 | \$458           | \$641          | \$2,765      |
|                   | New Home Purchase        | \$0          | \$0                                     | \$0             | \$0            | \$0          |
|                   | Second Home Insurance    | \$9,031      | \$3,557                                 | \$2,681         | \$1,755        | \$7,993      |
|                   | Second Home Maintenance  | \$14,474     | \$5,078                                 | \$3,280         | \$3,248        | \$11,606     |
|                   | Second Home Property Tax | \$705        | \$629                                   | \$35            | \$10           | \$675        |
|                   | Second Home Purchase Fee | \$122        | \$109                                   | \$6             | \$2            | \$117        |
|                   | Real Estate Commissions  | \$4,044      | \$2,838                                 | \$636           | \$491          | \$3,965      |
|                   | Total Annual             | \$188,516    | \$54,475                                | \$20,725        | \$32,609       | \$107,809    |
| Total             |                          | \$253,090    | \$82,251                                | \$29,909        |                | \$154,957    |
|                   |                          | ,,           | , | 7,-00           | Ţ :=,: O :     |              |

Table 209. Total Income Generated in Oregon from Marine Recreational Fishing in 2006 (in thousands of dollars)

| uonars)         | OR                       | Expenditures | Direct Impact | Indirect Impact | Induced Impact | Total Impact |
|-----------------|--------------------------|--------------|---------------|-----------------|----------------|--------------|
| Impact Type     | Impact Category          | \$14,740     | \$3,138       | \$912           | \$1,001        | \$5,052      |
| Trip Impacts    | Private Transportation   | 1 4.1,7.10   | ψ0,100        | ΨΟ12            | ψ1,001         | ψ0,002       |
| Trip illipaoto  | Public Transportation    | \$824        | \$345         | \$98            | \$110          | \$552        |
|                 | Auto Rental              | \$23         | \$4           | \$4             | \$2            | \$10         |
|                 | Food from Grocery Stores | \$7,780      |               | \$496           |                | \$2,148      |
|                 | Food from Restaurants    | \$6,340      |               | \$783           | \$722          | \$3,661      |
|                 | Lodging                  | \$9,596      | \$3,059       | \$1,236         | \$1,058        | \$5,354      |
|                 | Boat Fuel                | \$5,783      | \$1,231       | \$358           | \$393          | \$1,982      |
|                 | Boat & Equipment Rental  | \$1,729      | \$550         | \$215           | \$188          | \$953        |
|                 | Charter Fees             | \$6,095      | \$1,938       | \$758           | \$663          | \$3,360      |
|                 | Charter Crew Tips        | \$192        | \$61          | \$24            | \$21           | \$106        |
|                 | Catch Processing         | \$349        | \$111         | \$43            | \$38           | \$192        |
|                 | Access & Parking         | \$219        | \$63          | \$31            | \$23           | \$117        |
|                 | Bait                     | \$2,246      | \$764         | \$232           | \$249          | \$1,244      |
|                 | Ice                      | \$900        | \$138         | \$45            | \$45           | \$228        |
|                 | Tackle Used on Trip      | \$6,075      | \$1,414       | \$394           | \$444          | \$2,252      |
|                 | Tournament Fees          | \$65         | \$21          | \$8             | \$7            | \$36         |
| 1               | Gifts and Souvenirs      | \$1,619      | \$337         | \$48            | \$96           | \$481        |
|                 | Trip Total               | \$64,574     | \$16,557      | \$5,685         | \$5,485        | \$27,728     |
| Durable Impacts | Tackle                   | \$5,926      | \$963         | \$472           | \$362          | \$1,797      |
| Darable Impacts | Rods & Reels             | \$19,973     | \$3,247       | \$1,591         | \$1,219        | \$6,058      |
|                 | Other Gear               | \$9,398      | \$1,528       | \$749           | \$574          | \$2,850      |
|                 | Camping Equipment        | \$5,252      | \$664         | \$321           | \$243          | \$1,227      |
|                 | Binnoculars              | \$731        | \$178         | \$81            | \$65           | \$323        |
|                 | Clothing                 | \$4,252      | \$460         | \$344           | \$198          | \$1,002      |
|                 | Taxidermy                | \$1,136      | \$189         | \$234           | \$106          | \$530        |
|                 | Magazine Subscriptions   | \$1,547      | \$140         | \$87            | \$56           | \$282        |
|                 | Club Dues                | \$494        | \$157         | \$61            | \$54           | \$272        |
|                 | License Fees             | \$17,581     | \$16,122      | \$0             |                | \$26,231     |
|                 | New Boat Purchase        | \$6,882      | \$771         | \$232           | \$247          | \$1,250      |
|                 | Used Boat Purchase       | \$2          | \$1           | \$0             | \$0            | \$1          |
|                 | New Canoe Purchase       | \$0          | \$0           | \$0             | \$0            | \$0          |
|                 | Used Canoe Purchase      | \$278        | \$129         | \$29            | \$39           | \$197        |
|                 | New Accessory Purchase   | \$4,255      | \$1,011       | \$447           | \$358          | \$1,816      |
|                 | Used Accessory Purchase  | \$0          | \$0           | \$0             |                | \$0          |
|                 | Boat Insurance           | \$4,217      | \$1,109       | \$684           | \$441          | \$2,234      |
|                 | Boat Maintenance         | \$2,175      | \$125         | \$59            | \$45           | \$229        |
|                 | Boat Registration        | \$2,549      | \$2,338       | \$0             | \$818          | \$3,156      |
|                 | Boat Storage             | \$1,886      | \$292         | \$416           | \$179          | \$887        |
| 1               | Boat Purchase Fees       | \$11         | \$5           | \$1             | \$1            | \$7          |
| 1               | New Vehicle Purchase     | \$61,423     | \$1,302       | \$1,937         | \$796          | \$4,035      |
| 1               | Used Vehicle Purchase    | \$5,404      | \$2,513       | \$563           | \$758          | \$3,834      |
| 1               | Vehicle Insurance        | \$1,437      | \$378         | \$233           | \$150          | \$761        |
|                 | Vehicle Maintenance      | \$725        | \$266         | \$65            | \$82           | \$414        |
| 1               | Vehicle Purchase Fees    | \$2,606      | \$1,092       | \$315           | \$345          | \$1,751      |
|                 | New Home Purchase        | \$0          | \$0           | \$0             | \$0            | \$0          |
|                 | Second Home Insurance    | \$9,031      | \$2,375       | \$1,465         | \$945          | \$4,784      |
|                 | Second Home Maintenance  | \$14,474     | \$4,894       | \$2,124         | \$1,748        | \$8,766      |
|                 | Second Home Property Tax | \$705        | \$0           | \$22            | \$6            | \$28         |
|                 | Second Home Purchase Fee | \$122        | \$0           | \$4             | \$1            | \$5          |
|                 | Real Estate Commissions  | \$4,044      | \$671         | \$362           | \$264          | \$1,298      |
|                 | Total Annual             | \$188,516    | \$42,918      | \$12,899        | \$20,209       | \$76,027     |
| Total           |                          | \$253,090    | \$59,475      | \$18,584        | \$25,694       | \$103,754    |

Table 210. Total Employment Generated in Oregon from Marine Recreational Fishing in 2006 (employment is total jobs, expenditures are in thousands of dollars)

| Impact Type   |                   | enditures are in thousands OR |            | Direct Impact | Indirect Impact | Induced Impact | Total Impact |
|---|-------------------|-------------------------------|------------|---------------|-----------------|----------------|--------------|
| Private Transportation  | Impact Type       | _                             |            |               |                 |                |              |
| Public Transportation   | Trin Impacts      |                               | <b>4</b> , |               |                 |                |              |
| Auto Rental   \$2.3   | mpaoto            |                               | \$824      | 13            | 2               | 3              | 19           |
| Food from Crocery Stores   \$7,780   38   |                   |                               |            |               | 0               |                |              |
| Food from Restaurants   |                   |                               |            |               | -               |                |              |
| Lodging   \$9,596   139   31   31   31   Boat Fuel   \$5,783   30   9   12   Boat & Equipment Rental   \$1,729   28   6   6   6   Charter Fees   \$6,095   100   22   19   Charter Crew Tips   \$192   3   1   1   1   Catch Processing   \$349   6   1   1   1   1   1   1   1   1   1   |                   |                               |            |               |                 |                | 168          |
| Boat Equipment Rental   \$5,783   30   9   12   |                   |                               |            |               |                 |                |              |
| Boat & Equipment Rental   \$1,729   28   6   6   Charter Fees   \$6,095   1000   22   19   Charter Crew Tips   \$192   3   1   1   1   Catch Processing   \$349   6   1   1   1   1   1   1   1   1   1   |                   |                               |            |               |                 |                |              |
| Charter Fees  |                   |                               | . ,        |               |                 |                |              |
| Charter Crew Tips   |                   |                               |            |               |                 |                |              |
| Catch Processing   \$349  6   |                   |                               |            |               |                 |                |              |
| Access & Parking   \$219   3  |                   |                               |            |               |                 |                |              |
| Bait   \$2,246   33   5   7   |                   |                               |            |               |                 |                | ,            |
| Ice   |                   |                               |            |               |                 |                | 4:           |
| Tackle Used on Trip   |                   |                               |            |               | 1               |                | -            |
| Tournament Fees   \$65  |                   |                               |            |               | 10              | ·              |              |
| Gifts and Souvenirs   \$1,619   19   1   3     Trip Total   \$64,574   666   149   161     Durable Impacts   Tackle   \$5,926   15   10   111     Rods & Reels   \$19,973   50   33   36     Other Gear   \$9,938   24   16   17     Camping Equipment   \$5,252   18   6   7     Binnoculars   \$731   4   2   2     Clothing   \$4,252   22   7   6     Taxidermy   \$1,136   21   20   3     Magazine Subscriptions   \$1,547   3   2   2     Club Dues   \$494   8   2   2   2     License Fees   \$17,581   204   0   194     New Boat Purchase   \$6,882   43   6   7     Used Boat Purchase   \$9,00   0   0     Used Canoe Purchase   \$20   0   0   0     Used Canoe Purchase   \$4,255   34   9   11     Used Accessory Purchase   \$4,255   34   9   11     Used Accessory Purchase   \$4,255   34   9   11     Used Accessory Purchase   \$4,255   34   9   11     Used Accessory Purchase   \$4,217   17   14   13     Boat Maintenance   \$2,175   3   1   1     Boat Maintenance   \$2,175   3   1   1     Boat Registration   \$2,549   30   0   20     Boat Insurance   \$1,886   3   7   5     Boat Purchase   \$6,423   22   41   23     Used Vehicle Purchase   \$6,443   22   41   23     Used Vehicle Purchase   \$6,443   22   41   23     Used Vehicle Purchase   \$6,443   22   41   23     Used Vehicle Purchase   \$6,443   22   41   23     Used Vehicle Maintenance   \$1,437   6   5   4     Vehicle Maintenance   \$1,437   6   5   4     Vehicle Maintenance   \$1,437   6   5   4     Vehicle Maintenance   \$1,437   6   5   4     Vehicle Maintenance   \$1,437   6   5   9   10     New Home Purchase   \$0   0   0   0     Second Home Maintenance   \$1,474   101   49   51     Second Home Purchase   \$60   0   0   0     Real Estate Commissions   \$4,044   28   10   8   |                   |                               | ' '        |               |                 |                |              |
| Trip Total   \$64,574   666   149   161   |                   |                               |            |               | 1               |                |              |
| Durable Impacts   |                   |                               |            |               | 1/10            | _              |              |
| Rods & Reels   \$19.973   50   33   36     Other Gear   \$9,398   24   16   17     Camping Equipment   \$5,252   18   6   7     Binnoculars   \$731   4   2   2   2     Clothing   \$4,252   22   7   6     Taxidermy   \$1,136   21   20   3     Magazine Subscriptions   \$1,547   3   2   2   2     Club Dues   \$494   8   2   2   2     License Fees   \$17,581   204   0   194     New Boat Purchase   \$6,882   43   6   7     Used Boat Purchase   \$2   0   0   0     New Canoe Purchase   \$20   0   0   0     Used Canoe Purchase   \$278   3   1   1     New Accessory Purchase   \$4,255   34   9   11     Used Accessory Purchase   \$4,255   34   9   11     Used Accessory Purchase   \$4,217   17   14   13     Boat Insurance   \$4,217   17   14   13     Boat Registration   \$2,549   30   0   20     Boat Storage   \$1,886   3   7   5     Boat Purchase   \$6,423   22   41   23     Used Vehicle Purchase   \$5,404   50   14   22     Vehicle Insurance   \$1,437   6   5   4     Vehicle Insurance   \$1,437   6   5   4     Vehicle Insurance   \$1,437   6   5   4     Vehicle Insurance   \$1,437   6   5   4     Vehicle Insurance   \$1,437   6   5   4     Vehicle Insurance   \$1,437   6   5   4     Vehicle Insurance   \$1,437   6   5   4     Vehicle Insurance   \$1,437   6   5   4     Vehicle Insurance   \$1,437   6   5   4     Vehicle Insurance   \$1,437   6   5   4     Vehicle Insurance   \$1,437   6   5   4     Vehicle Insurance   \$1,437   6   5   4     Vehicle Insurance   \$1,437   6   5   4     Vehicle Insurance   \$1,437   6   5   4     Vehicle Insurance   \$1,437   6   5   4     Vehicle Insurance   \$1,437   6   5   4     Vehicle Insurance   \$1,437   6   5   4     Vehicle Maintenance   \$1,437   6   5   4     Vehicle Maintenance   \$1,437   6   5   4     Vehicle Maintenance   \$1,437   6   5   4     Vehicle Maintenance   \$1,437   6   5   4     Vehicle Maintenance   \$1,437   6   5   4     Vehicle Maintenance   \$1,437   6   5   4     Vehicle Maintenance   \$1,437   6   5   4     Vehicle Maintenance   \$1,437   6   5   4     Vehicle Maintenance   \$1,437   6   5   4     V | Durable Impacts   |                               |            |               |                 |                |              |
| Other Gear         \$9,398         24         16         17           Camping Equipment         \$5,252         18         6         7           Binnoculars         \$731         4         2         2           Clothing         \$4,252         22         7         6           Taxidermy         \$1,366         21         20         3           Magazine Subscriptions         \$1,547         3         2         2           Club Dues         \$494         8         2         2           Club Dues         \$494         8         2         2           License Fees         \$17,581         204         0         194           New Boat Purchase         \$6,882         43         6         7           Used Boat Purchase         \$2         0         0         0           New Canoe Purchase         \$2         0         0         0           Used Canoe Purchase         \$278         3         1         1           New Accessory Purchase         \$4,255         34         9         11           Used Accessory Purchase         \$0         0         0         0           Boat Insurance         \$4  | Durable illipacts |                               |            |               |                 |                |              |
| Camping Equipment         \$5,252         18         6         7           Binnoculars         \$731         4         2         2           Clothing         \$4,252         22         7         6           Taxidermy         \$1,136         21         20         3           Magazine Subscriptions         \$1,547         3         2         2           Club Dues         \$494         8         2         2           Club Dues         \$17,581         204         0         194           New Boat Purchase         \$17,581         204         0         194           New Boat Purchase         \$6,882         43         6         7           Used Boat Purchase         \$2         0         0         0           New Canoe Purchase         \$2         0         0         0           Used Accessory Purchase         \$20         0         0         0           Used Accessory Purchase         \$4,255         34         9         11           Used Accessory Purchase         \$0         0         0         0           Boat Insurance         \$4,275         3         1         1           Boat Storage <th></th> <th></th> <th></th> <th></th> <th></th> <th></th> <th></th>   |                   |                               |            |               |                 |                |              |
| Binnoculars   \$731   |                   |                               |            |               |                 |                |              |
| Clothing  |                   |                               |            |               |                 |                |              |
| Taxidermy   |                   |                               |            |               |                 |                |              |
| Magazine Subscriptions   \$1,547   3   2   2   2   Club Dues   \$494   8   2   2   2   2   2   2   2   2   2  |                   |                               |            |               |                 |                |              |
| Club Dues   \$494   8   2   2   2   |                   |                               |            |               |                 |                |              |
| License Fees   \$17,581   204   0   194   New Boat Purchase   \$6,882   43   6   7   Used Boat Purchase   \$2   0   0   0   0   0   New Canoe Purchase   \$2   0   0   0   0   0   0   0   0   0  |                   |                               |            |               |                 |                |              |
| New Boat Purchase   |                   |                               |            |               |                 |                |              |
| Used Boat Purchase  |                   |                               |            |               |                 | 7              | 56           |
| New Canoe Purchase  |                   |                               |            |               |                 | 7              |              |
| Used Canoe Purchase   \$278   3   |                   |                               |            |               |                 |                |              |
| New Accessory Purchase         \$4,255         34         9         11           Used Accessory Purchase         \$0         0         0         0           Boat Insurance         \$4,217         17         14         13           Boat Maintenance         \$2,175         3         1         1           Boat Registration         \$2,549         30         0         20           Boat Storage         \$1,886         3         7         5           Boat Purchase Fees         \$11         0         0         0           New Vehicle Purchase         \$61,423         22         41         23           Used Vehicle Purchase         \$5,404         50         14         22           Vehicle Insurance         \$1,437         6         5         4           Vehicle Maintenance         \$725         9         2         2           Vehicle Purchase Fees         \$2,606         15         9         10           New Home Purchase         \$0         0         0         0           Second Home Insurance         \$14,474         101         49         51           Second Home Property Tax         \$705         0         1         0 </th <th></th> <th></th> <th>,</th> <th></th> <th></th> <th></th> <th></th>  |                   |                               | ,          |               |                 |                |              |
| Used Accessory Purchase         \$0         0         0           Boat Insurance         \$4,217         17         14         13           Boat Maintenance         \$2,175         3         1         1           Boat Registration         \$2,549         30         0         20           Boat Storage         \$1,886         3         7         5           Boat Purchase Fees         \$11         0         0         0           New Vehicle Purchase         \$61,423         22         41         23           Used Vehicle Purchase         \$5,404         50         14         22           Vehicle Insurance         \$1,437         6         5         4           Vehicle Purchase Fees         \$2,606         15         9         10           New Home Purchase         \$0         0         0         0           Second Home Insurance         \$9,031         37         29         28           Second Home Maintenance         \$14,474         101         49         51           Second Home Property Tax         \$705         0         1         0           Second Home Purchase Fee         \$122         0         0         0 <th></th> <th></th> <th></th> <th></th> <th></th> <th></th> <th></th>   |                   |                               |            |               |                 |                |              |
| Boat Insurance  |                   |                               |            |               |                 |                |              |
| Boat Maintenance         \$2,175         3         1         1           Boat Registration         \$2,549         30         0         20           Boat Storage         \$1,886         3         7         5           Boat Purchase Fees         \$11         0         0         0           New Vehicle Purchase         \$61,423         22         41         23           Used Vehicle Purchase         \$5,404         50         14         22           Vehicle Insurance         \$1,437         6         5         4           Vehicle Maintenance         \$725         9         2         2           Vehicle Purchase Fees         \$2,606         15         9         10           New Home Purchase         \$0         0         0         0           Second Home Insurance         \$9,031         37         29         28           Second Home Maintenance         \$14,474         101         49         51           Second Home Property Tax         \$705         0         1         0           Second Home Purchase Fee         \$122         0         0         0           Real Estate Commissions         \$4,044         28         10   |                   |                               |            |               | -               |                |              |
| Boat Registration         \$2,549         30         0         20           Boat Storage         \$1,886         3         7         5           Boat Purchase Fees         \$11         0         0         0           New Vehicle Purchase         \$61,423         22         41         23           Used Vehicle Purchase         \$5,404         50         14         22           Vehicle Insurance         \$1,437         6         5         4           Vehicle Maintenance         \$725         9         2         2           Vehicle Purchase Fees         \$2,606         15         9         10           New Home Purchase         \$0         0         0         0           Second Home Insurance         \$9,031         37         29         28           Second Home Maintenance         \$14,474         101         49         51           Second Home Property Tax         \$705         0         1         0           Second Home Purchase Fee         \$122         0         0         0           Real Estate Commissions         \$4,044         28         10         8  |                   |                               |            |               |                 |                |              |
| Boat Storage         \$1,886         3         7         5           Boat Purchase Fees         \$11         0         0         0           New Vehicle Purchase         \$61,423         22         41         23           Used Vehicle Purchase         \$5,404         50         14         22           Vehicle Insurance         \$1,437         6         5         4           Vehicle Maintenance         \$725         9         2         2           Vehicle Purchase Fees         \$2,606         15         9         10           New Home Purchase         \$0         0         0         0           Second Home Insurance         \$9,031         37         29         28           Second Home Maintenance         \$14,474         101         49         51           Second Home Property Tax         \$705         0         1         0           Second Home Purchase Fee         \$122         0         0         0           Real Estate Commissions         \$4,044         28         10  |                   |                               |            |               |                 | ·              |              |
| Boat Purchase Fees         \$11         0         0         0           New Vehicle Purchase         \$61,423         22         41         23           Used Vehicle Purchase         \$5,404         50         14         22           Vehicle Insurance         \$1,437         6         5         4           Vehicle Maintenance         \$725         9         2         2           Vehicle Purchase Fees         \$2,606         15         9         10           New Home Purchase         \$0         0         0         0           Second Home Insurance         \$9,031         37         29         28           Second Home Maintenance         \$14,474         101         49         51           Second Home Property Tax         \$705         0         1         0           Second Home Purchase Fee         \$122         0         0         0           Real Estate Commissions         \$4,044         28         10         8   |                   |                               | . ,        |               |                 |                |              |
| New Vehicle Purchase         \$61,423         22         41         23           Used Vehicle Purchase         \$5,404         50         14         22           Vehicle Insurance         \$1,437         6         5         4           Vehicle Maintenance         \$725         9         2         2           Vehicle Purchase Fees         \$2,606         15         9         10           New Home Purchase         \$0         0         0         0           Second Home Insurance         \$9,031         37         29         28           Second Home Maintenance         \$14,474         101         49         51           Second Home Property Tax         \$705         0         1         0           Second Home Purchase Fee         \$122         0         0         0           Real Estate Commissions         \$4,044         28         10         8   |                   |                               |            |               |                 |                |              |
| Used Vehicle Purchase         \$5,404         50         14         22           Vehicle Insurance         \$1,437         6         5         4           Vehicle Maintenance         \$725         9         2         2           Vehicle Purchase Fees         \$2,606         15         9         10           New Home Purchase         \$0         0         0         0           Second Home Insurance         \$9,031         37         29         28           Second Home Maintenance         \$14,474         101         49         51           Second Home Property Tax         \$705         0         1         0           Second Home Purchase Fee         \$122         0         0         0           Real Estate Commissions         \$4,044         28         10         8  |                   |                               |            |               |                 |                |              |
| Vehicle Insurance         \$1,437         6         5         4           Vehicle Maintenance         \$725         9         2         2           Vehicle Purchase Fees         \$2,606         15         9         10           New Home Purchase         \$0         0         0         0           Second Home Insurance         \$9,031         37         29         28           Second Home Maintenance         \$14,474         101         49         51           Second Home Property Tax         \$705         0         1         0           Second Home Purchase Fee         \$122         0         0         0           Real Estate Commissions         \$4,044         28         10         8   |                   |                               |            |               |                 |                |              |
| Vehicle Maintenance         \$725         9         2         2           Vehicle Purchase Fees         \$2,606         15         9         10           New Home Purchase         \$0         0         0         0           Second Home Insurance         \$9,031         37         29         28           Second Home Maintenance         \$14,474         101         49         51           Second Home Property Tax         \$705         0         1         0           Second Home Purchase Fee         \$122         0         0         0           Real Estate Commissions         \$4,044         28         10         8   |                   |                               |            |               |                 |                |              |
| Vehicle Purchase Fees         \$2,606         15         9         10           New Home Purchase         \$0         0         0         0           Second Home Insurance         \$9,031         37         29         28           Second Home Maintenance         \$14,474         101         49         51           Second Home Property Tax         \$705         0         1         0           Second Home Purchase Fee         \$122         0         0         0           Real Estate Commissions         \$4,044         28         10         8   |                   |                               |            |               |                 |                |              |
| New Home Purchase         \$0         0         0           Second Home Insurance         \$9,031         37         29         28           Second Home Maintenance         \$14,474         101         49         51           Second Home Property Tax         \$705         0         1         0           Second Home Purchase Fee         \$122         0         0         0           Real Estate Commissions         \$4,044         28         10         8   |                   |                               |            |               |                 |                |              |
| Second Home Insurance         \$9,031         37         29         28           Second Home Maintenance         \$14,474         101         49         51           Second Home Property Tax         \$705         0         1         0           Second Home Purchase Fee         \$122         0         0         0           Real Estate Commissions         \$4,044         28         10         8   |                   |                               |            |               | _               |                | 1            |
| Second Home Maintenance         \$14,474         101         49         51           Second Home Property Tax         \$705         0         1         0           Second Home Purchase Fee         \$122         0         0         0           Real Estate Commissions         \$4,044         28         10         8  |                   |                               |            |               |                 |                |              |
| Second Home Property Tax         \$705         0         1         0           Second Home Purchase Fee         \$122         0         0         0           Real Estate Commissions         \$4,044         28         10         8   |                   |                               |            |               |                 |                |              |
| Second Home Purchase Fee         \$122         0         0         0           Real Estate Commissions         \$4,044         28         10         8  |                   |                               |            |               |                 |                |              |
| Real Estate Commissions \$4,044 28 10 8   |                   |                               |            |               |                 |                |              |
|   |                   |                               |            |               |                 |                |              |
| I Otal Allitual   \$100,310  /09  294  480  |                   |                               |            |               |                 |                |              |
|   | Total             | i otai Annuai                 |            |               |                 |                |              |

Table 211. Total Economic Impacts Generated in Oregon from Marine Recreational Fishing Trip Expenditures by Resident Status and Mode in 2006 (in thousands of dollars except employment is total jobs)

| 0              | R               | Expenditures (\$1,000) | Output (\$1,000) | Value Added (\$1,000) | Income (\$1,000) | Employment (Jobs) |  |  |
|----------------|-----------------|------------------------|------------------|-----------------------|------------------|-------------------|--|--|
| Fishing Mode   | Resident Status | \$7,280                | \$11,299         | \$6,349               | \$3,660          | 147               |  |  |
| Party/Charter  | Resident        |                        |                  |                       |                  |                   |  |  |
|                | Non-Resident    | \$4,036                | \$6,224          | \$3,530               | \$2,045          | 81                |  |  |
|                | Total           | \$11,317               | \$17,523         | \$9,879               | \$5,705          | 228               |  |  |
| Private/Rental | Resident Status | \$25,879               | \$30,695         | \$17,743              | \$10,491         | 350               |  |  |
|                | Resident        |                        |                  |                       |                  |                   |  |  |
|                | Non-Resident    | \$12,907               | \$16,702         | \$9,584               | \$5,622          | 194               |  |  |
|                | Total           | \$38,786               | \$47,397         | \$27,328              | \$16,113         | 544               |  |  |
| Shore          | Resident Status | \$10,718               | \$13,176         | \$7,490               | \$4,471          | 157               |  |  |
|                | Resident        |                        |                  |                       |                  |                   |  |  |
|                | Non-Resident    | \$3,753                | \$4,272          | \$2,452               | \$1,438          | 47                |  |  |
|                | Total           | \$14,471               | \$17,448         | \$9,941               | \$5,909          | 205               |  |  |
| Total          | Resident Status | \$43,878               | \$55,170         | \$31,583              | \$18,622         | 654               |  |  |
|                | Resident        |                        |                  |                       |                  |                   |  |  |
|                | Non-Resident    | \$20,697               | \$27,197         | \$15,566              | \$9,106          | 323               |  |  |
|                | Total           | \$64.574               | \$82,368         | \$47.148              | \$27,728         | 977               |  |  |

Table 212. Federal and State Tax Impacts Generated in Oregon from Marine Recreational Fishing in 2006 (in thousands of dollars)

| Category                                     | Entity                               |          |                     |                         | Enterprises (Corporations) |                     | Total             |
|--|--------------------------------------|----------|---------------------|-------------------------|----------------------------|---------------------|-------------------|
| Transfers                                    | Enterprises (Corporations)           | \$87     | 1 Toprictary income | Household Expellultures | Enterprises (corporations) | munect Business Tax | \$87              |
| Enterprise Sub-Total                         | Enterprises (Corporations)           | \$87     | •                   |                         | •                          |                     | \$87              |
| Corporate Profits Tax                        | Federal Government Non-Defense       | φον      | •                   |                         | \$3.496                    |                     | \$3,496           |
| Indirect Business Tax: Custom Duty           | Federal Government Non-Defense       |          | •                   |                         | ψ0,400                     | \$568               |                   |
| Indirect Business Tax: Excise Tax            | Federal Government Non-Defense       |          | •                   | -                       | <u> </u>                   | \$1.530             |                   |
| Indirect Business Tax: Fed Non Taxes         | Federal Government Non-Defense       |          | •                   | •                       | •                          | \$694               |                   |
| Personal Tax: Estate and Gift Tax            | Federal Government Non-Defense       |          | •                   |                         | •                          | φοση                | Ψ00-1             |
| Personal Tax: Locate and One Tax             | Federal Government Non-Defense       |          | •                   | \$6,276                 | <u>.</u>                   |                     | \$6,276           |
| Personal Tax: Non Taxes (Fines-Fees)         | Federal Government Non-Defense       |          | •                   | ψ0,2.                   | •                          |                     | Ψ0,2.0            |
|  | Federal Government Non-Defense       | \$5,296  | \$494               |                         |                            |                     | \$5,789           |
| Coda modranos rax Employes communication     | Todatal Government Henry Belence     | ψ5,255   | <b>\$101</b>        | •                       |                            |                     | φο,, σο           |
| Social Insurance Tax-Employer Contribution   | Federal Government Non-Defense       | \$5,374  |                     |                         |                            |                     | \$31              |
| Federal Non Defense Sub-Total                | Federal Government Non-Defense       | £40.070  | \$494               | <b>\$0.070</b>          | <b>#2.400</b>              | <b>0.700</b>        | <b>*</b> 00 700   |
| Corporate Profit Tax                         | State/Local Government Non-Detense   | \$10,670 | \$494               | \$6,276                 | \$3,496                    | \$2,792             | \$23,728<br>\$456 |
|  | State/Local Government Non-Education |          |                     | •                       | •                          |                     |                   |
| Dividends                                    |                                      |          |                     | •                       | •                          |                     | \$1,395           |
| Indirect Business Tax: Motor Vehicle License | State/Local Government Non-Education |          | •                   | •                       | •                          | \$328               | \$328             |
| Indirect Business Tax: Other Taxes           | State/Local Government Non-Education |          |                     |                         |                            | \$1,775             | \$1,775           |
| Indirect Business Tax: Property Tax          | State/Local Government Non-Education |          |                     |                         |                            | \$7,564             | \$7,564           |
| Indirect Business Tax: S/L Non Taxes         | State/Local Government Non-Education |          |                     |                         |                            | \$1,338             | \$1,338           |
| Indirect Business Tax: Sales Tax             | State/Local Government Non-Education |          |                     |                         |                            | \$0                 | \$0               |
| Indirect Business Tax: Severance Tax         | State/Local Government Non-Education |          |                     |                         |                            | \$30                | \$30              |
| Personal Tax: Estate and Gift Tax            | State/Local Government Non-Education |          |                     |                         |                            |                     |                   |
| Personal Tax: Income Tax                     | State/Local Government Non-Education |          |                     | \$3,418                 |                            |                     | \$3,418           |
| Personal Tax: Motor Vehicle License          | State/Local Government Non-Education |          |                     | \$165                   |                            |                     | \$165             |
| Personal Tax: Non Taxes (Fines-Fees)         | State/Local Government Non-Education |          | •                   | \$342                   |                            |                     | \$342             |
| Personal Tax: Other Tax (Fish/Hunt)          | State/Local Government Non-Education |          |                     | \$97                    |                            |                     | \$97              |
| Personal Tax: Property Tax                   | State/Local Government Non-Education |          |                     | \$44                    |                            |                     | \$44              |
| Social Insurance Tax-Employee Contribution   | State/Local Government Non-Education | \$8      |                     |                         |                            | •                   | \$8               |
| Social Insurance Tax-Employer Contribution   | State/Local Government Non-Education | \$31     |                     |                         |                            |                     | \$31              |
| State/Local Sub-Total                        | State/Local Government Non-Education | \$39     |                     | \$4,066                 | \$1,850                    | \$11,036            | \$16,992          |
| Total  | All                                  | \$10,796 |                     | \$10,342                | \$5,346                    |                     | \$40,806          |

Table 213. Mean Expenditures by Mode and Resident Status in Washington in 2006

|                                    | WA  |                               | dent Status in     | Resider        | nt Status        | Resident Status |  |  |  |
|------------------------------------|---|-------------------------------|--------------------|----------------|------------------|-----------------|--|--|--|
|                                    |   |                               | Resid              |                | Non-Res          |                 |  |  |  |
| Evenenditure Ture                  | Francisco Cotonomi                          | Fishing Made                  | Mean Expenditure   | Standard Error | Mean Expenditure | Standard Err    |  |  |  |
| Expenditure Type Trip Expenditures | Expenditure Category Private Transportation | Fishing Mode<br>Party/Charter | \$28.75            | 5.24           | \$39.56          | 15              |  |  |  |
| Trip Experiorures                  | Private Transportation                      | Private/Rental                | \$12.83            | 0.7            | \$27.33          | 3               |  |  |  |
|                                    |   | Shore                         | \$12.63            | 1.23           | \$21.79          | 4               |  |  |  |
|                                    | Public Transportation                       | Party/Charter                 | \$0.00             | 1.23           |                  | 9               |  |  |  |
|                                    | r ubile Transportation                      | Private/Rental                | \$0.04             | 0.03           | \$22.82          | 4               |  |  |  |
|                                    |   | Shore                         | \$0.04             | 0.03           | \$14.02          | 4               |  |  |  |
|                                    | Auto Rental                                 | Party/Charter                 | \$0.00             | 0.00           |                  | -               |  |  |  |
|                                    | , tato ito ita                              | Private/Rental                | \$0.27             | 0.26           | \$8.51           | 2               |  |  |  |
|                                    |   | Shore                         | \$0.00             | 0.20           | \$7.29           | 3               |  |  |  |
|                                    | Food from Grocery Stores                    | Party/Charter                 | \$15.49            | 2.47           | \$6.93           |                 |  |  |  |
|                                    |   | Private/Rental                | \$11.24            | 0.61           | \$11.65          | 1               |  |  |  |
|                                    |   | Shore                         | \$7.03             | 1.4            | \$6.02           | (               |  |  |  |
|                                    | Food from Restaurants                       | Party/Charter                 | \$16.49            | 2.07           | \$16.71          | į               |  |  |  |
|                                    |   | Private/Rental                | \$7.00             | 0.61           | \$10.96          | ,               |  |  |  |
|                                    |   | Shore                         | \$4.35             | 1.03           | \$8.19           |                 |  |  |  |
|                                    | Lodging                                     | Party/Charter                 | \$21.14            | 3.12           | \$7.04           | 2               |  |  |  |
|                                    |   | Private/Rental                | \$6.68             | 0.83           | \$14.05          | 2               |  |  |  |
|                                    |   | Shore                         | \$4.81             | 1.3            | \$10.87          | ,               |  |  |  |
|                                    | Boat Fuel                                   | Private/Rental                | \$26.11            | 3.69           | \$12.47          |                 |  |  |  |
|                                    | Boat & Equipment Rental                     | Party/Charter                 | \$0.18             | 0.13           | \$0.00           |                 |  |  |  |
|                                    |   | Private/Rental                | \$8.75             | 1.16           |                  | ,               |  |  |  |
|                                    | <u></u>                                     | Shore                         | \$0.00             | 0              |                  |                 |  |  |  |
|                                    | Charter Fees                                | Party/Charter                 | \$113.97           | 14.06          |                  |                 |  |  |  |
|                                    | Charter Crew Tips                           | Party/Charter                 | \$6.39             | 0.97           | \$4.63           |                 |  |  |  |
|                                    | Catch Processing                            | Party/Charter                 | \$1.36             | 0.54           | \$0.08           |                 |  |  |  |
|                                    |   | Private/Rental                | \$0.09             | 0.04           | \$0.01           | (               |  |  |  |
|                                    |   | Shore                         | \$0.03             | 0.02           | \$0.00           |                 |  |  |  |
|                                    | Access & Parking                            | Party/Charter                 | \$0.14             | 0.1            | \$0.21           |                 |  |  |  |
|                                    |   | Private/Rental                | \$0.69             | 0.11           | \$0.78           |                 |  |  |  |
|                                    |   | Shore                         | \$0.26             | 0.11           | \$0.10           | 1               |  |  |  |
|                                    | Bait  | Party/Charter                 | \$0.47             | 0.24           | \$0.01           | 1               |  |  |  |
|                                    |   | Private/Rental                | \$3.65             | 0.19           | \$2.71           | 1               |  |  |  |
|                                    |   | Shore                         | \$1.35             | 0.28           | \$1.41           |                 |  |  |  |
|                                    | Ice   | Party/Charter                 | \$1.07             | 0.19           |                  |                 |  |  |  |
|                                    |   | Private/Rental                | \$1.58             | 0.14           | \$0.84           |                 |  |  |  |
|                                    |   | Shore                         | \$0.39             | 0.1            | \$0.42           |                 |  |  |  |
|                                    | Tackle Used on Trip                         | Party/Charter                 | \$2.48             | 1.09           | \$1.07           |                 |  |  |  |
|                                    |   | Private/Rental                | \$11.26            | 0.94           |                  |                 |  |  |  |
|                                    |   | Shore                         | \$12.69            | 2.16           |                  |                 |  |  |  |
|                                    | Tournament Fees                             | Party/Charter                 | \$2.12             | 0.37           | \$0.54           |                 |  |  |  |
|                                    |   | Private/Rental                | \$0.97             | 0.22           | \$0.01           |                 |  |  |  |
|                                    |   | Shore                         | \$0.00             | 0              |                  |                 |  |  |  |
|                                    | Gifts and Souvenirs                         | Party/Charter                 | \$4.30             | 1.3            | \$7.63           | :               |  |  |  |
|                                    |   | Private/Rental                | \$0.47             | 0.09           | \$7.30           |                 |  |  |  |
|                                    | Tain Tatal                                  | Shore<br>Party/Charter        | \$1.21             | 0.38           |                  | -               |  |  |  |
|                                    | Trip Total                                  | Party/Charter                 | \$214.36           | 31.9<br>9.58   |                  | 6               |  |  |  |
|                                    |   | Private/Rental<br>Shore       | \$91.65<br>\$42.34 | 8.04           | \$85.16          | 2               |  |  |  |
| uipment Expenditures               | Tackle                                      | Silore                        | \$57.28            | 4.25           | \$11.35          |                 |  |  |  |
| uipinent Expenditures              | Rods & Reels                                |                               | \$78.71            | 5.17           | \$7.75           |                 |  |  |  |
|                                    | Other Gear                                  | 1                             | \$40.88            | 3.53           | \$4.80           |                 |  |  |  |
|                                    | Camping Equipment                           | <b>†</b>                      | \$9.81             | 1.9            | \$0.52           |                 |  |  |  |
|                                    | Binnoculars                                 | <del> </del>                  | \$6.59             | 1.89           | \$2.59           |                 |  |  |  |
|                                    | Clothing                                    | 1                             | \$36.61            | 2.81           | \$1.95           |                 |  |  |  |
|                                    | Taxidermy                                   |                               | \$1.49             | 0.54           |                  |                 |  |  |  |
|                                    | Magazine Subscriptions                      | 1                             | \$12.52            | 1.4            | \$4.93           |                 |  |  |  |
|                                    | Club Dues                                   | 1                             | \$6.97             | 1.31           | \$0.81           |                 |  |  |  |
|                                    | License Fees                                | İ                             | \$45.36            | 2.52           | \$40.50          |                 |  |  |  |
|                                    | New Boat Purchase                           | 1                             | \$1,290.52         | 307.53         |                  |                 |  |  |  |
|                                    | Used Boat Purchase                          | İ                             | \$7.55             | 3.22           | \$0.00           |                 |  |  |  |
|                                    | New Canoe Purchase                          |                               | \$11.58            | 4.13           | \$0.00           |                 |  |  |  |
|                                    | Used Canoe Purchase                         |                               | \$0.09             | 0.09           |                  |                 |  |  |  |
|                                    | New Accessory Purchase                      |                               | \$213.03           | 29.28          |                  | 4               |  |  |  |
|                                    | Used Accessory Purchase                     |                               | \$0.28             | 0.18           |                  |                 |  |  |  |
|                                    | Boat Insurance                              |                               | \$77.01            | 6.73           | \$7.02           |                 |  |  |  |
|                                    | Boat Maintenance                            |                               | \$118.11           | 16.27          |                  | 2               |  |  |  |
|                                    | Boat Registration                           |                               | \$31.03            | 3.64           | \$6.72           |                 |  |  |  |
|                                    | Boat Storage                                |                               | \$139.37           | 21.53          |                  | 1               |  |  |  |
|                                    | Boat Purchase Fees                          |                               | \$17.87            | 4.3            |                  |                 |  |  |  |
|                                    | New Vehicle Purchase                        |                               | \$75.49            | 34.78          |                  |                 |  |  |  |
|                                    | Used Vehicle Purchase                       |                               | \$12.18            | 10.64          |                  |                 |  |  |  |
|                                    | Vehicle Insurance                           |                               | \$25.15            | 4.47           | \$5.46           |                 |  |  |  |
|                                    | Vehicle Maintenance                         |                               | \$0.74             | 0.24           | \$5.07           |                 |  |  |  |
|                                    | Vehicle Purchase Fees                       |                               | \$2.37             | 1.16           |                  |                 |  |  |  |
|                                    | New Home Purchase                           |                               | \$0.00             | 0              |                  |                 |  |  |  |
|                                    | Second Home Insurance                       |                               | \$5.08             | 2.09           |                  | 1               |  |  |  |
|                                    | Second Home Maintenance                     |                               | \$16.46            | 6.47           | \$55.45          | 5               |  |  |  |
|                                    | Second Home Property Tax                    |                               | \$3.30             | 3.08           |                  |                 |  |  |  |
|                                    | Second Home Purchase Fee                    |                               | \$0.22             | 0.22           | \$8.61           |                 |  |  |  |
|                                    | Real Estate Commissions                     | i e                           | \$18.04            | 18.04          |                  |                 |  |  |  |
|                                    | Real Estate Commissions                     |                               |                    |                |                  |                 |  |  |  |

Table 214. Total Marine Recreational Fishing Expenditures in Washington by Resident Status in 2006 (in thousands of dollars)

| housands of doll         | WA WA   |                                 | 1  |  | Residen  | t Statue   |   |  |
|--------------------------|---|---------------------------------|--|--|--|--|---|--|
|                          | WA  |                                 |  | Resident   | Residen  | Non-Resident   |   |  |
|                          |   |                                 | Total Expenditure  | Lower Bound  | Upper Bound  | Total Expenditure  |   | Upper Bound  |
| Expenditure Type         | Expenditure Category  | Fishing Mode                    | \$1,453  | \$931  | \$1,975  | \$256  | \$55  | \$45   |
| Trip Expenditures        | Private Transportation  | Party/Charter                   |  |  |  |  |   |  |
|                          |   | Private/Rental                  | \$956  | \$852  | \$1,059  | \$260  | \$188   | \$33   |
|                          |   | Shore                           | \$4,625  | \$3,529  | \$5,721  | \$1,266  | \$784   | \$1,74   |
|                          | Public Transportation   | Party/Charter                   | \$0  | \$0  | \$0  | \$86   | \$0   | \$21   |
|                          |   | Private/Rental                  | \$3  | \$0  | \$7  | \$217  | \$125   | \$31   |
|                          |   | Shore                           | \$17   | \$0  | \$41   | \$814  | \$353   | \$1,27   |
|                          | Auto Rental   | Party/Charter                   | \$0  | \$0  | \$0  | \$0  | \$0   | \$   |
|                          |   | Private/Rental                  | \$20   | \$0  | \$58   | \$81   | \$28  | \$13<br>\$84   |
|                          | F   | Shore                           | \$0<br>\$783   | \$0<br>\$537   | \$0<br>\$1,029   | \$423<br>\$45  | \$1<br>\$18                                   | \$04<br>\$7  |
|                          | Food from Grocery Stores  | Party/Charter<br>Private/Rental | \$837  | \$747  | \$1,029  | \$111  | \$85  | \$13   |
|                          |   | Shore                           | \$3,192  | \$1,945  | \$4,438  | \$350  | \$238   | \$46   |
|                          | Food from Restaurants   | Party/Charter                   | \$833  | \$626  | \$1,041  | \$108  | \$43  | \$17   |
|                          | 1 ood from Restaurants  | Private/Rental                  | \$521  | \$432  | \$610  | \$104  | \$73  | \$13   |
|                          |   | Shore                           | \$1,976  | \$1,057  | \$2,896  | \$476  | \$259   | \$69   |
|                          | Lodging   | Party/Charter                   | \$1,068  | \$756  | \$1,380  | \$45   | \$11  | \$8  |
|                          |   | Private/Rental                  | \$498  | \$377  | \$619  | \$134  | \$85  | \$18   |
|                          |   | Shore                           | \$2,182  | \$1,024  | \$3,341  | \$631  | \$221   | \$1,04   |
|                          | Boat Fuel   | Private/Rental                  | \$1,945  | \$1,405  | \$2,484  | \$119  | \$74  | \$16   |
|                          | Boat & Equipment Rental   | Party/Charter                   | \$9  | \$0  | \$22   | \$0  | \$0   | \$   |
|                          | 10,   | Private/Rental                  | \$652  | \$483  | \$821  | \$69   | \$35  | \$10   |
|                          |   | Shore                           | \$0  | \$0  | \$0  | \$0  | \$0   | \$   |
|                          | Charter Fees  | Party/Charter                   | \$5,760  | \$4,349  | \$7,170  | \$463  | \$183   | \$74   |
|                          | Charter Crew Tips   | Party/Charter                   | \$323  | \$226  | \$420  | \$30   | \$0   | \$6  |
|                          | Catch Processing  | Party/Charter                   | \$69   | \$15   | \$123  | \$1  | \$0   | \$   |
|                          |   | Private/Rental                  | \$7  | \$2  | \$12   | \$0  | \$0   | \$   |
|                          |   | Shore                           | \$15   | \$0  | \$37   | \$0  |   | \$   |
|                          | Access & Parking  | Party/Charter                   | \$7  | \$0  | \$17   | \$1  | \$0   | \$   |
|                          | l   | Private/Rental                  | \$52   | \$36   | \$67   | \$7  | \$2   | \$1  |
|                          |   | Shore                           | \$117  | \$23   | \$212  | \$6  | \$0   | \$1  |
|                          | Bait  | Party/Charter                   | \$24   | \$0  | \$48   | \$0  | \$0   | \$   |
|                          |   | Private/Rental                  | \$272  | \$244  | \$300  | \$26   | \$17  | \$3  |
|                          |   | Shore                           | \$612  | \$366  | \$859  | \$82   | \$24  | \$13   |
|                          | Ice   | Party/Charter                   | \$54   | \$35   | \$74   | \$2  | \$0   | \$   |
|                          |   | Private/Rental                  | \$118  | \$97   | \$139  | \$8  | \$5   | \$1  |
|                          |   | Shore                           | \$175  | \$87   | \$263  | \$25   | \$6   | \$4  |
|                          | Tackle Used on Trip   | Party/Charter                   | \$125  | \$17   | \$234  | \$7  | \$0   | \$1  |
| -                        |   | Private/Rental                  | \$839  | \$701  | \$977  | \$56   | \$34  | \$7  |
|                          |   | Shore                           | \$5,761  | \$3,835  | \$7,687  | \$662  | \$378   | \$94   |
|                          | Tournament Fees   | Party/Charter                   | \$107  | \$70   | \$144  | \$3  | \$0   | \$   |
|                          |   | Private/Rental                  | \$72   | \$41   | \$104  | \$0  | \$0   | \$   |
|                          |   | Shore                           | \$0  | \$0  | \$0  | \$0  | \$0   | \$   |
|                          | Gifts and Souvenirs   | Party/Charter                   | \$217  | \$88   | \$347  | \$49   | \$12  | \$8  |
|                          |   | Private/Rental                  | \$35   | \$22   | \$47   | \$70   | \$33  | \$10   |
|                          |   | Shore                           | \$547  | \$210  | \$884  | \$211  | \$81  | \$34   |
| Equipment Expenditures   | Trip Total  | Party/Charter                   | \$10,832   | \$7,650  | \$14,022   | \$1,097  | \$322   | \$1,92   |
|                          |   | Private/Rental                  | \$6,825  | \$5,438  | \$8,231  | \$1,262  | \$784   | \$1,74   |
|                          | Mada Cub Tatal  | Shore                           | \$19,220   | \$12,076   | \$26,378   | \$4,946  | \$2,345                                       | \$7,54   |
|                          | Mode Sub-Total Tackle   | All                             | \$36,878<br>\$31,320   | \$25,164<br>\$26,759                                   | \$48,632<br>\$35,881   | \$7,306<br>\$794   | \$3,450<br>\$551                              | \$11,21<br>\$1,03  |
|                          | Rods & Reels  |                                 | \$43,034   | \$37,483   | \$48,584   | \$542  | \$243   | \$1,03   |
|                          | Other Gear  |                                 | \$22,352   |  | \$26,139   | \$336  | \$243   | \$45   |
|                          | Camping Equipment   | 1                               | \$5,363  | \$18,566<br>\$3,323                                    | \$7,403  | \$36<br>\$36   | \$214   | \$45   |
|                          | Binnoculars   |                                 | \$3,603  | \$1,577  | \$5,628  | \$181  | \$0   | \$52   |
|                          | Clothing  | İ                               | \$20,019   | \$17,010   | \$23,028   | \$136  | \$39  | \$23   |
|                          | Taxidermy   | Ì                               | \$816  | \$234  | \$1,399  | \$40   | \$0   | \$8  |
|                          | Magazine Subscriptions  | İ                               | \$6,845  | \$5,341  | \$8,349  | \$345  | \$225   | \$46   |
|                          | Club Dues   |                                 | \$3,809  | \$2,402  | \$5,217  | \$57   | \$24  | \$8  |
|                          | License Fees  | 1                               | \$24,802   | \$22,094   | \$27,509   | \$2,833  | \$2,474                                       | \$3,19   |
|                          | New Boat Purchase   |                                 | \$705,602  | \$376,010  | \$1,035,193  | \$0  |   | \$   |
|                          | Used Boat Purchase  |                                 | \$4,127  | \$677  | \$7,577  | \$0  | \$0   | \$   |
|                          | New Canoe Purchase  |                                 | \$6,332  | \$1,907  | \$10,756   | \$0  |   | \$   |
|                          | Used Canoe Purchase   |                                 | \$52   | \$0  | \$152  | \$0  |   | \$   |
|                          | New Accessory Purchase  |                                 | \$116,476  | \$85,086   | \$147,866  | \$4,779  |   | \$10,82  |
|                          | Used Accessory Purchase   |                                 | \$152  | \$0  | \$348  | \$0  | \$0   | \$   |
|                          | Boat Insurance  |                                 | \$42,105   | \$34,887   | \$49,324   | \$491  | \$63  | \$91   |
|                          | Boat Maintenance  |                                 | \$64,579   | \$47,134   | \$82,024   | \$2,634  | \$0   | \$5,87   |
|                          | Boat Registration   |                                 | \$16,964   | \$13,058   | \$20,870   | \$470  | \$0   | \$1,19   |
|                          | Boat Storage  | 1                               | \$76,201   | \$53,127   | \$99,276   | \$1,353  | \$0   | \$2,86   |
|                          | Boat Purchase Fees  |                                 | \$9,770  | \$5,161  | \$14,380   | \$0  | \$0   | \$   |
|                          | New Vehicle Purchase  |                                 | \$41,275   | \$4,007  | \$78,543   | \$485  | \$0   | \$1,43   |
|                          |   |                                 | \$6,658  | \$0  | \$18,061   | \$539  | \$0   | \$1,59   |
|                          | Used Vehicle Purchase   |                                 |  | \$8,964  | \$18,544   | \$382  | \$0   | \$83   |
|                          | Vehicle Insurance   |                                 | \$13,754   |  |  |  |   |  |
|                          | Vehicle Insurance<br>Vehicle Maintenance  |                                 | \$403  | \$149  | \$657  | \$354  | \$0   |  |
|                          | Vehicle Insurance   |                                 |  | \$149<br>\$52  |  | \$91   | \$0   | \$27   |
|                          | Vehicle Insurance Vehicle Maintenance Vehicle Purchase Fees New Home Purchase   |                                 | \$403<br>\$1,298<br>\$0  | \$149<br>\$52<br>\$0                                   | \$657<br>\$2,544<br>\$0  | \$91<br>\$0  | \$0<br>\$0                                    | \$27<br>\$   |
|                          | Vehicle Insurance Vehicle Maintenance Vehicle Purchase Fees New Home Purchase Second Home Insurance   |                                 | \$403<br>\$1,298<br>\$0<br>\$2,777                                 | \$149<br>\$52<br>\$0<br>\$541                          | \$657<br>\$2,544<br>\$0<br>\$5,013   | \$91<br>\$0<br>\$970                                     | \$0<br>\$0<br>\$0                             | \$27<br>\$<br>\$2,49   |
|                          | Vehicle Insurance Vehicle Maintenance Vehicle Purchase Fees New Home Purchase   |                                 | \$403<br>\$1,298<br>\$0  | \$149<br>\$52<br>\$0                                   | \$657<br>\$2,544<br>\$0<br>\$5,013<br>\$15,939                                 | \$91<br>\$0  | \$0<br>\$0<br>\$0<br>\$0                      | \$27<br>\$<br>\$2,49<br>\$11,18  |
|                          | Vehicle Insurance Vehicle Maintenance Vehicle Purchase Fees New Home Purchase Second Home Insurance Second Home Maintenance Second Home Property Tax                          |                                 | \$403<br>\$1,298<br>\$0<br>\$2,777<br>\$9,002<br>\$1,806           | \$149<br>\$52<br>\$0<br>\$541<br>\$2,065<br>\$0        | \$657<br>\$2,544<br>\$0<br>\$5,013<br>\$15,939<br>\$5,109                      | \$91<br>\$0<br>\$970<br>\$3,879<br>\$210                 | \$0<br>\$0<br>\$0<br>\$0<br>\$0               | \$27<br>\$<br>\$2,49<br>\$11,18<br>\$62                                    |
|                          | Vehicle Insurance Vehicle Maintenance Vehicle Purchase Fees New Home Purchase Second Home Insurance Second Home Maintenance Second Home Property Tax Second Home Purchase Fee |                                 | \$403<br>\$1,298<br>\$0<br>\$2,777<br>\$9,002<br>\$1,806<br>\$119  | \$149<br>\$52<br>\$0<br>\$541<br>\$2,065<br>\$0<br>\$0 | \$657<br>\$2,544<br>\$0<br>\$5,013<br>\$15,939<br>\$5,109<br>\$351             | \$91<br>\$0<br>\$970<br>\$3,879<br>\$210<br>\$602        | \$0<br>\$0<br>\$0<br>\$0<br>\$0<br>\$0        | \$27<br>\$<br>\$2,49<br>\$11,18<br>\$62<br>\$1,78                          |
|                          | Vehicle Insurance Vehicle Maintenance Vehicle Purchase Fees New Home Purchase Second Home Insurance Second Home Maintenance Second Home Property Tax                          |                                 | \$403<br>\$1,298<br>\$0<br>\$2,777<br>\$9,002<br>\$1,1806<br>\$119 | \$149<br>\$52<br>\$0<br>\$541<br>\$2,065<br>\$0<br>\$0 | \$657<br>\$2,544<br>\$0<br>\$5,013<br>\$15,939<br>\$5,109<br>\$351<br>\$29,198 | \$91<br>\$0<br>\$970<br>\$3,879<br>\$210<br>\$602<br>\$0 | \$0<br>\$0<br>\$0<br>\$0<br>\$0<br>\$0<br>\$0 | \$27<br>\$<br>\$2,49<br>\$11,18<br>\$62<br>\$1,78                          |
| itate Total Expenditures | Vehicle Insurance Vehicle Maintenance Vehicle Purchase Fees New Home Purchase Second Home Insurance Second Home Maintenance Second Home Property Tax Second Home Purchase Fee |                                 | \$403<br>\$1,298<br>\$0<br>\$2,777<br>\$9,002<br>\$1,806<br>\$119  | \$149<br>\$52<br>\$0<br>\$541<br>\$2,065<br>\$0<br>\$0 | \$657<br>\$2,544<br>\$0<br>\$5,013<br>\$15,939<br>\$5,109<br>\$351             | \$91<br>\$0<br>\$970<br>\$3,879<br>\$210<br>\$602        | \$0<br>\$0<br>\$0<br>\$0<br>\$0<br>\$0<br>\$0 | \$79<br>\$27<br>\$<br>\$2,49<br>\$11,48<br>\$62<br>\$1,78<br>\$<br>\$33,04 |

275

Table 215. Total Economic Impacts Generated in Washington from Marine Recreational Fishing Expenditures by Resident Status in 2006 (in thousands of dollars except employment is total jobs)

| WA                    |                 | Expenditures | Direct Impact | Indirect Impact | Induced Impact | Total Impact |
|-----------------------|-----------------|--------------|---------------|-----------------|----------------|--------------|
| Impact Type           | Resident Status | \$1,328,157  | \$643,802     | \$218,078       | \$225,081      | \$1,086,961  |
| Output (\$1,000)      | Resident        |              |               |                 |                |              |
|                       | Non-Resident    | \$29,845     | \$20,481      | \$7,410         | \$12,067       | \$39,959     |
|                       | Total           | \$1,358,002  | \$664,283     | \$225,489       | \$237,148      | \$1,126,920  |
| Value Added (\$1,000) | Resident Status | \$1,328,157  | \$326,942     | \$121,404       | \$132,849      | \$581,194    |
|                       | Resident        |              |               |                 |                |              |
|                       | Non-Resident    | \$29,845     | \$12,914      | \$3,891         | \$8,475        | \$25,280     |
|                       | Total           | \$1,358,002  | \$339,856     | \$125,294       | \$141,324      | \$606,474    |
| Income (\$1,000)      | Resident Status | \$1,328,157  | \$228,445     | \$77,378        | \$71,493       | \$377,316    |
|                       | Resident        |              |               |                 |                |              |
|                       | Non-Resident    | \$29,845     | \$9,391       | \$2,477         | \$5,814        | \$17,682     |
|                       | Total           | \$1,358,002  | \$237,837     | \$79,855        | \$77,306       | \$394,998    |
| Employment (Jobs)     | Resident Status | \$1,328,157  | 7,290         | 1,478           | 1,873          | 10,641       |
|                       | Resident        |              |               |                 |                |              |
|                       | Non-Resident    | \$29,845     | 212           | 49              | 124            | 384          |
|                       | Total           | \$1,358,002  | 7,502         | 1,527           | 1,996          | 11,025       |

Table 216. Total Sales/Output Generated in Washington from Marine Recreational Fishing in 2006 (in thousands of dollars)

| Ī               | WA                       | Expenditures | Direct Impact | Indirect Impact | Induced Impact | Total Impact |
|-----------------|--------------------------|--------------|---------------|-----------------|----------------|--------------|
| Impact Type     | Impact Category          | \$8,815      | \$8,330       |                 | \$1,883        | \$12,366     |
| Trip Impacts    | Private Transportation   | ψο,σ.σ       | 40,000        | ΨΞ,             | ψ.,σσσ         | ψ.Ξ,σσσ      |
|                 | Public Transportation    | \$1,138      | \$1,138       | \$373           | \$463          | \$1,974      |
|                 | Auto Rental              | \$524        | \$524         | \$269           | \$140          | \$934        |
|                 | Food from Grocery Stores | \$5,317      | \$2,548       | \$1,029         | \$847          | \$4,425      |
|                 | Food from Restaurants    | \$4,019      | \$4,019       | \$1,656         |                | \$7,049      |
|                 | Lodging                  | \$4,559      | \$4,559       | \$1,634         | \$1,497        | \$7,690      |
|                 | Boat Fuel                | \$2,064      | \$1,950       | \$504           | \$441          | \$2,895      |
|                 | Boat & Equipment Rental  | \$729        | \$729         | \$237           | \$237          | \$1,203      |
|                 | Charter Fees             | \$6,223      | \$6,223       | \$2,024         | \$2,021        | \$10,268     |
|                 | Charter Crew Tips        | \$353        | \$353         | \$115           | \$115          | \$582        |
|                 | Catch Processing         | \$92         | \$92          | \$30            | \$30           | \$151        |
|                 | Access & Parking         | \$191        | \$191         | \$69            | \$60           | \$320        |
|                 | Bait                     | \$1,015      | \$794         | \$257           | \$463          | \$1,514      |
|                 | Ice                      | \$382        | \$170         | \$55            | \$58           | \$283        |
|                 | Tackle Used on Trip      | \$7,450      | \$4,220       | \$1,271         | \$1,610        | \$7,101      |
|                 | Tournament Fees          | \$183        | \$183         | \$60            | \$59           | \$302        |
| -               | Gifts and Souvenirs      | \$1,130      | \$433         | \$88            | \$197          | \$718        |
|                 | Trip Total               | \$44,183     | \$36,456      | \$11,826        | \$11,493       | \$59,774     |
| Durable Impacts | Tackle                   | \$32,114     | \$18,191      | \$7,359         | \$5,429        | \$30,979     |
| Durable impacts | Rods & Reels             | \$43,576     | \$24,684      | \$9,986         | \$7,366        | \$42,035     |
|                 | Other Gear               | \$22,688     | \$12,852      | \$5,199         | \$3,835        | \$21,886     |
|                 | Camping Equipment        | \$5,399      | \$2,608       | \$846           | \$755          | \$4,208      |
|                 | Binnoculars              | \$3,784      | \$2,839       | \$1,008         |                | \$4,693      |
|                 | Clothing                 | \$20,156     | \$10,872      | \$4,285         | \$2,931        | \$18,088     |
|                 | Taxidermy                | \$856        | \$856         | \$439           | \$253          | \$1,548      |
|                 | Magazine Subscriptions   | \$7,190      | \$2,769       | \$929           | \$810          | \$4,508      |
|                 | Club Dues                | \$3,866      | \$3,866       | \$1,258         | \$1,255        | \$6,379      |
|                 | License Fees             | \$27,635     | \$24,802      | \$0             | \$21,337       | \$46,139     |
|                 | New Boat Purchase        | \$705,602    | \$212,775     | \$65,585        | \$77,270       | \$355,630    |
|                 | Used Boat Purchase       | \$4,127      | \$4,127       | \$1,129         | \$1,701        | \$6,957      |
|                 | New Canoe Purchase       | \$6,332      | \$1,909       | \$589           | \$693          | \$3,191      |
|                 | Used Canoe Purchase      | \$52         | \$52          | \$14            | \$21           | \$87         |
|                 | New Accessory Purchase   | \$121,255    | \$73,832      | \$25,811        | \$26,720       | \$126,363    |
|                 | Used Accessory Purchase  | \$152        | \$152         | \$42            | \$63           | \$256        |
|                 | Boat Insurance           | \$42,596     | \$42,596      | \$18,873        | \$14,141       | \$75,610     |
|                 | Boat Maintenance         | \$67,213     | \$20,268      | \$5,244         | \$4,552        | \$30,065     |
|                 | Boat Registration        | \$17,434     | \$16,964      | \$0<br>\$0      | \$12,142       | \$29,106     |
|                 | Boat Storage             | \$77,554     | \$77,554      | \$41,220        | \$21,769       | \$140,544    |
| <u> </u>        | Boat Purchase Fees       | \$9,771      | \$9,771       | \$2,699         | \$3,939        | \$16,409     |
|                 | New Vehicle Purchase     | \$41,760     | \$10,781      | \$2,551         | \$1,382        | \$14,714     |
|                 | Used Vehicle Purchase    | \$7,198      | \$7,198       | \$1,969         | \$2,967        | \$12,133     |
|                 | Vehicle Insurance        | \$14,135     | \$14,135      | \$6,263         | \$4,693        | \$25,091     |
|                 | Vehicle Maintenance      | \$758        | \$758         | \$178           | \$262          | \$1,198      |
|                 | Vehicle Purchase Fees    | \$1,389      | \$1,389       | \$384           | \$560          | \$2,334      |
|                 | New Home Purchase        | \$0          | \$0           |                 |                | \$0          |
|                 | Second Home Insurance    | \$3,747      | \$3,747       | \$1,660         |                | \$6,651      |
|                 | Second Home Maintenance  | \$12,881     | \$12,881      | \$5,343         |                | \$22,992     |
|                 | Second Home Property Tax | \$2,016      |               |                 |                | \$2,257      |
|                 | Second Home Purchase Fee | \$721        | \$721         | \$68            | \$18           | \$807        |
|                 | Real Estate Commissions  | \$9,864      | \$9,864       | \$2,544         | \$1,880        | \$14,288     |
|                 | Total Annual             | \$1,313,819  |               | \$213,662       | \$225,656      | \$1,067,145  |
|                 |                          | \$1,358,002  | \$664,283     | \$225,489       | \$237,148      | \$1,126,920  |

Table 217. Total Value-Added Generated in Washington from Marine Recreational Fishing in 2006 (in thousands of dollars)

| Private Transportation  |                 | WA                       | Expenditures | Direct Impact | Indirect Impact | Induced Impact                        | Total Impact |
|---|-----------------|--------------------------|--------------|---------------|-----------------|---------------------------------------|--------------|
| Private Transportation  | Impact Type     | Impact Category          | \$8,815      | \$3,729       | \$970           | \$1,111                               | \$5,810      |
| Public Transportation   \$1,138   \$685   \$171   \$273   \$1,128   \$141   \$241 |                 | Private Transportation   |              |               |                 |                                       |              |
| Auto Rental   \$524   \$195   \$135   \$83   \$412   Food from Grocery Stores   \$5.317   \$1.346   \$482   \$500   \$2.328   Food from Restaurants   \$4.019   \$1.995   \$778   \$811   \$3.584   \$1.000   \$1.995   \$778   \$811   \$3.584   \$1.000   \$1.995   \$778   \$811   \$3.584   \$1.000   \$1.995   \$1.995   \$1.995   \$1.995   \$1.995   \$1.300   |                 |                          | \$1,138      | \$685         | \$171           | \$273                                 | \$1,129      |
| Food from Grocery Stores   \$5.317   \$1.346   \$482   \$500   \$2.328  |                 |                          |              | \$195         | \$135           | \$83                                  | \$412        |
| Food from Restaurants   |                 | Food from Grocery Stores | \$5,317      |               | \$482           | \$500                                 | \$2,328      |
| Lodging   |                 | Food from Restaurants    | \$4,019      | \$1,995       | \$778           | \$811                                 | \$3,584      |
| Boat & Equipment Rental   \$729   \$432   \$127   \$140   \$699   |                 |                          | \$4,559      | \$2,644       | \$889           | \$883                                 | \$4,417      |
| Boat & Equipment Rental   \$729   \$432   \$127   \$140   \$699   |                 | Boat Fuel                | \$2,064      | \$873         | \$227           | \$260                                 | \$1,360      |
| Charter Crew Tips   |                 |                          | \$729        | \$432         | \$127           |                                       | \$699        |
| Charter Crew Tips   |                 |                          | \$6,223      | \$3,689       | \$1,087         | \$1,193                               | \$5,968      |
| Access & Parking  |                 |                          |              |               |                 |                                       | \$338        |
| Access & Parking  |                 | Catch Processing         | \$92         | \$54          | \$16            | \$18                                  | \$88         |
| Bait   \$1,015   \$509   \$122   \$273   \$905     Ice   \$382   \$99   \$29   \$34   \$163     Tackle Used on Trip   \$7,450   \$2,615   \$704   \$950   \$4,270     Tournament Fees   \$183   \$109   \$32   \$35   \$116     Gifts and Souvenirs   \$1,130   \$325   \$49   \$116   \$490     Trip Total   \$44,183   \$19,611   \$5,920   \$6,783   \$32,314     Trip Total   \$44,183   \$19,611   \$5,920   \$6,783   \$32,314     Trip Total   \$44,183   \$19,611   \$5,920   \$6,783   \$32,314     Trip Total   \$44,183   \$19,611   \$5,920   \$6,783   \$32,314     Trip Total   \$44,183   \$19,611   \$5,920   \$6,783   \$32,314     Trip Total   \$44,183   \$19,611   \$5,920   \$6,783   \$32,314     Trip Total   \$44,183   \$19,611   \$5,920   \$6,783   \$32,314     Trip Total   \$44,183   \$19,611   \$5,920   \$6,783   \$32,314     Trip Total   \$44,183   \$19,611   \$5,920   \$6,783   \$32,314     Trip Total   \$44,183   \$19,611   \$5,920   \$6,783   \$32,314     Trip Total   \$44,183   \$19,611   \$5,920   \$6,783   \$32,314     Chibr Gear   \$22,688   \$4,114   \$2,665   \$2,264   \$9,043     Guiding   \$20,156   \$3,075   \$2,302   \$1,730   \$7,106     Traxidermy   \$856   \$220   \$266   \$149   \$636     Magazine Subscriptions   \$7,190   \$1,171   \$492   \$478   \$2,142     Club Dues   \$3,866   \$2,292   \$675   \$741   \$3,708     License Fees   \$27,635   \$27,635   \$0   \$13,755   \$41,339     New Boat Purchase   \$705,602   \$12,219   \$36,120   \$45,607   \$204,946     Used Boat Purchase   \$6,332   \$1,106   \$324   \$409   \$1,839     Used Canoe Purchase   \$4,127   \$2,738   \$633   \$1,004   \$44,375     New Canoe Purchase   \$512   \$39,729   \$12,762   \$15,771   \$67,261     Used Accessory Purchase   \$121,255   \$39,729   \$12,762   \$15,771   \$67,261     Used Accessory Purchase   \$152   \$101   \$23   \$37   \$161     Boat Insurance   \$42,596   \$17,934   \$13,238   \$8,346   \$39,518     Boat Maintenance   \$67,213   \$6,052   \$2,584   \$2,687   \$11,322     Boat Registration   \$17,434   \$17,434   \$0   \$7,359   \$24,793     Boat Storage   \$77,554   \$22,533   \$23,512   \$12,84   \$58,600     Vehicle Insurance   \$14,135   \$5,951   \$4,393   \$  |                 |                          | \$191        | \$102         | \$38            | \$36                                  | \$176        |
| Ice   |                 |                          |              |               |                 |                                       |              |
| Tackle Used on Trip   |                 |                          |              |               |                 |                                       |              |
| Tournament Fees   \$183   \$109   \$32   \$35   \$116   \$490   |                 |                          |              |               |                 | · · · · · · · · · · · · · · · · · · · |              |
| Gifts and Souvenirs   |                 |                          |              |               |                 |                                       |              |
| Trip Total  |                 |                          |              |               |                 |                                       | \$490        |
| Tackle  |                 |                          |              |               |                 |                                       |              |
| Rods & Reels   \$43,576   \$7,901   \$5,119   \$4,347   \$17,368     Other Gear   \$22,688   \$4,114   \$2,665   \$2,264   \$9,043     Camping Equipment   \$5,399   \$858   \$439   \$446   \$1,742     Binnoculars   \$3,784   \$1,382   \$517   \$499   \$2,398     Clothing   \$20,156   \$3,075   \$2,302   \$1,730   \$7,106     Taxidermy   \$856   \$220   \$566   \$144   \$636     Magazine Subscriptions   \$7,190   \$1,171   \$492   \$478   \$2,142     Club Dues   \$3,866   \$2,292   \$675   \$741   \$3,708     License Fees   \$27,635   \$27,635   \$0   \$13,755   \$41,393     New Boat Purchase   \$705,602   \$123,219   \$36,120   \$45,607   \$204,946     Used Boat Purchase   \$4,127   \$2,738   \$633   \$1,004   \$4,375     New Canoe Purchase   \$6,332   \$1,106   \$3324   \$409   \$1,839     Used Canoe Purchase   \$52   \$34   \$8   \$13   \$555     New Accessory Purchase   \$121,255   \$38,729   \$12,762   \$15,771   \$67,261     Used Accessory Purchase   \$42,596   \$17,934   \$13,238   \$8,346   \$39,518     Boat Insurance   \$42,596   \$17,934   \$13,238   \$8,346   \$39,518     Boat Registration   \$77,434   \$17,434   \$0   \$7,359   \$24,793     Boat Registration   \$77,554   \$22,533   \$23,512   \$12,849   \$58,894     Boat Purchase   \$41,760   \$1,499   \$1,226   \$816   \$3,540     Used Vehicle Purchase   \$7,198   \$4,775   \$1,104   \$1,751   \$7,630     Used Vehicle Purchase   \$3,747   \$6,498   \$1,533   \$2,770   \$13,114     Vehicle Insurance   \$44,135   \$5,951   \$4,393   \$2,770   \$13,114     Vehicle Insurance   \$12,881   \$4,920   \$2,573   \$2,814   \$10,376     Second Home Insurance   \$12,881   \$4,920   \$2,573   \$2,814   \$10,376     Second Home Purchase Fee   \$721   \$644   \$38   \$11   \$692     Real Estate Commissions   \$9,864   \$6,922   \$1,473   \$13,4541   \$574,160     Total Annual   \$1,313,819   \$320,245   \$119,374   \$13,4541   \$574,160     Total Annual   \$1,313,819   \$320,245   \$119,374   \$13,4541   \$574,160     Total Annual   \$1,313,819   \$320,245   \$119,374   \$13,4541   \$574,160     Total Annual   \$1,313,819   \$320,245   \$119,374   \$134,541   \$574,160     Total Annual   \$1,313,819   \$320,245  | Durable Impacts | <u> </u>                 |              |               |                 |                                       |              |
| Other Gear         \$22,688         \$4,114         \$2,665         \$2,264         \$9,043           Camping Equipment         \$5,399         \$858         \$439         \$446         \$1,742           Binnoculars         \$3,784         \$1,382         \$517         \$499         \$2,398           Clothing         \$20,156         \$3,075         \$2,302         \$1,730         \$7,106           Taxidermy         \$856         \$220         \$266         \$149         \$636           Magzine Subscriptions         \$7,190         \$1,171         \$492         \$478         \$2,142           Club Dues         \$3,866         \$2,292         \$675         \$741         \$3,708           License Fees         \$27,635         \$27,635         \$0         \$13,755         \$41,389           New Boat Purchase         \$705,602         \$123,219         \$36,120         \$45,607         \$204,946           Used Boat Purchase         \$75,602         \$123,219         \$363         \$1,004         \$4,375           New Canoe Purchase         \$6,332         \$1,106         \$324         \$409         \$1,839           Used Canoe Purchase         \$152         \$34         \$8         \$13         \$55           New Ac   |                 |                          |              |               |                 |                                       |              |
| Camping Equipment   \$5,399   \$858   \$439   \$446   \$1,742     Binnoculars   \$3,784   \$1,382   \$517   \$499   \$2,388     Clothing   \$20,156   \$3,075   \$2,302   \$1,730   \$7,106     Taxidermy   \$856   \$220   \$266   \$149   \$636     Magazine Subscriptions   \$7,190   \$1,171   \$492   \$478   \$2,142     Club Dues   \$3,866   \$2,292   \$675   \$741   \$3,708     License Fees   \$27,635   \$27,635   \$0   \$13,755   \$41,388     New Boat Purchase   \$705,602   \$123,219   \$36,120   \$45,607   \$204,946     Used Boat Purchase   \$6,332   \$1,106   \$324   \$409   \$1,839     Used Canoe Purchase   \$6,332   \$1,106   \$324   \$409   \$1,839     Used Canoe Purchase   \$6,332   \$1,106   \$324   \$409   \$1,839     Used Accessory Purchase   \$121,255   \$38,729   \$112,762   \$15,771   \$67,261     Used Accessory Purchase   \$152   \$101   \$23   \$37   \$161     Boat Insurance   \$42,596   \$17,934   \$13,238   \$8,346   \$39,518     Boat Maintenance   \$67,213   \$6,052   \$2,584   \$2,687   \$11,322     Boat Registration   \$17,434   \$17,434   \$0   \$7,359   \$24,793     Boat Storage   \$77,554   \$22,533   \$23,512   \$12,849   \$58,894     Boat Purchase Fees   \$9,771   \$6,498   \$1,533   \$2,325   \$10,356     New Vehicle Purchase   \$7,198   \$4,775   \$1,104   \$1,751   \$7,630     Vehicle Insurance   \$14,135   \$5,951   \$4,393   \$2,770   \$13,114     Vehicle Insurance   \$14,135   \$5,951   \$4,393   \$2,770   \$13,114     Vehicle Insurance   \$14,135   \$5,951   \$4,393   \$2,770   \$13,114     Vehicle Insurance   \$14,135   \$5,951   \$4,393   \$2,770   \$13,114     Vehicle Insurance   \$14,135   \$5,951   \$4,393   \$2,770   \$13,114     Vehicle Insurance   \$3,747   \$1,577   \$1,164   \$735   \$3,476     Second Home Insurance   \$3,747   \$1,577   \$1,164   \$735   \$3,476     Second Home Purchase Fee   \$721   \$644   \$38   \$11   \$692     Real Estate Commissions   \$9,864   \$6,922   \$1,473   \$1,110   \$9,505     Total Annual   \$1,313,819   \$320,245   \$119,374   \$134,541   \$574,160     Total Annual   \$1,313,819   \$320,245   \$119,374   \$134,541   \$574,160     Total Annual   \$1,313,819   \$320,245   \$119,374   \$13  |                 |                          |              |               |                 |                                       |              |
| Binnoculars   \$3,784   \$1,382   \$517   \$499   \$2,398     Clothing   \$20,156   \$3,075   \$2,302   \$1,730   \$7,106     Taxidermy   \$856   \$220   \$266   \$149   \$636     Magazine Subscriptions   \$7,190   \$1,171   \$492   \$478   \$2,142     Club Dues   \$3,866   \$2,292   \$675   \$741   \$3,708     License Fees   \$27,635   \$27,635   \$0   \$13,755   \$41,389     New Boat Purchase   \$705,602   \$123,219   \$36,120   \$45,607   \$20,4946     Used Boat Purchase   \$4,127   \$2,738   \$633   \$1,004   \$4,375     New Canoe Purchase   \$63,332   \$1,106   \$324   \$409   \$1,839     Used Canoe Purchase   \$52   \$34   \$8   \$13   \$55     New Accessory Purchase   \$121,255   \$38,729   \$12,762   \$15,771   \$67,261     Used Accessory Purchase   \$152   \$3101   \$23   \$37   \$161     Boat Insurance   \$42,596   \$17,934   \$13,238   \$8,346   \$39,518     Boat Maintenance   \$67,213   \$6,052   \$2,584   \$2,687   \$11,322     Boat Registration   \$17,434   \$17,434   \$0   \$7,359   \$24,793     Boat Storage   \$77,554   \$22,533   \$23,512   \$12,849   \$58,894     Boat Purchase   \$41,760   \$1,499   \$1,226   \$816   \$3,540     Used Vehicle Purchase   \$7,198   \$4,775   \$1,104   \$1,751   \$7,630     Vehicle Maintenance   \$758   \$388   \$97   \$155   \$637     Vehicle Maintenance   \$7,198   \$4,775   \$1,104   \$1,751   \$7,630     Vehicle Maintenance   \$7,198   \$4,775   \$1,104   \$1,751   \$7,630     Vehicle Maintenance   \$7,198   \$4,775   \$1,104   \$1,751   \$7,630     Vehicle Maintenance   \$7,198   \$4,775   \$1,104   \$1,751   \$7,630     Vehicle Maintenance   \$14,135   \$5,951   \$4,393   \$2,770   \$13,114     Vehicle Maintenance   \$12,881   \$4,920   \$2,573   \$2,814   \$10,307     Second Home Property Tax   \$2,016   \$1,800   \$105   \$300   \$1,935     Second Home Property Tax   \$2,016   \$1,800   \$105   \$300   \$1,935     Real Estate Commissions   \$9,864   \$6,922   \$1,473   \$1,110   \$9,505     Total Annual   \$1,313,819   \$320,245   \$11,974   \$134,541   \$574,160     Total Annual   \$1,313,819   \$320,245   \$11,974   \$134,541   \$574,160   |                 |                          |              |               |                 |                                       |              |
| Clothing  |                 |                          | . ,          |               |                 | \$499                                 | . ,          |
| Taxidermy   |                 |                          |              |               |                 |                                       |              |
| Magazine Subscriptions  |                 |                          |              |               |                 |                                       |              |
| Club Dues   |                 |                          |              |               |                 |                                       | \$2,142      |
| License Fees  |                 |                          |              |               | \$675           | \$741                                 |              |
| New Boat Purchase         \$705,602         \$123,219         \$36,120         \$45,607         \$204,946           Used Boat Purchase         \$4,127         \$2,738         \$633         \$1,004         \$4,375           New Canoe Purchase         \$6,332         \$1,106         \$324         \$409         \$1,839           Used Canoe Purchase         \$52         \$34         \$8         \$13         \$55           New Accessory Purchase         \$121,255         \$38,729         \$12,762         \$15,771         \$67,261           Used Accessory Purchase         \$152         \$101         \$23         \$37         \$161           Boat Insurance         \$42,596         \$17,934         \$13,238         \$8,346         \$39,518           Boat Maintenance         \$67,213         \$6,052         \$2,584         \$2,687         \$11,322           Boat Registration         \$17,434         \$17,434         \$0         \$7,359         \$24,793           Boat Storage         \$77,554         \$22,533         \$23,512         \$12,849         \$58,894           Boat Purchase Fees         \$9,771         \$6,498         \$1,533         \$2,325         \$10,356           New Vehicle Purchase         \$41,760         \$1,499         \$1,226   |                 |                          |              |               |                 |                                       |              |
| Used Boat Purchase         \$4,127         \$2,738         \$633         \$1,004         \$4,375           New Canoe Purchase         \$6,332         \$1,106         \$324         \$409         \$1,839           Used Canoe Purchase         \$52         \$34         \$8         \$13         \$55           New Accessory Purchase         \$121,255         \$38,729         \$12,762         \$15,771         \$67,261           Used Accessory Purchase         \$152         \$101         \$23         \$37         \$161           Boat Insurance         \$42,596         \$17,934         \$13,238         \$8,346         \$39,518           Boat Maintenance         \$67,213         \$6,052         \$2,584         \$2,687         \$11,322           Boat Registration         \$17,434         \$10         \$7,359         \$24,793           Boat Purchase Fees         \$9,771         \$6,498         \$1,533         \$23,255         \$10,366           New Vehicle Purchase         \$41,760         \$1,499         \$1,226         \$816         \$3,540           Used Vehicle Purchase         \$7,198         \$4,775         \$1,104         \$1,751         \$7,630           Vehicle Insurance         \$14,135         \$5,951         \$4,393         \$2,770         \$13,   |                 |                          |              |               | \$36,120        | \$45,607                              | \$204,946    |
| New Canoe Purchase         \$6,332         \$1,106         \$324         \$409         \$1,839           Used Canoe Purchase         \$52         \$34         \$8         \$13         \$55           New Accessory Purchase         \$121,255         \$38,729         \$12,762         \$15,771         \$67,261           Used Accessory Purchase         \$152         \$101         \$23         \$37         \$161           Boat Insurance         \$42,596         \$17,934         \$13,238         \$8,346         \$39,518           Boat Maintenance         \$67,213         \$6,052         \$2,584         \$2,687         \$11,322           Boat Registration         \$17,434         \$17,434         \$0         \$7,359         \$24,793           Boat Purchase Fees         \$9,771         \$6,498         \$1,533         \$2,325         \$10,356           New Vehicle Purchase         \$41,760         \$1,499         \$1,226         \$816         \$3,540           Used Vehicle Purchase         \$7,198         \$4,775         \$1,104         \$1,751         \$7,630           Vehicle Insurance         \$14,315         \$5,951         \$4,393         \$2,770         \$13,114           Vehicle Purchase Fees         \$1,389         \$924         \$218         \$33   |                 |                          |              |               |                 | \$1,004                               | \$4,375      |
| New Accessory Purchase         \$121,255         \$38,729         \$12,762         \$15,771         \$67,261           Used Accessory Purchase         \$152         \$101         \$23         \$37         \$161           Boat Insurance         \$42,596         \$17,934         \$13,238         \$8,346         \$39,518           Boat Maintenance         \$67,213         \$6,052         \$2,584         \$2,687         \$11,322           Boat Registration         \$17,434         \$17,434         \$0         \$7,359         \$24,793           Boat Storage         \$77,554         \$22,533         \$23,512         \$12,849         \$58,894           Boat Purchase Fees         \$9,771         \$6,498         \$1,533         \$2,325         \$10,356           New Vehicle Purchase         \$41,760         \$1,499         \$1,226         \$816         \$3,540           Used Vehicle Purchase         \$7,198         \$4,775         \$1,104         \$1,751         \$7,630           Vehicle Insurance         \$14,135         \$5,951         \$4,393         \$2,770         \$13,114           Vehicle Purchase Fees         \$1,389         \$924         \$218         \$331         \$1,473           New Home Purchase         \$0         \$0         \$0   |                 |                          | \$6,332      |               | \$324           | \$409                                 | \$1,839      |
| New Accessory Purchase         \$121,255         \$38,729         \$12,762         \$15,771         \$67,261           Used Accessory Purchase         \$152         \$101         \$23         \$37         \$161           Boat Insurance         \$42,596         \$17,934         \$13,238         \$8,346         \$39,518           Boat Maintenance         \$67,213         \$6,052         \$2,584         \$2,687         \$11,322           Boat Registration         \$17,434         \$17,434         \$0         \$7,359         \$24,793           Boat Storage         \$77,554         \$22,533         \$23,512         \$12,849         \$58,894           Boat Purchase Fees         \$9,771         \$6,498         \$1,533         \$2,325         \$10,356           New Vehicle Purchase         \$41,760         \$1,499         \$1,226         \$816         \$3,540           Used Vehicle Purchase         \$7,198         \$4,775         \$1,104         \$1,751         \$7,630           Vehicle Insurance         \$14,135         \$5,951         \$4,393         \$2,770         \$13,114           Vehicle Purchase Fees         \$1,389         \$924         \$218         \$331         \$1,473           New Home Purchase         \$0         \$0         \$0   |                 |                          |              |               |                 |                                       |              |
| Used Accessory Purchase         \$152         \$101         \$23         \$37         \$161           Boat Insurance         \$42,596         \$17,934         \$13,238         \$8,346         \$39,518           Boat Maintenance         \$67,213         \$6,052         \$2,584         \$2,687         \$11,322           Boat Registration         \$17,434         \$17,434         \$0         \$7,359         \$24,793           Boat Storage         \$77,554         \$22,533         \$23,512         \$12,849         \$58,894           Boat Purchase Fees         \$9,771         \$6,498         \$1,533         \$2,325         \$10,356           New Vehicle Purchase         \$41,760         \$1,499         \$1,226         \$816         \$3,540           Used Vehicle Insurance         \$7,198         \$4,775         \$1,104         \$1,751         \$7,630           Vehicle Maintenance         \$758         \$385         \$97         \$155         \$637           Vehicle Purchase Fees         \$1,389         \$924         \$218         \$331         \$1,473           New Home Purchase         \$0         \$0         \$0         \$0           Second Home Insurance         \$3,747         \$1,577         \$1,164         \$735         \$3,476  |                 |                          | \$121,255    |               | \$12,762        | \$15,771                              |              |
| Boat Insurance         \$42,596         \$17,934         \$13,238         \$8,346         \$39,518           Boat Maintenance         \$67,213         \$6,052         \$2,584         \$2,687         \$11,322           Boat Registration         \$17,434         \$17,434         \$0         \$7,359         \$24,793           Boat Storage         \$77,554         \$22,533         \$23,512         \$12,849         \$58,894           Boat Purchase Fees         \$9,771         \$6,498         \$1,533         \$2,325         \$10,356           New Vehicle Purchase         \$41,760         \$1,499         \$1,226         \$816         \$3,540           Used Vehicle Purchase         \$7,198         \$4,775         \$1,104         \$1,751         \$7,630           Vehicle Insurance         \$14,135         \$5,951         \$4,393         \$2,770         \$13,114           Vehicle Maintenance         \$758         \$385         \$97         \$155         \$637           Vehicle Purchase Fees         \$1,389         \$924         \$218         \$331         \$1,473           New Home Purchase         \$0         \$0         \$0         \$0           Second Home Insurance         \$3,747         \$1,577         \$1,164         \$735         \$3,476   |                 | •                        |              |               | \$23            | \$37                                  |              |
| Boat Registration         \$17,434         \$17,434         \$0         \$7,359         \$24,793           Boat Storage         \$77,554         \$22,533         \$23,512         \$12,849         \$58,894           Boat Purchase Fees         \$9,771         \$6,498         \$1,533         \$2,325         \$10,356           New Vehicle Purchase         \$41,760         \$1,499         \$1,226         \$816         \$3,540           Used Vehicle Purchase         \$7,198         \$4,775         \$1,104         \$1,751         \$7,630           Vehicle Insurance         \$14,135         \$5,951         \$4,393         \$2,770         \$13,114           Vehicle Maintenance         \$758         \$385         \$97         \$155         \$637           Vehicle Purchase Fees         \$1,389         \$924         \$218         \$331         \$1,473           New Home Purchase         \$0         \$0         \$0         \$0         \$0           Second Home Insurance         \$3,747         \$1,577         \$1,164         \$735         \$3,476           Second Home Property Tax         \$2,016         \$1,800         \$105         \$30         \$1,935           Second Home Purchase Fee         \$721         \$644         \$38         \$11 <th< th=""><th></th><th></th><th>\$42,596</th><th></th><th>\$13,238</th><th>\$8,346</th><th>\$39,518</th></th<>  |                 |                          | \$42,596     |               | \$13,238        | \$8,346                               | \$39,518     |
| Boat Registration         \$17,434         \$17,434         \$0         \$7,359         \$24,793           Boat Storage         \$77,554         \$22,533         \$23,512         \$12,849         \$58,894           Boat Purchase Fees         \$9,771         \$6,498         \$1,533         \$2,325         \$10,356           New Vehicle Purchase         \$41,760         \$1,499         \$1,226         \$816         \$3,540           Used Vehicle Purchase         \$7,198         \$4,775         \$1,104         \$1,751         \$7,630           Vehicle Insurance         \$14,135         \$5,951         \$4,393         \$2,770         \$13,114           Vehicle Maintenance         \$758         \$385         \$97         \$155         \$637           Vehicle Purchase Fees         \$1,389         \$924         \$218         \$331         \$1,473           New Home Purchase         \$0         \$0         \$0         \$0           Second Home Insurance         \$3,747         \$1,577         \$1,164         \$735         \$3,476           Second Home Property Tax         \$2,016         \$1,800         \$105         \$30         \$1,935           Second Home Purchase Fee         \$721         \$644         \$38         \$11         \$692  |                 | Boat Maintenance         | \$67,213     | \$6,052       | \$2,584         | \$2,687                               | \$11,322     |
| Boat Purchase Fees         \$9,771         \$6,498         \$1,533         \$2,325         \$10,356           New Vehicle Purchase         \$41,760         \$1,499         \$1,226         \$816         \$3,540           Used Vehicle Purchase         \$7,198         \$4,775         \$1,104         \$1,751         \$7,630           Vehicle Insurance         \$14,135         \$5,951         \$4,393         \$2,770         \$13,114           Vehicle Maintenance         \$758         \$385         \$97         \$155         \$637           Vehicle Purchase Fees         \$1,389         \$924         \$218         \$331         \$1,473           New Home Purchase         \$0         \$0         \$0         \$0           Second Home Insurance         \$3,747         \$1,577         \$1,164         \$735         \$3,476           Second Home Maintenance         \$12,881         \$4,920         \$2,573         \$2,814         \$10,307           Second Home Property Tax         \$2,016         \$1,800         \$105         \$30         \$1,935           Second Home Purchase Fee         \$721         \$644         \$38         \$11         \$692           Real Estate Commissions         \$9,864         \$6,922         \$1,473         \$1,110         \$9,505   |                 | Boat Registration        |              | \$17,434      | \$0             | \$7,359                               | \$24,793     |
| Boat Purchase Fees         \$9,771         \$6,498         \$1,533         \$2,325         \$10,356           New Vehicle Purchase         \$41,760         \$1,499         \$1,226         \$816         \$3,540           Used Vehicle Purchase         \$7,198         \$4,775         \$1,104         \$1,751         \$7,630           Vehicle Insurance         \$14,135         \$5,951         \$4,393         \$2,770         \$13,114           Vehicle Maintenance         \$758         \$385         \$97         \$155         \$637           Vehicle Purchase Fees         \$1,389         \$924         \$218         \$331         \$1,473           New Home Purchase         \$0         \$0         \$0         \$0           Second Home Insurance         \$3,747         \$1,577         \$1,164         \$735         \$3,476           Second Home Maintenance         \$12,881         \$4,920         \$2,573         \$2,814         \$10,307           Second Home Property Tax         \$2,016         \$1,800         \$105         \$30         \$1,935           Second Home Purchase Fee         \$721         \$644         \$38         \$11         \$692           Real Estate Commissions         \$9,864         \$6,922         \$1,473         \$1,110         \$9,505   |                 | Boat Storage             | \$77,554     | \$22,533      | \$23,512        | \$12,849                              | \$58,894     |
| Used Vehicle Purchase         \$7,198         \$4,775         \$1,104         \$1,751         \$7,630           Vehicle Insurance         \$14,135         \$5,951         \$4,393         \$2,770         \$13,114           Vehicle Maintenance         \$758         \$385         \$97         \$155         \$637           Vehicle Purchase Fees         \$1,389         \$924         \$218         \$331         \$1,473           New Home Purchase         \$0         \$0         \$0         \$0         \$0           Second Home Insurance         \$3,747         \$1,577         \$1,164         \$735         \$3,476           Second Home Maintenance         \$12,881         \$4,920         \$2,573         \$2,814         \$10,307           Second Home Property Tax         \$2,016         \$1,800         \$105         \$30         \$1,935           Second Home Purchase Fee         \$721         \$644         \$38         \$11         \$692           Real Estate Commissions         \$9,864         \$6,922         \$1,473         \$1,110         \$9,505           Total Annual         \$1,313,819         \$320,245         \$119,374         \$134,541         \$574,160  |                 | Boat Purchase Fees       | \$9,771      | \$6,498       |                 | \$2,325                               | \$10,356     |
| Vehicle Insurance         \$14,135         \$5,951         \$4,393         \$2,770         \$13,114           Vehicle Maintenance         \$758         \$385         \$97         \$155         \$637           Vehicle Purchase Fees         \$1,389         \$924         \$218         \$331         \$1,473           New Home Purchase         \$0         \$0         \$0         \$0         \$0           Second Home Insurance         \$3,747         \$1,577         \$1,164         \$735         \$3,476           Second Home Maintenance         \$12,881         \$4,920         \$2,573         \$2,814         \$10,307           Second Home Property Tax         \$2,016         \$1,800         \$105         \$30         \$1,935           Second Home Purchase Fee         \$721         \$644         \$38         \$11         \$692           Real Estate Commissions         \$9,864         \$6,922         \$1,473         \$1,110         \$9,505           Total Annual         \$1,313,819         \$320,245         \$119,374         \$134,541         \$574,160  |                 | New Vehicle Purchase     | \$41,760     | \$1,499       | \$1,226         | \$816                                 | \$3,540      |
| Vehicle Maintenance         \$758         \$385         \$97         \$155         \$637           Vehicle Purchase Fees         \$1,389         \$924         \$218         \$331         \$1,473           New Home Purchase         \$0         \$0         \$0         \$0         \$0           Second Home Insurance         \$3,747         \$1,577         \$1,164         \$735         \$3,476           Second Home Maintenance         \$12,881         \$4,920         \$2,573         \$2,814         \$10,307           Second Home Property Tax         \$2,016         \$1,800         \$105         \$30         \$1,935           Second Home Purchase Fee         \$721         \$644         \$38         \$11         \$692           Real Estate Commissions         \$9,864         \$6,922         \$1,473         \$1,110         \$9,505           Total Annual         \$1,313,819         \$320,245         \$119,374         \$134,541         \$574,160  |                 | Used Vehicle Purchase    | \$7,198      | \$4,775       | \$1,104         | \$1,751                               | \$7,630      |
| Vehicle Purchase Fees         \$1,389         \$924         \$218         \$331         \$1,473           New Home Purchase         \$0         \$0         \$0         \$0         \$0           Second Home Insurance         \$3,747         \$1,577         \$1,164         \$735         \$3,476           Second Home Maintenance         \$12,881         \$4,920         \$2,573         \$2,814         \$10,307           Second Home Property Tax         \$2,016         \$1,800         \$105         \$30         \$1,935           Second Home Purchase Fee         \$721         \$644         \$38         \$11         \$692           Real Estate Commissions         \$9,864         \$6,922         \$1,473         \$1,110         \$9,505           Total Annual         \$1,313,819         \$320,245         \$119,374         \$134,541         \$574,160   |                 | Vehicle Insurance        | \$14,135     | \$5,951       | \$4,393         | \$2,770                               | \$13,114     |
| New Home Purchase         \$0         \$0         \$0         \$0           Second Home Insurance         \$3,747         \$1,577         \$1,164         \$735         \$3,476           Second Home Maintenance         \$12,881         \$4,920         \$2,573         \$2,814         \$10,307           Second Home Property Tax         \$2,016         \$1,800         \$105         \$30         \$1,935           Second Home Purchase Fee         \$721         \$644         \$38         \$11         \$692           Real Estate Commissions         \$9,864         \$6,922         \$1,473         \$1,110         \$9,505           Total Annual         \$1,313,819         \$320,245         \$119,374         \$134,541         \$574,160   |                 | Vehicle Maintenance      | \$758        | \$385         | \$97            | \$155                                 | \$637        |
| Second Home Insurance         \$3,747         \$1,577         \$1,164         \$735         \$3,476           Second Home Maintenance         \$12,881         \$4,920         \$2,573         \$2,814         \$10,307           Second Home Property Tax         \$2,016         \$1,800         \$105         \$30         \$1,935           Second Home Purchase Fee         \$721         \$644         \$38         \$11         \$692           Real Estate Commissions         \$9,864         \$6,922         \$1,473         \$1,110         \$9,505           Total Annual         \$1,313,819         \$320,245         \$119,374         \$134,541         \$574,160   |                 | Vehicle Purchase Fees    | \$1,389      | \$924         | \$218           | \$331                                 | \$1,473      |
| Second Home Maintenance         \$12,881         \$4,920         \$2,573         \$2,814         \$10,307           Second Home Property Tax         \$2,016         \$1,800         \$105         \$30         \$1,935           Second Home Purchase Fee         \$721         \$644         \$38         \$11         \$692           Real Estate Commissions         \$9,864         \$6,922         \$1,473         \$1,110         \$9,505           Total Annual         \$1,313,819         \$320,245         \$119,374         \$134,541         \$574,160   |                 | New Home Purchase        | \$0          | \$0           | \$0             | \$0                                   | \$0          |
| Second Home Maintenance         \$12,881         \$4,920         \$2,573         \$2,814         \$10,307           Second Home Property Tax         \$2,016         \$1,800         \$105         \$30         \$1,935           Second Home Purchase Fee         \$721         \$644         \$38         \$11         \$692           Real Estate Commissions         \$9,864         \$6,922         \$1,473         \$1,110         \$9,505           Total Annual         \$1,313,819         \$320,245         \$119,374         \$134,541         \$574,160   |                 |                          |              |               |                 |                                       | \$3,476      |
| Second Home Property Tax         \$2,016         \$1,800         \$105         \$30         \$1,935           Second Home Purchase Fee         \$721         \$644         \$38         \$11         \$692           Real Estate Commissions         \$9,864         \$6,922         \$1,473         \$1,110         \$9,505           Total Annual         \$1,313,819         \$320,245         \$119,374         \$134,541         \$574,160   |                 |                          |              |               |                 |                                       |              |
| Second Home Purchase Fee         \$721         \$644         \$38         \$11         \$692           Real Estate Commissions         \$9,864         \$6,922         \$1,473         \$1,110         \$9,505           Total Annual         \$1,313,819         \$320,245         \$119,374         \$134,541         \$574,160   |                 |                          |              | \$1,800       |                 |                                       | \$1,935      |
| Real Estate Commissions         \$9,864         \$6,922         \$1,473         \$1,110         \$9,505           Total Annual         \$1,313,819         \$320,245         \$119,374         \$134,541         \$574,160  |                 |                          |              |               |                 |                                       |              |
| <b>Total Annual</b> \$1,313,819 \$320,245 \$119,374 \$134,541 \$574,160   |                 |                          |              |               |                 |                                       | \$9,505      |
|   |                 |                          |              |               |                 |                                       | \$574,160    |
|   | Total           |                          | \$1,358,002  | \$339,856     | \$125,294       | \$141,324                             | \$606,474    |

Table 218. Total Income Generated in Washington from Marine Recreational Fishing in 2006 (in thousands of dollars)

| of donars)      | WA                       | Expenditures | Direct Impact | Indirect Impact | Induced Impact                          | Total Impact       |
|-----------------|--------------------------|--------------|---------------|-----------------|---|--------------------|
| Impact Type     | Impact Category          | \$8,815      |               | \$605           | \$598                                   | \$3,137            |
| Trip Impacts    | Private Transportation   | 1            | 1 71,531      | <b>‡100</b>     | , , ,                                   | <b>,</b> , , , , , |
|                 | Public Transportation    | \$1,138      | \$510         | \$116           | \$147                                   | \$773              |
|                 | Auto Rental              | \$524        | \$103         | \$86            | \$44                                    | \$234              |
|                 | Food from Grocery Stores | \$5,317      | \$845         | \$302           | \$269                                   |                    |
|                 | Food from Restaurants    | \$4,019      |               | \$463           | \$436                                   |                    |
|                 | Lodging                  | \$4,559      | \$1,488       | \$539           | \$475                                   | \$2,50             |
|                 | Boat Fuel                | \$2,064      | \$453         | \$142           | \$140                                   | \$734              |
|                 | Boat & Equipment Rental  | \$729        | \$243         | \$79            | \$75                                    | \$398              |
|                 | Charter Fees             | \$6,223      | \$2,074       | \$676           | \$642                                   | \$3,392            |
|                 | Charter Crew Tips        | \$353        | \$118         | \$38            | \$36                                    | \$192              |
|                 | Catch Processing         | \$92         | \$31          | \$10            | \$9                                     | \$50               |
|                 | Access & Parking         | \$191        | \$57          | \$25            | \$19                                    |                    |
|                 | Bait                     | \$1,015      | \$532         | \$82            | \$147                                   | \$76 <sup>-</sup>  |
|                 | Ice                      | \$382        | \$61          | \$18            | \$18                                    | \$97               |
|                 | Tackle Used on Trip      | \$7,450      | \$1,760       | \$433           | \$511                                   | \$2,704            |
|                 | Tournament Fees          | \$183        | \$61          | \$20            | \$19                                    | \$100              |
|                 | Gifts and Souvenirs      | \$1,130      | \$234         | \$30            | \$62                                    | \$32               |
|                 | Trip Total               | \$44,183     | \$11,908      | \$3,664         | \$3,651                                 | \$19,223           |
| Durable Impacts | Tackle                   | \$32,114     | \$4,909       | \$2,428         | \$1,724                                 | \$9,06             |
|                 | Rods & Reels             | \$43,576     | \$6,661       | \$3,295         | \$2,340                                 | \$12,295           |
|                 | Other Gear               | \$22,688     | \$3,468       | \$1,715         | \$1,218                                 | \$6,402            |
|                 | Camping Equipment        | \$5,399      | \$754         | \$276           | \$240                                   | \$1,270            |
|                 | Binnoculars              | \$3,784      | \$801         | \$343           | \$268                                   | \$1,413            |
| ŀ               | Clothing                 | \$20,156     | \$2,571       | \$1,407         | \$931                                   | \$4,909            |
|                 | Taxidermy                | \$856        | \$190         | \$151           | \$80                                    | \$42               |
|                 | Magazine Subscriptions   | \$7,190      | \$790         | \$310           | \$257                                   | \$1,357            |
|                 | Club Dues                | \$3,866      | \$1,288       | \$420           | \$399                                   | \$2,10             |
|                 | License Fees             | \$27,635     | \$25,342      | \$0             | \$8,476                                 | \$33,818           |
|                 | New Boat Purchase        | \$705,602    | \$82,948      | \$22,029        | \$24,543                                | \$129,52           |
|                 | Used Boat Purchase       | \$4,127      | \$1,931       | \$382           | \$540                                   | \$2,853            |
|                 | New Canoe Purchase       | \$6,332      | \$744         | \$198           | \$220                                   | \$1,162            |
|                 | Used Canoe Purchase      | \$52         | \$24          | \$5             | \$7                                     | \$36               |
|                 | New Accessory Purchase   | \$121,255    | \$28,214      | \$8,138         | \$8,487                                 | \$44,839           |
|                 | Used Accessory Purchase  | \$152        | \$71          | \$14            | \$20                                    | \$105              |
|                 | Boat Insurance           | \$42,596     | \$11,972      | \$7,270         | \$4,492                                 | \$23,733           |
|                 | Boat Maintenance         | \$67,213     | \$4,551       | \$1,662         | \$1,446                                 | \$7,658            |
|                 | Boat Registration        | \$17,434     | \$15,988      | \$0             | \$4,138                                 | \$20,126           |
|                 | Boat Storage             | \$77,554     | \$11,725      | \$17,736        | \$6,915                                 | \$36,376           |
|                 | Boat Purchase Fees       | \$9,771      | \$4,245       | \$1,067         | \$1,251                                 | \$6,564            |
|                 | New Vehicle Purchase     | \$41,760     | \$1,070       | \$811           | \$439                                   | \$2,320            |
|                 | Used Vehicle Purchase    | \$7,198      | \$3,368       | \$666           | \$942                                   | \$4,976            |
|                 | Vehicle Insurance        | \$14,135     | \$3,973       | \$2,412         | \$1,491                                 | \$7,876            |
|                 | Vehicle Maintenance      | \$758        | \$295         | \$59            | \$83                                    | \$436              |
|                 | Vehicle Purchase Fees    | \$1,389      | \$604         | \$152           | \$178                                   | \$933              |
|                 | New Home Purchase        | \$0          | \$0           | \$0             | \$0                                     | \$0                |
|                 | Second Home Insurance    | \$3,747      | \$1,053       | \$639           | \$395                                   | \$2,088            |
|                 | Second Home Maintenance  | \$12,881     | \$4,742       | \$1,676         | \$1,515                                 | \$7,932            |
|                 | Second Home Property Tax | \$2,016      |               | \$69            | \$16                                    |                    |
|                 | Second Home Purchase Fee | \$721        | \$0           | \$25            | \$6                                     | \$31               |
|                 | Real Estate Commissions  | \$9,864      | \$1,636       | \$837           | \$597                                   | \$3,070            |
|                 | Total Annual             | \$1,313,819  |               | \$76,190        | \$73,656                                | \$375,775          |
| Total           |                          | \$1,358,002  | \$237,837     | \$79,855        | \$77,306                                | \$394,998          |
|                 |                          | . , , ,      | ,             | .,              | , |                    |

Table 219. Total Employment Generated in Washington from Marine Recreational Fishing in 2006 (employment is total jobs, expenditures are in thousands of dollars)

|                 | WA                               |                       | Direct Impact | Indirect Impact | Induced Impact | Total Impact |
|-----------------|----------------------------------|-----------------------|---------------|-----------------|----------------|--------------|
| Impact Type     | Impact Category                  | \$8,815               | 39            | 12              | 16             | 6            |
| Trip Impacts    | Private Transportation           |                       |               |                 |                |              |
|                 | Public Transportation            | \$1,138               | 16            | 2               | 4              | 23           |
|                 | Auto Rental                      | \$524                 | 3             | 2               | 1              |              |
|                 | Food from Grocery Stores         | \$5,317               | 22            | 7               | 7              | 3            |
|                 | Food from Restaurants            | \$4,019               | 75            | 11              | 11             | 98           |
|                 | Lodging                          | \$4,559               | 56            | 12              | 12             | 80           |
|                 | Boat Fuel                        | \$2,064               | 9             | 3               | 4              | 16           |
|                 | Boat & Equipment Rental          | \$729                 | 10            | 2               | 2              | 14           |
|                 | Charter Fees                     | \$6,223               | 85            | 17              | 17             | 118          |
|                 | Charter Crew Tips                | \$353                 | 5             |                 | 1              |              |
|                 | Catch Processing                 | \$92                  | 1             | 0               | 0              |              |
|                 | Access & Parking                 | \$191                 | 2             |                 | 1              | 2            |
|                 | Bait                             | \$1,015               | 10            | 2               | 4              | 15           |
|                 | Ice                              | \$382                 | 2             | 0               | 0              | 2            |
|                 | Tackle Used on Trip              | \$7,450               | 58            | 9               | 13             | 81           |
|                 | Tournament Fees                  | \$183                 | 2             | 0               | 0              | 3            |
|                 | Gifts and Souvenirs              | \$1,130               | 12            | 1               | 2              | 14           |
|                 | Trip Total                       | \$44,183              | 408           | 82              | 96             | 586          |
| Durable Impacts | Tackle                           | \$32,114              | 85            | 46              | 45             | 176          |
| Durable Impacts | Rods & Reels                     | \$43,576              | 115           | 62              | 61             | 239          |
|                 | Other Gear                       | \$22,688              | 60            | 32              | 32             | 124          |
|                 |                                  | \$5,399               | 17            | 5               | 6              | 29           |
|                 | Camping Equipment Binnoculars    | \$3,784               | 17            | 6               | 7              | 33           |
|                 |                                  |                       | 98            | 27              | 24             | 149          |
|                 | Clothing Taxidermy               | \$20,156<br>\$856     | 14            | 10              | 24             | 26           |
|                 |                                  |                       | 12            | 6               | 7              | 25           |
|                 | Magazine Subscriptions Club Dues | \$7,190               | 53            | 10              | 10             | 73           |
|                 |                                  | \$3,866               | 424           | 0               | 197            | 621          |
|                 | License Fees                     | \$27,635<br>\$705,602 | 4,251         | 466             | 643            | 5,360        |
|                 | New Boat Purchase                |                       | 4,251         | 8               | 14             | 5,360        |
|                 | Used Boat Purchase               | \$4,127               | 38            | 4               | 6              | 48           |
|                 | New Canoe Purchase               | \$6,332               |               |                 | 0              |              |
|                 | Used Canoe Purchase              | \$52                  | 0             |                 |                | 4.000        |
|                 | New Accessory Purchase           | \$121,255             | 859           | 157             | 222            | 1,239        |
|                 | Used Accessory Purchase          | \$152                 | 1             | 0               | 110            | 405          |
|                 | Boat Insurance                   | \$42,596              |               | 124             | 118            |              |
|                 | Boat Maintenance                 | \$67,213              | 88            | 31              | 38             | 158          |
|                 | Boat Registration                | \$17,434              | 267           | 0               | 104            | 372          |
|                 | Boat Storage                     | \$77,554              | 143           | 277             | 181            | 602          |
|                 | Boat Purchase Fees               | \$9,771               | 45            | 25              | 33             | 102          |
|                 | New Vehicle Purchase             | \$41,760              | 11            | 16              | 11             | 38           |
|                 | Used Vehicle Purchase            | \$7,198               | 64            | 14              | 25             | 103          |
|                 | Vehicle Insurance                | \$14,135              | 54            | 41              | 39             | 134          |
|                 | Vehicle Maintenance              | \$758                 | 8             |                 | 2              | 12           |
|                 | Vehicle Purchase Fees            | \$1,389               | 6             |                 | 5              | 15           |
|                 | New Home Purchase                | \$0                   | 0             |                 | 0              | (            |
|                 | Second Home Insurance            | \$3,747               | 14            | 11              | 10             | 3            |
|                 | Second Home Maintenance          | \$12,881              | 85            | 35              | 40             | 16           |
|                 | Second Home Property Tax         | \$2,016               | 0             |                 | 0              | :            |
|                 | Second Home Purchase Fee         | \$721                 | 0             |                 | 0              |              |
|                 | Real Estate Commissions          | \$9,864               | 59            | 21              | 16             | 9:           |
|                 | Total Annual                     | \$1,313,819           | 7,094         |                 | 1,901          | 10,44        |
| Total           |                                  | \$1,358,002           | 7,502         | 1,527           | 1,996          | 11,02        |

Table 220. Total Economic Impacts Generated in Washington from Marine Recreational Fishing Trip Expenditures by Resident Status and Mode in 2006 (in thousands of dollars except employment is total jobs)

| W              | Α               | Expenditures (\$1,000) | Output (\$1,000) | Value Added (\$1,000) | Income (\$1,000) | Employment (Jobs) |
|----------------|-----------------|------------------------|------------------|-----------------------|------------------|-------------------|
| Fishing Mode   | Resident Status | \$10,832               | \$16,638         | \$9,306               | \$5,349          | 179               |
| Party/Charter  | Resident        |                        |                  |                       |                  |                   |
| -              | Non-Resident    | \$1,097                | \$1,675          | \$919                 | \$538            | 18                |
|                | Total           | \$11,930               | \$18,313         | \$10,225              | \$5,887          | 197               |
| Private/Rental | Resident Status | \$6,825                | \$9,167          | \$4,781               | \$2,812          | 79                |
|                | Resident        |                        |                  |                       |                  |                   |
|                | Non-Resident    | \$1,262                | \$1,823          | \$963                 | \$585            | 17                |
|                | Total           | \$8,088                | \$10,990         | \$5,743               | \$3,397          | 96                |
| Shore          | Resident Status | \$19,220               | \$23,421         | \$12,620              | \$7,661          | 226               |
|                | Resident        |                        |                  |                       |                  |                   |
|                | Non-Resident    | \$4,946                | \$7,050          | \$3,726               | \$2,278          | 67                |
|                | Total           | \$24,165               | \$30,471         | \$16,346              | \$9,939          | 293               |
| Total          | Resident Status | \$36,878               | \$49,226         | \$26,706              | \$15,822         | 483               |
|                | Resident        |                        |                  |                       |                  |                   |
|                | Non-Resident    | \$7,306                | \$10,548         | \$5,608               | \$3,401          | 102               |
|                | Total           | \$44,183               | \$59,774         | \$32,314              | \$19,223         | 586               |

Table 221. Federal and State Tax Impacts Generated in Washington from Marine Recreational Fishing in 2006 (in thousands of dollars)

| Table 221. Federal and State                 | Tax impacts Generated in             |          |         |                        |                            |                       |           |
|--|--------------------------------------|----------|---------|------------------------|----------------------------|-----------------------|-----------|
| Category                                     | Entity                               |          |         | Household Expenditures | Enterprises (Corporations) | Indirect Business Tax | Total     |
| Transfers                                    | Enterprises (Corporations)           | \$358    |         |                        |                            |                       | \$358     |
| Enterprise Sub-Total                         | Enterprises (Corporations)           | \$358    |         |                        |                            |                       | \$358     |
| Corporate Profits Tax                        | Federal Government Non-Defense       |          |         | -                      | \$13,339                   |                       | \$13,339  |
| Indirect Business Tax: Custom Duty           | Federal Government Non-Defense       |          |         |                        |                            | \$1,306               |           |
| Indirect Business Tax: Excixe Tax            | Federal Government Non-Defense       |          |         |                        |                            | \$3,521               | \$3,521   |
| Indirect Business Tax: Fed Non Taxes         | Federal Government Non-Defense       |          |         |                        |                            | \$1,596               | \$1,596   |
| Personal Tax: Estate and Gift Tax            | Federal Government Non-Defense       |          |         |                        |                            |                       |           |
| Personal Tax:Income Tax                      | Federal Government Non-Defense       |          | •       | \$33,376               |                            |                       | \$33,376  |
| Personal Tax: Non Taxes (Fines-Fees)         | Federal Government Non-Defense       |          |         |                        |                            |                       |           |
| Social Insurance Tax-Employee Contribution   | Federal Government Non-Defense       | \$22,578 | \$1,639 |                        |                            |                       | \$24,217  |
| Social Insurance Tax-Employer Contribution   | Federal Government Non-Defense       | \$22,913 |         |                        |                            |                       | \$229     |
| Federal Non Defense Sub-Total                | Federal Government Non-Defense       | \$45,491 | \$1,639 | \$33,376               | \$13,339                   | \$6,423               | \$100,268 |
| Corporate Profit Tax                         | State/Local Government Non-Education |          |         |                        |                            |                       | \$0       |
| Dividends                                    | State/Local Government Non-Education |          |         |                        |                            |                       | \$2,672   |
| Indirect Business Tax: Motor Vehicle License | State/Local Government Non-Education |          |         |                        |                            | \$387                 | \$387     |
| Indirect Business Tax: Other Taxes           | State/Local Government Non-Education |          |         |                        |                            | \$5,579               | \$5,579   |
| Indirect Business Tax: Property Tax          | State/Local Government Non-Education |          |         |                        |                            | \$17,101              | \$17,101  |
| Indirect Business Tax: S/L Non Taxes         | State/Local Government Non-Education |          |         |                        |                            | \$2,158               | \$2,158   |
| Indirect Business Tax: Sales Tax             | State/Local Government Non-Education |          |         |                        |                            | \$39,476              | \$39,476  |
| Indirect Business Tax: Severance Tax         | State/Local Government Non-Education |          |         |                        |                            | \$161                 | \$161     |
| Personal Tax: Estate and Gift Tax            | State/Local Government Non-Education |          |         |                        |                            |                       |           |
| Personal Tax: Income Tax                     | State/Local Government Non-Education |          |         | \$0                    |                            |                       | \$0       |
| Personal Tax: Motor Vehicle License          | State/Local Government Non-Education |          |         | \$349                  |                            |                       | \$349     |
| Personal Tax: Non Taxes (Fines-Fees)         | State/Local Government Non-Education |          |         | \$1,669                |                            |                       | \$1,669   |
| Personal Tax: Other Tax (Fish/Hunt)          | State/Local Government Non-Education |          |         | \$155                  |                            |                       | \$155     |
| Personal Tax: Property Tax                   | State/Local Government Non-Education |          |         | \$170                  |                            |                       | \$170     |
| Social Insurance Tax-Employee Contribution   | State/Local Government Non-Education | \$57     | •       |                        |                            |                       | \$57      |
| Social Insurance Tax-Employer Contribution   | State/Local Government Non-Education | \$229    |         |                        |                            |                       | \$229     |
| State/Local Sub-Total                        | State/Local Government Non-Education | \$286    |         | \$2,343                | \$2,672                    | \$64,862              | \$70,163  |
| Total  | All                                  | \$46,136 | \$1,639 | \$35,718               | \$16,011                   | \$71,285              | \$170,789 |

## **HAWAII TABLES**

|                       | HI                       | <del></del>    |                    |                | nt Status        |              |
|-----------------------|--------------------------|----------------|--------------------|----------------|------------------|--------------|
|                       |                          |                | Resid              |                | Non-Res          |              |
|                       |                          |                | Mean Expenditure   | Standard Error | Mean Expenditure | Standard Err |
| Expenditure Type      | Expenditure Category     | Fishing Mode   | \$9.39             | 1.08           | \$43.94          | 6            |
| Trip Expenditures     | Private Transportation   | Party/Charter  |                    |                |                  |              |
|                       |                          | Private/Rental | \$6.29             | 0.28           | \$50.86          | 16           |
|                       |                          | Shore          | \$5.85             | 0.29           | \$12.58          | 1            |
|                       | Public Transportation    | Party/Charter  | \$2.83             | 1.57           | \$30.95          | 9            |
|                       |                          | Private/Rental | \$2.37             | 0.77           | \$103.54         | 40           |
|                       |                          | Shore          | \$3.88             | 0.72           | \$7.61           | ;            |
|                       | Auto Rental              | Party/Charter  | \$0.02             | 0.02           | \$139.37         | 1:           |
|                       |                          | Private/Rental | \$0.11             | 0.08           | \$11.09          |              |
|                       |                          | Shore          | \$1.11             | 0.35           | \$5.61           |              |
|                       | Food from Grocery Stores | Party/Charter  | \$11.84            | 1.22           | \$48.20          | 1:           |
|                       | rood from Groodry Glores | Private/Rental | \$11.29            | 0.86           | \$48.48          | 1            |
|                       |                          | Shore          | \$10.95            | 0.74           |                  |              |
|                       | Food from Restaurants    |                | \$1.03             | 0.36           | \$73.96          | 1            |
|                       | Food Ironi Restaurants   | Party/Charter  |                    |                |                  |              |
|                       |                          | Private/Rental | \$2.63             | 0.4            | \$25.96          | 1-           |
|                       | La data a                | Shore          | \$2.61             | 0.25           | \$4.01           | 2            |
|                       | Lodging                  | Party/Charter  | \$1.05             | 1.05           |                  | 3            |
|                       |                          | Private/Rental | \$0.17             | 0.11           | \$12.51          |              |
|                       |                          | Shore          | \$0.92             | 0.28           | \$22.69          | 1            |
|                       | Boat Fuel                | Private/Rental | \$25.84            | 2.15           | \$22.26          |              |
|                       | Boat & Equipment Rental  | Party/Charter  | \$1.01             | 0.61           | \$1.10           |              |
|                       |                          | Private/Rental | \$0.05             | 0.04           | \$9.32           |              |
|                       |                          | Shore          | \$0.05             | 0.04           | \$0.34           |              |
|                       | Charter Fees             | Party/Charter  | \$7.31             | 2.34           | \$149.69         | 1            |
|                       | Charter Crew Tips        | Party/Charter  | \$0.00             | 0              | \$2.76           |              |
|                       | Catch Processing         | Party/Charter  | \$0.12             | 0.12           | \$0.00           |              |
|                       | · ·                      | Private/Rental | \$0.00             | 0              | \$0.00           |              |
|                       |                          | Shore          | \$0.12             | 0.1            | \$0.00           |              |
|                       | Access & Parking         | Party/Charter  | \$0.47             | 0.38           | \$0.00           |              |
|                       | Access a ranking         | Private/Rental | \$0.00             | 0.00           |                  |              |
|                       |                          | Shore          | \$0.00             | 0              | \$0.00           |              |
|                       | Bait                     | Party/Charter  | \$5.90             | 1.19           |                  |              |
|                       | Dail                     | Private/Rental |                    |                |                  |              |
|                       |                          |                | \$1.63             | 0.18           |                  |              |
|                       |                          | Shore          | \$3.20             | 0.24           | \$1.58           |              |
|                       | Ice                      | Party/Charter  | \$8.09             | 1.06           | \$0.37           |              |
|                       |                          | Private/Rental | \$6.55             | 0.43           | \$1.64           |              |
|                       |                          | Shore          | \$1.83             | 0.1            | \$3.52           |              |
|                       | Tackle Used on Trip      | Party/Charter  | \$10.92            | 2.14           |                  |              |
|                       |                          | Private/Rental | \$8.27             | 1.21           | \$13.66          |              |
|                       |                          | Shore          | \$10.13            | 1.31           | \$10.84          |              |
|                       | Tournament Fees          | Party/Charter  | \$0.44             | 0.37           | \$0.00           |              |
|                       |                          | Private/Rental | \$0.08             | 0.07           | \$0.00           |              |
|                       |                          | Shore          | \$0.25             | 0.08           | \$0.34           |              |
|                       | Gifts and Souvenirs      | Party/Charter  | \$0.23             | 0.21           | \$149.55         |              |
|                       |                          | Private/Rental | \$0.16             | 0.11           | \$41.79          | 1            |
|                       |                          | Shore          | \$0.18             | 0.06           |                  |              |
|                       | Trip Total               | Party/Charter  | \$60.67            | 13.72          | \$775.23         | 14           |
|                       |                          | Private/Rental | \$65.43            | 6.7            | \$341.79         | 14           |
|                       |                          | Shore          | \$41.09            | 4.56           | \$88.97          | 2            |
| pment Expenditures    | Tackle                   | 0              | \$141.45           | 15.61          | \$149.29         | 7            |
| pilietit Experiatures | Rods & Reels             |                | \$364.44           | 63.63          |                  |              |
|                       |                          |                | \$75.53            | 10.54          | \$68.81          |              |
|                       | Other Gear               | <del> </del>   | \$75.53<br>\$26.67 |                |                  | 3            |
|                       | Camping Equipment        |                |                    | 5.36           |                  | 22           |
|                       | Binnoculars              | 1              | \$7.02             | 1.75           | \$13.54          |              |
|                       | Clothing                 | 1              | \$27.72            | 3.97           | \$27.77          | 1            |
|                       | Taxidermy                |                | \$12.75            | 9.19           |                  | 4            |
|                       | Magazine Subscriptions   |                | \$28.05            | 3.95           |                  |              |
|                       | Club Dues                | 1              | \$2.80             | 0.97           | \$7.69           |              |
|                       | License Fees             | ļ              | \$9.76             | 1.93           |                  |              |
|                       | New Boat Purchase        | ļ              | \$35.45            | 18.96          |                  | 5            |
|                       | Used Boat Purchase       |                | \$0.00             | 0              | *                |              |
|                       | New Canoe Purchase       |                | \$21.13            | 14.37          | \$0.00           |              |
|                       | Used Canoe Purchase      |                | \$0.08             | 0.08           |                  |              |
|                       | New Accessory Purchase   |                | \$43.73            | 17.18          | \$277.82         | 21           |
|                       | Used Accessory Purchase  |                | \$0.10             | 0.08           | \$0.00           |              |
|                       | Boat Insurance           |                | \$7.83             | 3.96           |                  | 1            |
|                       | Boat Maintenance         |                | \$16.44            | 4.52           |                  |              |
|                       | Boat Registration        |                | \$12.42            | 2.36           |                  |              |
|                       | Boat Storage             |                | \$54.43            | 21.01          | \$47.47          | 4            |
|                       | Boat Purchase Fees       | 1              | \$1.75             | 1.08           |                  | 4            |
|                       | New Vehicle Purchase     | 1              | \$1.75             | 51.42          |                  |              |
|                       |                          | <b>+</b>       |                    |                |                  | _            |
|                       | Used Vehicle Purchase    | 1              | \$26.58            | 13.34          |                  |              |
|                       | Vehicle Insurance        | 1              | \$87.92            | 22.23          | \$47.17          | 3            |
|                       | Vehicle Maintenance      | ļ              | \$95.35            | 38.33          |                  | 11           |
|                       | Vehicle Purchase Fees    |                | \$5.90             | 1.63           |                  |              |
|                       | New Home Purchase        |                | \$224.10           | 188.03         |                  |              |
|                       | Second Home Insurance    |                | \$0.36             | 0.26           | \$0.30           |              |
|                       | Second Home Maintenance  |                | \$1.56             | 0.98           |                  |              |
|                       | Second Home Property Tax |                | \$0.72             | 0.58           |                  |              |
|                       | Second Home Purchase Fee |                | \$6.73             | 6.45           |                  |              |
|                       | Real Estate Commissions  | 1              | \$0.00             | 0.43           |                  |              |
|                       |                          |                | \$1,517.44         | 214.68         | ψ1.10            |              |

Table 223. Total Marine Recreational Fishing Expenditures in Hawaii by Resident Status in 2006 (in thousands of dollars)

| thousands of doll        | HI   |                                 |                          |                      | Resider                | t Status                   |                      |                              |
|--------------------------|--|---------------------------------|--------------------------|----------------------|------------------------|----------------------------|----------------------|------------------------------|
|                          |  |                                 |                          | Resident             |                        |                            | lon-Resident         | I                            |
| Expenditure Type         | Expenditure Category                             | Fishing Mode                    | Total Expenditure<br>\$5 | Lower Bound<br>\$3   | Upper Bound<br>\$7     | Total Expenditure<br>\$397 | Lower Bound<br>\$273 | Upper Bound<br>\$52          |
| Trip Expenditures        | Private Transportation                           | Party/Charter                   | φυ                       | φ3                   | Ψ                      | φ391                       | \$273                | \$52                         |
|                          |  | Private/Rental                  | \$3,479                  | \$2,802              | \$4,157                | \$844                      | \$206                | \$1,48                       |
|                          |  | Shore                           | \$11,862                 | \$9,945              | \$13,779               | \$602                      | \$356                | \$848                        |
|                          | Public Transportation                            | Party/Charter                   | \$1<br>\$1,311           | \$0<br>\$446         | \$3<br>\$2,175         | \$280<br>\$1,718           | \$108<br>\$89        | \$45 <sup>-</sup><br>\$3,348 |
|                          |  | Private/Rental<br>Shore         | \$7,867                  | \$4,830              | \$10,903               | \$364                      | \$4                  | \$724                        |
|                          | Auto Rental                                      | Party/Charter                   | \$0                      | \$0                  | \$0                    | \$1,259                    | \$985                | \$1,533                      |
|                          |  | Private/Rental                  | \$64                     | \$0                  |                        | \$184                      | \$0                  | \$416                        |
|                          | Food from Grocery Stores                         | Shore<br>Party/Charter          | \$2,257<br>\$6           | \$853<br>\$4         | \$3,662<br>\$8         | \$268<br>\$435             | \$107<br>\$206       | \$430<br>\$664               |
|                          | Food Irolli Grocery Stores                       | Private/Rental                  | \$6,247                  | \$4,820              | \$7,674                | \$804                      | \$144                | \$1,465                      |
|                          |  | Shore                           | \$22,182                 | \$18,094             |                        | \$676                      | \$333                | \$1,018                      |
|                          | Food from Restaurants                            | Party/Charter                   | \$1                      | \$0                  | \$1                    | \$668                      | \$393                | \$943                        |
|                          |  | Private/Rental<br>Shore         | \$1,453<br>\$5,286       | \$950<br>\$4,076     |                        | \$431<br>\$192             | \$0<br>\$101         | \$932<br>\$282               |
|                          | Lodging  | Party/Charter                   | \$1                      | \$0                  | \$2                    | \$1,215                    | \$564                | \$1,866                      |
|                          | 0 0  | Private/Rental                  | \$93                     | \$0                  | \$215                  | \$208                      | \$0                  | \$441                        |
|                          |  | Shore                           | \$1,856                  | \$719                | \$2,993                | \$1,085                    | \$0                  | \$2,187                      |
|                          | Boat Fuel Boat & Equipment Rental                | Private/Rental<br>Party/Charter | \$14,293<br>\$1          | \$10,893<br>\$0      | \$17,692<br>\$1        | \$369<br>\$10              | \$67<br>\$0          | \$672<br>\$29                |
|                          | Boat & Equipment Kentai                          | Private/Rental                  | \$27                     | \$0                  |                        | \$155                      | \$0                  | \$47                         |
|                          |  | Shore                           | \$103                    | \$0                  | \$252                  | \$16                       | \$0                  | \$49                         |
|                          | Charter Fees                                     | Party/Charter                   | \$4                      | \$1                  |                        | \$1,352                    | \$1,028              | \$1,676                      |
|                          | Charter Crew Tips Catch Processing               | Party/Charter<br>Party/Charter  | \$0<br>\$0               |                      |                        | \$25<br>\$0                | \$11<br>\$0          | \$39<br>\$0                  |
|                          | Catch i locessing                                | Private/Rental                  | \$0                      |                      |                        | \$0                        | \$0                  | \$(                          |
|                          |  | Shore                           | \$248                    | \$0                  | \$634                  | \$0                        | \$0                  | \$0                          |
|                          | Access & Parking                                 | Party/Charter                   | \$0                      | \$0                  |                        | \$0                        | \$0                  | \$0                          |
|                          |  | Private/Rental<br>Shore         | \$1<br>\$2               | \$0<br>\$0           |                        | \$0<br>\$0                 | \$0<br>\$0           | \$0<br>\$0                   |
|                          | Bait   | Party/Charter                   | \$3                      | \$1                  | \$4                    | \$0                        | \$0                  | \$1                          |
|                          |  | Private/Rental                  | \$903                    | \$653                | \$1,153                | \$11                       | \$0                  | \$25                         |
|                          |  | Shore                           | \$6,484                  | \$5,221              | \$7,747                | \$76                       | \$41                 | \$111                        |
|                          | Ice  | Party/Charter<br>Private/Rental | \$4<br>\$3,621           | \$2<br>\$2,838       | \$6<br>\$4,405         | \$3<br>\$27                | \$0<br>\$2           | \$7<br>\$52                  |
|                          |  | Shore                           | \$3,717                  | \$3,087              | \$4,348                | \$168                      | \$96                 | \$240                        |
|                          | Tackle Used on Trip                              | Party/Charter                   | \$5                      | \$3                  | \$8                    | \$7                        | \$1                  | \$14                         |
|                          |  | Private/Rental                  | \$4,574                  | \$3,042              | \$6,107                | \$227                      | \$0                  | \$466                        |
|                          | Tournament Fees                                  | Shore<br>Party/Charter          | \$20,537<br>\$0          | \$14,700<br>\$0      |                        | \$519<br>\$0               | \$264<br>\$0         | \$773<br>\$0                 |
|                          | Tournament rees                                  | Private/Rental                  | \$45                     | \$0                  |                        | \$0                        | \$0                  | \$0                          |
|                          |  | Shore                           | \$503                    | \$187                | \$820                  | \$16                       | \$0                  | \$49                         |
|                          | Gifts and Souvenirs                              | Party/Charter                   | \$0                      |                      |                        | \$1,351                    | \$840                | \$1,861                      |
|                          |  | Private/Rental<br>Shore         | \$88<br>\$364            | \$0<br>\$104         | \$212<br>\$624         | \$694<br>\$275             | \$229<br>\$87        | \$1,158<br>\$462             |
| Equipment Expenditures   | Trip Total                                       | Party/Charter                   | \$30                     | \$14                 | \$48                   | \$7,003                    | \$4,409              | \$9,606                      |
|                          |  | Private/Rental                  | \$36,197                 | \$26,445             | \$46,086               | \$5,672                    | \$738                | \$10,926                     |
|                          | Mode Sub-Total                                   | Shore<br>All                    | \$83,267<br>\$119,495    | \$61,816<br>\$88,274 | \$104,904<br>\$151,038 | \$4,257<br>\$16,932        | \$1,389<br>\$6,535   | \$7,173<br>\$27,705          |
|                          | Tackle   | All                             | \$24,428                 | \$18,207             | \$30,649               | \$33,398                   | \$0,555              | \$68,838                     |
|                          | Rods & Reels                                     |                                 | \$62,938                 | \$39,826             |                        | \$49,642                   | \$11,416             | \$87,867                     |
|                          | Other Gear                                       |                                 | \$13,044                 | \$9,072              | \$17,016               | \$15,394                   | \$419                | \$30,368                     |
|                          | Camping Equipment Binnoculars                    |                                 | \$4,606<br>\$1,213       | \$2,691<br>\$600     | \$6,521<br>\$1,826     | \$58,036<br>\$3,029        | \$0<br>\$0           | \$157,313<br>\$6,582         |
|                          | Clothing   |                                 | \$4,788                  | \$3,298              | \$6,278                | \$6,212                    | \$849                | \$11,574                     |
|                          | Taxidermy  |                                 | \$2,202                  | \$0                  | \$5,319                | \$11,054                   | \$0                  | \$32,593                     |
|                          | Magazine Subscriptions                           |                                 | \$4,844                  | \$3,358              | \$6,330                | \$4,231                    | \$1,566              | \$6,897                      |
|                          | Club Dues<br>License Fees                        |                                 | \$484<br>\$1,686         | \$149<br>\$997       | \$819<br>\$2,375       | \$1,720<br>\$4,677         | \$0<br>\$1,570       | \$3,713<br>\$7,785           |
|                          | New Boat Purchase                                |                                 | \$6,121                  |                      |                        | \$11,970                   |                      |                              |
|                          | Used Boat Purchase                               |                                 | \$0                      | \$0                  | \$0                    | \$0                        | \$0                  | \$0                          |
|                          | New Canoe Purchase                               |                                 | \$3,648<br>\$12          | \$0<br>\$0           | \$8,527                | \$0<br>\$0                 | \$0<br>\$0           | \$0                          |
|                          | Used Canoe Purchase<br>New Accessory Purchase    |                                 | \$13<br>\$7,553          | \$0<br>\$1,664       |                        | \$0<br>\$62,152            | \$0<br>\$0           | \$0<br>\$156,246             |
|                          | Used Accessory Purchase                          |                                 | \$16                     | \$0                  | \$43                   | \$02,132                   | \$0                  | \$130,240                    |
|                          | Boat Insurance                                   |                                 | \$1,352                  | \$1                  | \$2,703                | \$3,748                    | \$0                  | \$10,751                     |
|                          | Boat Maintenance Boat Registration               |                                 | \$2,839<br>\$2,146       |                      | \$4,412                | \$3,315<br>\$1,422         |                      | \$6,968                      |
|                          | Boat Registration Boat Storage                   |                                 | \$2,146<br>\$9,400       |                      | \$2,995<br>\$16,608    | \$1,423<br>\$10,619        | \$0<br>\$0           | \$3,098<br>\$31,32           |
|                          | Boat Purchase Fees                               |                                 | \$302                    | \$0                  | \$669                  | \$1,653                    | \$0                  | \$4,16                       |
|                          | New Vehicle Purchase                             |                                 | \$30,853                 | \$12,996             |                        | \$0                        | \$0                  | \$(                          |
|                          | Used Vehicle Purchase                            |                                 | \$4,589<br>\$15,183      | \$43<br>\$7,399      | \$9,136<br>\$22,967    | \$16,416<br>\$10,552       | \$0<br>\$0           | \$48,40°<br>\$26,356         |
|                          | Vehicle Insurance<br>Vehicle Maintenance         |                                 | \$15,183<br>\$16,467     | \$7,399              | \$22,967<br>\$29,600   | \$37,627                   | \$0                  | \$26,356                     |
|                          | Vehicle Purchase Fees                            |                                 | \$1,019                  |                      | \$1,586                | \$2,610                    | \$0                  | \$7,696                      |
|                          | New Home Purchase                                |                                 | \$38,701                 |                      |                        | \$0                        | \$0                  | \$(                          |
|                          | Second Home Insurance                            |                                 | \$62<br>\$270            | \$0<br>\$0           |                        | \$68<br>\$85               | \$0<br>\$0           | \$206<br>\$25                |
|                          | Second Home Maintenance Second Home Property Tax |                                 | \$270<br>\$124           |                      |                        | \$85<br>\$89               | \$0<br>\$0           | \$25<br>\$269                |
|                          | Second Home Purchase Fee                         |                                 | \$1,163                  |                      |                        | \$1,017                    | \$0                  | \$3,074                      |
|                          | Real Estate Commissions                          |                                 | \$0                      | \$0                  | \$0                    | \$1,735                    | \$0                  | \$5,242                      |
| Ctata Tatal F !!         | Total Annual                                     |                                 | \$262,055<br>\$750,054   |                      |                        | \$352,472                  | \$169,555            | \$535,389                    |
| State Total Expenditures |  | L                               | \$750,954                | \$445,729            | \$1,056,879            |                            | L                    | l                            |

Table 224. Total Economic Impacts Generated in Hawaii from Marine Recreational Fishing Expenditures by Resident Status in 2006 (in thousands of dollars except employment is total jobs)

| HI                    | ·               | Expenditures | Direct Impact | Indirect Impact | Induced Impact | Total Impact |
|-----------------------|-----------------|--------------|---------------|-----------------|----------------|--------------|
| Impact Type           | Resident Status | \$381,550    | \$246,839     | \$76,378        | \$72,965       | \$396,183    |
| Output (\$1,000)      | Resident        |              |               |                 |                |              |
|                       | Non-Resident    | \$369,404    | \$228,691     | \$69,804        | \$78,142       | \$376,636    |
|                       | Total           | \$750,954    | \$475,530     | \$146,182       | \$151,107      | \$772,819    |
| Value Added (\$1,000) | Resident Status | \$381,550    | \$104,706     | \$40,768        | \$44,018       | \$189,493    |
|                       | Resident        |              |               |                 |                |              |
|                       | Non-Resident    | \$369,404    | \$103,041     | \$38,519        | \$49,561       | \$191,121    |
|                       | Total           | \$750,954    | \$207,748     | \$79,287        | \$93,579       | \$380,614    |
| Income (\$1,000)      | Resident Status | \$381,550    | \$75,466      | \$25,993        | \$23,417       | \$124,875    |
|                       | Resident        |              |               |                 |                |              |
|                       | Non-Resident    | \$369,404    | \$76,012      | \$23,950        | \$28,714       | \$128,676    |
|                       | Total           | \$750,954    | \$151,478     | \$49,942        | \$52,131       | \$253,551    |
| Employment (Jobs)     | Resident Status | \$381,550    | 2,171         | 626             | 674            | 3,472        |
|                       | Resident        |              |               |                 |                |              |
|                       | Non-Resident    | \$369,404    | 2,188         | 602             | 762            | 3,551        |
|                       | Total           | \$750,954    | 4,359         | 1,228           | 1,436          | 7,023        |

Table 225. Total Sales/Output Generated in Hawaii from Marine Recreational Fishing in 2006 (in thousands of dollars)

|                   | Н   | Expenditures | Direct Impact | Indirect Impact | Induced Impact | <b>Total Impact</b> |
|-------------------|---|--------------|---------------|-----------------|----------------|---------------------|
| Impact Type       | Impact Category                           | \$17,188     | \$16,001      | \$3,764         |                | \$23,245            |
| Trip Impacts      | Private Transportation                    | 1            |               | . , -           |                |                     |
|                   | Public Transportation                     | \$11,540     | \$11,540      | \$4,350         | \$4,119        | \$20,009            |
|                   | Auto Rental                               | \$4,032      | \$4,032       | \$1,939         | \$1,014        | \$6,985             |
|                   | Food from Grocery Stores                  | \$30,350     | \$13,345      | \$4,299         | \$4,118        | \$21,762            |
|                   | Food from Restaurants                     | \$8,029      | \$8,029       | \$2,599         | \$2,606        | \$13,235            |
|                   | Lodging                                   | \$4,457      | \$4,457       | \$1,332         | \$1,420        | \$7,209             |
|                   | Boat Fuel                                 | \$14,662     | \$13,649      | \$3,211         | \$2,968        | \$19,828            |
|                   | Boat & Equipment Rental                   | \$311        | \$311         | \$94            | \$98           | \$504               |
|                   | Charter Fees                              | \$1,356      | \$1,356       | \$410           | \$429          | \$2,195             |
|                   | Charter Crew Tips                         | \$25         | \$25          | \$8             | \$8            | \$40                |
|                   | Catch Processing                          | \$248        | \$248         | \$75            | \$78           | \$401               |
|                   | Access & Parking                          | \$3          | \$3           | \$1             | \$1            | \$4                 |
|                   | Bait                                      | \$7,477      | \$7,073       | \$3,434         | \$2,530        | \$13,036            |
|                   | Ice                                       | \$7,541      | \$3,075       | \$859           | \$1,027        | \$4,960             |
|                   | Tackle Used on Trip                       | \$25,870     | \$14,086      | \$4,065         | \$5,188        | \$23,339            |
|                   | Tournament Fees                           | \$565        | \$565         | \$171           | \$179          | \$914               |
|                   | Gifts and Souvenirs                       | \$2,771      | \$1,022       | \$201           | \$447          | \$1,670             |
|                   | Trip Total                                | \$136,426    | \$98,816      | \$30,812        | \$29,710       | \$159,339           |
| Durable Impacts   | Tackle                                    | \$57,826     | \$31,485      | \$10,422        | \$7,511        | \$49,419            |
| Durable IIIIpaoto | Rods & Reels                              | \$112,580    | \$61,299      | \$20,290        | \$14,624       | \$96,213            |
|                   | Other Gear                                | \$28,438     | \$15,484      | \$5,125         | \$3,694        | \$24,303            |
|                   | Camping Equipment                         | \$62,642     | \$30,084      | \$8,641         | \$7,767        | \$46,492            |
|                   | Binnoculars                               | \$4,242      | \$3,528       | \$923           | \$1,029        | \$5,481             |
|                   | Clothing                                  | \$10,999     | \$1,050       | \$412           | \$289          | \$1,750             |
|                   | Taxidermy                                 | \$13,256     | \$13,256      | \$5,931         | \$5,360        | \$24,547            |
|                   | Magazine Subscriptions                    | \$9,075      | \$3,284       | \$981           | \$869          | \$5,135             |
|                   | Club Dues                                 | \$2,204      | \$2,204       | \$667           | \$697          | \$3,568             |
|                   | License Fees                              | \$6,364      | \$1,686       | \$0             | \$8,824        | \$10,511            |
|                   | New Boat Purchase                         | \$18,091     | \$4,869       | \$1,445         | \$1,801        | \$8,115             |
|                   | Used Boat Purchase                        | \$0          | \$0           | \$0             | \$0            | \$0                 |
|                   | New Canoe Purchase                        | \$3,648      | \$982         | \$291           | \$363          | \$1,636             |
|                   | Used Canoe Purchase                       | \$13         | \$13          | \$4             | \$5            | \$22                |
|                   | New Accessory Purchase                    | \$69,705     | \$28,817      | \$7,355         | \$11,458       | \$47,630            |
|                   | Used Accessory Purchase                   | \$16         | \$16          | \$4             | \$7            | \$27                |
|                   | Boat Insurance                            | \$5,100      |               | \$1,708         | \$1,359        | \$8,167             |
|                   | Boat Maintenance                          | \$6,155      | \$1,657       | \$446           | \$290          | \$2,393             |
|                   | Boat Registration                         | \$3,568      | \$2,146       | \$0             | \$3,748        | \$5,894             |
|                   | Boat Storage                              | \$20,019     | \$20,019      | \$10,799        | \$4,500        | \$35,317            |
|                   | Boat Purchase Fees                        | \$1,955      | \$1,955       | \$547           | \$740          | \$3,242             |
|                   | New Vehicle Purchase                      | \$30,853     | \$0           | \$0             | \$0            | \$0                 |
|                   | Used Vehicle Purchase                     | \$21,005     | \$21,005      | \$5,579         | \$8,350        | \$34,934            |
|                   | Vehicle Insurance                         | \$25,735     | \$25,735      | \$8,617         | \$6,856        | \$41,208            |
|                   | Vehicle Maintenance                       | \$54,095     | \$54,095      | \$12,097        | \$16,108       | \$82,300            |
|                   | Vehicle Wantenance  Vehicle Purchase Fees | \$3,629      | \$3,629       | \$1,015         | \$1,374        | \$6,019             |
|                   | New Home Purchase                         | \$38,701     | \$38,701      | \$11,347        | \$13,254       | \$63,302            |
|                   | Second Home Insurance                     | \$130        | \$130         | \$43            | \$35           | \$208               |
|                   | Second Home Maintenance                   | \$355        | \$355         | \$82            | \$122          | \$559               |
|                   | Second Home Property Tax                  | \$213        | \$213         | \$16            |                | \$233               |
|                   | Second Home Purchase Fee                  | \$2,180      | \$2,180       | \$165           | \$45           | \$2,391             |
|                   | Real Estate Commissions                   | \$1,735      | \$1,735       | \$416           |                | \$2,391             |
|                   | Total Annual                              | \$614,528    | \$376,713     | \$115,370       |                | \$613,480           |
| Total             | i Otal Alliludi                           |              |               |                 |                |                     |
| Total             |   | \$750,954    | \$475,530     | \$146,182       | \$151,107      | \$772,819           |

Table 226. Total Value-Added Generated in Hawaii from Marine Recreational Fishing in 2006 (in thousands of dollars)

| or donars)      | Н                        | Fynenditures | Direct Impact | Indirect Impact | Induced Impact | Total Impact |
|-----------------|--------------------------|--------------|---------------|-----------------|----------------|--------------|
| Impact Type     | Impact Category          | \$17,188     |               | \$1,721         | \$2,099        | \$11,109     |
| Trip Impacts    | Private Transportation   | 1 4.7,100    | ψ1,200        | Ψ1,721          | Ψ2,000         | ψ11,100      |
| Trip illipaoto  | Public Transportation    | \$11,540     | \$5,901       | \$2,004         | \$2,485        | \$10,390     |
|                 | Auto Rental              | \$4,032      | \$1,550       | \$937           | \$612          | \$3,099      |
|                 | Food from Grocery Stores | \$30,350     |               | \$2,176         | \$2,484        | \$11,695     |
|                 | Food from Restaurants    | \$8,029      |               | \$1,219         | \$1,572        | \$6,978      |
|                 | Lodging                  | \$4,457      | \$2,756       | \$731           | \$857          | \$4,343      |
|                 | Boat Fuel                | \$14,662     | \$6,217       | \$1,468         | \$1,791        | \$9,476      |
|                 | Boat & Equipment Rental  | \$311        | \$188         | \$51            | \$59           | \$299        |
|                 | Charter Fees             | \$1,356      |               | \$223           | \$259          | \$1,302      |
|                 | Charter Crew Tips        | \$25         | \$15          | \$4             | \$5            | \$24         |
|                 | Catch Processing         | \$248        |               | \$41            | \$47           | \$238        |
|                 | Access & Parking         | \$3          | \$1           | \$1             | \$0            | \$2          |
|                 | Bait                     | \$7,477      | \$2,645       | \$1,544         | \$1,526        | \$5,716      |
|                 | Ice                      | \$7,541      | \$1,873       | \$470           | \$619          | \$2,962      |
|                 | Tackle Used on Trip      | \$25,870     |               | \$2,258         | \$3,130        | \$14,190     |
|                 | Tournament Fees          | \$565        |               | \$93            | \$108          | \$543        |
|                 | Gifts and Souvenirs      | \$2,771      | \$767         | \$112           | \$270          | \$1,149      |
|                 | Trip Total               | \$136,426    |               | \$15,053        | \$17,923       | \$83,515     |
| Durable Impacts | Tackle                   | \$57,826     |               | \$5,574         | \$4,531        | \$18,101     |
| Durabio impaoto | Rods & Reels             | \$112,580    |               | \$10,852        | \$8,822        | \$35,240     |
|                 | Other Gear               | \$28,438     |               | \$2,741         | \$2,229        | \$8,902      |
|                 | Camping Equipment        | \$62,642     | \$9,213       | \$4,374         | \$4,686        | \$18,273     |
|                 | Binnoculars              | \$4,242      | \$1,901       | \$487           | \$621          | \$3,009      |
|                 | Clothing                 | \$10,999     |               | \$192           | \$174          | \$693        |
|                 | Taxidermy                | \$13,256     |               | \$3,650         | \$3,233        | \$12,843     |
|                 | Magazine Subscriptions   | \$9,075      |               | \$522           | \$524          | \$2,350      |
|                 | Club Dues                | \$2,204      | \$1,335       | \$362           | \$420          | \$2,117      |
|                 | License Fees             | \$6,364      | \$6,364       | \$0             | \$7,179        | \$13,543     |
|                 | New Boat Purchase        | \$18,091     | \$3,026       | \$800           | \$1,086        | \$4,913      |
|                 | Used Boat Purchase       | \$0          | \$0           | \$0             | \$0            | \$0          |
|                 | New Canoe Purchase       | \$3,648      | \$610         | \$161           | \$219          | \$991        |
|                 | Used Canoe Purchase      | \$13         | \$9           | \$2             | \$3            | \$14         |
|                 | New Accessory Purchase   | \$69,705     | \$19,389      | \$4,088         | \$6,912        | \$30,389     |
|                 | Used Accessory Purchase  | \$16         | \$11          | \$2             | \$4            | \$17         |
|                 | Boat Insurance           | \$5,100      | \$1,895       | \$1,151         | \$820          | \$3,866      |
|                 | Boat Maintenance         | \$6,155      | \$374         | \$196           | \$175          | \$746        |
|                 | Boat Registration        | \$3,568      | \$3,568       | \$0             | \$2,826        | \$6,394      |
|                 | Boat Storage             | \$20,019     | \$3,800       | \$5,750         | \$2,714        | \$12,265     |
|                 | Boat Purchase Fees       | \$1,955      |               | \$306           | \$447          | \$2,019      |
|                 | New Vehicle Purchase     | \$30,853     |               | \$0             | \$0            | \$0          |
|                 | Used Vehicle Purchase    | \$21,005     | \$13,944      | \$3,114         | \$5,037        | \$22,095     |
|                 | Vehicle Insurance        | \$25,735     |               | \$5,810         | \$4,136        | \$19,509     |
|                 | Vehicle Maintenance      | \$54,095     | \$23,701      | \$6,827         | \$9,718        | \$40,246     |
|                 | Vehicle Purchase Fees    | \$3,629      | \$2,350       | \$569           | \$829          | \$3,748      |
|                 | New Home Purchase        | \$38,701     | \$16,256      | \$6,282         | \$7,996        | \$30,533     |
|                 | Second Home Insurance    | \$130        |               | \$29            | \$21           | \$98         |
|                 | Second Home Maintenance  | \$355        |               | \$41            | \$73           | \$262        |
|                 | Second Home Property Tax | \$213        |               | \$9             | \$3            | \$202        |
|                 | Second Home Purchase Fee | \$2,180      |               | \$93            | \$27           | \$2,067      |
|                 | Real Estate Commissions  | \$1,735      |               | \$247           | \$189          | \$1,654      |
|                 | Total Annual             | \$614,528    |               | \$64,234        | \$75,656       | \$297,099    |
| Total           |                          | \$750,954    | \$207,748     | \$79,287        | \$93,579       | \$380,614    |

Table 227. Total Income Generated in Hawaii from Marine Recreational Fishing in 2006 (in thousands of dollars)

| <u> </u>        | Н                        | Expenditures | Direct Impact | Indirect Impact | Induced Impact | Total Impact |
|-----------------|--------------------------|--------------|---------------|-----------------|----------------|--------------|
| Impact Type     | Impact Category          | \$17,188     | \$3,777       | \$1,069         | \$1,117        | \$5,963      |
| Trip Impacts    | Private Transportation   | 1 ' '        | ' '           | , ,             | , ,            | . ,          |
|                 | Public Transportation    | \$11,540     | \$4,433       | \$1,306         | \$1,322        | \$7,061      |
|                 | Auto Rental              | \$4,032      | \$821         | \$595           | \$325          | \$1,741      |
|                 | Food from Grocery Stores | \$30,350     | \$4,406       | \$1,354         | \$1,322        | \$7,082      |
|                 | Food from Restaurants    | \$8,029      | \$2,950       | \$702           | \$836          | \$4,489      |
|                 | Lodging                  | \$4,457      | \$1,552       | \$436           | \$456          | \$2,444      |
|                 | Boat Fuel                | \$14,662     | \$3,222       | \$912           | \$953          | \$5,086      |
|                 | Boat & Equipment Rental  | \$311        | \$106         | \$32            | \$32           | \$169        |
|                 | Charter Fees             | \$1,356      | \$462         | \$138           | \$138          | \$738        |
|                 | Charter Crew Tips        | \$25         | \$8           | \$3             | \$3            | \$14         |
|                 | Catch Processing         | \$248        | \$84          | \$25            | \$25           | \$135        |
|                 | Access & Parking         | \$3          | \$1           | \$0             | \$0            | \$1          |
|                 | Bait                     | \$7,477      | \$2,440       | \$1,057         | \$812          | \$4,310      |
|                 | Ice                      | \$7,541      | \$1,149       | \$287           | \$329          | \$1,765      |
|                 | Tackle Used on Trip      | \$25,870     | \$5,887       | \$1,373         | \$1,665        | \$8,925      |
| 1               | Tournament Fees          | \$565        | \$192         | \$58            | \$57           | \$307        |
| 1               | Gifts and Souvenirs      | \$2,771      | \$552         | \$67            | \$143          | \$763        |
|                 | Trip Total               | \$136,426    | \$32,043      | \$9,415         | \$9,535        | \$50,993     |
| Durable Impacts | Tackle                   | \$57,826     |               | \$3,603         | \$2,411        | \$12,774     |
| '               | Rods & Reels             | \$112,580    | \$13,161      | \$7,015         |                | \$24,869     |
|                 | Other Gear               | \$28,438     | \$3,325       | \$1,772         | \$1,186        | \$6,282      |
|                 | Camping Equipment        | \$62,642     | \$8,072       | \$2,717         | \$2,493        | \$13,281     |
|                 | Binnoculars              | \$4,242      | \$1,098       | \$324           | \$330          | \$1,752      |
|                 | Clothing                 | \$10,999     | \$282         | \$119           | \$93           | \$493        |
|                 | Taxidermy                | \$13,256     | \$5,149       | \$2,042         | \$1,720        | \$8,911      |
|                 | Magazine Subscriptions   | \$9,075      | \$880         | \$334           | \$279          | \$1,493      |
|                 | Club Dues                | \$2,204      | \$750         | \$225           | \$224          | \$1,199      |
|                 | License Fees             | \$6,364      | \$5,836       | \$0             | \$5,620        | \$11,456     |
|                 | New Boat Purchase        | \$18,091     | \$2,021       | \$481           | \$578          | \$3,081      |
|                 | Used Boat Purchase       | \$0          | \$0           | \$0             | \$0            | \$0          |
|                 | New Canoe Purchase       | \$3,648      | \$408         | \$97            | \$117          | \$621        |
|                 | Used Canoe Purchase      | \$13         | \$6           | \$1             | \$2            | \$9          |
|                 | New Accessory Purchase   | \$69,705     | \$13,539      | \$2,476         | \$3,677        | \$19,692     |
|                 | Used Accessory Purchase  | \$16         | \$8           | \$1             | \$2            | \$11         |
|                 | Boat Insurance           | \$5,100      |               | \$630           | \$436          | \$2,331      |
|                 | Boat Maintenance         | \$6,155      | \$281         | \$126           | \$93           | \$500        |
|                 | Boat Registration        | \$3,568      | \$3,272       | \$0             | \$2,051        | \$5,323      |
|                 | Boat Storage             | \$20,019     | \$1,985       | \$4,285         | \$1,444        | \$7,714      |
|                 | Boat Purchase Fees       | \$1,955      | \$829         | \$210           | \$238          | \$1,276      |
|                 | New Vehicle Purchase     | \$30,853     | \$0           | \$0             |                | \$0          |
|                 | Used Vehicle Purchase    | \$21,005     | \$9,837       | \$1,863         | \$2,680        | \$14,380     |
|                 | Vehicle Insurance        | \$25,735     | \$6,384       | \$3,178         | \$2,200        | \$11,762     |
|                 | Vehicle Maintenance      | \$54,095     | \$18,125      | \$4,108         | \$5,170        | \$27,402     |
|                 | Vehicle Purchase Fees    | \$3,629      | \$1,539       | \$389           | \$441          | \$2,369      |
| 1               | New Home Purchase        | \$38,701     | \$14,160      | \$4,281         | \$4,254        | \$22,695     |
| 1               | Second Home Insurance    | \$130        | \$32          | \$16            |                | \$59         |
|                 | Second Home Maintenance  | \$355        | \$142         | \$27            | \$39           | \$208        |
|                 | Second Home Property Tax | \$213        | \$0           | \$6             | \$1            | \$8          |
|                 | Second Home Purchase Fee | \$2,180      |               |                 | \$15           | \$78         |
|                 | Real Estate Commissions  | \$1,735      | \$289         | \$138           | \$101          | \$528        |
|                 | Total Annual             | \$614,528    | \$119,435     |                 | \$42,596       | \$202,559    |
| Total           |                          | \$750,954    | \$151,478     | \$49,942        | \$52,131       | \$253,551    |

Table 228. Total Employment Generated in Hawaii from Marine Recreational Fishing in 2006 (employment is total jobs, expenditures are in thousands of dollars)

| is total jobs, exp | enditures are in thousands                 |                     | Direct Impact | Indirect Impact | Induced Impact | Total Impact |
|--------------------|--|---------------------|---------------|-----------------|----------------|--------------|
| Impact Type        | Impact Category                            | \$17,188            |               | 25              | 32             | 151          |
| Trip Impacts       | Private Transportation                     | ψ17,100             | 34            | 25              | 32             | 131          |
| Trip illipacis     | Public Transportation                      | \$11,540            | 228           | 34              | 38             | 299          |
|                    | Auto Rental                                | \$4,032             | 26            | 16              | 9              |              |
|                    | Food from Grocery Stores                   | \$30,350            | 139           | 35              | 38             |              |
|                    | Food from Restaurants                      | \$8,029             |               |                 | 24             | 185          |
|                    | Lodging                                    | \$4,457             | 36            | 11              | 13             |              |
|                    | Boat Fuel                                  | \$14,662            | 80            | 21              | 27             | 129          |
|                    | Boat & Equipment Rental                    | \$311               | 4             | 1               | 1              | 123          |
|                    | Charter Fees                               | \$1,356             | 17            | 4               | 4              | 24           |
|                    | Charter Crew Tips                          | \$25                | 0             |                 | 0              |              |
|                    | Catch Processing                           | \$248               | 3             | 1               | 1              |              |
|                    |  | \$3                 | 0             | 0               | 0              | 0            |
|                    | Access & Parking                           | \$7,477             | 192           | 23              | 23             | 238          |
|                    | Bait                                       |                     |               | 23              | 9              |              |
|                    | Ice  | \$7,541             | 35<br>211     | 33              | 48             | 52           |
|                    | Tackle Used on Trip                        | \$25,870<br>\$565   | 7             | 2               | 48             | 291          |
|                    | Tournament Fees                            | \$565<br>\$2,771    | 24            | 2               | 4              | 10           |
|                    | Gifts and Souvenirs                        |                     |               |                 |                | 30           |
| Donalda lasa asta  | Trip Total                                 | \$136,426           | 1,234         | 234             | 275            | 1,743        |
| Durable Impacts    | Tackle                                     | \$57,826            | 165           | 80              | 69             | 315          |
|                    | Rods & Reels                               | \$112,580           | 321           | 156             | 135            | 612          |
|                    | Other Gear                                 | \$28,438            | 81            | 39              | 34<br>72       | 155          |
|                    | Camping Equipment                          | \$62,642            | 208           | 63              |                | 342          |
|                    | Binnoculars                                | \$4,242             | 18            | 7               | 10             |              |
|                    | Clothing                                   | \$10,999            | 8<br>146      | 3<br>100        | <u>3</u>       | 13           |
|                    | Taxidermy Magazina Subaggintiana           | \$13,256<br>\$9,075 | 146           | 8               |                |              |
|                    | Magazine Subscriptions                     |                     | 27            | 6               | 8              |              |
|                    | Club Dues                                  | \$2,204<br>\$6,364  | 100           |                 | 6<br>112       | 212          |
|                    | License Fees                               |                     | 100           | 12              | 17             |              |
|                    | New Boat Purchase                          | \$18,091            |               |                 |                | 128          |
|                    | Used Boat Purchase                         | \$0<br>\$3,648      | 0<br>20       | 0<br>2          | 3              | 26           |
|                    | New Canoe Purchase                         |                     | 0             | 0               | 0              |              |
|                    | Used Canoe Purchase                        | \$13                | -             | 60              | 106            | _            |
|                    | New Accessory Purchase                     | \$69,705            | 484           |                 | 0              |              |
|                    | Used Accessory Purchase                    | \$16                | 22            | 13              | 13             |              |
|                    | Boat Insurance                             | \$5,100<br>\$6,155  | 8             | 3               | 3              | 14           |
|                    | Boat Maintenance Boat Registration         | \$3,568             | 56            | 0               | 44             | 100          |
|                    | Boat Storage                               | \$20,019            | 44            | 88              | 42             | 174          |
|                    | Boat Purchase Fees                         | \$1,955             | 11            | 6               | 7              | 23           |
|                    | New Vehicle Purchase                       | \$30,853            | 0             |                 | 0              |              |
|                    | Used Vehicle Purchase                      | \$21,005            | 186           | 45              | 77             | 308          |
|                    | Vehicle Insurance                          | \$25,735            | 110           |                 | 63             |              |
|                    | Vehicle Maintenance                        | \$54,095            | 740           | 110             | 149            | 999          |
|                    | Vehicle Maintenance  Vehicle Purchase Fees | \$3,629             | 20            | 110             |                |              |
|                    | New Home Purchase                          | \$38,701            |               |                 | 123            |              |
|                    | Second Home Insurance                      | \$130               |               | 0               |                |              |
|                    | Second Home Maintenance                    | \$355               |               |                 | 1              |              |
|                    | Second Home Property Tax                   | \$213               |               |                 | 0              |              |
|                    | Second Home Purchase Fee                   | \$2,180             |               |                 | 0              |              |
|                    | Real Estate Commissions                    | \$1,735             |               | 4               | 3              |              |
|                    | Total Annual                               | \$614,528           |               |                 |                |              |
| Total              | I Olai Alliluai                            | \$750,954           |               |                 | ·              |              |
| Total              |  | j \$750,954         | 4,359         | 1,228           | 1,436          | 7,023        |

Table 229. Total Economic Impacts Generated in Hawaii from Marine Recreational Fishing Trip Expenditures by Resident Status and Mode in 2006 (in thousands of dollars except employment is total jobs)

| inperior of NJ 110510011 States and 1/1000 in 2000 (in thousands of domes of the projument is total jobs) |                 |                        |                  |                       |                  |                   |  |  |  |  |
|---|-----------------|------------------------|------------------|-----------------------|------------------|-------------------|--|--|--|--|
| H   | II              | Expenditures (\$1,000) | Output (\$1,000) | Value Added (\$1,000) | Income (\$1,000) | Employment (Jobs) |  |  |  |  |
| Fishing Mode  | Resident Status | \$30                   | \$35             | \$19                  | \$12             | 0                 |  |  |  |  |
| Party/Charter   | Resident        |                        |                  |                       |                  |                   |  |  |  |  |
|   | Non-Resident    | \$7,003                | \$9,650          | \$5,306               | \$3,124          | 101               |  |  |  |  |
|   | Total           | \$7,033                | \$9,685          | \$5,325               | \$3,135          | 101               |  |  |  |  |
| Private/Rental  | Resident Status | \$36,197               | \$41,693         | \$21,202              | \$12,324         | 377               |  |  |  |  |
|   | Resident        |                        |                  |                       |                  |                   |  |  |  |  |
|   | Non-Resident    | \$5,672                | \$7,472          | \$3,939               | \$2,460          | 89                |  |  |  |  |
|   | Total           | \$41,869               | \$49,166         | \$25,141              | \$14,785         | 466               |  |  |  |  |
| Shore   | Resident Status | \$83,267               | \$95,093         | \$50,087              | \$31,310         | 1,122             |  |  |  |  |
|   | Resident        |                        |                  |                       |                  |                   |  |  |  |  |
|   | Non-Resident    | \$4,257                | \$5,395          | \$2,961               | \$1,763          | 55                |  |  |  |  |
|   | Total           | \$87,524               | \$100,489        | \$53,049              | \$33,072         | 1,176             |  |  |  |  |
| Total   | Resident Status | \$119,495              | \$136,822        | \$71,308              | \$43,646         | 1,499             |  |  |  |  |
|   | Resident        |                        |                  |                       |                  |                   |  |  |  |  |
|   | Non-Resident    | \$16,932               | \$22,517         | \$12,207              | \$7,347          | 245               |  |  |  |  |
|   | Total           | \$136.426              | \$159.339        | \$83.515              | \$50.993         | 1.743             |  |  |  |  |

Table 230. Federal and State Tax Impacts Generated in Hawaii from Marine Recreational Fishing in 2006 (in thousands of dollars)

| Category                                     | Entity                               | Employee Compensation | Proprietary Income | Household Expenditures | Enterprises (Corporations) | Indirect Business Tax | Total     |
|--|--------------------------------------|-----------------------|--------------------|------------------------|----------------------------|-----------------------|-----------|
| Transfers                                    | Enterprises (Corporations)           | \$213                 |                    |                        |                            | -                     | \$213     |
| Enterprise Sub-Total                         | Enterprises (Corporations)           | \$213                 |                    |                        |                            | -                     | \$213     |
| Corporate Profits Tax                        | Federal Government Non-Defense       |                       |                    |                        | \$8,200                    | -                     | \$8,200   |
| Indirect Business Tax: Custom Duty           | Federal Government Non-Defense       |                       |                    |                        |                            | \$862                 | \$862     |
| Indirect Business Tax: Excixe Tax            | Federal Government Non-Defense       | -                     |                    |                        |                            | \$2,324               | \$2,324   |
| Indirect Business Tax: Fed Non Taxes         | Federal Government Non-Defense       |                       |                    |                        |                            | \$1,053               | \$1,053   |
| Personal Tax: Estate and Gift Tax            | Federal Government Non-Defense       |                       |                    |                        |                            | -                     |           |
| Personal Tax:Income Tax                      | Federal Government Non-Defense       |                       |                    | \$19,835               |                            |                       | \$19,835  |
| Personal Tax: Non Taxes (Fines-Fees)         | Federal Government Non-Defense       |                       |                    |                        |                            |                       |           |
| Social Insurance Tax-Employee Contribution   | Federal Government Non-Defense       | \$11,037              | \$1,641            |                        |                            |                       | \$12,677  |
| Social Insurance Tax-Employer Contribution   | Federal Government Non-Defense       | \$11,200              |                    |                        |                            |                       | \$256     |
| Federal Non Defense Sub-Total                | Federal Government Non-Defense       | \$22,237              | \$1,641            | \$19,835               | \$8,200                    | \$4,239               | \$56,152  |
| Corporate Profit Tax                         | State/Local Government Non-Education |                       |                    |                        |                            |                       | \$1,044   |
| Dividends                                    | State/Local Government Non-Education |                       |                    |                        |                            |                       | \$1,880   |
| Indirect Business Tax: Motor Vehicle License | State/Local Government Non-Education |                       |                    |                        |                            | \$552                 | \$552     |
| Indirect Business Tax: Other Taxes           | State/Local Government Non-Education |                       |                    |                        |                            | \$961                 | \$961     |
| Indirect Business Tax: Property Tax          | State/Local Government Non-Education |                       |                    |                        |                            | \$7,531               | \$7,531   |
| Indirect Business Tax: S/L Non Taxes         | State/Local Government Non-Education |                       |                    |                        |                            | \$1,036               | \$1,036   |
| Indirect Business Tax: Sales Tax             | State/Local Government Non-Education |                       |                    |                        |                            | \$26,086              | \$26,086  |
| Indirect Business Tax: Severance Tax         | State/Local Government Non-Education |                       |                    |                        |                            | \$0                   | \$0       |
| Personal Tax: Estate and Gift Tax            | State/Local Government Non-Education |                       |                    |                        |                            |                       |           |
| Personal Tax: Income Tax                     | State/Local Government Non-Education |                       |                    | \$7,735                |                            |                       | \$7,735   |
| Personal Tax: Motor Vehicle License          | State/Local Government Non-Education |                       |                    | \$516                  |                            |                       | \$516     |
| Personal Tax: Non Taxes (Fines-Fees)         | State/Local Government Non-Education |                       |                    | \$901                  |                            |                       | \$901     |
| Personal Tax: Other Tax (Fish/Hunt)          | State/Local Government Non-Education |                       |                    | \$7                    |                            |                       | \$7       |
| Personal Tax: Property Tax                   | State/Local Government Non-Education |                       |                    | \$79                   |                            |                       | \$79      |
| Social Insurance Tax-Employee Contribution   | State/Local Government Non-Education | \$64                  |                    |                        |                            |                       | \$64      |
| Social Insurance Tax-Employer Contribution   | State/Local Government Non-Education | \$256                 |                    |                        |                            |                       | \$256     |
| State/Local Sub-Total                        | State/Local Government Non-Education | \$320                 |                    | \$9,239                | \$2,924                    | \$36,166              | \$48,649  |
| Total  | All                                  | \$22,770              | \$1,641            | \$29,074               | \$11,125                   | \$40,405              | \$105,015 |

## **UNITED STATES TABLES**

Table 231. Total Marine Recreational Fishing Expenditures in the U.S. in 2006 (in thousands of dollars)

| US                                 |   |  |                        | All Anglers           | Haner Dage         |
|------------------------------------|---|--|------------------------|-----------------------|--------------------|
| Evnanditura Tuna                   | Evnanditura Catagory                        | Fishing Mode                                     | Total Expenditure      | Lower Bound           | Upper Boun         |
| Expenditure Type Trip Expenditures | Expenditure Category Private Transportation | Fishing Mode<br>Party/Charter                    | \$94,814               | \$84,805              | \$104,82           |
| Trip Experiultures                 | Trivate Transportation                      | Private/Rental                                   | \$533,003              | \$509,483             | \$556,52           |
|                                    |   | Shore  | \$545,071              | \$515,393             | \$574,74           |
|                                    | Public Transportation                       | Party/Charter                                    | \$39,342               | \$29,284              | \$49,40            |
|                                    | •   | Private/Rental                                   | \$38,723               | \$30,344              | \$47,10            |
|                                    |   | Shore  | \$39,382               | \$25,646              | \$53,11            |
|                                    | Auto Rental                                 | Party/Charter                                    | \$18,929               | \$13,809              | \$24,04            |
|                                    |   | Private/Rental                                   | \$6,655                | \$4,309               | \$9,00             |
|                                    |   | Shore  | \$17,418               | \$12,240              | \$22,59            |
|                                    | Food from Grocery Stores                    | Party/Charter                                    | \$53,452               | \$48,146              | \$58,7             |
|                                    |   | Private/Rental                                   | \$341,978              | \$302,914             | \$381,0            |
|                                    | 5 - 16 B                                    | Shore  | \$338,352              | \$311,641             | \$365,0            |
|                                    | Food from Restaurants                       | Party/Charter                                    | \$65,716<br>\$194,697  | \$58,907<br>\$167,613 | \$72,53<br>\$201,7 |
|                                    |   | Private/Rental<br>Shore                          | \$184,687<br>\$299,459 | \$266,521             | \$332,3            |
|                                    | Lodging                                     | Party/Charter                                    | \$110,142              | \$94,315              | \$125,9            |
|                                    | Louging                                     | Private/Rental                                   | \$202,154              | \$175,519             | \$228,7            |
|                                    |   | Shore  | \$646,225              | \$540,123             | \$752,3            |
|                                    | Boat Fuel                                   | Private/Rental                                   | \$580,974              | \$555,384             | \$606,5            |
|                                    | Boat & Equipment Rental                     | Party/Charter                                    | \$279                  | \$123                 | \$4                |
|                                    | • •   | Private/Rental                                   | \$21,348               | \$16,854              | \$25,8             |
|                                    |   | Shore  | \$2,084                | \$497                 | \$3,6              |
|                                    | Charter Fees                                | Party/Charter                                    | \$458,875              | \$418,460             | \$499,2            |
|                                    | Charter Crew Tips                           | Party/Charter                                    | \$18,853               | \$16,907              | \$20,7             |
|                                    | Catch Processing                            | Party/Charter                                    | \$7,202                | \$4,941               | \$9,4              |
|                                    |   | Private/Rental                                   | \$1,956                | \$1,213               | \$2,6              |
|                                    |   | Shore  | \$1,164                | \$327                 | \$2,0              |
|                                    | Access & Parking                            | Party/Charter                                    | \$1,831                | \$1,325               | \$2,3              |
|                                    |   | Private/Rental                                   | \$46,246               | \$42,830              | \$49,6             |
|                                    |   | Shore  | \$55,439               | \$50,349              | \$60,5             |
|                                    | Bait  | Party/Charter                                    | \$2,631                | \$2,055               | \$3,2              |
|                                    |   | Private/Rental                                   | \$191,706              |                       | \$201,8            |
|                                    | la a  | Shore  | \$151,718              | \$142,730             | \$160,7            |
|                                    | Ice   | Party/Charter                                    | \$3,577                | \$3,023               | \$4,1<br>\$59,4    |
|                                    |   | Private/Rental                                   | \$55,832               | \$52,198              |                    |
|                                    | Tackle Hood on Trin                         | Shore<br>Barty/Charter                           | \$31,363<br>\$31,564   | \$28,638<br>\$15,910  | \$34,0             |
|                                    | Tackle Used on Trip                         | Party/Charter                                    | \$21,564<br>\$189,867  | \$15,810<br>\$172,731 | \$27,3<br>\$207,0  |
|                                    |   | Private/Rental<br>Shore                          | \$222,482              | \$196,227             | \$248,7            |
|                                    | Tournament Fees                             | Party/Charter                                    | \$5,125                | \$2,642               | \$7,6              |
|                                    | Tournament rees                             | Private/Rental                                   | \$8,174                | \$4,464               | \$11,8             |
|                                    |   | Shore  | \$1,663                | \$880                 | \$2,4              |
|                                    | Gifts and Souvenirs                         | Party/Charter                                    | \$18,368               | \$15,510              | \$21,2             |
|                                    |   | Private/Rental                                   | \$31,818               | \$23,850              | \$39,7             |
|                                    |   | Shore  | \$40,531               | \$31,566              | \$49,4             |
|                                    | Trip Total                                  | Party/Charter                                    | \$933,653              | \$859,985             | \$1,007,3          |
|                                    | •   | Private/Rental                                   | \$2,452,542            | \$2,334,495           | \$2,570,5          |
|                                    |   | Shore  | \$2,409,450            | \$2,223,757           | \$2,595,1          |
|                                    | Mode Sub-Total                              | All  | \$5,795,645            | \$5,418,237           | \$6,173,0          |
| quipment Expenditures              | Tackle                                      |  | \$846,460              | \$781,629             | \$911,2            |
|                                    | Rods & Reels                                |  | \$1,531,394            | \$1,394,748           | \$1,668,0          |
|                                    | Other Gear                                  |  | \$616,556              | \$557,530             | \$675,5            |
|                                    | Camping Equipment                           |  | \$180,335              | \$81,591              | \$279,0            |
|                                    | Binnoculars                                 | <del> </del>                                     | \$31,536               | \$24,923              | \$38,1             |
|                                    | Clothing                                    | <del>                                     </del> | \$290,967              | \$265,030             | \$316,9            |
|                                    | Taxidermy Magazina Subscriptions            | -  | \$49,655               | \$26,149              | \$73,1             |
|                                    | Magazine Subscriptions Club Dues            | <del>                                     </del> | \$183,092<br>\$43,722  | \$169,192<br>\$38,174 | \$196,9            |
|                                    | License Fees                                | <del>                                     </del> | \$43,722<br>\$208,746  | \$38,174<br>\$192,898 | \$49,2<br>\$224,5  |
|                                    | New Boat Purchase                           | <b> </b>   | \$6,785,425            | \$5,317,298           | \$8,253,5          |
|                                    | Used Boat Purchase                          | <u> </u>   | \$42,375               | \$23,466              | \$61,2             |
|                                    | New Canoe Purchase                          | <del>                                     </del> | \$61,575               | \$28,736              | \$94,4             |
|                                    | Used Canoe Purchase                         | i  | \$339                  |                       | \$7                |
|                                    | New Accessory Purchase                      |  | \$832,128              | \$698,200             | \$966,0            |
|                                    | Used Accessory Purchase                     |  | \$1,671                | \$437                 | \$2,9              |
|                                    | Boat Insurance                              |  | \$593,122              | \$523,850             | \$662,3            |
|                                    | Boat Maintenance                            |  | \$474,824              | \$412,379             | \$537,2            |
|                                    | Boat Registration                           |  | \$142,041              | \$127,454             | \$156,6            |
|                                    | Boat Storage                                |  | \$229,040              | \$158,545             | \$299,5            |
|                                    | Boat Purchase Fees                          |  | \$142,012              | \$109,927             | \$174,0            |
|                                    | New Vehicle Purchase                        |  | \$5,317,465            | \$3,303,163           | \$7,331,7          |
|                                    | Used Vehicle Purchase                       |  | \$302,564              | \$186,978             | \$418,1            |
|                                    | Vehicle Insurance                           |  | \$696,100              | \$471,167             | \$921,0            |
|                                    | Vehicle Maintenance                         | <b></b>  | \$557,633              | \$365,937             | \$749,3            |
|                                    | Vehicle Purchase Fees                       |  | \$101,399              | \$67,872              | \$134,9            |
|                                    | New Home Purchase                           | <del>                                     </del> | \$4,749,307            | \$0                   | \$11,632,7         |
|                                    | Second Home Insurance                       | <del>                                     </del> | \$123,000              | \$51,916              | \$194,0            |
|                                    | Second Home Maintenance                     | <del>                                     </del> | \$328,562              | \$96,142              | \$560,9            |
|                                    | Second Home Property Tax                    | -  | \$39,587<br>\$41,242   | \$18,972<br>\$21,330  | \$60,2             |
|                                    | Second Home Purchase Fee                    |  | \$41,242<br>\$02,200   | \$21,339<br>\$16,611  | \$61,1<br>\$167.7  |
|                                    | Real Estate Commissions                     | <u> </u>   | \$92,200               |                       | \$167,7            |
|                                    | Total Annual                                |  | \$25,636,073           | \$18,270,153          | \$33,001,9         |

Table 232. Total Economic Impacts Generated in the U.S. from Marine Recreational Fishing Expenditures in 2006 (in thousands of dollars except employment is total jobs)

| US                    |              | All Anglers   |                 |                |              |  |  |  |  |
|-----------------------|--------------|---------------|-----------------|----------------|--------------|--|--|--|--|
| Impact Type           | Expenditures | Direct Impact | Indirect Impact | Induced Impact | Total Impact |  |  |  |  |
|                       |              |               |                 |                |              |  |  |  |  |
| Output (\$1,000)      | \$31,431,718 | \$28,042,093  | \$27,664,150    | \$26,617,528   | \$82,323,772 |  |  |  |  |
| Value Added (\$1,000) | \$31,431,718 | \$10,792,508  | \$12,760,525    | \$14,527,191   | \$38,080,224 |  |  |  |  |
| Income (\$1,000)      | \$31,431,718 | \$7,762,525   | \$8,060,856     | \$8,209,520    | \$24,032,901 |  |  |  |  |
| Employment (Jobs)     | \$31,431,718 | 192,958       | 146,161         | 194,694        | 533,813      |  |  |  |  |

 $Table\ 233.\ Total\ Sales/Output\ Generated\ in\ the\ U.S.\ from\ Marine\ Recreational\ Fishing\ in\ 2006\ (in\ thousands\ of\ dollars)$ 

| of dollars)       | US                       | Expenditures  | Direct Impact | Indirect Impact | Induced Impact | Total Impact |
|-------------------|--------------------------|---------------|---------------|-----------------|----------------|--------------|
| Impact Type       | Impact Category          | \$1,172,888   | \$1,116,871   | \$716,302       | \$802,518      | \$2,635,691  |
| Trip Impacts      | Private Transportation   | Ψ1,172,000    | ψ1,110,071    | ψ1 10,002       | Ψ002,010       | Ψ2,000,001   |
| mpacts            | Public Transportation    | \$117,446     | \$117,446     | \$79,967        | \$129,458      | \$326,872    |
|                   | Auto Rental              | \$43,002      | \$43,002      | \$40,201        | \$38,052       | \$121,254    |
|                   | Food from Grocery Stores | \$733,782     | \$502,480     | \$534,636       | \$475,487      | \$1,512,604  |
|                   | Food from Restaurants    | \$549,862     | \$549,862     | \$552,112       | \$549,119      | \$1,651,093  |
|                   | Lodging                  | \$958,521     | \$958,521     | \$657,027       | \$891,674      | \$2,507,223  |
|                   | Boat Fuel                | \$580,974     | \$553,227     | \$354,811       | \$397,516      | \$1,305,554  |
|                   | Boat & Equipment Rental  | \$23,710      | \$23,710      | \$16,046        | \$22,248       | \$62,003     |
|                   | Charter Fees             | \$458,875     | \$458,875     | \$310,539       | \$430,570      | \$1,199,985  |
|                   | Charter Crew Tips        | \$18,853      | \$18,853      | \$12,759        |                | \$49,302     |
|                   | Catch Processing         | \$10,322      | \$10,322      | \$6,985         | \$9,685        | \$26,993     |
|                   | Access & Parking         | \$103,516     | \$103,516     | \$78,657        | \$98,436       | \$280,609    |
|                   | Bait                     | \$346,055     | \$173,337     | \$128,850       |                | \$504,458    |
|                   | Ice                      | \$90,772      | \$89,092      | \$106,865       | \$81,405       | \$277,363    |
|                   | Tackle Used on Trip      | \$433,913     | \$354,954     | \$284,019       | \$373,389      | \$1,012,362  |
|                   | Tournament Fees          | \$14,962      | \$14,962      | \$10,126        | \$14,039       | \$39,128     |
|                   | Gifts and Souvenirs      | \$90,717      | \$37,194      | \$15,186        |                | \$95,155     |
|                   | Trip Total               | \$5,795,645   | \$5,126,227   | \$3,905,087     | \$4,576,334    | \$13,607,647 |
| Durable Impacts   | Tackle                   | \$846,460     | \$692,431     | \$789,820       | \$729,581      | \$2,211,832  |
| Durable IIIIpacis | Rods & Reels             | \$1,531,394   | \$1,252,729   | \$1,428,922     | \$1,319,939    | \$4,001,591  |
|                   | Other Gear               | \$616,556     | \$504,362     | \$575,300       | \$531,422      | \$1,611,084  |
|                   | Camping Equipment        | \$180,335     | \$146,619     | \$163,426       | \$143,925      | \$453,970    |
|                   | Binnoculars              | \$31,536      | \$28,009      | \$21,655        | \$26,329       | \$75,994     |
|                   | Clothing                 | \$290,967     | \$204,746     | \$215,391       | \$207,664      | \$627,801    |
|                   | Taxidermy                | \$49,655      | \$49,655      | \$39,967        | \$57,660       | \$147,282    |
|                   | Magazine Subscriptions   | \$183,092     | \$164,603     | \$143,313       | \$169,129      | \$477,045    |
|                   | Club Dues                | \$43,722      | \$43,722      | \$29.589        | \$41,025       | \$114,336    |
|                   | License Fees             | \$208,746     | \$208,746     | \$0             | \$318,511      | \$527,257    |
|                   | New Boat Purchase        | \$6,785,425   | \$6,199,998   | \$6,418,637     | \$5,718,974    | \$18,337,609 |
|                   | Used Boat Purchase       | \$42,375      | \$42,375      | \$23,588        | \$46,716       | \$112,679    |
|                   | New Canoe Purchase       | \$61,575      | \$56,262      | \$58,246        | \$51,897       | \$166,406    |
|                   | Used Canoe Purchase      | \$339         | \$339         | \$189           | \$373          | \$901        |
|                   | New Accessory Purchase   | \$832,128     | \$668,644     | \$633,424       | \$699,633      | \$2,001,701  |
|                   | Used Accessory Purchase  | \$1,671       | \$1,671       | \$930           | \$1,842        | \$4,443      |
|                   | Boat Insurance           | \$593,122     | \$593,122     | \$483,192       | \$599,354      | \$1,675,668  |
|                   | Boat Maintenance         | \$474,824     | \$433,857     | \$523,272       | \$376,746      | \$1,333,875  |
|                   | Boat Registration        | \$142,041     | \$142,041     | \$0             | \$216,730      | \$358,771    |
|                   | Boat Storage             | \$229,040     | \$229,040     | \$256,803       | \$230,364      | \$716,207    |
|                   | Boat Purchase Fees       | \$142,012     | \$142,012     | \$78,479        | \$153,793      | \$374,284    |
|                   | New Vehicle Purchase     | \$5,317,465   | \$4,079,290   | \$5,056,002     | \$2,930,033    | \$12,065,325 |
|                   | Used Vehicle Purchase    | \$302,564     | \$302,564     | \$168,420       | \$333,553      | \$804,536    |
|                   | Vehicle Insurance        | \$696,100     | \$696,100     | \$567,083       | \$703,414      | \$1,966,597  |
|                   | Vehicle Maintenance      | \$557,633     | \$557,633     | \$434,567       | \$562,304      | \$1,554,504  |
|                   | Vehicle Purchase Fees    | \$101,399     | \$101,399     | \$56,035        | \$109,810      | \$267,244    |
|                   | New Home Purchase        | \$4,749,307   | \$4,749,307   | \$5,070,540     |                | \$15,029,169 |
|                   | Second Home Insurance    | \$123,000     | \$123,000     | \$100,203       |                | \$347,496    |
|                   | Second Home Maintenance  | \$328,562     | \$328,562     | \$362,602       | \$366,531      | \$1,057,696  |
|                   | Second Home Property Tax | \$39,587      | \$39,587      | \$7,201         | \$4,223        | \$51,012     |
|                   | Second Home Purchase Fee | \$41,242      | \$41,242      | \$7,503         | \$4,399        | \$53,144     |
|                   | Real Estate Commissions  | \$92,200      | \$92,200      | \$44,763        | \$51,702       | \$188,665    |
|                   | Total Annual             | \$25,636,073  | \$22,915,866  | \$23,759,063    | \$22,041,195   | \$68,716,124 |
| Total             |                          | \$31,431,718  |               | \$27,664,150    |                | \$82,323,772 |
| i Otai            |                          | ψοι, τοι, ειο | Ψ=0,0π2,000   | Ψ=1,00π,100     | Ψ=0,017,020    | 402,020,112  |

 $Table\ 234.\ Total\ Value-Added\ Generated\ in\ the\ U.S.\ from\ Marine\ Recreational\ Fishing\ in\ 2006\ (in\ thousands\ of\ dollars)$ 

| of dollars)       | US                       | Expenditures  | Direct Impact | Indirect Impact | Induced Impact | Total Impact         |
|-------------------|--------------------------|---------------|---------------|-----------------|----------------|----------------------|
| Impact Type       | Impact Category          | \$1,172,888   | \$511,926     | \$372,208       | \$437,995      | \$1,322,128          |
| Trip Impacts      | Private Transportation   | Ψ1,172,000    | Ψ511,520      | Ψ312,200        | ψ+51,595       | Ψ1,022,120           |
| Trip illipacts    | Public Transportation    | \$117,446     | \$68,044      | \$40,303        | \$70,655       | \$179,002            |
|                   | Auto Rental              | \$43,002      | \$18,353      | \$20,369        | \$20,768       | \$59,490             |
|                   | Food from Grocery Stores | \$733,782     | \$221,448     | \$239,659       | \$259,509      | \$720,617            |
|                   | Food from Restaurants    | \$549,862     | \$264,727     | \$242,460       |                | \$806,883            |
|                   | Lodging                  | \$958,521     | \$567,858     | \$353,211       | \$486,654      | \$1,407,722          |
|                   | Boat Fuel                | \$580,974     | \$253,576     | \$184,368       | \$216,955      | \$654,898            |
|                   | Boat & Equipment Rental  | \$23,710      | \$14,138      | \$8,527         | \$12,142       | \$34,807             |
|                   | Charter Fees             | \$458,875     | \$273,617     | \$165,020       | \$234,995      | \$673,632            |
|                   | Charter Crew Tips        | \$18,853      | \$11,242      | \$6,780         | . ,            | \$27,676             |
|                   | Catch Processing         | \$10,322      | \$6,155       | \$3,712         | \$5,286        | \$15,153             |
|                   | Access & Parking         | \$103,516     | \$55,676      | \$42,256        | \$53,724       | \$151,656            |
|                   | Bait                     | \$346,055     | \$97,198      | \$64,992        | \$110,394      | \$272,584            |
|                   | Ice                      | \$90,772      | \$31,582      | \$48,866        | \$44,429       | \$124,877            |
|                   | Tackle Used on Trip      | \$433,913     | \$187,929     | \$142,210       | \$203,786      | \$533,926            |
|                   | Tournament Fees          | \$14,962      | \$8,922       | \$5,381         | \$7,662        | \$21,965             |
|                   | Gifts and Souvenirs      | \$90,717      | \$27,924      | \$8,477         | \$23,346       | \$59,747             |
|                   | Trip Total               | \$5,795,645   | \$2,620,314   | \$1,948,800     | \$2,497,650    | \$7,066,764          |
| Durable Impacts   | Tackle                   | \$846,460     | \$246,076     | \$351,113       | \$398,187      | \$995,376            |
| Durable illipacts | Rods & Reels             | \$1,531,394   | \$445,195     | \$635,224       | \$720,390      | \$1,800,809          |
|                   | Other Gear               | \$616,556     | \$179,240     | \$255,748       | \$290,037      | \$725,026            |
|                   | Camping Equipment        | \$180,335     | \$46,247      | \$70,862        | \$78,551       | \$195,660            |
|                   | Binnoculars              | \$31,536      | \$15,597      | \$10,109        | \$14,370       | \$40,076             |
|                   | Clothing                 | \$290,967     | \$74,566      | \$97,615        | \$113,338      | \$285,519            |
|                   | Taxidermy                | \$49,655      | \$23,887      | \$23,728        | \$31,469       | \$79,085             |
|                   | Magazine Subscriptions   | \$183,092     | \$80,712      | \$73,580        | \$92,306       | \$246,598            |
|                   | Club Dues                | \$43,722      | \$26,071      | \$15,723        | \$22,391       | \$64,185             |
|                   | License Fees             | \$208,746     | \$208,746     | \$0             | \$173,835      | \$382,581            |
|                   | New Boat Purchase        | \$6,785,425   | \$2,395,920   | \$2,760,741     | \$3,121,275    | \$8,277,936          |
|                   | Used Boat Purchase       | \$42,375      | \$27,976      | \$13,168        | \$25,496       | \$66,640             |
|                   | New Canoe Purchase       | \$61,575      | \$21,742      | \$25,052        | \$28,324       | \$75,119             |
|                   | Used Canoe Purchase      | \$339         | \$224         | \$105           | \$204          | \$533                |
|                   | New Accessory Purchase   | \$832,128     | \$294,373     | \$298,672       | \$381,843      | \$974,888            |
|                   | Used Accessory Purchase  | \$1,671       | \$1,103       | \$519           | \$1,005        | \$2,628              |
|                   | Boat Insurance           | \$593,122     | \$250,394     | \$336,347       | \$327,113      | \$913,854            |
|                   | Boat Maintenance         | \$474,824     | \$125,720     | \$210,973       | \$205,619      | \$542,312            |
|                   | Boat Registration        | \$142,041     | \$142,041     | \$0             | \$118,286      | \$260,327            |
|                   | Boat Storage             | \$229,040     | \$65,001      | \$141,886       | \$125,727      | \$332,614            |
|                   | Boat Purchase Fees       | \$142,012     | \$92,684      | \$45,233        | \$83,936       | \$221,854            |
|                   | New Vehicle Purchase     | \$5,317,465   | \$534,768     | \$2,007,525     | \$1,599,140    | \$4,141,433          |
|                   | Used Vehicle Purchase    | \$302,564     | \$199,751     | \$94,021        | \$182,045      | \$475,817            |
|                   | Vehicle Insurance        | \$696,100     | \$293,868     | \$394,743       | \$383,906      | \$1,072,517          |
|                   | Vehicle Maintenance      | \$557,633     | \$268,510     | \$199,911       | \$306,892      | \$775,313            |
|                   | Vehicle Purchase Fees    | \$101,399     | \$66,178      | \$32,297        | \$59,932       | \$158,407            |
|                   | New Home Purchase        | \$4,749,307   | \$1,738,817   | \$2,449,393     | \$2,843,120    | \$7,031,330          |
|                   | Second Home Insurance    | \$123,000     | \$51,926      | \$69,751        | \$67,836       | \$189,513            |
|                   | Second Home Maintenance  | \$328,562     | \$117,983     | \$163,870       |                | \$481,897            |
|                   | Second Home Property Tax | \$39,587      | \$35,348      | \$3,923         | \$2,305        | \$41,576             |
|                   | Second Home Purchase Fee | \$41,242      | \$36,826      | \$4,087         | \$2,401        | \$43,314             |
|                   | Real Estate Commissions  | \$92,200      | \$64,705      | \$25,802        | \$28,218       | \$118,725            |
|                   | Total Annual             | \$25,636,073  | \$8,172,195   | \$10,811,724    | \$12,029,541   | \$31,013,460         |
| Total             |                          | \$31,431,718  |               | \$12,760,525    | \$14,527,191   | \$38,080,224         |
| i Viai            | I                        | ψοι, τοι, ειο | Ψ10,102,000   | Ψ12,700,020     | Ψ11,021,101    | ψυυ,υυυ, <u>∠</u> ∠Τ |

 $Table\ 235.\ Total\ Income\ Generated\ in\ the\ U.S.\ from\ Marine\ Recreational\ Fishing\ in\ 2006\ (in\ thousands\ of\ dollars)$ 

| · ·             | US                                     | Evnonditures | Direct Impact     | Indirect Impact    | Induced Impost              | Total Impact          |
|-----------------|--|--------------|-------------------|--------------------|-----------------------------|-----------------------|
| Impact Type     |  | \$1,172,888  | \$264,619         |                    | Induced Impact<br>\$247,517 | \$722,278             |
| Impact Type     | Impact Category Private Transportation | φ1,172,088   | φ <b>∠</b> 04,019 | φ210,142           | φ241,511                    | φι ∠∠,∠/ δ            |
| Trip Impacts    | Public Transportation                  | \$117,446    | \$50,826          | \$26,108           | \$39,928                    | \$116,862             |
|                 | Auto Rental                            | \$43,002     | \$9,682           | \$12,922           | \$11,736                    | \$34,340              |
|                 | Food from Grocery Stores               | \$733,782    | \$135,363         | \$147,301          | \$146,652                   | \$429,316             |
|                 | Food from Restaurants                  | \$549,862    | \$186,500         |                    | \$169,362                   | \$496,833             |
|                 | Lodging                                | \$958,521    | \$319,704         | \$211,758          | \$275,015                   | \$806,477             |
|                 | Boat Fuel                              | \$580,974    | \$131,076         | \$104,091          | \$122,604                   | \$357,771             |
|                 | Boat & Equipment Rental                | \$23,710     | \$7,947           | \$5,312            | \$6,862                     | \$20,121              |
|                 | Charter Fees                           | \$458,875    | \$153,810         | \$102,812          | \$132,799                   | \$389,421             |
|                 | Charter Crew Tips                      | \$18,853     | \$6,319           | \$4,224            | \$5,456                     | \$16,000              |
|                 | Catch Processing                       | \$10,322     | \$3,460           | , ,                |                             | \$8,760               |
|                 | Access & Parking                       | \$103,516    | \$31,058          | \$27,534           | \$30,360                    | \$88,952              |
|                 | Bait                                   | \$346,055    | \$78,245          | \$41,318           |                             | \$181,948             |
|                 | Ice                                    | \$90,772     | \$19,432          | \$29,020           | . ,                         | \$73,559              |
|                 | Tackle Used on Trip                    | \$433,913    | \$133,066         | \$89,064           | \$115,163                   | \$337,293             |
|                 | Tournament Fees                        | \$14,962     | \$5,015           | \$3,352            | \$4,330                     | \$337,293<br>\$12,698 |
|                 | Gifts and Souvenirs                    | \$90,717     | \$20,107          | \$5,332<br>\$5,187 | \$13,193                    | \$38,487              |
|                 | Trip Total                             | \$5,795,645  | \$1,556,229       | \$1,163,430        |                             | \$4,131,116           |
| Durable Impacts | Tackle                                 | \$846,460    | \$207,981         | \$223,046          |                             | \$656,048             |
| Durable Impacts | Rods & Reels                           | \$1,531,394  | \$376,274         | \$403,529          | \$407,103                   | \$1,186,906           |
|                 | Other Gear                             | \$616,556    | \$151,492         | \$162,465          | \$163,904                   | \$477,861             |
|                 | Camping Equipment                      | \$180,335    | \$40,555          | \$45,199           |                             | \$130,145             |
|                 | Binnoculars                            | \$31,536     | \$8,997           | \$6,547            | \$8,121                     | \$23,665              |
|                 | Clothing                               | \$290,967    | \$62,430          | \$61,208           | \$64,049                    | \$187,687             |
|                 | Taxidermy                              | \$49,655     | \$20,600          | \$13,432           | \$17,784                    | \$51,816              |
|                 | Magazine Subscriptions                 | \$183,092    | \$54,235          | \$46,117           | \$52,164                    | \$152,516             |
|                 | Club Dues                              | \$43,722     | \$14,655          | \$9,796            | \$12,653                    | \$37,105              |
|                 | License Fees                           | \$208,746    | \$191,428         | . ,                |                             | \$289,665             |
|                 | New Boat Purchase                      | \$6,785,425  | \$1,693,319       |                    | \$1,763,876                 | \$5,173,180           |
|                 | Used Boat Purchase                     | \$42,375     | \$19,719          |                    | \$14,408                    | \$42,185              |
|                 | New Canoe Purchase                     | \$61,575     | \$15,366          | \$15,572           | \$16,006                    | \$46,944              |
|                 | Used Canoe Purchase                    | \$339        | \$158             | \$64               | \$115                       | \$337                 |
|                 | New Accessory Purchase                 | \$832,128    | \$221,881         | \$195,502          | \$215,785                   | \$633,167             |
|                 | Used Accessory Purchase                | \$1,671      | \$778             | \$318              |                             | \$1,664               |
|                 | Boat Insurance                         | \$593,122    | \$167,152         | \$190,519          |                             | \$542,527             |
|                 | Boat Maintenance                       | \$474,824    | \$93,144          | \$131,605          | \$116,198                   | \$340,948             |
|                 | Boat Registration                      | \$142,041    | \$130,257         | \$0                |                             | \$197,102             |
|                 | Boat Storage                           | \$229,040    | \$33,713          | \$102,680          |                             | \$207,443             |
|                 | Boat Purchase Fees                     | \$142,012    | \$60,676          | \$31,166           |                             | \$139,275             |
|                 | New Vehicle Purchase                   | \$5,317,465  | \$377,680         | \$1,371,108        |                             | \$2,652,484           |
|                 | Used Vehicle Purchase                  | \$302,564    | \$140,793         | \$57,533           |                             | \$301,203             |
|                 | Vehicle Insurance                      | \$696,100    | \$196,172         | \$223,597          | \$216,951                   | \$636,720             |
|                 | Vehicle Maintenance                    | \$557,633    | \$205,421         | \$127,672          | \$173,429                   | \$506,521             |
|                 | Vehicle Purchase Fees                  | \$101,399    | \$43,323          | \$22,253           |                             | \$99,445              |
|                 | New Home Purchase                      | \$4,749,307  | \$1,514,425       | \$1,569,724        |                             | \$4,690,836           |
|                 | Second Home Insurance                  | \$123,000    |                   | \$39,509           |                             | \$112,508             |
|                 | Second Home Maintenance                | \$328,562    | \$113,707         | \$103,254          |                             | \$330,009             |
|                 | Second Home Property Tax               | \$39,587     | \$0               | \$2,511            | \$1,302                     | \$3,813               |
|                 | Second Home Purchase Fee               | \$41,242     | \$0               | \$2,616            |                             | \$3,973               |
|                 | Real Estate Commissions                | \$92,200     | \$15,303          | \$14,839           |                             | \$46,088              |
|                 | Total Annual                           | \$25,636,073 |                   | \$6,897,426        |                             | \$19,901,785          |
| Total           |  | \$31,431,718 |                   | \$8,060,856        |                             | \$24,032,901          |

Table 236. Total Employment Generated in the U.S. from Marine Recreational Fishing in 2006 (employment is total jobs, expenditures are in thousands of dollars)

|                 | enditures are in thousands US | ,            | Direct Impact | Indirect Impact | Induced Impact | Total Impact |
|-----------------|-------------------------------|--------------|---------------|-----------------|----------------|--------------|
| Impact Type     | Impact Category               | \$1,172,888  |               | 3,447           | 5,870          | 14,881       |
| Trip Impacts    | Private Transportation        | , , ,        | -,            | - ,             | -,-            | ,            |
|                 | Public Transportation         | \$117,446    | 1,745         | 488             | 947            | 3,180        |
|                 | Auto Rental                   | \$43,002     | 247           | 268             | 278            | 793          |
|                 | Food from Grocery Stores      | \$733,782    | 3,858         | 3,207           | 3,478          | 10,543       |
|                 | Food from Restaurants         | \$549,862    | 10,768        | 3,144           | 4,017          | 17,928       |
|                 | Lodging                       | \$958,521    | 10,668        | 4,340           | 6,522          | 21,530       |
|                 | Boat Fuel                     | \$580,974    | 2,756         | 1,707           | 2,908          | 7,371        |
|                 | Boat & Equipment Rental       | \$23,710     | 314           | 113             | 163            | 590          |
|                 | Charter Fees                  | \$458,875    | 6,072         | 2,189           | 3,149          | 11,410       |
|                 | Charter Crew Tips             | \$18,853     | 249           | 90              | 129            | 469          |
|                 | Catch Processing              | \$10,322     | 137           | 49              | 71             | 257          |
|                 | Access & Parking              | \$103,516    | 1,150         | 541             | 720            | 2,411        |
|                 | Bait                          | \$346,055    | 2,978         | 775             | 1,480          | 5,233        |
|                 | Ice                           | \$90,772     | 508           | 523             | 595            | 1,626        |
|                 | Tackle Used on Trip           | \$433,913    | 4,147         | 1,666           | 2,731          | 8,544        |
|                 | Tournament Fees               | \$14,962     | 198           | 71              | 103            | 372          |
|                 | Gifts and Souvenirs           | \$90,717     | 1,043         | 102             | 313            | 1,458        |
|                 | Trip Total                    | \$5,795,645  | 52,402        | 22,720          | 33,474         | 108,596      |
| Durable Impacts | Tackle                        | \$846,460    | 3,025         | 3,876           | 5,337          | 12,237       |
| p               | Rods & Reels                  | \$1,531,394  | 5,473         | 7,012           | 9,655          | 22,140       |
|                 | Other Gear                    | \$616,556    | 2,204         | 2,823           | 3,887          | 8,914        |
|                 | Camping Equipment             | \$180,335    | 1,003         | 806             | 1,053          | 2,861        |
|                 | Binnoculars                   | \$31,536     | 121           | 112             | 193            | 426          |
|                 | Clothing                      | \$290,967    | 1,566         | 1,116           | 1,519          | 4,201        |
|                 | Taxidermy                     | \$49,655     | 502           | 467             | 422            | 1,391        |
|                 | Magazine Subscriptions        | \$183,092    | 615           | 800             | 1,237          | 2,653        |
|                 | Club Dues                     | \$43,722     | 579           | 209             | 300            | 1,087        |
|                 | License Fees                  | \$208,746    | 2,959         | 0               | 2,330          | 5,288        |
|                 | New Boat Purchase             | \$6,785,425  | 57,735        | 29,883          | 41,831         | 129,449      |
|                 | Used Boat Purchase            | \$42,375     | 391           | 159             | 342            | 892          |
|                 | New Canoe Purchase            | \$61,575     | 524           | 271             | 380            | 1,175        |
|                 | Used Canoe Purchase           | \$339        | 3             | 1               | 3              | 7            |
|                 | New Accessory Purchase        | \$832,128    | 6,619         | 3,317           | 5,117          | 15,054       |
|                 | Used Accessory Purchase       | \$1,671      | 15            | 6               | 13             | 35           |
|                 | Boat Insurance                | \$593,122    | 2,266         | 3,050           | 4,384          | 9,701        |
|                 | Boat Maintenance              | \$474,824    | 1,921         | 2.204           | 2,756          | 6,881        |
|                 | Boat Registration             | \$142,041    | 2,013         | 0               | 1,585          | 3,599        |
|                 | Boat Storage                  | \$229,040    | 428           | 1,655           | 1,685          | 3,769        |
|                 | Boat Purchase Fees            | \$142,012    | 738           | 649             | 1,125          | 2,512        |
|                 | New Vehicle Purchase          | \$5,317,465  | 3,662         | 22,570          | 21,432         | 47,664       |
|                 | Used Vehicle Purchase         | \$302,564    | 2,795         | 1,135           | 2,440          | 6,370        |
|                 | Vehicle Insurance             | \$696,100    | 2,660         | 3,580           | 5,145          | 11,385       |
|                 | Vehicle Maintenance           | \$557,633    | 6,738         | 2,440           | 4,113          | 13,291       |
|                 | Vehicle Purchase Fees         | \$101,399    | 527           | 463             | 803            | 1,794        |
|                 | New Home Purchase             | \$4,749,307  | 30,205        | 31,741          | 38,104         | 100,050      |
|                 | Second Home Insurance         | \$123,000    |               |                 |                | 2,012        |
|                 | Second Home Maintenance       | \$328,562    | 2,268         |                 | 2,681          | 6,955        |
|                 | Second Home Property Tax      | \$39,587     | 0             |                 | 31             | 85           |
|                 | Second Home Purchase Fee      | \$41,242     | 0             |                 | 32             | 88           |
|                 | Real Estate Commissions       | \$92,200     |               | 346             | 378            | 1,252        |
|                 | Total Annual                  | \$25,636,073 |               | 123,442         | 161,220        | 425,217      |
| Total           |                               | \$31,431,718 |               |                 | 194,694        |              |

Table 237. Total Economic Impacts Generated in the U.S. from Marine Recreational Fishing Trip Expenditures by Mode in 2006 (in thousands of dollars except employment is total jobs)

| US             |                        | All Anglers      |                       |                  |                   |  |  |  |  |
|----------------|------------------------|------------------|-----------------------|------------------|-------------------|--|--|--|--|
| Fishing Mode   | Expenditures (\$1,000) | Output (\$1,000) | Value Added (\$1,000) | Income (\$1,000) | Employment (Jobs) |  |  |  |  |
|                |                        |                  |                       |                  |                   |  |  |  |  |
| Party/Charter  | \$933,653              | \$2,343,102      | \$1,271,832           | \$742,500        | 21,061            |  |  |  |  |
|                |                        |                  |                       |                  |                   |  |  |  |  |
| Private/Rental | \$2,452,542            | \$5,552,228      | \$2,824,058           | \$1,640,471      | 40,790            |  |  |  |  |
|                |                        |                  |                       |                  |                   |  |  |  |  |
| Shore          | \$2,409,450            | \$5,712,317      | \$2,970,874           | \$1,748,145      | 46,745            |  |  |  |  |
|                |                        |                  |                       |                  |                   |  |  |  |  |
| Total          | \$5,795,645            | \$13,607,647     | \$7,066,764           | \$4,131,116      | 108,596           |  |  |  |  |
|                |                        |                  |                       |                  |                   |  |  |  |  |

Table 238. Federal and State Tax Impacts Generated in the U.S. from Marine Recreational Fishing in 2006 (in thousands of dollars)

| Table 238. Federal and State                 | <b>£</b>                             |             |           |                        |                            |                       | T-1-1        |
|--|--------------------------------------|-------------|-----------|------------------------|----------------------------|-----------------------|--------------|
| Category                                     | Entity                               |             |           | Household Expenditures | Enterprises (Corporations) | Indirect Business Tax | Total        |
| Transfers                                    | Enterprises (Corporations)           | \$21,034    |           |                        | •                          |                       | \$21,034     |
| Enterprise Sub-Total                         | Enterprises (Corporations)           | \$21,034    |           |                        |                            | -                     | \$21,034     |
| Corporate Profits Tax                        | Federal Government Non-Defense       |             |           |                        | \$1,029,294                |                       | \$1,029,294  |
| Indirect Business Tax: Custom Duty           | Federal Government Non-Defense       |             |           |                        |                            | \$83,223              | \$83,223     |
| Indirect Business Tax: Excixe Tax            | Federal Government Non-Defense       |             |           |                        |                            | \$224,332             | \$224,332    |
| Indirect Business Tax: Fed Non Taxes         | Federal Government Non-Defense       | -           |           |                        |                            | \$101,698             | \$101,698    |
| Personal Tax: Estate and Gift Tax            | Federal Government Non-Defense       |             |           |                        |                            |                       |              |
| Personal Tax:Income Tax                      | Federal Government Non-Defense       |             |           | \$1,983,484            |                            |                       | \$1,983,484  |
| Personal Tax: Non Taxes (Fines-Fees)         | Federal Government Non-Defense       |             |           |                        |                            |                       |              |
| Social Insurance Tax-Employee Contribution   | Federal Government Non-Defense       | \$1,191,476 | \$142,609 |                        |                            |                       | \$1,334,085  |
| Social Insurance Tax-Employer Contribution   | Federal Government Non-Defense       | \$1,209,119 |           |                        |                            |                       | \$58,237     |
| Federal Non Defense Sub-Total                | Federal Government Non-Defense       | \$2,400,595 | \$142,609 | \$1,983,484            | \$1,029,294                | \$409,253             | \$5,965,235  |
| Corporate Profit Tax                         | State/Local Government Non-Education |             |           |                        |                            |                       | \$172,251    |
| Dividends                                    | State/Local Government Non-Education |             |           |                        |                            |                       | \$263,179    |
| Indirect Business Tax: Motor Vehicle License | State/Local Government Non-Education |             |           |                        |                            | \$25,733              | \$25,733     |
| Indirect Business Tax: Other Taxes           | State/Local Government Non-Education |             |           |                        |                            | \$208,295             | \$208,295    |
| Indirect Business Tax: Property Tax          | State/Local Government Non-Education |             |           |                        |                            | \$1,147,895           | \$1,147,895  |
| Indirect Business Tax: S/L Non Taxes         | State/Local Government Non-Education |             |           |                        |                            | \$126,701             | \$126,701    |
| Indirect Business Tax: Sales Tax             | State/Local Government Non-Education |             |           |                        |                            | \$1,296,428           | \$1,296,428  |
| Indirect Business Tax: Severance Tax         | State/Local Government Non-Education |             |           |                        |                            | \$32,792              | \$32,792     |
| Personal Tax: Estate and Gift Tax            | State/Local Government Non-Education |             |           |                        |                            |                       |              |
| Personal Tax: Income Tax                     | State/Local Government Non-Education |             |           | \$518,075              |                            |                       | \$518,075    |
| Personal Tax: Motor Vehicle License          | State/Local Government Non-Education |             |           | \$23,771               |                            |                       | \$23,771     |
| Personal Tax: Non Taxes (Fines-Fees)         | State/Local Government Non-Education |             |           | \$120,038              |                            |                       | \$120,038    |
| Personal Tax: Other Tax (Fish/Hunt)          | State/Local Government Non-Education |             |           | \$9,232                |                            |                       | \$9,232      |
| Personal Tax: Property Tax                   | State/Local Government Non-Education |             |           | \$12,209               |                            |                       | \$12,209     |
|  | State/Local Government Non-Education | \$14,554    |           |                        |                            |                       | \$14,554     |
| Social Insurance Tax-Employer Contribution   | State/Local Government Non-Education | \$58,237    |           |                        |                            |                       | \$58,237     |
| State/Local Sub-Total                        | State/Local Government Non-Education | \$72,792    |           | \$683,325              | \$435,430                  | \$2,837,844           | \$4,029,391  |
| Total  | All                                  | \$2,494,420 | \$142,609 | \$2,666,809            | \$1,464,723                | \$3,247,098           | \$10,015,660 |