

NOAA Technical Report NMFS CIRC-382

U.S. DEPARTMENT OF COMMERCE
National Oceanic and Atmospheric Administration
National Marine Fisheries Service

Marine Biological Laboratory
on LIBRARY
AUG [3 1973
Wasda Hela, Mass.

Fishery Publications, Calendar Year 1966: Lists and Indexes

MARY ELLEN ENGETT and LEE C. THORSON

NOAA TECHNICAL REPORTS

National Marine Fisheries Service, Circulars

The major responsibilities of the National Marine Fisheries Service (NMFS) are to monitor and assess the abundance and geographic distribution of fishery resources, to understand and predict fluctuations in the quantity and distribution of these resources, and to establish levels for optimum use of the resources. NMFS is also charged with the development and implementation of policies for managing national fishing grounds, development and enforcement of domestic fisheries regulations, surveillance of foreign fishing off United States coastal waters, and the development and enforcement of international fishery agreements and policies. NMFS also assists the fishing industry through marketing service and economic analysis programs, and mortgage insurance and vessel construction subsidies. It collects, analyses, and publishes statistics on various phases of the industry. The NOAA Technical Report NMFS CIRC series continues a series that has been in existence since 1941. The

The NOAA Technical Report NMFS CIRC series continues a series that has been in existence since 1941. The Circulars are technical publications of general interest intended to aid conservation and management. Publications that review in considerable detail and at a high technical level certain broad areas of research appear in this series. Technical papers originating in economics studies and from management investigations appear in

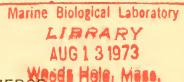
the Circular series.

NOAA Technical Reports NMFS CIRC are available free in limited numbers to governmental agencies, both Federal and State. They are also available in exchange for other scientific and technical publications in the marine sciences. Individual copies may be obtained (unless otherwise noted) from NOAA Publications Section, Rockville, Md. 20852. Recent Circulars are:

- 315. Synopsis of biological data on the chum salmon, Oncorhynchus keta (Walbaum) 1792. By Richard G. Bakkala. March 1970, iii + 89 pp., 15 figs., 51 tables.
- 319. Bureau of Commercial Fisheries Great Lakes Fishery Laboratory, Ann Arbor, Michigan. By Bureau of Commercial Fisheries. March 1970, 8 pp., 7 figs.
- 330. EASTROPAC Atlas: Vols. 4, 2. Catalog No. I 49.4:330/(vol.) 11 vols. (\$4.75 each). Available from the Superintendent of Documents, Washington, D.C. 20402.
- 331. Guidelines for the processing of hot-smoked chub. By H. L. Seagran, J. T. Graikoski, and J. A. Emerson. January 1970, iv + 23 pp., 8 figs., 2 tables.
- 332. Pacific hake. (12 articles by 20 authors.) March 1970, iii + 152 pp., 72 figs., 47 tables.
- 333. Recommended practices for vessel sanitation and fish handling. By Edgar W. Bowman and Alfred Larsen. March 1970, iv + 27 pp., 6 figs.
- 335. Progress report of the Bureau of Commercial Fisherics Center for Estuarine and Menhaden Research, Pesticide Field Station, Gulf Breeze, Fla., fiscal year 1969. By the Laboratory staff. August 1970, iii + 33 pp., 29 figs., 12 tables.
- 336. The northern fur seal. By Ralph C. Baker, Ford Wilke, and C. Howard Baltzo. April 1970, iii + 19 pp., 13 figs.
- 337. Program of Division of Economic Research, Bureau of Commercial Fisheries, fiscal year 1969. By Division of Economic Research. April 1970, iii + 29 pp., 12 figs., 7 tables.

- 338. Bureau of Commercial Fisheries Biological Laboratory, Auke Bay, Alaska. By Bureau of Commercial Fisheries. June 1970, 8 pp., 6 figs.
- Salmon research at Ice Harbor Dam. By Wesley
 J. Ebel. April 1970, 6 pp., 4 figs.
- 340. Bureau of Commercial Fisheries Technological Laboratory, Gloucester, Massachusetts. By Bureau of Commercial Fisheries. June 1970, 8 pp., 8 figs.
- 341. Report of the Bureau of Commercial Fisheries Biological Laboratory, Beaufort, N.C., for the fiscal year ending June 30, 1968. By the Laboratory staff. August 1970, iii + 24 pp., 11 figs., 16 tables.
- 342. Report of the Bureau of Commercial Fisheries Biological Laboratory, St. Petersburg Beach, Florida, fiscal year 1969. By the Laboratory staff. August 1970, iii + 22 pp., 20 figs., 8 tables.
- 343. Report of the Bureau of Commercial Fisheries Biological Laboratory, Galveston, Texas, fiscal year 1969. By the Laboratory staff. August 1970, iii + 39 pp., 28 figs., 9 tables.
- 344. Bureau of Commercial Fisheries Tropical Atlantic Biological Laboratory progress in research 1965-69, Miami, Florida. By Ann Weeks. October 1970, iv + 65 pp., 53 figs.
- 346. Sportsman's guide to handling, smoking, and preserving Great Lakes coho salmon. By Shearon Dudley, J. T. Graikoski, H. L. Seagran, and Paul M. Earl. September 1970, iii + 28 pp., 15 figs.
- 347. Synopsis of biological data on Pacific ocean perch, Sebastodes alutus. By Richard L. Major and Herbert H. Shippen. December 1970, iii + 38 pp., 31 figs., 11 tables.

Continued on inside back cover.





U.S. DEPARTMENT OF COMMERCE Hole, Mass.

Frederick B. Dent, Secretary

NATIONAL OCEANIC AND ATMOSPHERIC ADMINISTRATION

Robert M. White, Administrator

NATIONAL MARINE FISHERIES SERVICE

NOAA Technical Report NMFS CIRC-382

Fishery Publications, Calendar Year 1966: Lists and Indexes

MARY ELLEN ENGETT and LEE C. THORSON

The National Marine Fisheries Service (NMFS) does not approve, recommend or endorse any proprietary product or proprietary material mentioned in this publication. No reference shall be made to NMFS, or to this publication furnished by NMFS, in any advertising or sales promotion which would indicate or imply that NMFS approves, recommends or endorses any proprietary product or proprietary material mentioned herein, or which has as its purpose an intent to cause directly or indirectly the advertised product to be used or purchased because of this NMFS publication.

CONTENTS

ABSTRACT	Page 1
INTRODUCTION	1
LISTS . Circular Data Report	$\frac{1}{3}$
Fishery Industrial Research Fishery Leaflet Special Scientific Report—Fisheries	5 6
AUTHOR INDEX	10
SUBJECT INDEX	11
INDEX BY MARSDEN SQUARES	18

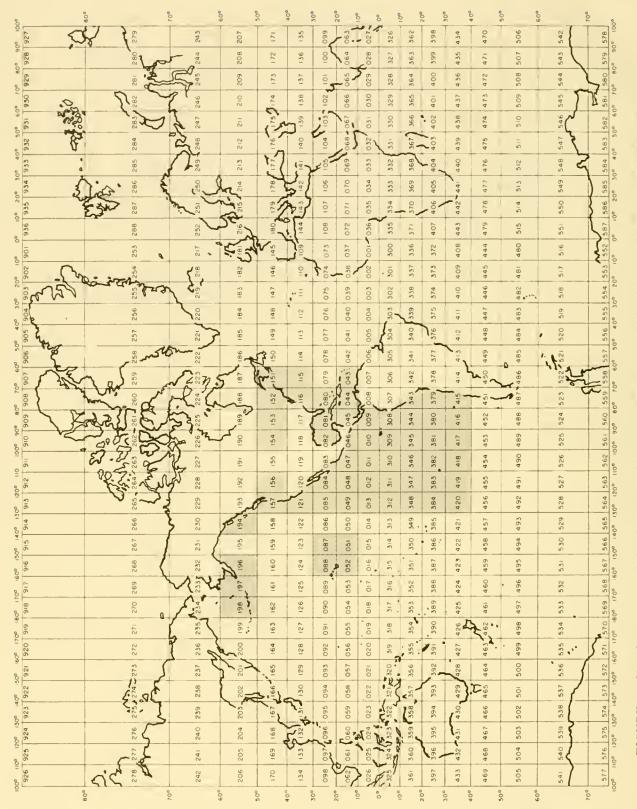


FIGURE 1,-Marsden square grid showing geographic areas (shaded) covered by fishery publications, calendar year 1966.

FISHERY PUBLICATIONS, CALENDAR YEAR 1966: LISTS AND INDEXES

By

MARY ELLEN ENGETT and LEE C. THORSON

ABSTRACT

The following series of fishery publications of the National Marine Fisheries Service, National Oceanic and Atmospheric Administration (until October, 1970 the Bureau of Commercial Fisheries of the U.S. Fish and Wildlife Service) in calendar year 1966 are listed numerically (with abstracts) and indexed by author, subject, and geographic area: Circular, Data Report, Fishery Industrial Research, Fishery Leaflet, and Special Scientific Report—Fisheries.

INTRODUCTION

This document provides for calendar year 1966 numerical lists (with abstracts) and indexes by author, subject, and geographical area, the following series of publications of the National Marine Fisheries Service, National Oceanic and Atmospheric Administration, which until October 1970 was the Bureau of Commercial Fisheries of the U.S. Fish and Wildlife Service:

Circular
Data Report
Fishery Industrial Research
Fishery Leaflet
Special Scientific Report—Fisheries

The document is divided into four principal sections:

Numerical listing of series (with abstracts) Author index Subject index Index by Marsden squares

The last section has been included to afford easy access to the publications for those persons interested in specific geographical areas. Figure 1 shows the Marsden squares treated in the several publications.

The series abbreviations used in the indexes are:

Circular	С
Data Report	D
Fishery Industrial Research	FIR
Fishery Leaflet	FL
Special Scientific Report—Fisheri	es S

LISTS

Circular

- 236. Annual report exploratory fishing and gear research Bureau of Commercial Fisheries Region 2 for fiscal year 1964. By Harvey R. Bullis, Jr., and John R. Thompson. January 1966, iv + 57 pp., 35 figs., 13 tables, 1 app. (No abstract.)
- 237. Commercial clams of the North American Pacific coast. By Murray H. Amos. April 1966, iii + 18 pp., 10 figs. (No abstract.)
- 238. Shark fishing gear: A historical review. By Mary Hayes Wagner. January 1966, iii + 14 pp., 9 figs., 1 table. (No abstract.)

239. Report of the Bureau of Commercial Fisheries Biological Station, St. Petersburg Beach, Florida fiscal years 1962-64. By James E. Sykes. April 1966, 26 pp., 21 figs.

(No abstract.)

240. Annual report of the Bureau of Commercial Fisheries Biological Laboratory Beaufort, N.C. for the fiscal year ending June 30, 1965.
By Kenneth A. Henry. March 1966, iv + 39 pp., 22 figs., 10 tables.

(No abstract.)

- 241. Annual report of the Bureau of Commercial Fisheries Technological Laboratory, Gloucester, Mass. for the fiscal year ending June 30, 1964. By Joseph W. Slavin. May 1966, iii + 31 pp., 16 figs., 10 tables.

 (No abstract.)
- 242. Report of the Bureau of Commercial Fisheries Biological Station, St. Petersburg Beach, Florida fiscal year 1965. By James E. Sykes. April 1966, iv + 30 pp., 18 figs., 7 tables. (No abstract.)
- 243. Progress in 1964-65 at the Bureau of Commercial Fisheries Biological Laboratory, Honolulu. By Thomas A. Manar. February 1966, 42 pp., 27 figs.

ABSTRACT

This report deals with research results achieved by the Bureau of Commercial Fisheries Biological Laboratory in Honolulu from January 1, 1964, to June 30, 1965. Described are developments in the following fields: the sensory capacities of tunas; tuna behavior; subpopulations research using genetic techniques; studies of the ecology of the skipjack tuna and the albacore tuna; biological surveys of the Indian Ocean; investigations of the oceanography of the Hawaiian Islands area and of the entire Pacific; and studies devoted to the evaluation of the use of a submarine for research in fisheries and oceanography. Publications issued or in press during the period are listed.

244. Annual report of the Bureau of Commercial Fisheries Radiobiological Laboratory Beaufort, N.C. for the fiscal year ending June 30, 1965. By T. R. Rice. July 1966, iii + 50 pp., 24 figs., 21 tables.

(No abstract.)

245. Field guide to the Synodontidae (Lizard-fishes) of the western Atlantic Ocean. By

William W. Anderson, Jack W. Gehringer, and Frederick H. Berry. May 1966, 12 pp., 25 figs. ABSTRACT

Illustrated keys, designed primarily for use in the field, are presented for the 3 genera and 10 species of lizardfishes, family Synodontidae, occurring in the western Atlantic Ocean.

246. Annual report of the Bureau of Commercial Fisheries Biological Laboratory, Galveston, Texas fiscal year 1965. By Milton J. Lindner and Joseph H. Kutkuhn. June 1966, iv + 51 pp., 46 figs., 11 tables.

ABSTRACT

The program of the laboratory in Galveston involves fisherics biology and oceanography research of the commercial fishery resources in the Gulf of Mexico. Particular emphasis is on shrimp research.

- 247. Annual report of the Bureau of Commercial Fisheries Biological Laboratory, Gulf Breeze, Florida for the fiscal year ending June 30, 1965. By Philip A. Butler. May 1966, iii + 15 pp., 6 figs., 2 tables.

 (No abstract.)
- 248. An economic study of the Boston large-trawler labor force. By Virgil J. Norton and Morton M. Miller. May 1966, iii + 54 pp., 6 figs., 11 tables, 49 app tables.

 (No abstract.)
- 249. Annual report exploratory fishing and gear research Bureau of Commercial Fisheries Region 2 for fiscal year 1965. By Harvey R. Bullis, Jr., and John R. Thompson. October 1966, iii + 33 pp., 44 figs.

(No abstract.)

- 250. North American fishery potential. By P. A. Larkin. September 1966, pp. 1-4, 2 figs. (No abstract.)
- (250.) Are our fishery resources being properly developed and managed? By J. L. Kask. September 1966, pp. 5-7, 1 fig.

(No abstract.)

(250.) Politics and the marine fisheries. By Wilbert McLeod Chapman. September 1966, pp. 8-16, 4 figs.

(No abstract.)

(250.) Oceanography and the marine fisheries. By Milner B, Schaefer, September 1966, pp. 17-27, 19 figs.

(No abstract.)

- (250.) The future of fish harvesting. By Basil A. Parkes. September 1966, pp. 28-33, 6 figs. (No abstract.)
- (250.) Processing—Tomorrow. By E. Robert Kinney. September 1966, pp. 34-36, 2 figs. (No abstract.)
- (250.) A panel considers: "Sell up to higher profits". By Arthur H. Frohman, John Mehos, Eric Turnill, and Dr. Wendell Earle. September 1966, pp. 37-44, 6 figs.

(No abstract.)

(250.) All the world's a market. By Hon. Mitchell Sharp. September 1966, pp. 45-48. 3 figs.

(No abstract.)

(250.) World demand complicates conservation. By Hon. H. J. Robichaud. September 1966, pp. 49-51, 3 figs.

(No abstract.)

(250.) Mexico's fishing industry. By Lic. Jorge Echaniz R. September 1966, pp. 52-55, 3 figs.

(No abstract.)

- (250.) World markets and demands. By Stewart L. Udall. September 1966, pp. 56-58.

 (No abstract.)
- (250.) The role of FAO in world fisheries. By Roy I. Jackson. September 1966, pp. 59-62, 1 fig.

(No abstract.)

(250.) The future of North American fisheries. By Donald L. McKernan. September 1966, pp. 63-72, 5 figs.

(No abstract.)

251. Annual report, Bureau of Commercial Fisheries Technological Laboratory, Pascagoula, Mississippi fiscal year 1965. By Travis D. Love and Mary H. Thompson. November 1966, iv + 25 pp., 21 figs., 7 tables.

(No abstract.)

252. Published in 1967.

253. Ornamental use of starfishes. By Haskell S. Tubiash. December 1966, 3 pp., 2 figs.

(No abstract.)

Data Report

10. Oceanographic observations, 1963, east coast of the United States. By Joseph Chase. March 1966, 173 pp. on 3 microfiche.

ABSTRACT

Daily water temperature and salinity observations for 1963 from 15 locations along the Atlantic seaboard are tabulated, plotted, and discussed.

11. Releases and recoveries of marked pink shrimp, *Penaeus duorarum* Burkenroad, in south Florida waters. 1958-64. By Donald M. Allen and T. J. Costello. March 1966, 77 pp. on 2 microfiche.

ABSTRACT

In 17 experiments in south Florida waters, pink shrimp were captured, stain-marked, released, and recaptured during the period 1958-64. This report contains data concerning place and date of release and recapture of shrimp, number, size, and sex of shrimp, and the stains used.

12. Oceanographic observations south of Adak Island, summer 1963. By Craig Van Dyke. May 1966, 56 pp. on 1 microfiche.

ABSTRACT

Temperature and salinity data to a depth of 1,050 m. were obtained at 44 stations between Adak Island and lat. 50° N., from July to September 11, 1963, aboard the RV George B. Kelez. Tabulations of observed and interpolated data, as well as values of sigma-T and dynamic height anomaly, are presented.

13. Oceanographic observations of Tampa Bay, Charlotte Harbor, Pine Island Sound, Florida, and adjacent waters of the Gulf of Mexico, February 1964 through February 1965. By A. Dragovich, J. A. Kelly, Jr., and J. H. Finucane. August 1966, 73 pp. on 2 microfiche.

ABSTRACT

Oceanographic data are presented, and the methods of collection and analysis of samples are described. Determinations of water temperature, salinity, inorganic phosphate-phosphorus, dissolved oxygen, pH, iron, chlorophyll A, light transmission, ultraviolet absorption, cloud cover, cloud type, wind velocity, sea state, and sea direction are recorded. These data were collected as a part of continuing studies on the ecology of estuaries and the Florida red-tide organism (Gymnodinium breve).

 Hydrographic observations in Tampa Bay, Florida, and the adjacent Gulf of Mexico— 1963. By John H. Finucane and Alexander Dragovich. September 1966, 83 pp. on 2 microfiche.

ABSTRACT

Hydrographic and primary-productivity data are presented for Tampa Bay, Fla., and the adjacent Gulf of Mexico for 1963. Observations include tide stage, water temperature, salinity, total and inorganic phosphate-phosphorus, total soluble nitrogen, dissolved oxygen, pH, light transmission, water color, cloud cover, cloud type, visibility, wind velocity, wind direction, and sea state. Values for chlorophyll, ultraviolet absorption, and primary production also are given. These data were collected during field operations in estuarine studies of the eastern Gulf of Mexico.

Fishery Industrial Research

Vol. 3, No. 2. Proximate composition of Lake Michigan alewife (Alosa pseudoharengus).
By Donald R. Travis. July 1966, pp. 1-4, 4 figs., 3 tables.

ABSTRACT

The concentration of nitrogen, oil, ash, and moisture in alewives caught in Lake Michigan was determined on 6 bimonthly samples. The proximate composition and physical measurements are reported for the whole fish.

Vol. 3, No. 2. Accumulation of organic acids during cold storage of shucked soft clams, *Mya arenaria* (L.), in relation to quality. By Baruch Rosen. July 1966, pp. 5-11, 7 figs.

ABSTRACT
During the cold storage of soft clams in plug-top metal cans, the content of glycogen decreased; that of glucose at first increased and then stabilized; that of lactic acid increased continuously; and that of acetic, propionic, and pyruvic acids increased at diminishing rates. The bacterial count increased at an exponential rate. Except in the cases of extreme freshness and extreme spoilage, organoleptic quality was related neither to the chemical changes nor to the bacterial count.

Vol. 3, No. 2. Value of menhaden fish meal as a protein supplement to cottonseed meal-corn diets fed to rats. By Robert R. Kifer, Edgar P. Young, and Kam C. Leong. July 1966, pp. 13-15, 3 tables.

ABSTRACT

Menhaden fish meal was evaluated as a protein supplement to cottonseed meal-corn diets by means of a rat-feeding study. Rats were randomly allotted to 9 treatment groups and fed diets containing cottonseed meal-corn with 0-, 2-, or 4-percent levels of fish-meal protein, at 16-, 15-, or 14-percent levels of total protein. A significant improvement in rates of gain and utilization of feed resulted from supplementation by the menhaden fish meal. These differences in growth response and utilization of feed were not significantly related to the 16-, 15-, or 14-percent dietary levels of protein.

Vol. 3, No. 2. Value of menhaden fish meal as a protein supplement to meat-and-bone meal-corn diets fed to rats. By Robert R. Kifer, Edgar P. Young, and Kam C. Leong. July 1966, pp. 17-24, 9 figs., 6 tables.

ABSTRACT

To evaluate menhaden fish meal as a protein supplement to meat-and-bone meal-corn diets, we allotted rats randomly to 9 treatment groups and fed them diets containing meat-and-bone meal-corn, with 0, 2, and 4 percent fish meal protein, at 16-, 15-, and 14-percent levels of total protein. Rates of gain and utilization of feed were significantly improved by adding fish meal. The rates of gain and utilization of feed decreased, however, as the dietary levels of protein were lowered, whether fish meal was used as a supplement or not.

Vol. 3, No. 2. Value of menhaden fish meal as a protein supplement in soybean meal-corn diets fed to rats. By Robert R. Kifer, Edgar P. Young, and Kam C. Leong. July 1966, pp. 25-28, 8 tables.

ABSTRACT

2 consecutive rat-feeding studies were conducted so that menhaden fish meal could be evaluated as a protein supplement in soybean meal-corn diets. Animals weighing 50 ± 5 grams were randomly allotted to 5 treatment groups in Experiment 1 and to 9 treatment groups in Experiment II and fed diets containing soybean meal-corn, with and without fish meal, at various levels of total protein (16 and 14 percent in Experiment I and 16, 15, and 14 percent in Experiment II).

In both experiments, response to fish-meal supplementation varied somewhat, as indicated by rates of gain and utilization of feed. It was indicated, however, that fish-meal supplementations in general did not improve the amino acid balance of the soybean meal-corn diets.

Vol. 3, No. 2. Proximate composition of Gulf of Mexico industrial fish. By Mary H. Thompson.
July 1966, pp. 29-67, 5 figs., 7 tables, 17 app figs., 21 app tables, 2 illus.

ABSTRACT

Variations in physical measurements and proximate composition of 17 Gulf of Mexico industrial fish over several years are delineated on a monthly

basis. Scattered data for several other species are also presented. Analysis of variation in proximate composition and the influence of (1) geographic location of catch, (2) yearly variation, (3) reproductive cycle, (4) sex, (5) food, (6) size, (7) activity, and (8) species are discussed. The fishery is described, and data are given on fluctuations in bottom temperature and types of bottom encountered. Changes in moisture and oil content are shown, and an equation for estimating the oil content of a lot, composed of mixed species, from its known moisture content is presented. The equation (Y = 65.3 -0.8X) can be used to predict the oil content with a statistically estimated error of ±0.6 percent oil. A series of actual samples showed the average deviation to be -0.1 percent.

Vol. 3, No. 3. Proximate composition of the Pacific Coast Dungeness crab (*Cancer magister*). By Robert N. Farragut and Mary H. Thompson December 1966, pp. 1-4, 4 figs., 3 tables.

ABSTRACT

The proximate composition of Pacific Coast Dungeness crab is given. Data from 4 samples each of frozen body meat, claw meat, and offal of the Dungeness crab are reported, as is the composition of 2 types of cooked packs from the same lots. Changes in proximate composition resulting from processing are noted.

Vol. 3, No. 3. Microbial analyses of frozen raw breaded shrimp. By Bobby J. Carroll, Travis
D. Love, Benjamin Q. Ward, and Melvin E. Waters. December 1966, pp. 5-11, 2 tables. ABSTRACT

164 commercially packed samples of frozen raw breaded shrimp from 14 processing plants were tested for total plate counts, coliforms, *Escherichia coli*, fecal streptococci, and coagulase-positive staphylococci. The aim of the study was to supply background data on which realistic future bacteriological standards can be based.

Vol. 3, No. 3. Recent technological studies of Dungeness crab processing. Part 4—Preliminary report on salt uptake and heat penetration in whole-cooked crab. By Harold Barnett and Richard W. Nelson. December 1966, pp. 13-16, 3 figs., 1 table.

ABSTRACT

A study undertaken to show the effect on whole Dungeness crab of varying the concentration of brine in the cook water indicated that salt is absorbed at a faster rate in leg meat than in body meat and that cooking crab in brine causes a slight weight loss.

An evaluation of the rate of penetration of heat in whole crab during brine cooking showed that whole

crabs may sometimes be undercooked at the end of 23 minutes, which is the time normally used in commercial cooking.

Vol. 3, No. 3. Commercial fisheries of the Columbia River and adjacent ocean waters. By
A. T. Pruter. December 1966, pp. 17-68, 42 figs., 22 tables.

ABSTRACT

Fisheries in the Columbia River and the adjacent ocean waters constitute a large and valuable industry with important economic and recreational benefits to people of the Pacific Northwest. Rapidly developing agricultural and manufacturing industries in the Columbia River Basin, however, are placing increasing demands upon the fresh-water environment of resident and anadromous species. The advent of the nuclear age raises the possibility that man may adversely affect the ocean environment also.

This report examines the commercial fisheries in the river and ocean, stressing their importance in the overall development plans for the Columbia River Basin. The fisheries are classified into 3 groups: those for species resident in the Columbia, those for anadromous species, and those for marine species. The fisheries then are described on the basis of individual fish species within each of these groups. The descriptions include information on areas of capture, references to types of harvesting gear, and historical reviews of landings.

Fishery Leaflet

581. List of fishermen's and fish shore workers' unions in the United States. By Economic Service Section Branch of Foreign Trade and Economic Services. June 1966, 4 pp.

(No abstract.)

582. The bait shrimp industry of the Gulf of Mexico. By Anthony Inglis and Edward Chin. May 1966, iii + 10 pp., 6 figs.

(No abstract.)

583. Plankton. By Louella E. Cable. July 1966, iii + 13 pp., 4 figs.

(No abstract.)

584. Marine protein concentrate. By Bureau of Commercial Fisheries Technological Laboratory, College Park, Maryland. April 1966, v + 27 pp., 3 figs., 12 tables.

ABSTRACT

General information is given on a method to convert red hake into a high-quality marine protein concentrate for human consumption. Plans, as well

as estimates of processing and product costs, are shown for a proposed commercial process. Data are presented on the physical, chemical, nutritional, bacteriological, and toxicological studies on marine protein concentrate, produced by a method closely approximating the proposed commercial process.

- 585. Published in 1967.
- 586. Commercial flounder gigging. By Hilton M, Floyd. February 1966, iii + 5 pp., 6 figs. ABSTRACT

The leaflet describes a commercial method of spearing southern flounder (*Paralichthys lethostigma*), and the gear used. The essential equipment is a spear and a light.

- 587-588. Published in 1965.
- 589. The shrimp and the shrimp fishery of the southern United States. By William W, Anderson, Revised January 1966, 8 pp., 9 figs. (No abstract.)
- 590. List of fishery associations in the United States. By Leslie D. McMullin, Revised May 1966, iv + 6 pp.

 (No abstract.)
- 591. Fishery motion pictures.
 (No author, no abstract, no date.)
- 592. The striped bass. By Paul R. Nichols. October 1966, iii + 6 pp., 5 figs.

 (No abstract.)
- 593. Graduate educational grants, academic year 1967-1968. Anonymous. 5 pp., 5 figs. (No abstract.)
- 594. Published in 1967.
- 595. List of Fishery Leaflets of the U.S. Fish and Wildlife Service. Anonymous. December 1966, 29 pp.

(No abstract.)

596. List of Circulars of the U.S. Fish and Wildlife Service. Anonymous. December 1966, 13 pp.

(No abstract.)

597. List of Fishery Bulletins of the U.S. Fish and Wildlife Service. Anonymous. December 1966, 15 pp.

(No abstract.)

598. List of fishery associations in the United States. By Leslie D. McMullin. Revised December 1966, iii + 4 pp.

(No abstract.)

599. List of fishery cooperatives in the United States, 1966-67. By Leslie D. McMullin. Revised October 1966, v + 14 pp.

(No abstract.)

Special Scientific Report-Fisheries

525. Comparative study of juvenile American shad populations by fin ray and scute counts. By Paul R. Nichols. February 1966, iii + 10 pp., 14 tables.

ABSTRACT

Forty-five juvenile American shad, Alosa sapidissima (Wilson), collections, from 10 major shad producing rivers along the Atlantic coast of North America, were examined to see if differences in meristic counts suggested evidence of discrete river populations. Four meristic characters—pectoral, dorsal, and anal fin rays and scutes—were used. The difference in the counts between locations and between years within rivers was small compared to that between rivers. The differences in counts between rivers indicated that discrete populations of juvenile shad occurred in rivers.

526. Synopsis on the biology of the jack mackerel (*Trachurus symmetricus*) By John S. MacGregor. April 1966, iii + 16 pp., 6 figs., 2 tables.

ABSTRACT

This synopsis brings together all extant knowledge of the jack mackerel. This knowledge covers nomenclature, taxonomy, morphology, distribution, ecology and life history, population, exploitation, and protection and management.

527. Age and size composition of the menhaden catch along the Atlantic coast of the United States, 1962 with a brief review of the commercial fishery. By William R. Nicholson and Joseph R. Higham, Jr. February 1966, iv + 24 pp., 6 figs., 8 tables, 15 app. tables.

ABSTRACT

The 1962 purse seine catch of Atlantic menhaden, Brevoortia tyrannus, was 600,000 tons in the summer fishery and 29,000 tons in the North Carolina fall fishery. The mean catch per purse seine set, based on an estimated number of 26,176 sets, was 24 tons. The 1958 year class (age 4) dominated the fishery in the Middle and North Atlantic Areas

for the fourth consecutive year and provided 5 percent of the catch in the Chesapeake Bay Area and 36 percent of the catch in the North Carolina fall fishery. On the basis of its contribution to the fishery in the Chesapeake Bay and Middle Atlantic Areas, the incoming year class (1961) appeared to be less than average in abundance. Except for age-0 fish, the mean lengths and weights in the South Atlantic Area in 1962 were less than the means for the previous 7-year period. The means for age-4 fish were less than the 7-year means in the Middle and North Atlantic Areas, but slightly greater in the Chesapeake Bay Area. With few exceptions, the mean lengths and weights of other age groups in the Chesapeake Bay, Middle Atlantic, and North Atlantic Areas were greater than the 7-year means.

528. U.S. Federal research on fisheries and limnology in the Great Lakes through 1964; An annotated bibliography. By Ralph Hile. March 1966, iii + 53 pp., 2 tables.

ABSTRACT

The annotated bibliography is preceded by a brief account of the Federal research program in fisheries and limnology in the Great Lakes in 1957-64. The bibliography covers 314 papers by staff members of the Bureau of Commercial Fisheries Biological Laboratory in Ann Arbor, Mich., and 35 by associated scientists with whom the Laboratory had contractual or other cooperative arrangements; included also are patents issued to Laboratory personnel. A roster of Laboratory scientists as of December 31, 1964, is appended.

529. The Bureau of Commercial Fisheries Type IV electrofishing shocker—Its characteristics and operation. By Benjamin G. Patten and Charles C. Gillaspie. April 1966, iii + 15 pp., 10 figs.

ABSTRACT

A fish shocker which is effective, dependable, light weight, and economical to purchase and operate is described. The output energy of this shocker is 450 volts direct current at 150 milliamperes, pulsed into square waves at frequencies controllable from 20 to 100 per second with a fixed duration of 6 milliseconds.

This output energy produces a good galvanotaxis reaction in fish in the field. Our experimentation and information from the literature indicates the output energy of the described shocker to be of a favorable range.

Methods of operation of electric shockers are given. The recommended sizes of the electrodes are about 40 cm. square for the anode and 2.3 m. square for the cathode. The electrodes should be operated close together, especially in resistive waters. In suitable waters a wading technique is used, but a floating electrofishing operation is necessary if waters are deep or swift.

The effectiveness of a shocker is often reduced by environmental factors, but in most situations little can be done to compensate for this. The effects of water resistivity, variations in fish size or species, temperature, and fish mortality factors are discussed in relation to the success of electrofishing operations.

530. Seasonal and areal distribution of zooplankton in coastal waters of the Gulf of Maine, 1964. By Kenneth Sherman. May 1966, 11 pp., 10 figs., 4 tables.

ABSTRACT

A description is given of the composition and seasonal variations of zooplankton in coastal waters of the Gulf of Maine during 1964, and comparisons are made between 1963 and 1964. Twelve zooplankton groups (major taxa) were represented in the samples. Five occurred as holoplanktonic forms and seven were meroplanktonic. Copepods were the dominant zooplankters during all seasons. Zooplankton volumes for both years followed similar areal trends. Mean annual volumes were highest in the western area (Cape Ann, Mass., to Cape Elizabeth, Maine); moderate in the central area (Cape Elizabeth to Mt. Desert Island, Maine); and low in the eastern sector (Mt. Desert Island to Machias Bay, Maine). Zooplankton volumes were generally lower in 1964 than in 1963. Seasonal and annual variations in abundance of zooplankters are discussed in relation to hydrography. Local hydrography appears to influence the abundance and distribution of coastal zooplankters more directly than does the cyclonic-eddy system of the Gulf proper.

531. Length-weight relation of the summer flounder *Paralichthys dentatus* (Linnaeus). By Fred E. Lux and L. R. Porter, Jr. June 1966, iii + 5 pp., 1 fig., 3 tables, 1 app. table.

ABSTRACT

Length-weight equations of the form $W = c \ L^b$ in which W is weight, L is length, and c and b are constants are given for summer flounder for each calendar quarter. Weight for a given length varied seasonally. Males were slightly heavier than females of the same length.

532. Growth and survival of sockeye salmon introduced into Ruth Lake after removal of resident fish populations. By William R. Meehan. July 1966, iii + 18 pp., 12 figs., 14 tables.

ABSTRACT

Sockeye salmon (Oncorhynchus nerka) in three lakes on Afognak Island, Alaska, were studied. Ruth Lake was treated with rotenone to remove resident fish. Midarm Lake, which had no salmon, and Little Kitoi Lake, which has a small run of sockeye, were used as controls to compare survival and growth of introduced fry and natural fry with survival and

growth of introduced fry in Ruth Lake. Other factors that might influence sockeye production, such as plankton and bottom fauna, were also considered.

In general, growth and survival of fry and biological productivity were greater in the treated lake. Growth and survival decreased as fry densities increased.

533. Annual fish passage report — Rock Island Dam Columbia River, Washington, 1965. By Paul D. Zimmer and John H. Broughton. October 1966, iii + 24 pp., 3 figs., 21 tables.

ABSTRACT

Fish were again counted through the fishways at Rock Island Dam, thus providing counts at this location of the 33d consecutive year. Chinook and sockeye counts were down, and coho and steelhead counts were up from 1964. The counts of chinook, coho, and steelhead were larger, and the count of sockeye smaller than their respective averages for 1933-64. The count of salmon and steelhead was exceeded by the count of other species.

Four and one-half percent of the salmon and steelhead passing through the counting gates had injuries.

Daily maximum and minimum water temperatures and daily average rate of stream flow were

534. Distribution and abundance of sardine and anchovy larvae in the California current region off California and Baja California, 1951-64: A summary. By Elbert H. Ahlstrom. August 1966, iii + 71 pp., 6 figs., 66 tables. ABSTRACT

Data summarized in this report document the nine-fold increase in the anchovy population (based on numbers of larvae) between 1951 and 1964, as well as the marked decline in the distribution and ahundance of sardine larvae. Data for the years 1958-64 are treated in more detail than those for earlier years. Information was obtained on cooperative hydrographic-biological cruises of the California Cooperative Oceanic Fisheries Investigations.

535. Red-tide research summarized to 1964 including an annotated bibliography. By George A. Rounsefell and Walter R. Nelson. December 1966, iii + 85 pp., 8 figs., 4 tables, 1 app table.

ABSTRACT

This paper summarizes from published and unpublished data and reports the status of research on the Florida red tide up to 1964. It contains 292 references, mostly annotated, on red tide and closely related subjects. The relation of oceanographic conditions to red-tide blooms, the seasonal and coastwise distribution of the Florida red tide, and progress in various aspects of research are discussed.

536. Fur seal investigations, Pribilof Islands, Alaska, 1965. By Alton Y. Roppel, Ancel M. Johnson, Raymond E. Anas, and Douglas G. Chapman. v + 45 pp., 14 figs., 21 tables, 23 app tables.

ABSTRACT

The age classification of 40,367 male fur seals (Callorhinus ursinus) killed on the Pribilof Islands in 1965 was: age 2, 4 percent; age 3, 56 percent; age 4, 36 percent; and age 5, 4 percent. The ages of 901 male seals were not determined. The peak of the kill occurred 27-31 July. Predicted kills of 3- and 4-year-old males on St. Paul Island were 33,000 and 16,000; actual kills to 9 August were 19,009 and 12,046. All 2-year-old males available 22-26 July on St. Paul Island were killed to determine if abundance on land at age 2 is related to return of the year class at age 3. To test the commercial value of their skins, 854 males larger and older in appearance than those normally taken were killed. Harem and idle bulls counted on the Pribilof Islands were 10,470 and 6,729. Of 10,432 females killed, St. Paul Island contributed 7,530, and St. George Island, 2,902. Selective killing for young females on St. Paul Island 23-27 August produced 88 percent in ages 2-5; nonselective killing on St. George Island 16-27 August produced 64 percent in ages 2-5. Sixty-five 3-year-old females examined were nulliparous; 1 of 51 4-year-old females was primiparous and recently post partum. Recoveries of marked seals included 4,947 with tags or checkmarks applied in the year of birth, 238 selected and tagged as yearlings in previous years, and 36 seals tagged by the U.S.S.R. Ten thousand pups were singletagged and checkmarked, and 20,087 were checkmarked only; 922 seals were double-tagged as yearlings. Pup mortality on land was 46,308. On the basis of tag recoveries from males and counts of dead pups, about 560,000 pups were born on the Pribilof Islands in 1961 and 500,000 in 1962. On the hasis of tag recoveries from females, 344,107 pups were born in 1960, 527,482 in 1961, and 337,012 in 1962. Marked-to-unmarked ratios yielded an estimate of 347,000 pups born on the Prihilof Islands in 1965. From tags recovered in 1965 from seals tagged as yearlings in previous years, we estimated that there were 78,000 yearling males in 1961 and 85,000 in 1962. The average weight of untagged and unmarked seal pups exceeded that of tagged and marked seal pups by 1.14 kg. (males) and 1.04 kg. (females). The predicted kill of male seals on St. Paul Island in 1966 includes 3,000 of ages 2 and 5, 26,000 of age 3, and 14,000 of age 4. Female seals will not be purposely killed in 1966.

- 537. Published in 1967.
- 538. Distribution of spawning pink salmon in Sashin Creek, southeastern Alaska, and sur-

vival of their progeny. By William J. McNeil. September 1966, iii + 12 pp., 1 fig., 13 tables. ABSTRACT

The escapement of pink salmon (Oncorhynchus gorbuscha) to Sashin Creek, southeastern Alaska, in 1963 was 16,757 fish, and fresh-water survival calculated from potential egg deposition and number of outmigrant fry was 20 percent. The spawning ground was divided into three areas-upper, middle, and lower-for the study of density of spawners and survival of progeny. The density of spawners was highest in the middle area. Survival during spawning was low in each area; survival between the end of spawning and the beginning of fry emergence was variable among the three areas; and survival during fry emergence was high in each area. From egg deposition to fry emergence, survival was estimated to be 31 percent in the upper area, 16 percent in the middle area, and 15 percent in the lower area.

Although the upper area was highly productive of pink salmon fry, it has had intensive spawning only in years when the density of spawners was high. When the density was low, spawners tended to concentrate in the lower area. The validity of the supposition that only highly productive spawning beds are used when escapements are small is questioned. The observations at Sashin Creek indicate that relatively large escapements help ensure complete use of productive spawning beds.

539. Tagging summary of American shad, Alosa sapidissima (Wilson) and striped bass, Roccus saxatilis (Walbaum), Bureau of Commercial Fisheries Biological Laboratory, Beaufort, N.C., 1950-65. By Paul R. Nichols and Randall P. Cheek. July 1966, 8 pp., 1 fig., 6 tables.

ABSTRACT

Number and type of tags applied on American shad, *Alosa sapidissima* (Wilson), and striped bass, *Roccus saxatilis* (Walbaum), in 1950-65, are summarized in tables. A detailed description is given of each type of tag and how it was affixed to the fish. The report also gives the purpose of each tagging study and the status of reports on the findings.

540. Biological oceanography of the eastern tropical Pacific: Summary of existing information. By Maurice Blackburn. November 1966, iii + 18 pp., 6 figs., 2 tables.

ABSTRACT

Investigations of the biological oceanography of the eastern tropical Pacific are reviewed. Published papers, papers in press, and completed manuscripts, are briefly summarized. On most of the 29 biological-oceanographic expeditions made since 1952, similar properties were measured by similar methods. Numbers of available comparable measurements are: standing crop of surface chlorophyll a, 1,153; surface primary productivity, 603; standing crop of small zooplankton in the upper 300 m., 875; standing crops of chlorophyll a and micronekton in the upper 100 m., about 100 each; other types of measurements, small numbers.

The measurements of surface chlorophyll a, surface productivity, and zooplankton are analyzed by 14 areas which are distinguished on the basis of the physical structure of the upper 200 m. and by halfyearly periods irrespective of year. The analysis by areas shows that all three measurements are highest in upwelling areas (coastal and equatorial) and areas with thin mixed layers, lowest in areas with thick mixed layers (in the subtropical anticyclonic current gyrals), and intermediate elsewhere. The analysis by periods is partly inconclusive because of the uneven distribution of observations through the year. The most interesting result is the unexpected lack of statistically significant differences between property means for the 2 half-years in some of the areas which are believed (on physical-oceanographic grounds) to be seasonally eutrophic.

The paper also summarizes findings reported elsewhere on changes in biological properties with depth and time of day and on successive days. Past studies on statistical relationships between different properties measured at the same times and places and on the ecology of special groups of organisms (especially chaetognaths, considered as possible "indicators" of water masses or property-distributions) are also summarized briefly. Numerous deficiencies of knowledge are evident; increased research could contribute fundamentally to the much neglected study of biological oceanography in the tropical oceans of the world.

541. Distribution and occurrence of Gymnodinium breve on the west coast of Florida, 1964-65. By Alexander Dragovich and John A. Kelly, Jr. December 1966, iii + 15 pp., 7 figs., 4 tables.

ABSTRACT

The distribution and monthly occurrence of Gymnodinium breve, the Florida red-tide organism, were determined over a period of 13 months (in 1964-65) in the coastal waters of west Florida. Counts of G. breve varied from 0 to 53,800 cells per liter of water; no fish kills were observed. The organism was present at all stations from 9.3 km. (5 miles) to 37.1 km. (20 miles) offshore. It was not present in samples from Tampa Bay, and it was found only twice in samples from Charlotte Harbor. The highest occurrence of G. breve was in samples taken 27.8 km. (15 miles) offshore. Vertical distribution of the species was greatest at the surface and at 5 m. and lowest at 20 m. The largest concentrations of G. breve occurred in September during a period of reduced salinity and temperature. Because these two factors are important to the ecology of the organism, their relation to the presence or absence of *G. breve* is discussed. *G. breve* were found within the temperature range 13.8° to 30.6° C. It was absent or rare at both the low and high temperatures; cell densities greater than 1,000 per liter were observed from 26.0° to 27.9° C. The organism occurred at salinities ranging from 33.68 to 37.07 p.p.t. The highest concentration of cells and incidence was noted within the salinity range 35.00 to 36.90 p.p.t.

542. Some effects of DDT on the ecology of salmon streams in southeastern Alaska. By Roger J. Reed. November 1966, iii + 15 pp., 7 figs., 9 tables.

ABSTRACT

The effects on stream-dwelling fish and insects of an aerial application of DDT (0.28 kg. (kilogram) per hectare or one-fourth pound per acre) to control blackheaded budworm were studied in four streams in southeastern Alaska.

Prespray and postspray sampling was done to determine the food eaten by rainbow and cutthroat trout, the coefficient of condition of trout, the abundance of insects on stones in the stream, the numbers of drifting insects, and the concentrations of DDT in the water, fish, clams, and plankton.

The effects of the DDT were an immediate marked increase in the number of aquatic insects drifting in the stream the day of spraying and the annihilation of aquatic insects within 3 days. No fish were observed to be harmed, although the concentrations of DDT and DDE (biological derivative of DDT) in their bodies increased. The concentrations of DDT also increased in stream waters, plankton, and clams. The one known long-term effect of the DDT on trout was a decline in their condition factor, apparently due to the reduction in their food supply.

The stream insects slowly began to reappear a few weeks after the spraying but did not approach normal numbers until the following summer.

AUTHOR INDEX

Ahlstrom, Elbert H., S 534

Allen, Donald M., and T. J. Costello, D 11

Amos, Murray H., C 237

Anas, Raymond E.—see Roppel et al.

Anderson, William W., FL 589

Anderson, William W., Jack W. Gehringer, and Frederick H. Berry, C 245

Anonymous, C 250, FL 581, FL 584, FL 591, FL 593, FL 595, FL 596, FL 597

Barnett, Harold, and Richard W. Nelson, FIR v. 3, p. 13

Berry, Frederick H.—see Anderson et al.

Blackburn, Maurice, S 540

Broughton, John H.—see Zimmer and Broughton

Bullis, Harvey R., Jr., and John R. Thompson, C 236, C 249

Butler, Philip A., C 247

Cable, Louella E., FL 583

Carroll, Bobby J., Travis D. Love, Benjamin Q. Ward, and Melvin E. Waters, FIR v. 3, p. 5

Chapman, Douglas G .- see Roppel et al.

Chapman, Wilbert McLeod, C 250

Chase, Joseph, D 10

Cheek, Randall P.—see Nichols and Cheek

Chin, Edward-see Inglis and Chin

Costello, T. J.—see Allen and Costello

Dragovich, Alexander—sec Finucane and Dragovich

Dragovich, Alexander, and John A. Kelly, Jr., S 541

Dragovich, A., J. A. Kelly, Jr., and J. H. Finucane, D 13

Earle, Wendell-see Frohman et al.

Echaniz, R., Jorge, C 250

Farragut, Robert N., and Mary N. Thompson, FIR v. 3, p. 1

Finucane, J. H.—see Dragovich et al.

Finucane, John H., and Alexander Dragovich, D 14

Floyd, Hilton M., FL 586

Frohman, Arthur H., John Mehos, Eric Turnill, and Dr. Wendell Earle, C 250

Gehringer, Jack W.—sce Anderson et al.

Gillaspie, Charles C.—see Patten and Gillaspie

Henry, Kenneth A., C 240

Higham, Joseph R., Jr.—see Nicholson and Higham

Hile, Ralph, S 528

Inglis, Anthony, and Edward Chin, FL 582

Jackson, Roy I., C 250

Johnson, Ancel M.—see Roppel et al.

Kask, J. L., C 250

Kelly, J. A., Jr.—see Dragovich et al.

Kelly, John A., Jr.—see Dragovich and Kelly

Kifer, Robert R., Edgar P. Young, and Kam C. Leong, FIR v. 3, p. 13, p. 17, p. 25

Kinney, E. Robert, C 250

Kutkuhn, Joseph H.—see Lindner and Kutkuhn

Larkin, P. A., C 250

Leong, Kam C .- see Kifer et al.

Lindner, Milton J., and Joseph H. Kutkuhn, C 246

Love, Travis D.—see Carroll et al.

Love, Travis D., and Mary H. Thompson, C 251

Lux, Fred E., and L. R. Porter, Jr., S 531

MacGregor, John S., S 526

Manar, Thomas A., C 243

McKernan, Donald L., C 250

McMullin, Leslie D., FL 590, FL 598, FL 599

McNeil, William J., S 538

Meehan, William R., S 532

Mehos, John-see Frohman et al.

Miller, Morton M.—see Norton and Miller

Nelson, Richard W.-see Barnett and Nelson

Nelson, Walter R.—see Rounsefell and Nelson

Niehols, Paul R., FL 592, S 525

Nichols, Paul R., and Randall P. Cheek, S 539

Nicholson, William R., and Joseph R. Higham, Jr., S 527

Norton, Virgil J., and Morton M. Miller, C 248

Parkes, Basil A., C 250

Patten, Benjamin G., and Charles C. Gillaspie, S 529

Porter, L. R., Jr.—see Lux and Porter

Pruter, A. T., FIR v. 3, p. 17

Reed, Roger J., S 542

Rice, T. R., C 244

Robiehaud, H. J., C 250

Roppel, Alton Y., Ancel M. Johnson, Raymond E. Anas, and Douglas G. Chapman, S 536

Rosen, Baruch, FIR v. 3, p. 5

Rounsefell, George A., and Walter R. Nelson, S 535

Schaefer, Milner B., C 250

Sharp, Mitchell, C 250

Sherman, Kenneth, S 530

Slavin, Joseph W., C 241

Sykes, James E., C 239, C 242

Thompson, John R.—see Bullis and Thompson

Thompson, Mary H., FIR v. 3, p. 29

___see Farragut and Thompson

___see Love and Thompson

Travis, Donald R., FIR v. 3, p. 1

Tubiash, Haskell S., C 253

Turnill, Eric—see Frohman et al.

Udall, Stewart L., C 250

Van Dyke, Craig, D 12

Wagner, Mary Hayes, C 238

Ward, Benjamin Q .- see Carroll et al.

Waters, Melvin E.—see Carroll et al.

Young, Edgar P .-- see Kifer et al.

Zimmer, Paul D., and John H. Broughton, S 533

SUBJECT INDEX

Adak Island

oceanographic observations south of, summer 1963 determination of properties, D 12 interpolated and computed values, D 12 observed values, D 12 procedures and methods, D 12 Afognak Island, Alaska, S 532

Alexander Agassiz-see Vessels

Alaska-see Vessels

Alaska

Adak Island, D 12 Afognak Island, S 532 Little Kitoi Lake, S 532 Midarm Lake, S 532 Pribilof Islands, S 536 Ruth Lake, S 532 Sashin Creek, S 538

Albatross IV-see Vessels

Alewife

proximate composition of Lake Michigan ash, FIR v. 3 no. 2, p. 2 moisture, FIR v. 3 no. 2, p. 2 nitrogen, FIR v. 3 no. 2, p. 2 oil, FIR v. 3 no. 2, p. 2 possible causes of seasonal variations, FIR v. 3 no. 2, p. 3

Alosa sapidissima-see American shad

Aluminaut—see Vessels

Alvin—see Vessels

American shad comparative study of juveniles by fin ray and scute counts, S 525 tagging summary, 1950-65 Beaufort, North Carolina, S 539

Ashcrah-see Vessels

Atlantic coast rivers comparative study of juvenile American shad populations by fin ray and scute counts, S 525

Atlantic menhaden
age and composition
age, S 527
length, S 527
mean lengths and weights, S 527
weight, S 527
commercial fishery, 1962
Chesapeake Bay, S 527
distribution of purse seine sets, S 527

Middle Atlantic, S 527 North Atlantic, S 527 North Carolina fall fishery, S 527 South Atlantic, S 527

Baird—see Vessels

Bass-see Striped bass

Beaufort, North Carolina, C 240, C 244, S 539

Black Douglas-see Vessels

Boston, Massachusetts, C 248

Boston Phantom-see Vessels

Boston Wayfarer-see Vessels

George M. Bowers-see Vessels

Brevoortia tyrannus-see Menhaden

Anton Bruun-see Vessels

Bureau of Commercial Fisheries

Beaufort, N.C. Biological Laboratory
annual report for fiscal year ending
June 30, 1965, C 240
tagging summary of American shad and
striped bass, 1950-65, S 539

Beaufort, N.C. Radiobiological Laboratory annual report for fiscal year ending June 30, 1965, C 244

fishery motion pictures, FL 590

Galveston, Texas Biological Laboratory annual report for fiscal year 1965, C 246

Gloucester, Mass. Technological Laboratory annual report for fiscal year ending June 30, 1964, C 241

graduate educational grants, academic year 1967-68, FL 593

Gulf Breeze, Florida Biological Laboratory annual report for fiscal year ending June 30, 1965, C 247

Honolulu Biological Laboratory progress in 1964-65, C 243

list of Circulars of the U.S. Fish and Wildlife Service, FL 596

list of fishermen's and fish shore workers' unions in the United States, FL 581

list of Fishery Bulletins of the U.S. Fish and Wildlife Service, FL 597

list of Fishery Leaflets of the U.S. Fish and Wildlife Service, FL 595

marine protein concentrate
general considerations, FL 584
plans for commercial production
units, FL 584
preparation of test sample, FL 584
processing costs, FL 584
properties of test sample, FL 584
Pascagoula, Mississippi Technological

Laboratory annual report for fiscal year 1965, C 251

Region 2 exploratory fishing and gear research annual report for fiscal year 1964, C 236 annual report for fiscal year 1965, C 249

St. Petersburg Beach, Florida Biological Station report for fiscal years 1962-64, C 239 report for fiscal year 1965, C 242

the first North American fisheries conference, C 250

Type IV electrofishing shocker characteristics and effectiveness of energy output, S 529 considerations for electrofishing, S 529 description, S 529 method of operation, S 529

Callorhinus ursinus—see Fur seal

Cancer magister—see Dungeness crab

Carmen—see Vessels

Charlotte Harbor, Florida, D 13, S 541

Chinook salmon passage over Rock Island Dam-1965, S 533

Cisco—see Vessels

Clams—see Soft clams

Clams

commercial, North American Pacific coast anatomic features, C 237 fishery regulations, C 237 habitat, C 237 harvesting, C 237 principal species, C 237 reproduction, C 237 sanitary control, C 237

John N. Cobb-see Vessels

Coho salmon passage over Rock Island Dam-1965, S 533

Columbia River, Washington, S 533

Columbia River
commercial fisheries in, and adjacent ocean
anadromous species, FIR v. 3 no. 3, p. 22
bony fishes, FIR v. 3 no. 3, p. 37
elasmobranchs, FIR v. 3 no. 3, p. 51
fresh-water species, FIR v. 3 no. 3, p. 21
mammals, FIR v. 3 no. 3, p. 62
shellfish, FIR v. 3 no. 3, p. 54

Combat-see Vessels

Hernan Cortez-see Vessels

Crab-see Dungeness crab

Townsend Cromwell-see Vessels

DDT

effect on salmon streams in southeastern Alaska collection of samples, S 542 evaluation of effects of spraying, S 542 insecticide analyses, S 542 insecticide application, S 542 observations on dates of spraying, S 542 postspray observations, S 542 prespray observations, S 542

Deepster—see Vessels

Dolphin—see Vessels

Dungeness crab
proximate composition
ash, FIR v. 3 no. 3, p. 2
moisture, FIR v. 3 no. 3, p. 2
nitrogen, FIR v. 3 no. 3, p. 2
oil, FIR v. 3 no. 3, p. 2
sampling method, FIR v. 3 no. 3, p. 1
salt uptake and heat penetration in whole-cooked effect of salt absorption on palatability,
FIR v. 3 no. 3, p. 15
rate of heat penetration into whole crab during brine cooking, FIR v. 3 no. 3, p. 15
salt absorption as affected by brine concentration,
FIR v. 3 no. 3, p. 14

Esmeralda—see Vessels

FAO-see Food and Agricultural Organization

D. B. Finn—see Vessels

Fish conservation world demand complicates conservation, C 250

Fish exporting Canada "All the world's a market", C 250

Fish harvesting the future, C 250

Fish passage report

Rock Island Dam-1965

chinook jacks, S 533

chinook salmon, S 533

coho salmon, S 533

counting procedures, S 533

sockeye salmon, S 533

steelhead trout, S 533

weather and river discharge data, S 533

Fish processing tomorrow, C 250

Fish products "Sell up to higher profits", C 250

Fisheries—see Marine fisheries

Fishery associations
Great Lakes and Inland Area States,
FL 590, FL 598
Middle Atlantic States, FL 590, FL 598
New England States, FL 590, FL 598

Pacific Area States, FL 590, FL 598 South Atlantic and Gulf States, FL 590, FL 598

Fishery cooperatives 1966-67

Commonwealth of Puerto Rico, FL 599 Great Lakes and Inland areas, FL 599 Middle Atlantic coast, FL 599 North Atlantic coast, FL 599 Pacific coast, FL 599 South Atlantic and Gulf coasts, FL 599

Fishery products "World markets and demands", C 250

Fishery resources are they being properly developed and managed?, C 250

Fishing industry Mexico, C 250

Florida
Charlotte Harbor, D 13, S 541
Gulf Breeze, C 247
Pine Island Sound, D 13
St. Petersburg Beach, C 239, C 242
Tampa Bay, D 13, D 14, S 541

Flounder—see Southern flounder; Summer flounder

Food and Agricultural Organization role in world fisheries, C 250

Fulmar—see Vessels

Fur seal
Pribilof Islands, Alaska, 1965
behavior, S 536
experimental skins, S 536
female population, S 536
male population, S 536
population estimates, S 536
predictions of 1966 kill of males, S 536
pup mortality
pup weights, S 536
radionuclides in seal teeth, S 536
reproduction, S 536
rookery charts, S 536
tag recoveries and tagging, S 536

Galathea—see Vessels

Galveston, Texas, C 246, FL 582

George L.—see Vessels

Geronimo-see Vessels

Charles H. Gilbert-see Vessels

Gloucester, Massachusetts, C 241

Great Lakes

fisheries and limnology research
patents and patent applications, S 528
publications by scientists associated with
Great Lakes Fishery Investigations, S 528
publications by staff members, S 528
research program, 1957-64, S 528

Gulf Breeze, Florida, C 247

Gulf of Mexico

proximate composition of industrial fish industrial fishery, FIR v. 3 no. 2, p. 30 predictability, FIR v. 3 no. 2, p. 43 procedure, FIR v. 3 no. 2, p. 35 variations in the environment, FIR v. 3 no. 2, p. 35 variations in the fish, FIR v. 3 no. 2, p. 39 variations in the season, FIR v. 3 no. 2, p. 40

Gus III-see Vessels

Gymnodinium breve
west coast of Florida, 1964-65
comparison of distribution in 1964-65 with
previously reported, S 541
environmental factors, S 541
geographic distribution, S 541
monthly occurrence, S 541
relation of salinity to occurrence, S 541
relation of temperature to occurrence, S 541
role of land nutrients and precipitation in
distribution of, S 541

vertical distribution, S 541

Haselbech—see Vessels

Hawaii

Honolulu, C 243

Honolulu, Hawaii, C 243

Horizon-see Vessels

Hydrographic observations west coast of Florida, 1963 ehlorophyll, D 14 cloud cover, D 14 cloud type, D 14 dissolved oxygen, D 14 light transmission, D 14 pH, D 14 primary production, D 14 salinity, D 14 sea state, D 14 tide stage, D 14 total and inorganic phosphate-phosphorus, D 14 total soluble nitrogen, D 14 ultraviolet absorption, D 14 visibility, D 14 water color, D 14 water temperature, D 14 wind direction, D 14 wind velocity, D 14

Jack mackerel bionomics and life history, S 526 distribution, S 526 exploitation, S 526 identity, S 526 population, S 526 protection and management, S 526

David Starr Jordan-see Vessels

Julia B.—see Vessels

George B. Kelez-see Vessels

Kingfish—see Vessels

Large-trawler labor force Boston

auction sale and the lay system, C 248 characteristics of offshore fishermen, C 248 employment and earnings of offshore fishermen in 1964, C 248 sample survey procedure, C 248 social welfare for fishermen, C 248

Larvae (sardine and anchovy) distribution and abundance in California Current, 1951-64 anchovy, S 534 CalCOFI survey cruises 1951-60, S 534 increase in anchovy larvae abundance since 1951, S 534 laboratory procedures, S 534 quarterly survey cruises of 1961-64, S 534 sardine eggs and larvae, S 534 sardine larvae abundance 1951-64, S 534 size composition, S 534

Little Kitoi Lake, Alaska, S 532

Lizardfishes

field guide to, of western Atlantic Ocean Saurida brasiliensis, C 245 Saurida earibbaea, C 245 Saurida normani, C 245 Saurida suspicio, C 245 Synodus foetens, C 245 Synodus intermedius, C 245 Synodus poeyi, C 245 Synodus saurus, C 245 Synodus synodus, C 245 Trachinocephalus myops, C 245

Mackerel-see Jack Mackerel

Marine fisheries and oceanography fish behaviour in relation to catching operations, C 250 forecasting space and time variations, C 250 identification and location of unused resources, C 250

location of new productive fishing areas, C 250 and politics academic fisheries institutions, C 250 competition with other foods, C 250 inefficient and efficient fishermen, C 250 organization of ocean research, C 250 sportsmen versus commercials, C 250 state fishery research, C 250 state laws, C 250

Massachusetts—see Vessels

Massachusetts Boston, C 248 Gloucester, C 241

Menhaden—see Atlantic menhaden

Menhaden

fish meal as protein supplement in rat soybean meal-corn diets chemical analyses, FIR v. 3 no. 2, p. 26, 28 diets, FIR v. 3 no. 2, p. 26, 27 effect on growth and utilization of feed, FIR v. 3 no. 2, p. 26, 28 rats, FIR v. 3 no. 2, p. 26, 27 samples, FIR v. 3 no. 2, p. 26, 27 fish meal as protein supplement to rat cottonseed meal-corn diets diets, FIR v. 3 no. 2, p. 13 effect on growth and utilization of feed, FIR v. 3 no. 2, p. 14 rats, FIR v. 3 no. 2, p. 14 samples, FIR v. 3 no. 2, p. 13 fish meal as protein supplement to rat meat-andbone meal-corn diets analyses, FIR v. 3 no. 2, p. 18 chemical analysis, FIR v. 3 no. 2, p. 19 effect on rate of gain and utilization of feed, FIR v. 3 no. 2, p. 19 rats, FIR v. 3 no. 2, p. 18 samples, FIR v. 3 no. 2, p. 17

Mexico fishing industry, C 250

Midarm Lake, Alaska, S 532

Mississippi Pascagoula, C 249, C 251

Musku—see Vessels

Musky II—see Vessels

Mya arenaria—see Soft clams

Nautilus—see Vessels

Nenuc-see Vessels

North America	variation in biological properties by times
fishery potential, C 250	of day, S 540
future of its fisheries, C 250	variation in biological properties on succes-
	sive days, S 540
North Carolina	vertical distribution of biological properties, S54
Beaufort, C 240, C 244, S 539	Paralichthys dentatus—see Summer flounder
Oceanographic observations	
east coast of U.S., 1963	Paralichthys lethostigma—see Southern flounder
Ambrose Channel Lightship, D 10	
Barnegat Lightship, D 10	Pascagoula, Mississippi, C 249, C 251
Boston Lightship, D 10	D. U Warrala
bottom temperature, D 10	Pclican—see Vessels
Buzzards Bay Entrance Light Station, D 10	Penaeus duorarum—see Pink shrimp
Chesapeake Lightship, D 10	Totalia acordi cin see xim similip
Delaware Lightship, D 10	Pine Island Sound, Florida, D 13
Diamond Shoal Lightship, D 10	
Five Fathom Banks Lightship, D 10	Pink salmon
Frying Pan Shoals Lightship, D 10	releases and recoveries of marked, in south
Mt. Desert Rock Light Station, D 10	Florida waters, 1958-64
Nantucket Shoals Lightship, D 10	number, D 11
Portland Lightship, D 10	place and date of recapture, D 11
Saunderstown, R.I., D 10	place and date of release, D 11
Savannah Lightship, D 10	procedure, D 11
surface temperature, D 10	sex, D 11
Woods Hole, Massachusetts, D 10	size, D 11
west coast of Florida, 1964-65	strains used, D 11
chlorophyll A, D 13	Sashin Creek, Alaska
cloud cover, D 13	density and distribution of deposited eggs, S 53
cloud type, D 13	distribution of early- and late-spawning female
dissolved oxygen, D 13	S 538
inorganic phosphate-phosphorus, D 13	distribution of large and small females, S 538
iron, D 13	number and density of spawners, S 538
light transmission, D 13	patterns of fresh-water mortality, S 538
pH, D 13	survival of embryos and alevins, S 538
salinity, D 13	
sea direction, D 13	Plankton
sea state, D 13	elassification, FL 583
ultraviolet absorption, D 13	distribution, FL 583
water temperature, D 13	harmful effects, FL 583
wind velocity, D 13	luminescence, FL 583
- · · · · ·	reproduction, FL 583
Oncorhynchus gorbuscha-see Pink salmon	survival, FL 583
	swarms and blooms, FL 583
Oncorhynchus kisutch—see Coho salmon	uses, FL 583
	yield, FL 583
Oncorhynchus nerka—see Sockeye salmon	
Oncorhynchus tshawytscha-sec Chinook salmon	Pompano—see Vessels
Oregon—see Vessels	Pribilof Islands, Alaska, S 536
Pacific Ocean	Red tide
biological oceanography of eastern tropical	control of, S 535
ecology of special groups of organisms, S 540	field observations on Florida red tide, S 535
horizontal distribution of biological	general conditions during outbreaks, S 535
properties, S 540	historical, S 535
relationships within and between trophic	life forms of Gymnodinium breve, S 535
levels, S 540	references pertaining to, and related subjects, S 53
seasonal (half-yearly) distribution of bio-	subject index to selected topics, S 535
logical properties, S 540	suggestions for future research, S 535
special areas, S 540	
taxonomic composition of standing crops, S 540	Roccus saxatilis—see Striped bass

Rorqual-see Vessels Silver Bay-see Vessels Siscowct—see Vessels Ruth Lake, Alaska, S 532 Skanderborg—see Vessels St. Michael-see Vessels Skipiack—see Vessels St. Petersburg Beach, Florida, C 239, C 242 Hugh M. Smith-see Vessels Salmo gairdneri-sec Steelhead trout Sockeye salmon Salmon-see Chinook salmon; Coho salmon; Pink growth and survival in Ruth Lake condition, S 532 salmon; Sockeye salmon growth, S 532 Sashin Creek, Alaska, S 538 migration of smolts, S 532 relation of population density to survival, S 532 William Scoresby-see Vessels survival, S 532 trophic conditions, S 532 E. W. Scripps—see Vessels passage over Rock Island Dam-1965, S 533 Soft clams Sealab 11—see Vessels organic acid accumulation during cold storage acquisition, FIR v. 3 no. 2, p. 6 Seals-see Fur seal bacteriological study, FIR v. 3 no. 2, p. 8 chemical study, FIR v. 3 no. 2, p. 6 Shad-see American shad cold storage, FIR v. 3 no. 2, p. 6 organoleptic study, FIR v. 3 no. 2, p. 9 Shark sampling, FIR v. 3 no. 2, p. 6 fishing gear anchored bottom lines, C 238 Southern flounder benthic line for deepwater fishing, C 238 commercial gigging floating longlines, C 238 electric light, FL 586 gill nets, C 238 gasoline lantern, FL 586 hook and line, C 238 gig, FL 586 methods, FL 586 oil light, FL 586 Shoyo Maru-see Vessels wood fire, FL 586 Shrimp—see Pink shrimp Starfishes ornamental use of, C 253 Shrimp fishery of southern U.S. Steelhead trout passage over Rock Island Dam-1965, S 533 iodine shrimp, FL 589 life history of white shrimp, FL 589 Striped bass methods of capture, FL 589 description, FL 592 nutritive value, FL 589 economic importance, FL 592 Gulf of Mexico bait industry geographic distribution, FL 592 Florida, FL 582 natural history, FL 592 Galveston, Texas area, FL 582 research and management, FL 592 general life history, FL 582 tagging summary, 1950-65 kinds of shrimp used, FL 582 Beaufort, North Carolina, S 539 publications on shrimp and the bait shrimp industry, FL 582 Summer flounder suggestions for holding live bait shrimp, FL 582 length-weight relation microbial analyses of frozen raw breaded seasonal variations and sex differences, S 531 coagulase-positive staphylococci, FIR v. 3 no. 3, p. 6 Swan Island—see Vessels califorms, FIR v. 3 no. 3, p. 6 dilutions, FIR v. 3 no. 3, p. 6 Tampa Bay, Florida, D 13, D 14, S 541 Escherichia coli, FIR v. 3 no. 3, p. 6 fecal streptococci, FIR v. 3 no. 3, p. 6 Texas samples, FIR v. 3 no. 3, p. 5 Galveston, C 246

Galveston Bay, FL 582

total plate counts, FIR v. 3

total plate counts, FIR v. 3 no. 3, p. 6

Tom and Al-see Vessels

Trachurus symmetricus-see Jack mackerel

Vessel "N"—see Vessels

Vessels

Alexander Agassiz, S 534

Alaska, S 535

Albatross IV, C 250, FL 593

Aluminaut, C 250, FL 583

Alvin, FL 583

Asherah, C 250

Baird, S 540

Black Douglas, S 534

Boston Phantom, C 250

Boston Wayfarer, C 250

George M. Bowers, C 236, C 240, C 249

Anton Bruun, C 243

Carmen, C 249

Cisco, S 528

John N. Cobb, FIR v. 3 no. 3, p. 39

Combat, C 236

Hernan Cortez, C 249

Townsend Cromwell, C 243

Deepster, FL 583

Dolphin, C 247

Esmeralda, S 540

D. B. Finn, C 250

Fulmar, S 528

Galathea, S 540

George L., S 528

Geronimo, C 236

Charles H. Gilbert, C 243, S 540

Gus III, C 246

Hazelbech, C 250

Horizon, S 534, S 540

David Starr Jordan, FL 593

Julia B., S 540

George B. Kelez, D 12

Kingfish, C 239, D 13, S 535

Massachusetts, C 248

Musky, S 528

Musky 11, S 528

Nautilus, C 243

Nenue, C 243

Oregon, C 236, C 249, C 251, FIR v. 3

no. 2, p. 32, S 535

Pelican, C 236

Pompano, S 535

Rorqual, S 530

St. Michael, C 250

William Scoresby, S 540

E. W. Seripps, S 534

Sealab II, C 250

Shoyo Maru, S 540

Silver Bay, C 236, C 249, C 251, FL 589

Siscowet, S 528

Skanderborg, C 250

Skipjack, C 243

Hugh M. Smith, S 540

Swan Island, C 249

Tom and Al, FIR v. 3 no. 3, p. 63

Vessel "X", C 236

Vityaz, S 540

George Washington, C 243

Yaquina, C 250

Vityaz-see Vessels

George Washington-see Vessels

Washington

Columbia River, S 533

Yaquina—see Vessels

Zooplankton

Gulf of Maine, 1964


abundance, composition, and distribution, S 530 between year comparisons, 1963 and 1964, S 530 zooplankton and hydrography, S 530

INDEX BY MARSDEN SQUARES

(see figure 1)

008	C 242
C 236	C 246
S 540	C 249
009	D 11
S 540	D 13
010	D 14
S 540	FIR v. 3, p. 32
011	S 527
S 540	S 535
012	S 540
S 540	082
013	C 236
S 540	C 246
043	FIR v. 3, p. 32
C 236	FL 582
044	083
C 236	S 534
045	S 540
C 236	084
S 540	S 526
046	S 534
S 540	S 540
047	085
S 540	S 526
048	S 534
S 540	S 540
049	087
S 540	C 243
051	088
C 243	C 243
052	115
C 243	S 531
080	116
C 236	C 236
081	C 240
C 236	C 244
C 239	D 10

G F07	C 241	D	12 379	
S 527				E40
S 531	C 248	S 5		540
S 539	D 10	307	380	
117	S 527	S 5	,	540
C 236	S 528	308	381	
C 247	S 530	S E	540 S	540
C 249	S 531	309	382	
C 251	153	S 5	540 S	540
D 10	FIR v. 3, p. 1	1 310	383	
FIR v. 3, p. 32, p. 5	S 528	S 5	540 S	540
S 527	154	311	384	
120	S 528	S &	540 S	540
S 526	156	312	415	
S 534	S 533	S S	540 S	540
S 540	157	343	416	
121	FIR v. 3, p. 1	., p. 13, p. 17 S	· · · · · · · · · · · · · · · · ·	540
S 526	S 526	344	417	
S 534	S 534	S	540 S	540
S 540	194	345	418	
151	S 538	S	540 S	540
C 248	S 542	346	419	
D 10	196	S	540 S	540
S 527	S 532	347	420	
S 530	197	S	540 S	540
S 531	S 536	348		
152	198	S	540	





- 349. Use of abstracts and summaries as communication devices in technical articles. By F. Bruce Sanford. February 1971, iii + 11 pp., 1 fig.
- 350. Research in fiscal year 1969 at the Bureau of Commercial Fisheries Biological Laboratory, Beaufort, N.C. By the Laboratory staff. November 1970, ii + 49 pp., 21 figs., 17 tables.
- 351. Bureau of Commercial Fisheries Exploratory Fishing and Gear Research Base, Pascagoula, Mississippi, July 1, 1967 to June 30, 1969. By Harvey R. Bullis, Jr., and John R. Thompson. November 1970, iv + 29 pp., 29 figs., 1 table.
- 352. Upstream passage of anadromous fish through

- navigation locks and use of the stream for spawning and nursery habitat, Cape Fear River, N.C., 1962-66. By Paul R. Nichols and Darrell E. Louder. October 1970, iv + 12 pp., 9 figs., 4 tables.
- 356. Floating laboratory for study of aquatic organisms and their environment. By George R. Snyder, Theodore H. Blahm, and Robert J. McConnell. May 1971, iii + 16 pp., 11 figs.
- 361. Regional and other related aspects of shellfish consumption some preliminary findings from the 1969 Consumer Panel Survey. By Morton M. Miller and Darrel A. Nash. June 1971, iv + 18 pp., 19 figs., 3 tables, 10 apps.

UNITED STATES DEPARTMENT OF COMMERCE

NATIONAL OCEANIC AND ATMOSPHERIC ADMINISTRATION NATIONAL MARINE FISHERIES SERVICE SCIENTIFIC PUBLICATIONS STAFF ROOM 450 1107 N E 45TH ST SEATTLE, WA 98105 OFFICIAL BUSINESS

FOURTH CLASS POSTAGE AND FEES PAID U.S. DEPARTMENT OF COMMERCE

COM-210



Marine Biological Laboratory S Library - Periodicals Woods Hole, Ma 02543