# In the Nation's Best Interest: Making the Most of NOAA's Science Enterprise

# A Report to the NOAA Science Advisory Board

by

The R & D Portfolio Review

Task Force

Draft for Public Comment: Not for Attribution or Distribution

# Contents

Executive Summary	3
Introduction: The Case for Science at NOAA	4
NOAA R&D Portfolio Review Task Force	5
NOAA Research Enterprise Baselines	7
Research Priorities for NOAA's Next Generation Strategic Plan	9
Recommendations for New Research Capacities in the Socioeconomic and Ecosystem Sciences	10
Socioeconomic Sciences	10
Ecosystem Sciences	11
Strengthening Research to Operations/Operations to Research (R2O/O2R)	11
Maintaining Critical Observing Strategies	12
Recommendations for Changes in the Organization and Management of R&D	13
Recommendations for New Leadership	13
Consolidation of R&D Entities at NOAA	14
Changes in the Size of the Scientific Staff	15
External Collaborations and Leveraging	16
Fostering Creativity and Excellence in Interdisciplinary Research	16
The Political Context within which NOAA Operates	17
Conclusions: A Suite of Recommendations so that NOAA Builds on its Strengths in an Era of Tight Budgets	19
Appendices	21
Appendix I: Portfolio Review Task Force: Terms of Reference	21
Appendix II: Members of the R&D Portfolio Review Task Force (PRTF)	23
Appendix III: List of Meetings and Teleconferences	24
Appendix IV: List of individuals and groups interviewed by Task Force and SAB Working Groups ar NOAA Federal Advisory Committees providing comments	
Appendix V: Overview of the NOAA Next Generation Strategic Plan	27
Appendix VI: Summary of the PRTF Survey of Bench Scientists	30
Appendix VII: The Socioeconomic Sciences at NOAA	34
Appendix VIII: Summary of Information Provided by NOAA to the Task Force	36
Appendix IX: List of NOAA staff who provided assistance to the Task Force	39

# **Executive Summary**

1 2

- 3 NOAA conducts world class research and development (R&D) that is critical to the Nation's
- 4 security, economic growth, and environmental health. The importance of NOAA R&D will expand in
- 5 the future as coastal and ocean resources and weather and climate information become even more
- 6 strategically important to the economy and as American lives, property, and critical infrastructure
- 7 are increasingly exposed to the impacts of extreme weather and changing climate and coastal
- 8 conditions.
- 9 Given today's fiscal realities, NOAA now requires an R&D portfolio that is more sharply focused on
- 10 key areas essential to supporting its services to the Nation. NOAA can continue to meet its service
- and stewardship mandates only if it significantly changes the management of its R&D portfolio and
- is given the flexibility to allocate its R&D budget to its highest priorities, as specified in the Next
- Generation Strategic Plan. NOAA's capability to set R&D priorities and to focus research on those
- priority areas must be strengthened. To accomplish this, the Task Force finds it imperative that
- 15 NOAA implement fundamental scientific, structural, and budgetary changes, including the following
- 16 highest priority recommendations:
- 17 18

19

20 21 1) Significantly enhance the responsibilities and authority of the current Chief Scientist position. The incumbent in this position should have both line and budget responsibility for R&D throughout the Agency, including responsibility for the functions currently organized under the OAR, research functions in other line offices, and the Research Council.

22 23

2) Maintain a strong core of internal scientists whose skill sets fit with the Agency's current and anticipated strategic R&D priorities necessary to support NOAA's mission.

242526

3) Increase the Agency's scientific breadth and flexibility by leveraging the contributions of partners in the academic, public, and private sectors. NOAA should expand its extramural research investments with funding obtained by reducing its intramural research investments.

27 28 29

4) Develop a strong internal and external research capability in the socioeconomic and integrated ecosystem sciences.

30 31 5) Ensure that the nation's science needs are met by NOAA's observation and data sharing systems.

32 33 34

35

36

6) Obtain budget flexibility to fund these changes by eliminating or consolidating duplicative R&D and research unrelated to NOAA's strategic priorities and by working more closely with the Congress, the Office of Management and Budget, and the Department of Commerce on transitioning from the current organizational structure to one that is better able to provide NOAA with the flexibility it needs to conduct the R&D required under the Next Generation Strategic Plan.

37 38 39

Further details are contained in the body of this report.

### **Introduction: The Case for Science at NOAA**

- 3 The National Oceanographic and Atmospheric Administration (NOAA) conducts a broad range of
- 4 research and development (R&D) from which it provides information and services critical to the
- 5 economic and physical security of the Nation. Scientific research informs every aspect of NOAA's
- 6 work, providing a strong foundation for forecasting the approach of the next hurricane or extreme
- 7 weather-related event; issuing warnings of on-coming solar storms; aiding coastal communities in
- 8 maintaining livelihoods while keeping them safe from the worst consequences of hurricanes and
- 9 flooding; and providing information that enables both public and private sectors to make wise
- decisions regarding the stewardship and sustainability of our increasingly valuable ocean
- 11 resources.
- 12 NOAA's service and stewardship activities demand a deep scientific understanding of ocean,
- atmospheric, and terrestrial processes and their implications, and rely on sophisticated tools for
- monitoring, analysis, and prediction of these processes. Both the scientific understanding and the
- 15 creation of tools are based on research carried out in NOAA and under NOAA's direction in the
- 16 Nation's universities, commercial firms, and non-governmental organizations. NOAA collaborates
- 17 with leading university scientists through its Cooperative Institutes, programs such as Sea Grant,
- and extramural grants programs. Through its laboratories and centers, the Agency applies
- advanced research findings to develop new tools for monitoring the atmosphere, the oceans, and
- 20 ocean resources, and for forecasting both routine and extreme environmental events and the
- 21 impacts of those events in an increasingly environmentally dependent and information-centric
- 22 society.
- 23 The Agency also provides a critical national data infrastructure that allows scientists everywhere
- to monitor the continuous evolution of conditions in the ocean, weather, coasts, and atmosphere.
- 25 NOAA makes its data (including model output) freely available for scientific, educational,
- commercial, and other purposes. This information infrastructure provides a foundation for
- informed decision making in the public and private sectors, nationally and locally, and supports a
- vibrant private sector in operational meteorology.
- 29 NOAA's contribution to federal R&D is related to its role as a service and stewardship arm of the
- 30 government. Unlike the National Science Foundation (NSF), which is responsible for basic scientific
- 31 research or the National Aeronautics and Space Administration (NASA), which is responsible for
- 32 space exploration, research, and technological innovation, NOAA balances use-inspired research
- with exploratory scientific research related to its mission. NOAA's mandate is to ensure that its
- R&D is focused on the generation of new knowledge related to questions of immediate relevance to
- 35 the Nation's needs for a safe public and a productive economy and to the translation of that new
- 36 knowledge into products and strategies to support decision-makers.
- 37 NOAA's core scientific staff provides unique R&D capabilities that cannot be found anywhere else in
- 38 the Nation. Much of this is built on the long-term observation, monitoring, and data systems that
- 39 NOAA operates, systems which no other science agency maintains. Long-term, sustained research
- 40 programs within NOAA have led to much improved hurricane track forecasting, Doppler and dual-

- 1 polarization weather radar, globally recognized innovations in fisheries management, and weather
- 2 and seasonal (e.g. ENSO) forecasts that are increasingly accurate and aptly depict their uncertainty.
- 3 NOAA research has had and continues to have numerous successes in addressing real world
- 4 problems. One example is the identification of the cause of the "ozone hole" over the Antarctic.
- 5 NOAA researchers, working in close partnership with university and other Agency colleagues, were
- 6 the first to correctly explain the complex photochemistry and unique circumstances present in the
- 7 Austral winter high over the Antarctic and connect the cause to human-made chemicals. This new
- 8 knowledge directly influenced the formulation of national and international policy, leading to the
- 9 Montreal Protocol in 1987 that phased out the emission of human-made stratospheric ozone
- depleting gases. NOAA scientists have carried out use-inspired research to improve radar
- technology for detection of tornadoes, large hail, and extreme winds. As a result, the recently-
- deployed dual-polarization weather radar will allow greatly improved detection and forecasting of
- severe weather, and flash flooding. NOAA's observing system and research has led to our ability to
- provide "forecasts" of El Nino-La Nina conditions and probabilities of impacts associated with this
- 15 climate signal. Of urgent emerging importance is NOAA's ongoing research aimed at better
- 16 understanding and predicting the impacts of ocean acidification on ocean resources, and the
- implications of reduced Arctic ice for shipping, fisheries, and the global climate.
- Although its scientific research enables NOAA to make significant contributions to the Nation and
- the economy, the Agency's annual R&D budget is surprisingly small, especially when compared to
- 20 that of other federal science agencies with parallel missions. For example, NOAA's research budget
- 21 is approximately 2% of the research budget of the National Institutes of Health (NIH). The
- comparison is telling because arguably the two agencies have missions of equivalent importance to
- 23 the Nation, and the use-inspired missions of the two agencies are quite similar. That is, the NIH is
- responsible for the Nation's human health and well-being, while NOAA is responsible for
- 25 maintaining the health and well-being of the Nation's coasts, harbors, and coastal communities; its
- 26 weather forecasting and warning systems for hurricanes, tornados, rainfall, tsunamis, and other
- 27 extreme weather events throughout the country; and its fisheries and ocean resources. The
- 28 number of US residents whose jobs, property, and financial well-being is affected by NOAA's
- activities is on the same scale as the number affected by NIH's activities.

30

#### NOAA R&D Portfolio Review Task Force

- 33 At the request of NOAA Administrator Dr. Jane Lubchenco, the Science Advisory Board (SAB)
- undertook in 2012 a review of the Agency's research and development portfolio. The shared goal of
- 35 the SAB and the Administrator was to ensure that NOAA's investment in R&D continues to
- 36 contribute to the improvement of economic, employment, national security, nutritional, and life and
- 37 property in the United States.
- In response to Dr. Lubchenco's request, the Science Advisory Board appointed the R&D Portfolio
- 39 Review Task Force (PRTF) and charged it with determining how NOAA's R&D portfolio is related to

- 1 its strategic mission priorities, and based on this assessment, advising how the R&D enterprise
- 2 should be structured and managed at NOAA. More specifically, the Task Force was directed to
- 3 examine how the current state of research at NOAA supported the strategic goals in the Agency's
- 4 Next Generation Strategic Plan and to recommend management changes where necessary to ensure
- 5 alignment with those goals.
- 6 The SAB launched this review because it anticipated that discussions on prioritizing R&D will be
- 7 necessary across all federal agencies over the next several years. Thus, an overall goal of the
- 8 review was to ensure that current and future investments in R&D at NOAA are and will be made
- 9 effectively and productively in support of the top priorities of the Agency. An operating assumption
- of this effort was that there would be no new funding for R&D in the immediate future.
- 11 The terms of reference for the review set out two major questions for the PRTF to address:
  - 1. What portfolio of R&D activities does NOAA need to achieve its vision and strategic goals?
  - 2. How should NOAA's R&D portfolio be organized and managed to achieve its vision and strategic goals?
- In conveying this charge to the Task Force, the SAB emphasized that a successful review of NOAA's
- 17 R&D portfolio would be one that provides recommendations that were actionable and which could
- 18 be understood by NOAA staff and leadership, the Department of Commerce, the Office of
- 19 Management and Budget, and Members of Congress and their staffs. For a copy of the full Terms of
- 20 Reference, see Appendix I.

12 13

- 21 The disciplinary and research backgrounds of members of the Task Force spanned the scientific
- 22 disciplines related to NOAA's mission. Because of the importance of this group's work, roughly half
- 23 its members were also members of the Science Advisory Board and half were individuals from
- outside the Board. Members were selected from the private sector, universities, state government,
- and the not-for-profit sector. For a list of the Task Force members, see Appendix II.
- The Science Advisory Board placed the work of the Task Force on a fast track, asking it to provide a
- 27 preliminary report at the November 2012 meeting of the SAB, eight months after its first meeting.
- In this time frame, the Task Force could not—and should not—set detailed priorities for research
- 29 throughout NOAA. Rather, through this report, the Task Force highlights where it sees scientific
- 30 areas that need to be strengthened at NOAA in order to follow through on the Next Generation
- 31 Strategic Plan and makes recommendations on how the Agency's R&D activities should be
- 32 organized to ensure that scientific priorities can be responsive to the strategic plan and to emerging
- 33 national needs.
- 34 These recommendations are based on a number of sources of information. The primary written
- 35 sources of information available to the Task Force consisted of strategic and research planning
- documents, and research reports and summaries. The Task Force requested, and received, budget
- 37 figures on R&D expenditures. It also conducted extensive interviews with NOAA leadership (past
- and present), the Agency's research managers and scientists (both individually and in groups), and

- 1 NOAA grantees. Interviews were also held with scientists at NOAA's Cooperative Institutes and
- 2 other centers, and with academic scientists working outside NOAA. In addition, there was an
- 3 anonymous Internet survey of bench scientists at NOAA. A list of information resources available to
- 4 the Task Force is shown in Appendix VIII and a list of groups interviewed or providing comments
- 5 for this study is shown in Appendix IV. A list of meetings and conference calls of the PRTF can be
- 6 found in Appendix III. Importantly, the PRTF interviewed all of the Science Advisory Board Task
- 7 forces, which have deep understanding of NOAA's science enterprise. The Task Force itself
- 8 included managers of large private scientific enterprises, science leaders with experience in other
- 9 government agencies, and several SAB members with at least thirty collective years of experience
- with NOAA through SAB service.
- 11 The Task Force was assisted in obtaining this information by an extremely able and efficient team
- of NOAA employees led by Steven Fine of NOAA's Program Planning and Integration Directorate.
- 13 See Appendix IX for a full list of NOAA personnel who assisted the Task Force in its work.

# **NOAA Research Enterprise Baselines**

15 16

17

18

19

20

21

22 23

24

25

26 27

28

29

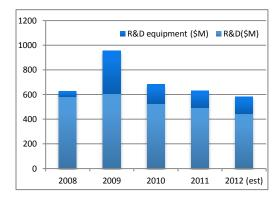
30

31

14

#### **Budget**

As figure 1 shows for the past five years, NOAA's R&D budget peaked in FY 2009 at \$608M for R&D, with an additional \$347M for R&D equipment. Since then, the R&D budget has been in decline. The estimates for FY 2012 are \$443M for R&D and \$137M for R&D equipment.



**Figure 1**. NOAA's R&D budget, including equipment. Source: NOAA

32 33

34

35 36

37 38

39

40

#### **Partnerships**

NOAA partners include a number of extramural long-term, institutional relationships. The largest category is the NOAA Cooperative Institutes (CIs), which are academic and non-profit research institutions that support NOAA's Mission Goals and Strategic Plan via long-term (5-10 year) formal collaborations with the Agency. Currently, NOAA supports 18 Cooperative Institutes made up of 48 universities and research institutions across 21 states, Puerto Rico and the US Virgin Islands. In FY 2011, NOAA provided \$176M to the Cooperative Institutes, which supported 1,211 employees and

- 1 485 students. Other examples of long-term partners include Sea Grant programs and National
- 2 Estuarine Research Reserves.
- 3 NOAA awards shorter-term grants to a number of research institutions. Recent research grants
- 4 have addressed aviation weather, ecosystem predictions, protected species, aquaculture, ocean
- 5 exploration, and climate modeling. More than \$110M was provided for extramural grants in FY
- 6 2011.

### 7 People

- 8 NOAA's internal R&D expertise is primarily concentrated in the biological and physical sciences.
- 9 However, NOAA also employs scientists and engineers from a broader range of disciplines—
- including economics, computer science, geospatial technologies, and electrical engineering.
- 11 Table 1, summarizes the number of "bench scientists" at NOAA facilities within the major, NOAA-
- relevant occupational groups of the federal job series. (Note: these numbers were provided by the
- managers of each research unit, who determined which employees fit the functional definition of
- bench scientists, *i.e.*, were "expected or encouraged to publish" or whose positions were integral to
- 15 scientific and technical activities. The exception to this was the National Marine Fisheries Service
- 16 (NMFS), which based its estimates of bench scientists on job series and grade, and therefore
- 17 probably overestimated the number of bench scientists compared with other line offices.)

#### 19 Table 1. Areas of Expertise of Bench Scientists at NOAA

Specialization	Number of People
Natural Resources Management and Biological Sciences	1296
Physical Sciences	1063
Mathematics and Statistics	128
Engineering and Architecture	80
Social Science, Psychology, and Welfare	67
Information Technology	16
Other	70
Total	2720

20 21

- Of these "bench scientists," 63% are Federal employees, 17% work for universities or other non-
- profit organizations, and 14% are contractors. The remaining 6% are post-doctoral fellows and
- 23 students.
- NOAA has an aging workforce, as do many Federal agencies. Many employees currently engaged in
- 25 R&D are eligible to retire now, and many more will become eligible in the next three years. Within
- 26 the job categories and organizations that contain the majority of the "bench scientists,"
- approximately 19% of the people are eligible to retire now, and 30% will be eligible in 2016. Job
- 28 series that have higher than average retirement eligibility include physics, meteorology,
- 29 oceanography, computer science, and chemistry.

# Research Priorities for NOAA's Next Generation Strategic Plan

2

1

- 3 In its Next Generation Strategic Plan (NGSP), as summarized in Appendix V, NOAA has put in place a
- means of focusing its work on major national needs in the areas of weather, climate, oceans and 4
- 5 coastal communities and economies. By asking the Task Force to evaluate R&D priorities based on
- 6 this plan, the Agency has committed itself to ensuring that it is capable of fulfilling its mission. The
- Task Force commends NOAA both for developing the strategic plan and for affirming NOAA's 7
- commitment to science, service, and stewardship and its ongoing role as a central force in the 8
- 9 protection of life and property in the United States.
- The four strategic themes from the Next Generation Strategic Plan are: 10

11 12

13

14

15

16

17

18

19

- **Healthy Oceans**: Ensuring healthy oceans for future generations will require three major research innovations: 1) development of cost-effective ecosystem monitoring and observing tools and data management systems; 2) pragmatic application of ecosystem science to improve forecasting at the relevant spatial and temporal scales such that management decisions can maximize attainment of multiple societal goals (food, energy, transportation, safety, etc.); and 3) much improved socioeconomic analyses of the tradeoffs inherent in ecosystem-based management so that difficult resource decisions are accepted as fair, and bureaucratic processes are minimized.
- 20 21 22 23
- protecting lives and livelihoods. Emerging research initiatives that meet this need are: 1) maximization of the multiple streams of data and information available, and the integration of those streams to anticipate extreme weather events; 2) development of better ways of 24 assessing and communicating risk so that both the public and decision-makers have the information they need to react appropriately when faced with oncoming extreme events; 25 and 3) significant enhancement of our understanding of long-term weather trends and 26 27 extreme weather profiles.

**Weather Ready Nation:** Preparing the Nation for extreme weather is essential to

28 29

30

31 32

33

34

35

36

37

38

**Climate Adaptation and Mitigation**: Private sector business planning, as well as government planning at the local, state, and national levels, requires a basic understanding of climate trends. For instance, are droughts increasing in frequency and severity; what are the trends for winter storms; and what are the likely socioeconomic impacts? Public and private decision makers also require science-based guidance on how to adapt to and mitigate the undesirable impacts. This level of understanding will require important research innovations: 1) development and application of climate models at more relevant spatial scales than the current generation of global models, with easily interpreted representations of uncertainty; 2) improvement of the linkages among climate science, resilient communities and businesses, and a weather ready-nation, and 3) integration of data and models in a manner that supports decision-making without requiring extensive technical background.

39 40 41

42

**Resilient Coastal Communities and Economies:** With over half of the US population living within coastal watershed counties of the United States, including the Great Lakes,

there is an obvious need for enhancing the resiliency and economic vitality in these communities. The research advances needed to achieve this fall into three main categories: 1) better understanding of the weather-related and oceanic risks faced by coastal communities; 2) integration of assessments of natural habitat change with planning for smart growth and human/coastal engineering to minimize risks to humans, property, and the environment; and 3) development of sophisticated, but simple to use decision support tools to ensure the greatest economic, social, and ecological return on investments in restoration or engineering solutions aimed at maintaining resilience and productivity.

Taken as a whole, these four themes provide the context for the environmental information that will be critical to the well-being of the United States in the decades ahead. Increased frequency of high impact weather, droughts, floods and wild fires, along with rising sea levels and ocean acidification will affect almost every aspect of the Nation's economy, environment, and society. Dealing with these impacts will require a deeper understanding not only of the physical, chemical, and radiation processes that drive the climate system (atmosphere, oceans, land, biosphere and cryosphere), but also of the increasingly significant ecological and socioeconomic processes that interact with these. NOAA science, critical to our Nation today, will be even more critical in the future.

The Task Force finds that execution of the NGSP will require NOAA to cultivate different types of research than it has in the past. Specifically, (Recommendation 1) NOAA needs to develop a strong capacity in the socioeconomic and integrated ecosystem sciences and to reinforce its emphasis on operations and integrated observing systems to develop new knowledge that can be rapidly applied to benefit the Nation. As emphasized earlier, the focus of the Task Force recommendations is not on prescribing detailed research priorities for the Agency. The focus is, rather, on highlighting those areas where NOAA lacks a critical mass of scientific talent and experience to meet the requirements of its Next Generation Strategic Plan and where management and organizational changes are needed to provide the Agency with the flexibility it will need to navigate the future.

# Recommendations for New Research Capacities in the Socioeconomic and Ecosystem Sciences

#### Socioeconomic Sciences

Throughout the NGSP, there is an emphasis on fostering economically strong communities and understanding weather and climate impacts on societies, economies, and governance. It also emphasizes the need to provide information for management and decision making in the public and private sectors in terms of to weather, ocean, coasts, and climate. A few examples of strategic areas highlighted by the Next Generation Strategic Plan that require significant socioeconomic research are given in the Table 2 in Appendix VII. Meeting NOAA's strategic goals requires that the Agency expand its research capacity in decision science, risk assessment, and communication that incorporates interdisciplinary studies in the socioeconomic sciences such as psychology,

- 1 econometrics, sociology and anthropology Managing risk and resources demands a broad
- 2 understanding of how people make decisions and respond to information and uncertainty. This
- 3 need has been identified and discussed at length in two reports of the NOAA Science Advisory
- 4 Board over the past decade, but the recommendations of these reports have generally been ignored.
- 5 A more complete discussion of the earlier SAB reports on the social sciences and the NOAA
- 6 responses to those reports can be found in Appendix VII.
- 7 Therefore, the Task Force now recommends that the R&D portfolio at NOAA be expanded to enlarge
- 8 NOAA's R&D capacity in this increasingly important area of science. (*Recommendation 2*) Funding
- 9 needs to be reallocated from R&D in other fields of science at NOAA to support the creation of
- both an in-house and extramural capacity in the socioeconomic sciences.
- 11 Ecosystem Sciences
- One of the priorities for NOAA identified by the National Ocean Policy is to implement an
- ecosystem approach to management and coastal and marine spatial planning. This new approach is
- needed if NOAA is to fulfill its mission of protecting people, property and the environment while
- simultaneously meeting society's needs for commerce and ocean resources.
- 16 The nation's ocean and coastal areas are increasingly subject to competing user demands, such as
- 17 recreation, shipping, fisheries, mineral and fossil fuel extraction, wind farms, wave farms, and
- aguaculture. Wise co-development of the ocean's many resources can only be accomplished with a
- solid foundation of ecosystem science that links together the impacts of all these activities on the
- 20 functioning of our coastal areas and ocean, as opposed to the piecemeal, "one resource-at-a-time
- 21 approach" that represents current practice. Experimental tests of ecosystem approaches go
- 22 unfunded while valuable resources are invested in marginal improvements in the science of doing
- 23 single-species stock assessments. Yet it is not clear that these incremental gains in stock
- 24 assessment science will yield dramatic improvements in the performance of fisheries, whereas
- 25 large returns from an ecosystem scientific approach are highly likely.
- As has been noted by the SAB Ecosystem Sciences and Management Working Group, NOAA lacks
- 27 both the staffing and the organizational structure to meet this research need and is consequently
- 28 hampered in its efforts to create effective tools and procedures for rapid advances in ecosystem
- 29 management. NOAA lacks a sufficient number of ecosystem specialists; currently, ecosystem
- 30 specialists are spread among NOS, NMFS, NESDIS, and OAR. As a consequence, the Agency is not
- 31 adequately resourced or organized to deliver the ecosystem science the Nation needs. NOAA also
- 32 misses opportunities for leveraging ongoing ecosystem science research in EPA and USGS and the
- extramural research communities. (Recommendation 3) NOAA needs to enhance and
- 34 concentrate its ecosystem science activities to establish the critical research capacity it needs
- 35 *in integrated ecosystem sciences.*

#### 36 Strengthening Research to Operations/Operations to Research (R20/02R)

- NOAA is a mission organization. The three pillars of the organization are science, service, and
- 38 stewardship. Its work begins with science, but unless that science is transitioned into operations-
- 39 whether in services to the Nation or stewardship of the Nation's resources--NOAA will fail in its
- 40 mission. NOAA must make certain that the intended end use of the scientific information is

- 1 understood from the start by its researchers working on scientific questions and, ensure that
- 2 internal as well as external end-user needs are incorporated explicitly into the problem
- 3 formulation. In light of the importance of R2O/O2R, the PRTF recommends the following:
- 4 (Recommendation 4) In both the Research to Operations (R20) and Operations to Research
- 5 (O2R) processes, NOAA must place greater emphasis on connecting research with operations,
- 6 **services, and stewardship.**
- 7 (Recommendation 5) One of the most effective ways of enhancing the transitioning of research
- 8 into operations/applications is to forge new partnerships of researchers and users at the
- 9 outset of a project, and to continue these partnerships until the project is complete. This also
- 10 applies to partnerships among NOAA personnel and with external researchers through
- 11 extramural programs.
- 12 (Recommendation 6) Effectiveness in transitioning research to operations should be an explicit
- 13 metric in annual performance evaluations of all NOAA scientists, laboratory and center
- 14 administrators, and other relevant personnel.
- 15 Maintaining Critical Observing Strategies
- One of the ongoing activities at NOAA that is integral to the infrastructure of the Nation's science
- 17 enterprise and economic viability is NOAA's work on Earth observations. The Agency's observing
- 18 systems include platforms such as ships and satellites, sensors, data networks, and cutting edge
- informatics. For decades, NOAA scientists and engineers have deployed world-class observing
- 20 systems to monitor the world's oceans and atmosphere and the Sun. These observations have
- 21 supported the development and delivery of data products, forecasts and outlooks vital to public
- safety, decision-makers, and industry and commercial activities.
- 23 There is, however, room for improvement—both in effectiveness and cost-efficiency. For example,
- 24 given the need to protect and sustain resilient coastal communities, the absence of an integrated
- coastal observation system is a matter of particular concern. Addressing this need will require
- 26 investment in informatics, data systems, and Earth system science as much as in the observation
- 27 platforms themselves. It is obvious that oceanic processes, atmospheric processes, freshwater
- 28 hydrology, and terrestrial-aquatic linkages combine to determine the security and resource base of
- coastal economies and peoples. NOAA is in a unique position to catalyze and support this synthesis
- and integration, albeit not necessarily with current internal R&D staff. Although the Task Force did
- 31 not have the resources to fully examine NOAA's current observing systems and how they should be
- 32 evolved in the future, it became clear that several issues warrant a thoughtful review. The current
- 33 NOAA Observing System Council is focused on questions related to operationalizing extant
- observations, but not on the larger scientific, strategic, and policy questions related to current and
- future observation strategies, and technologies. *(Recommendation 7) The PRTF recommends*
- that the SAB form a special scientific task force to review existing observing capabilities,
- 37 examine options for more cost-effective observation and data sharing strategies, and discuss
- 38 evolving needs and sustainable approaches for new observations and technologies. The
- following questions should be pursued as aspects of that assessment:

- What is the value of information gained from improvements to observing systems per dollar invested, taking into account the full range of users? How can the operation and management of current and future observing systems be changed to yield the greatest return on investment?
  - Are there new technologies such as ground-based remote sensors, autonomous aerial and underwater systems, and robotic/smart sensing systems that could ultimately yield equivalent or better data at lower cost than current observing platforms?
  - To what extent could the development, installation, and operation of observing systems be shared with private sector, university, and/or state government partners for lower cost and equivalent data quality?

# Recommendations for Changes in the Organization and Management of R&D

12 **R&I** 

1 2

3

4

5

6

7

8

9

10

11

- To provide NOAA with the flexibility it needs to reorient its R&D to meet the requirements of the
- 15 Next Generation Strategic Plan, the Task Force recommends that the Agency make major changes in
- its organization and management of R&D. This is critical to strengthening certain areas of research
- 17 already ongoing at NOAA and to opening up new areas of research emphasized in the Next
- 18 Generation Strategic Plan. The recommended changes involve (1) an administrative reorganization
- and the creation of an enhanced leadership position for R&D in the Agency; (2) consolidation of
- some R&D entities; (3) a reduction in the size of the permanent scientific staff at the Agency while
- retaining a core internal staff of exceptional quality; (4) expansion in external collaborations and
- 22 increased leveraging of R&D conducted outside NOAA; and (5) an expanded focus on fostering
- creativity and excellence in interdisciplinary research by NOAA scientists.
- 24 The Task Force recommends that work toward these changes begin immediately, recognizing that
- they will take time to implement. The recommended timing for full implementation of these
- changes is September 30, 2015.

# 27 Recommendations for New Leadership

- 28 In its 2004 report on research, the NOAA Science Advisory Board recommended that an Associate
- 29 Administrator for Research be appointed who reported to the Administrator. They recommended
- 30 that this person chair the Research Board, which was to be made up of members of the NOAA
- 31 Executive Council, that is, the NOAA leadership and Assistant Administrators (AAs). The SAB also
- 32 recommended establishing a Research Council, made up of senior research officials from each line
- office and headed by the AA for OAR, to serve as an implementing and information gathering arm of
- 34 the Research Board.<sup>1</sup>
- 35 The NOAA response to the 2004 recommendations was too limited to be effective. This was
- 36 especially true in regard to leadership. The position of Chief Scientist was not filled at that time and

<sup>&</sup>lt;sup>1</sup> NOAA Science Advisory Board, "Review of the Organization and Management of Research in NOAA", 2004, p.13

- 1 currently is filled by an appointment in an acting capacity with an incumbent who does not have
- 2 budget authority over R&D. Moreover, although the Research Council was formed on the
- 3 recommendation of the SAB, most of its attention has been focused on administrative matters
- 4 rather than on research initiation, (re-)direction, and evaluation.
- 5 As a result of its review, the PRTF finds that the leadership of NOAA's research is weak and
- 6 fragmented. It agrees with the earlier recommendations of the 2004 SAB report, but believes that
- 7 the current situation warrants an even stronger, more centralized approach to the direction and
- 8 management of NOAA R&D.
- 9 (Recommendation 8) The Task Force recommends that the responsibilities and authority of
- the current Chief Scientist position be significantly enhanced. The incumbent in this position
- should have both line and budget responsibility for R&D throughout the Agency, including
- 12 responsibility for the functions currently organized under the OAR, research functions in other
- 13 line offices, and the Research Council.
- 14 The individual in this position should have responsibility for re-balancing the distribution of
- existing scientific expertise to meet the requirements of the Next Generation Strategic Plan and for
- 16 planning and developing new and expanded scientific expertise in the socioeconomic sciences, the
- 17 ecosystem sciences, and integrated observing systems.

#### 18 Consolidation of R&D Entities at NOAA

- 19 (Recommendation 9) NOAA must maintain a strong, productive internal scientific staff in its
- 20 laboratories and centers. However, (Recommendation 10), NOAA's many research units and
- 21 groups should be consolidated to the maximum extent possible, and duplicative or low-priority
- 22 enterprises eliminated.
- 23 Extant R&D efforts should be consolidated and some labs should be eliminated in order to cut costs
- 24 so that resources can be freed up for more effectively transitioning research to operations and for
- 25 initiating new research activities. For example, one area that should be examined for potential
- administrative consolidation is the work being done in OAR and in the fisheries labs and other
- 27 facilities, which could be consolidated into a single research entity. The new, consolidated R&D
- 28 units should be held accountable for the relationship of R&D to service, operations, and
- 29 stewardship activities within NOAA.
- 30 (Recommendation 11) NOAA should reexamine the Cooperative Institutes in terms of their
- 31 scientific focus and funding and staffing levels to insure that the CIs have sufficient support to
- 32 adequately leverage NOAA's investment. This will likely mean closing some CIs and shifting the
- 33 savings to the highest priority CIs as judged by their alignment with strategic priorities. The
- 34 Cooperative Institutes are a valuable part of the NOAA portfolio. They provide the Agency with
- 35 access to younger scientists and post-doctoral fellows in the universities and contribute to the
- agility and flexibility of the total R&D portfolio. However, NOAA's current investment in CIs is
- 37 inadequate for the number of Institutes being supported. Interviews with CI representatives
- revealed that budget reductions were undermining the original intent of these CIs to leverage

- 1 NOAA's resources. This suggests that, valuable as the CIs are to NOAA, the Agency should
- 2 reexamine and adjust the total number of CIs so that it can provide adequate levels of support to
- 3 those CIs that are retained and will allow them to function efficiently and effectively. In making
- 4 these decisions, the key principles should be alignment with the Next Generation Strategic Plan and
- 5 the recognition that the greatest value of CIs is flexibility, leveraging external scientific talent, and
- 6 connecting NOAA to the broader scientific community. Candidates for closure include CIs that do
- 7 not deliver high returns per dollar invested in them.

#### **Changes in the Size of the Scientific Staff**

- 9 (Recommendation 12) In order to initiate new types of research and consolidate existing
- 10 research, NOAA should alter its distribution of R&D funds and allocation of scientific staff
- within the Agency. Three avenues of change are needed: 1) there must be mechanisms for
- 12 stopping and redirecting the funding of existing research efforts that do not address the highest
- priorities as expressed in the Next Generation Strategic Plan or which are redundant with other
- efforts within NOAA or the external research community; 2) there should be increased reliance on
- extramural research because the extramural workforce can be more flexible than a permanent in-
- house scientific workforce; and 3) there should be incentives for building or hiring new research
- skills and expertise within NOAA.

- 18 With limited budgets, funds for new scientific initiatives can only come with either 1) reducing
- some current staff positions, or 2) cutting extramural programs. The task force concludes that the
- 20 reallocation of funds from extramural cuts would greatly interfere with NOAA's ability to meet its
- 21 mission. Hence (Recommendation 13) the PRTF recommends some cuts in existing scientific or
- staff positions (or both) so that resources supporting current scientific capacity can be
- 23 reallocated to support emerging strategic priorities, including social science, ecosystem
- 24 science, and new observing systems.
- 25 The first step in reducing the size of current R&D staff should be through reassignment. For
- 26 example, if NOAA's science planning effort is simplified and consolidated under a redefined Chief
- 27 Scientist, this could free some scientists currently engaged in planning and management to devote
- 28 greater time to their research. The second step is to reduce the total R&D staff through attrition and
- 29 reallocation of vacated positions for new hires in different fields and locations. The third step is to
- 30 acquire additional funds and FTE's by offering retirement incentives to current scientists. The
- 31 fourth step, if necessary and in consultation with Congress, is to initiate a reduction in force (RIF)
- 32 process. The process of reducing the scientific staff of the Agency should be undertaken not because
- of inadequacies in the current staff but in order to obtain funds for scientific expansion in new areas
- of strategic and scientific priority and for collaboration with other science agencies and extramural
- 35 scientists. This process will not be easy; nor will it be quick. It may take 5-10 years to complete in
- 36 full. It will have to be carefully managed by NOAA leadership to ensure that the funds that are freed
- 37 up are protected for R&D activities. Yet despite these challenges, the Task Force believes that this is
- 38 the only way to alter and reorient the scientific profile of NOAA's R&D staff and make the significant
- changes in the NOAA R&D portfolio that are required over the next decade.

- 1 It is essential that these steps be undertaken with the full support of the Department of Commerce,
- 2 OMB, and the Congress. It is also imperative that if NOAA takes the unprecedented steps leading to
- 3 reductions in current scientific and other staff, it not be penalized by losing either the FTE's or the
- 4 funding that the Agency saved in order to redirect its scientific activities.

#### **External Collaborations and Leveraging**

5

- 6 It is critical that the NOAA's research portfolio be appropriately balanced between internal research
- 7 and extramural research; at the present time, it is too heavily weighted toward internal R&D.
- 8 Increased extramural research could allow NOAA to leverage the resources of the Nation's leading
- 9 universities. It could obtain greater and faster scientific advances at lower cost, particularly in new
- areas of research. This pathway would also provide NOAA with greater flexibility, as permanent
- 11 staff need not always be hired to conduct the research. To some extent, increasing NOAA's
- investment in extramural research can also compensate for NOAA's aging R&D workforce.
- 13 (Recommendation 14) NOAA should increase its support of extramural research.
- 14 At the same time, a strong internal R&D capability aligned with NOAA's strategic priorities is
- 15 essential to maintaining continuity and supporting investments over longer time periods than are
- typical for extramural efforts. Moreover, NOAA scientists have a reward system that emphasizes
- 17 research outcomes that are easily translated into improved operations, whereas extramural
- 18 scientists operate under a more academic "publish-or-perish" reward system in which novelty and
- 19 theoretical significance are what are most valued.
- 20 The balance between extramural and internal research will vary among different NOAA research
- 21 activities and over time, but a predictable and reliable partnership with the extramural research
- 22 community is critical to NOAA's long-term success. The new Chief Scientist should be responsible
- 23 for overseeing the strategic balance between extramural and internal research, and for doing so in
- 24 accordance with the service and stewardship missions of NOAA. The accountability and authority
- 25 for this should stem from budget authority and the ability to direct research resources in a manner
- 26 that best accomplishes NOAA's mission viewed from the "whole NOAA" perspective, as opposed to
- one line office at a time.

35

- 28 External scientists working with NOAA should be treated like the valuable partners they are. Task
- 29 Force interviews with individuals in the extramural research community revealed some frustration
- 30 because of a sense that whenever the NOAA budget got squeezed, the first things to be cut were
- 31 extramural programs or collaborations with other science agencies. This has lead to widespread
- 32 uncertainty in the scientific community about NOAA's commitment to R&D and to poor relations
- 33 with other agencies and the university research community. It also eliminates the economic and
- 34 scientific benefits of some very highly leveraged investments.

#### Fostering Creativity and Excellence in Interdisciplinary Research

- 36 Currently, mid-career scientists, often the most productive of the NOAA R&D staff, are faced with a
- 37 difficult choice: remain at middle level position on the Civil Service scale or move into
- 38 administration to continue to advance to higher grades. Scientists within NOAA need to have a clear

- 1 <u>science</u> career path available to them that keeps them invigorated and productive and which does
- 2 not require that they move into administration as they become more senior. More extensive use of
- 3 Scientific or Professional (ST) or SL (Senior Level) positions under the Senior Executive Service
- 4 would provide a means of advancement for outstanding scientists that do not require them to take
- 5 on extensive supervisory or management responsibilities.
- 6 Interviews with PECASE (Presidential Early Career Award for Scientists and Engineers) winners
- 7 and the Internet survey responses revealed several relatively low-cost avenues by which
- 8 professional development could be accomplished. First, interactions with universities and external
- 9 scientists were seen as critical to maintaining cutting edge science, and the NOAA bench scientists
- 10 who were most energized and enthusiastic about their research output tended to mention being
- 11 associated with extramural scientists. Vigorous interchanges among academic scientists and NOAA
- scientists enhance NOAA creativity. A modest amount of discretionary funding that could be used
- to create incentives for interdisciplinary research and research across line offices would be
- beneficial. Working groups and perhaps a virtual center such as the National Center for Ecological
- Analysis and Synthesis (NCEAS) could yield major advances without requiring large additions in the
- 16 number of staff.

26 27

- 17 Attendance at leading national and international science conferences/meetings is necessary for
- scientists to build networks, share NOAA research and become aware of new developments
- 19 elsewhere. The travel restrictions adopted by the Federal Government has cut its scientists off from
- 20 the rest of the world in ways that could seriously hinder NOAA's ability to meet its service mission
- 21 in the medium and long term. With the USA lagging in science, technology, and math education,
- NOAA cannot afford to fence its scientists off from the global community of scientists.
- 23 (Recommendation 15) In the current Federal budget situation, it is imperative that NOAA
- 24 make the most of its existing talent and finds ways to accelerate learning and professional
- 25 development of that talent.

# The Political Context within which NOAA Operates

- 28 Implementing priorities for research and development at NOAA is not a straightforward process.
- 29 Identifying scientific priorities within the Agency is merely the first step in a multiyear process of
- 30 budgeting which is shaped by numerous external, administrative, and political influences.
- 31 Heretofore, the process has been governed more by political necessity (and internal parochial
- interests) than by overall Agency scientific priorities.
- Funding for all NOAA R&D, including both new and ongoing research priorities must be approved
- each year, and even long term R&D priorities such as those identified in the Next Generation
- 35 Strategic Plan must be budgeted anew every year. This requirement inevitably introduces
- uncertainty into priority setting. For example, before the annual NOAA budget is sent to Congress,
- it has to be approved by the Department of Commerce and the Office of Management and Budget.
- 38 Then, when it is finally approved within the Administrative Branch of Government, the budget is

- submitted to the Legislative Branch. Ultimately, Congress must approve the final budget for the
- 2 Agency and does so in the context of multiple legislative, regional, and financial priorities.
- 3 Although this process is complicated, it is an integral part of the separation of powers in the
- 4 American governance process. In principle, it is through the federal budget process that elected
- 5 representatives of citizens of the United States review and ultimately approve government
- 6 spending plans and this responsibility should not (and will not) be abrogated. In practice, however,
- 7 the lengthy annual budget process, combined with a tradition of examining NOAA spending at the
- 8 programmatic level and Congressional protection of regional and local interests, is inefficient,
- 9 dysfunctional from a scientific perspective, and often militates both against Congress' desire to
- make effective budget decisions and against NOAA's ability to implement its priority decisions.
- 11 The difficulties in managing NOAA's R&D funds are compounded by continuing earmarks and
- 12 reprogramming restrictions. One of the factors that limit NOAA's R&D flexibility is its inability to
- redirect internal funding to adjust its R&D portfolio to respond to changing needs and shifting
- scientific priorities. NOAA's appropriation currently limits any changes to \$500,000 or 10% of the
- budget (whichever is less) of a Congressionally-recognized program, project, or activity before
- approval of Congress must be sought. However, when research funding is divided into multiple
- 17 small programs, projects, or activities, NOAA has very limited flexibility to redirect funding to
- higher priority activities. Again, if NOAA undertakes to reduce its internal R&D staff in order to
- 19 change the distribution between intramural and extramural research and to diversify the
- 20 disciplinary distribution of its R&D, it must be able to protect the funds it saves in order to use them
- 21 for their intended purposes.
- 22 Given the way that the budgeting and appropriations process is currently organized, there appears
- 23 to be little flexibility for NOAA to change its R&D activities in order to implement the NGSP
- 24 priorities across and within programs.<sup>2</sup> (Recommendation 16) The Task Force recommends that
- 25 NOAA work closely with the Department of Commerce, the Office of Management and Budget,
- and with the Congress to create ways to manage its R&D funds more flexibly and efficiently and
- 27 *to implement its new research priorities over a period of several years.* In particular,
- 28 (Recommendation 17) it will be essential to have an R&D firewall in place to protect NOAA's
- 29 R&D funding as the Agency systematically goes through the changes recommended in this
- 30 *report.* Such a firewall must also be negotiated by NOAA with the Department of Commerce, the
- 31 Office of Management and Budget, and Congress in advance of implementing the changes.
- 32 Because of the legitimate interests of the Congress and the Administration in NOAA's mission and
- programs, it will be essential for NOAA to work closely with both in reorienting its R&D activities
- 34 under the Next Generation Strategic Plan and creating the management and organizational
- 35 structure required to do this most effectively.

<sup>&</sup>lt;sup>2</sup> Consolidated and Further Continuing Appropriations Act, 2012; General Provisions of the Commerce, Justice, Science Appropriations, Section 505.

### 1 Conclusions: A Suite of Recommendations so that NOAA Builds on its

Strengths in an Era of Tight Budgets

- 4 In spite of considerable challenges, NOAA remains a global science leader in atmospheric and ocean
- 5 systems, and especially in translating science to service and stewardship. In order to maintain this
- 6 position, the Task Force arrived at seventeen specific actions that were numbered and highlighted
- 7 throughout the report.
  - The PRTF recommends that NOAA needs to develop a strong capacity in the socioeconomic and integrated ecosystem sciences and to reinforce its emphasis on operations and integrated observing systems to develop new knowledge that can be rapidly applied to benefit the Nation.
    - 2. The PRTF recommends that funding needs to be reallocated from R&D in other fields of science at NOAA to support the creation of both an in-house and extramural capacity in the socioeconomic sciences.
    - 3. The PRTF recommends that NOAA needs to enhance and concentrate its ecosystem science activities to establish the critical research capacity it needs in integrated ecosystem sciences.
    - 4. The PRTF recommends that in both the Research to Operations (R2O) and Operations to Research (O2R) processes, NOAA must place greater emphasis on connecting research with operations, services, and stewardship.
    - 5. The PRTF recommends that one of the most effective ways of enhancing the transitioning of research into operations/applications is to forge new partnerships of researchers and users at the outset of a project, and to continue these partnerships until the project is complete. This also applies to partnerships among NOAA personnel and with external researchers through extramural programs.
    - 6. The PRTF recommends that effectiveness in transitioning research to operations should be an explicit metric in annual performance evaluations of all NOAA scientists, laboratory and center administrators, and other relevant personnel.
    - 7. The PRTF recommends that the SAB form a special scientific task force to review existing observing capabilities, examine options for more cost-effective observation and data sharing strategies, and discuss evolving needs and sustainable approaches for new observations and technologies
    - 8. The PRTF recommends that the responsibilities and authority of the current Chief Scientist position be significantly enhanced. The incumbent in this position should have both line and budget responsibility for R&D throughout the Agency, including responsibility for the functions currently organized under the OAR, research functions in other line offices, and the Research Council.
    - 9. The PRTF recommends that NOAA must maintain a strong, productive internal scientific staff in its laboratories and centers.

1

2

3

4

5

6 7

8

9

10

11

12

13

14

15

16 17

18

19 20

21

22

23

24

25

26

27

28

29

- 10. The PRTF recommends that NOAA's many research units and groups should be consolidated to the maximum extent possible and duplicative or low–priority enterprises eliminated.
- 11. The PRTF recommends that NOAA should reexamine the Cooperative Institutes in terms of their scientific focus and funding and staffing levels to insure that the CIs have sufficient support to adequately leverage NOAA's investment. This will likely mean closing some CIs and shifting the savings to the highest priority CIs as judged by their alignment with strategic priorities.
- 12. The PRTF recommends that, in order to initiate new types of research and consolidate existing research, NOAA should alter its distribution of R&D funds and allocation of scientific staff within the Agency
- 13. The PRTF recommends some cuts in existing scientific or staff positions (or both) so that resources supporting current scientific capacity can be reallocated to support emerging strategic priorities, including social science, ecosystem science, and new observing systems.
- 14. The PRTF recommends that NOAA should increase its support of extramural research.
- 15. The PRTF recommends that in the current Federal budget situation, it is imperative that NOAA make the most of its existing talent and finds ways to accelerate learning and professional development of that talent.
- 16. The PRTF recommends that NOAA work closely with the Department of Commerce, the Office of Management and Budget, and with the Congress to create ways to manage its R&D funds more flexibly and efficiently and to implement its new research priorities over a period of several years.
- 17. The PRTF recommends that it will be essential to have an R&D firewall in place to protect NOAA's R&D funding as the Agency systematically goes through the changes recommended in this report.

The bottom line for NOAA R&D is that business as usual is not an option. Profound changes are needed to meet the emerging challenges facing the Nation with regard to ocean resources and climate and weather disruptions. Either NOAA makes

30 thoughtful internal changes to sharpen its R&D focus, or else external factors will

31 force, rapid, likely ill-conceived changes on the Agency.

- 32 The above recommendations need not all be adopted at once, but a few stand out as
- 33 highest priorities: a top-level leadership position with enhanced responsibility and
- increased budgetary authority, investment in social science and ecosystem science,
- retaining a core scientific capability while consolidating staff and facilities, reduction
- in staff to accommodate increased investment in new areas, increasing and
- 37 leveraging research by academic and government partners, greater emphasis on
- transitioning research to operations and working with Congress and OMB to
- 39 streamline and make more transparent the link between budgeting and NOAA's
- 40 mission-oriented priorities.

# 1 Appendices

# 2 Appendix I: Portfolio Review Task Force: Terms of Reference

#### 3 Charge

- 4 The Science Advisory Board will conduct a needs-based review to provide advice to NOAA on
- 5 prioritization of the Agency's research and development (R&D) portfolio (including identification of
- 6 gaps and areas for integration of effort) that is strongly linked to NOAA's current Strategic Plan and
- 7 recognizes the high likelihood of constrained financial resources. Further, the SAB will provide
- 8 advice on an appropriate organizational approach within NOAA for support of this R&D portfolio.
- 9 The intended audience for this review is NOAA leadership, Department of Commerce leadership,
- the Office of Management and Budget, the Office of Science and Technology Policy, as well as the US
- 11 Congress.

#### 12 Questions

17

18

19

23

25

26

- 13 A successful review of NOAA's R&D portfolio is one that provides clear answers to NOAA
- leadership, staff, and policy makers in Congress for the following questions, as posed by the NOAA
- 15 Administrator:
- 16 1. What portfolio of R&D activities does NOAA need to achieve its vision and strategic goals?
  - o What R&D portfolio does it currently have?
  - o What are the differences?
    - o What changes should be made?
- o What changes take priority?
- 2. How should NOAA's R&D portfolio be organized and managed to achieve its vision and strategic goals? Is NOAA's expertise appropriate?
  - o How is it organized and managed now? What expertise does it have now?
- o What are the differences?
  - o What changes should be made?
  - What changes take priority?

#### 27 Assumptions

- o By managing R&D as a portfolio, NOAA can explicitly assess the tradeoffs among competing investment opportunities in terms of their benefits, costs, and risks.
- A business model for R&D based on Agency strategy yields a business case for OMB,
   Congress. The results of this portfolio review may be used as a basis for advocacy for NOAA
   R&D.
- This review will take a "zero-based" rather than an incremental approach to strategy, but recognize limits to change.
- o This review will stay at the strategic level, sacrificing depth for breadth.
- NOAA's research can be directed toward fundamental understanding ("pure basic research") ultimate use ("pure applied research"), or both ("use-inspired research").

1 2 3 4 5 6	The scope of this study includes NOAA's research and development portfolio. Research and development at NOAA is defined consistent with the definitions used by the National Science Foundation ( <a href="http://www.nsf.gov/statistics/nsf10303/pdf/nsf10303.pdf">http://www.nsf.gov/statistics/nsf10303/pdf/nsf10303.pdf</a> , pages 337-338) and the Office of Management and Budget ( <a href="http://www.whitehouse.gov/sites/default/files/omb/circulars/a11/current_year/s84.pdf">http://www.whitehouse.gov/sites/default/files/omb/circulars/a11/current_year/s84.pdf</a> ,
7	pages 7-8).
8 9 10 11	The organizational scope of the study includes all of NOAA's R&D activities as well as the R&D activities of external partners that are conducted with NOAA support. It should also consider the transfer of knowledge and technology that results from R&D to its intended application. The study may consider other key activities and infrastructure as necessary to answer the questions above.
12 13 14 15	The task force will provide enough detail in its recommendations to identify where changes should be made and where new opportunities exist and to inform budget prioritization or organizational changes.
16	Timing
17 18 19 20 21	Preliminary recommendations for both questions will be provided to NOAA by the middle of November 2012, including a high level identification of opportunities and issues for both the composition of NOAA's R&D portfolio and its organization/management, with emphasis on the former. The final report will be provided to the SAB at its Spring 2013 meeting.
22 23	Roles and Responsibilities
24 25 26 27 28 29 30	PRTF members will contribute to the development of analysis frameworks, determine information required by NOAA, meet with relevant parties, analyze information, and develop recommendations. The PRTF will have two co-chairs who will coordinate activities within the PRTF, with the SAB, and with NOAA. The co-chairs will also deliver preliminary and final reports to the SAB.  NOAA will work with the PRTF to develop approaches to provide the information required; deliver information about NOAA's requirements, NOAA's R&D enterprise, and the infrastructure that
31 32 33	supports R&D. NOAA will also provide logistical support for preparing PRTF materials, travel, and meetings. NOAA will cover the PRTF-related travel expenses for task force members.

#### Appendix II: Members of the R&D Portfolio Review Task Force (PRTF) 1 2 3 Co-Chairs 4 Roberta Balstad, Special Research Scientist, Columbia University 5 Peter Kareiva, Chief Scientist, The Nature Conservancy (SAB Member) 6 7 8 Members Susan Avery, President, Woods Hole Oceanographic Institution (SAB Member) 9 Lesley-Ann Dupigny-Giroux, Associate Professor of Geography, University of Vermont; VT 10 State Climatologist 11 Frank Kudrna, Principal Water Resource Engineer, URS Corporation, Chicago 12 13 Berrien Moore, Dean, University of Oklahoma College of Atmospheric & Geographic 14 Sciences 15 James Neil Sanchirico, Professor, University of California, Davis (SAB Member) Jerry Schubel, President and CEO, Aquarium of the Pacific (SAB Member) 16 John Snow, Regents Professor of Meteorology, University of Oklahoma 17 18 Ex-Officio 19 Ray Ban, Ban and Associates and Chair, SAB 20 21

# 1 Appendix III: List of Meetings and Teleconferences

2

- 4 January 5, 2012-Teleconference Meeting
- 5 January 27, 2012-Teleconference Meeting
- 6 February 21-22, 2012-Meeting in Silver Spring, MD.
- 7 March 14, 2012-Teleconference Meeting
- 8 April 4, 2012-Meeting in Washington, D.C.
- 9 May 16-17, 2012-Meeting in Silver Spring, MD.
- July 17-18, 2012-Meeting in Seattle, WA.
- 11 September 5-6, 2012-Meeting in Boulder, CO.
- 12 October 4, 2012-Teleconference Meeting
- November 26, 2012 Teleconference Meeting

Appendix IV: List of individuals and groups interviewed by Task Force and 1 2 SAB Working Groups and NOAA Federal Advisory Committees providing comments 3 4 Research and Development Portfolio Review Task Force (PRTF) 5 Interviews, Meetings, and Comments from SAB Working Groups and NOAA Federal Advisory 6 7 **Committees and Number of People involved** 8 9 Ocean Leadership-(2) National Ocean Service(8) 10 11 National Weather Service/National Environmental Satellite Data and Information Service (4) Office of Oceanic and Atmospheric Research, Senior Research Council (17) 12 13 National Marine Fisheries Science Centers (11) 14 Assistant Administrators or Designees (6) NOAA Council of Fellows (7) 15 Cooperative Institutes Executive Council (4) 16 17 NOAA Presidential Early Career Awards in Science And Technology (PECASE) Winners (6) NOAA Social Scientists (4) 18 Former NOAA Administrators (3) 19 National Center for Atmospheric Research/University Corporation for Atmospheric Research (2) 20 Other Meetings—Number of People Involved Unavailable 21 22 Office of Management and Budget 23 Meetings with Staff from the following Congressional Committees: House Committee on 24 Appropriations, Subcommittee on Commerce, Justice and Science; Senate Commerce, House Committee on Science, Space and Technology; and House Committee on Natural Resources. 25 26 Subtotal-People Involved in Meetings and Interviews 74 (without numbers for 27 **Congressional and OMB meetings)** Working Groups and number of members (including SAB liaisons) 28 Ecosystem Sciences and Management Working Group -13 29 Environmental Information Services Working Group-15 30

Data Archiving and Access Requirements Working Group-11

Climate Working Group-18

31

- 1 Federal Advisory Committees
- 2 The Marine Fisheries Advisory Committee (MAFAC) (1-individual comment)
- 3 Marine Protected Areas Federal Advisory Committee(MPAFAC) (1-individual comment)
- 4 Hydrographic Services Review Panel (HSRP) (18 members)
- 5 Subtotal-Number of Working Group Members, Federal Advisory Committees--77

1	Appendix V: Overview of the NOAA Next Generation Strategic Plan
2	(Excerpted from NOAA's Next-Generation Strategic Plan)
3	
4	NOAA's Mission: Science, Service, and Stewardship
5	To understand and predict changes in climate, weather, oceans, and coasts,
6	To share that knowledge and information with others, and
7	To conserve and manage coastal and marine ecosystems and resources.
8	
9	NOAA's Vision of the Future: Resilient Ecosystems, Communities, and Economies
LO	• Healthy ecosystems, communities, and economies that are resilient in the face of change
l1	Resilient ecosystems, communities, and economies can maintain and improve their health
L2	and vitality over time by anticipating, absorbing, and diffusing change. This vision of
L3	resilience will guide NOAA and its partners in a collective effort to reduce the vulnerability
L4	of communities and ecological systems in the short-term, while helping society avoid or
L5	adapt to long-term environmental, social, and economic changes. To this end, NOAA will
L6	focus on four long-term outcomes within its primary mission domains.
L7 L8	NOAA's Long-term Goals:
L9	Climate Adaptation and Mitigation
20	<ul> <li>An informed society anticipating and responding to climate and its impacts</li> </ul>
21	Objective: Improved scientific understanding of the changing climate system and
22	its impacts
23	Objective: Assessments of current and future states of the climate system that
24	identify potential impacts and inform science, service, and stewardship
25	decisions
26	Objective: Mitigation and adaptation choices supported by sustained, reliable,
27	and timely climate services
28	Objective: A climate-literate public that understands its vulnerabilities to a
29	changing climate and makes informed decisions
30	Weather-Ready Nation
31	<ul> <li>Society is prepared for and responds to weather-related events</li> </ul>
32	Objective: Reduced loss of life, property, and disruption from high-impact events
33	Objective: Improved freshwater resource management
34	Objective: Improved transportation efficiency and safety

1	· ·	Healthy people and communities are to improved air and water
2		quality services
3		A more productive and efficient economy through environmental
4		information relevant to key sectors of the U.S. economy
5	Healthy Oceans	
6	• Marine fisheries	s, habitats, and biodiversity are sustained within healthy and
7	productive ecos	systems
8	Objective:	Improved understanding of ecosystems to inform resource
9		management decisions
LO	Objective:	Recovered and healthy marine and coastal species
l1	Objective:	Healthy habitats that sustain resilient and thriving marine resources
L2		and communities
L3	Objective:	Sustainable fisheries and safe seafood for healthy populations and
L4		vibrant communities
L5	Resilient Coastal Communities and Economies	
16	<ul> <li>Coastal and Gre</li> </ul>	eat Lakes communities are environmentally and economically
L7	sustainable	
	01.	
L8	-	Resilient coastal communities that can adapt to the impacts of hazards
L9		and climate change
20	-	Comprehensive ocean and coastal planning and management
21	•	Improved coastal water quality supporting human health and coastal
22		ecosystem services
23	•	Safe, efficient and environmentally sound marine transportation
24	Objective:	Safe, environmentally sound Arctic access and resource management
25	NOAA's S&T Enterprise Obje	ctives:
26	• A holistic under	standing of the Earth system through research
27		eliable data from sustained and integrated Earth observing systems
28		nvironmental modeling system
29	Overarching, long-term	n scientific and technical challenge to NOAA:
30	To develop and	apply holistic, integrated Earth system approaches to understand the
31	processes that c	connect changes in the atmosphere, ocean, space, land surface, and
32	cryosphere with	n ecosystems, organisms, and humans over different scales.
33	Over the long-term, d	drawing upon its world-class research, observation, and modeling
34	_	uniquely positioned to:
	• ,	• • •

- Acquire and incorporate knowledge of human behavior to enhance
understanding of the interaction between human activities and the Earth
system;
<ul> <li>Understand and quantify the interactions between atmospheric composition</li> </ul>
and climate variations and change;
<ul> <li>Understand and characterize the role of the oceans in climate change, and</li> </ul>
variability and the effects of climate change on the ocean and coasts;
<ul> <li>Assess and understand the roles of ecosystem processes and biodiversity in</li> </ul>
sustaining ecosystem services;
- Improve understanding and predictions of the water cycle from global to local
scales;
<ul> <li>Develop and evaluate approaches to substantially reduce environmental</li> </ul>
degradation;
<ul> <li>Sustain and enhance atmosphere-ocean-land-biology and human observing</li> </ul>
systems;
- Characterize the uncertainties associated with scientific information; and
<ul> <li>Communicate scientific information and its associated uncertainties</li> </ul>
accurately and effectively to policy makers, the media, and the public at large.

# **Appendix VI: Summary of the PRTF Survey of Bench Scientists**

Prepared by Avery Sen, Sanya Compton, and Steven Fine (all with NOAA)

#### **Purpose**

The Task Force asked NOAA to conduct a confidential survey to learn about NOAA R&D from the perspective of individual "bench scientists," specifically: what research they see as exciting, what new opportunities they see in the future, and how their work environment is (or is not) supportive. The three

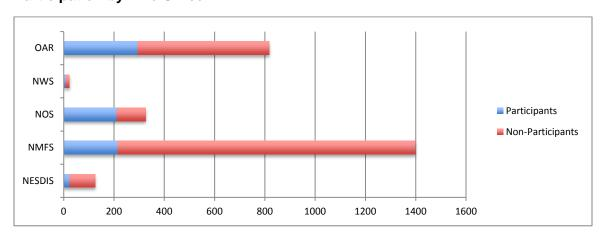
1. Briefly describe the activities in your current research portfolio about which you are most excited.

- 2. Briefly describe any opportunities for new research that you feel could make a significant contribution to NOAA and the nation.
- 3. How does your work environment encourage and/or support creativity, innovation, and the transition of research and development to applications? How could your work environment be changed to better achieve those goals

Demographic information for respondents was also collected via questions on R&D unit, primary work location, number of years at this location, type of employment, and scientific specialty. The survey was targeted to the 2720 people identified as "bench scientists," and 803 responded.

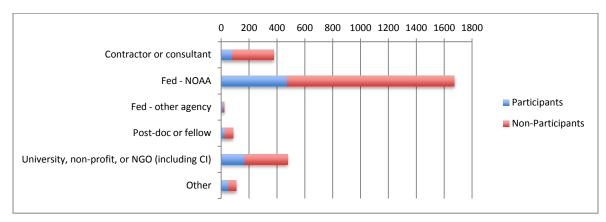
#### **Participation by Line Office**

Primary questions of the survey were open ended:



<sup>&</sup>lt;sup>3</sup> Since the term "bench scientist" is vague and might not cover all of the people conducting research and development, the task force and NOAA agreed that NOAA would count people working at a NOAA facility, whether or not the person is a federal employee, who are encouraged or expected to publish peer-reviewed technical reports, journal articles, or other peer-reviewed materials--even if those people would not be a lead author. Each NOAA R&D unit leader had the option to include additional employees whose scientific work is integral to the scientific research of the unit and/or who facilitate and enable peer-reviewed publications but may not necessarily appear as co-authors on the papers. Most line offices asked R&D unit leaders to provide this information. The National Marine Fisheries Service provided this information for its Federal scientists by using job series and grade criteria, which probably significantly overestimated the number of scientists.

#### 1 **Participation by Employment Status**



# **Selected Findings**

2 3 4

5 6

7

8

9

10

11 12

13

14

15 16

17

18

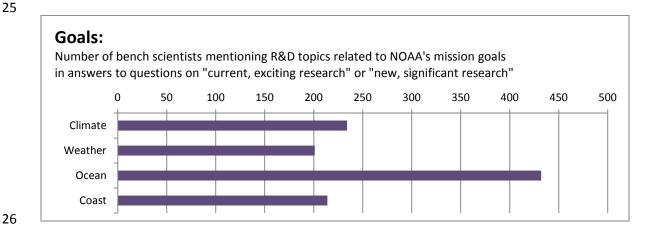
19 20

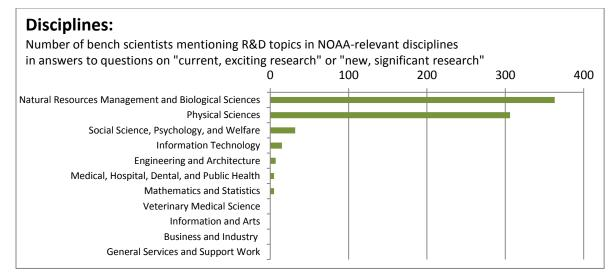
21 22

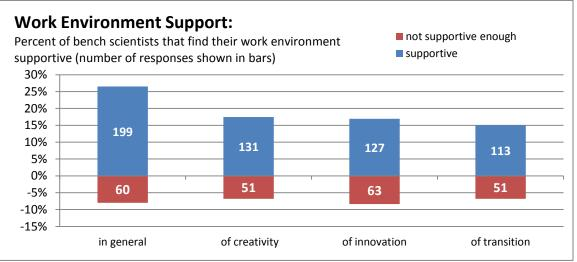
23

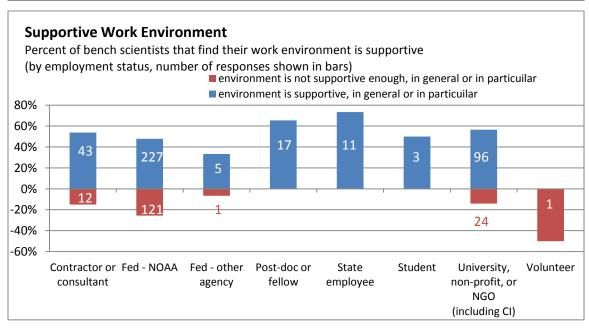
24

- Approximately 30% of bench scientists participated in the survey. Follow-up with non-respondents did not raise any concerns about biases in the results.
- Of the research described, approximately 16% described "current, exciting research" or "new, significant research" that included more than one discipline (e.g., physical sciences, natural resources management and biological sciences).
- The ratio of respondents who found their work environment generally supportive, rather than not supportive enough, was about 2:1. This ratio also held for support for creativity, innovation, and transition.
- For federal employees, the ratio of respondents who found their work environment generally supportive, rather than not supportive enough, was about 2:1. For contractors, consultants, **university, and non-profit (including cooperative institute) employees** the ratio was about 4:1.
- Of those who found the work environment supportive in general, the most common factors associated with the work environment were: sufficient communication and social interaction (18%), local leadership that is supportive and strategic (18%), a good mix of talent (17%), sufficient crossorganizational collaboration (17%), and freedom to pursue research interests (13%).
- Of those who found it not supportive enough in general, the most common factors associated with the work environment were: insufficient resources (41%), bureaucracy and operational duties impeding research (30%), a poor mix of talent (13%), national leadership that is unsupportive or unfocused (12%), and local leadership that is unsupportive or unfocused (11%).









Environmental factors associated with support (as percent of bench scientists who found their work environment supportive or not supportive enough)		environment is supportive, in general or in particular	environment is not supportive enough, in general or in particular
	Count	410	162
mix of talent	mentioned mix of talent	21%	17%
	good mix of talent	17%	2%
	poor mix of talent	1%	13%
	need to improve mix of talent	4%	4%
communication	mentioned communication and social interaction	24%	7%
and social interaction	sufficient communication and social interaction	18%	2%
	insufficient communication and social interaction	1%	3%
	need more communication and social interaction	8%	3%
Intra-unit	mentioned Intra-unit functional integration	6%	4%
functional integration	sufficient Intra-unit functional integration	3%	1%
integration	insufficient Intra-unit functional integration	0%	3%
	need to improve intra-unit functional integration	2%	1%
cross-	mentioned cross-organizational collaboration	25%	19%
organizational collaboration	sufficient cross-organizational collaboration	17%	3%
Collaboration	insufficient cross-organizational collaboration	3%	9%
	need more cross-organizational collaboration	9%	9%
leadership: local	mentioned leadership: local or immediate	20%	20%
or immediate	supportive, strategic leadership: local	18%	4%
	unsupportive, unfocused leadership: local	1%	11%
	need more supportive, strategic leadership: local	2%	5%
leadership:	mentioned leadership: national	8%	21%
national	supportive, strategic leadership: national	2%	0%
	unsupportive, unfocused leadership: national	3%	12%
	need more supportive, strategic leadership: national	3%	10%
freedom within	mentioned freedom within bureaucracy	23%	35%
bureaucracy	freedom to pursue research interests	13%	1%
	bureaucracy, operational duties impede research	6%	30%
	need more freedom, less bureaucracy	6%	11%
resources	mentioned resources	41%	48%
	sufficient resources	5%	0%
	insufficient, or uncertain resources	23%	41%
	need more, or more certain resources	20%	14%

### Appendix VII: The Socioeconomic Sciences at NOAA

Over the last ten years, two ad-hoc working groups of the SAB have provided guidance for NOAA on social science research. The two reports, which predated the Next Generation Strategic Plan, advocated that NOAA increase its investment in this area4 and highlighted how socioeconomic scientists can improve NOAA's ability to meet its mission.

 Given the goals, objectives, and metrics of the NGSP, the task force sees an even more pressing need now for quantitative social science research at NOAA than existed at the time the previous SAB reports were written. Unfortunately, the trend has been in the wrong direction. In 2011, Dr. Jane Lubchenco, who strongly supports increased investment in the social sciences, commented that "the social sciences continue to account for a miniscule fraction of NOAA's overall budget—just 0.6% in 2008. Between 2005 and 2008, both budgetary and staff support for social science have weakened." The implication is that NOAA has further to go in advancing social science research to meet its NGSP goals than ever before.

#### Table 2. Socioeconomic Research Required by the NGSP

Goal	Objective
CAM	Mitigation and adaptation choices supported by sustained, reliable, and
	timely climate services
CAM	A climate-literate public that understands its vulnerabilities to a changing
	climate and makes informed decisions
WRN	Healthy people and communities due to improved air and water quality
	services
WRN	Improved freshwater resource management
WRN	Reduced loss of life, property, and disruption from high-impact events
RCCE	Resilient coastal communities that can adapt to the impacts of hazards
	and climate change
RCCE	Comprehensive ocean and coastal planning and management
RCCE	Improved coastal water quality supporting human health and coastal
	ecosystem services
НО	Sustainable fisheries and safe seafood for healthy populations and vibrant
	communities
НО	Healthy habitats that sustain resilient and thriving marine resources and
	communities

 In the above Table, we group a subset of the objectives from the NGSP plan that require similar types of social science expertise and could form the basis of "new" investments in coupled natural-human dimensions research. These new investments could be coupled with new critical research areas, such as ocean acidification, or help to improve aspects of NOAA's traditional research

-

<sup>&</sup>lt;sup>4</sup> "Social Science Research Within NOAA: Review and Recommendations", March, 2003; and "Integrating Social Science into NOAA Planning, Evaluation and Decision Making: A Review of Implementation to Date and Recommendations for Improving Effectiveness", April 2009. Both reports and the NOAA response can be found at www.sab.noaa.gov/Reports/Reports.html

- 1 enterprise, such as weather and ocean forecasts. With respect to ocean acidification, one
- 2 respondent in our survey commented that:
- 3 "Ocean acidification is a relatively new field, and therefore, there are many opportunities for new
- 4 research. ... There is a need to fund research at the intersection of carbon chemistry, organism
- 5 response, ecology, modeling, etc, and then interpret and synthesize that information into products
- 6 targeted for federal, tribal, state, and local governments, industry leaders, resource managers,
- 7 policy mangers and the public ..." This research effort should also include social scientists and
- 8 economists that can integrate human dimension activities. There is currently a need, which will
- 9 likely increase in the future, to make decisions about CO2 emission reductions, how to manage
- multiple stressors to marine ecosystems, how to prepare communities for ecosystem changes, etc.
- 11 Making these decisions will require consideration of ecological predictions, the value of ecosystem
- services, and the economic and social costs of proposed actions."
- 13 The objectives of Weather-Ready Nation (WRN) are based on the combination of improving the
- science of forecasts and the use and incorporation of that information in decision-making. While
- improvements in lead-time and path have an important role to play in safety and reducing damages
- of extreme weather events, other key factors are the communication of information in ways that are
- timely and promote appropriate actions across a wide range of age, ethnic, and social groups (e.g.,
- 18 via social networks), and land-use and transportation planning by local, state, and regional
- 19 government agencies. Understanding the spatial-dynamics of the human dimensions of these issues
- 20 falls in the realm of socio-economic science.

# 1 Appendix VIII: Summary of Information Provided by NOAA to the Task Force

- 3 To support its review, the task force requested a wide variety of information from NOAA about its
- 4 research and development (R&D) enterprise. Given the nature of the task force's charge and the
- 5 importance of receiving information quickly, the task force agreed that providing numerical
- 6 information that was accurate to within ±10% was generally acceptable. NOAA also provided
- 7 additional information that it thought would assist the task force. The information that NOAA
- 8 provided the task force is listed below.

- 9 The term "R&D unit" refers to a NOAA organization that supports and/or conducts significant R&D
- 10 (e.g., a laboratory, science center, granting program).

Description	Approach Used to Collect/Summarize Information
A count of "bench scientists" by	Since the term "bench scientist" is vague and might not
organization, scientific area, and type of	cover all of the people conducting R&D, the task force
employer	and NOAA agreed that NOAA would count people
	working at a NOAA facility, whether or not the person
	is a federal employee, who are encouraged or expected
	to publish peer-reviewed technical reports, journal
	articles, or other peer-reviewed materialseven if
	those people would not be a lead author. Each NOAA
	R&D unit leader had the option to include additional
	employees whose scientific work is integral to the
	scientific research of the unit and/or who facilitate and
	enable peer-reviewed publications but may not
	necessarily appear as co-authors on the papers. Most line offices asked R&D unit leaders to provide this
	information. The National Marine Fisheries Service
	provided this information for its Federal scientists by
	using job series and grade criteria, which probably
	significantly overestimated the number of scientists.
Survey NOAA "bench scientists" and ask	NOAA conducted a web-based survey.
about what work they find exciting,	
future opportunities, and their work	
environment	
Nine examples of NOAA R&D improving	Line offices submitted more than two dozen ideas. The
products and services	best eleven were selected based on the importance of
	the improvements and representation of the breadth of
	NOAA's R&D activities.
Research that is being done by other	Line offices provided a list of research activities upon
agencies that is critical to NOAA	which they critically depend
operations and/or research	
The names of NOAA's STs (senior	Information was collected from the STs.
scientists) and when they were	
appointed	

NOAA's R&D priorities and how they	R&D priorities were extracted from a NOAA-wide
relate to NOAA Next-Generation Strategic	planning document that listed high-level priorities.
Plan (NGSP) objectives	Some additional priorities were identified in NOAA
Fian (NGSF) objectives	internal implementation plans and other documents.
NOAA's R&D needs	These priorities were organized by NGSP objective.  Needs were extracted from NOAA internal
NOAA'S R&D fleedS	
DOD programs that were proposed to be	implementation plans. Information was extracted from the FY 2013
R&D programs that were proposed to be	President's Budget
reduced or eliminated in the fiscal year (FY) 2013 budget	President's budget
Key direct stakeholder groups for NOAA	Line offices and mission goals identified broad
R&D	stakeholder categories (e.g., industry, academia) and
K&D	some key examples within each category.
Information about FY 2011 R&D	Summary information was provided by line offices.
solicitations	Summary information was provided by fine offices.
NOAA Administrative Orders on scientific	These documents were provided.
integrity, strengthening science, and	•
transitioning research to applications	
Summaries of NOAA science challenge	These documents were provided.
workshops	•
History of NOAA	Provided a NOAA history from the NOAA web site.
Dr. Lubchenco's budget roll-out for	Dr. Lubchenco's slides were provided.
constituents	-
Provide total and R&D funding for each of	Information was extracted from NOAA's financial
NOAA's R&D units	databases for FY 2011.
Categories of R&D that NOAA conducts	Representatives from line offices and mission goals
	developed a categorization of NOAA's R&D.
Changes in research emphasis and	Representatives from line offices and mission goals
investment that have been made as a	described the impact of the NGSP on R&D.
result of the NGSP	
Description of NOAA's long-term	Information was provided by line offices.
keystone external grant/cooperative	
agreement-based partnerships	
How NOAA's R&D units support the NGSP	NOAA provided a table showing those connections.
Scientific areas for new STs	Information was extracted from job descriptions and
	postings.
How NOAA develops R&D priorities	Representatives from line offices and mission
	described the relevant planning processes.
NOAA's new guidance on conducting R&D	The evaluation chapter of the handbook that describes
evaluations	the implementation of the NOAA Administration Order
	on Strengthening NOAA's Research and Development
	Enterprise was provided.
Examples of how the new evaluation	Line offices provided examples.
guidance has been applied	
10-year history of intramural and	Information was extracted from NOAA records and
extramural R&D funding	anomalies that would affect interpretation of the time
DOD C. H. L. L. L.	series were addressed.
R&D funding by mission goal	An approximate estimate was provided by categorizing
	line office and R&D unit funding.

NOAA Research Council terms of	The terms of reference and list of agenda topics for
reference and list of agenda topics	October 2010 through April 2012 were provided.
Position description for NOAA Chief	The description in the Department of Commerce
Scientist	Organization Order for NOAA was provided.
An example of an implementation plan	The implementation plan for the "holistic
	understanding of the Earth system through research"
	enterprise objective was provided.
Information about the formation of the	Several documents were provided: background
Hurricane Forecast Improvement Project	information, HFIP proposal for the NOAA Executive
(HFIP)	Council, language from the FY 2009 President's Budget
	highlights, and interim HFIP accomplishments.
Description of the Coastal Ocean Program	The National Ocean Service (NOS) provided a
	description.
Example of a NOAA annual operating	The Oceanic and Atmospheric Research (OAR) AOP was
plan (AOP)	provided.
Analyses of survey results	Staff supporting the task force provided summaries of
	the survey results.
Pointer to tool for visualizing sea level rise	NOS provided the link.
Information about the aging R&D	NOAA extracted retirement eligibility information from
workforce	its personnel databases for line offices and job series
	where a majority of the people are "bench scientists."
Information about the costs of	NOAA provided a summary of the overhead costs that
performing intramural and extramural	one line offices charges another and of indirect costs
research	for cooperative institutes and a sample of grantees.
Administration R&D priorities for FY	The document prepared by the Office of Management
2014	and Budget and the Office of Science and Technology
	Policy was shared.
The R&D priorities of NOAA mission	The leadership of each mission goal and S&T objective
goals and enterprise science and	provided several R&D priorities.
technology (S&T) objectives	
Brief descriptions of R&D units	Line offices provided 1-2 page descriptions of R&D
Constant of househood AD lababases	units.
Examples of how the OAR labs have	OAR provided three examples of collaborative efforts
worked together	addressing important societal challenges.
Provide information on the joint NSF- NOAA-supported Comparative Analysis	The National Marine Fisheries Service provided the
of Marine Ecosystem Organization	requested information.
(CAMEO) program, including goals,	
decision process, and the use of NSF	
funds after the NSF-NOAA partnership	
ended	
Information about other R&D agencies'	NOAA provided appropriations reports for several
budget structures	other agencies.
Line office total and R&D funding for FY	NOAA extracted the information from financial
2010 and 2012	documents.
Reprogramming limits for NOAA and	NOAA provided Commerce-Justice-Science
other agencies	appropriations language describing reprogramming
	limits.
L	I

1	Appe	ndix IX: List of NOAA staff who provided assistance to the Task Force
2		
3		
4	Portfo	olio Review Task Force Staff
5	Lead:	Fine, Steven: on assignment to the Office of Program Planning and Integration
6		
7	Staff:	Compton, Sanya: Knauss Fellow, Science Advisory Board
8		Decker, Cynthia: Executive Director, Science Advisory Board
9		Matlock, Gary: Chair, Research and Development Enterprise Committee, Research Council
10		Sen, Avery: Senior Analyst, Office of Policy Planning and Evaluation, Office of
11		Oceanic and Atmospheric Research—formerly with the Office of Program Planning and
12		Integration
13		Tillman, Danielle: Executive Secretariat, Research Council
14		Whitcomb, Mary Anne: Contractor, Science Advisory Board
15		
16		rch Council Ad Hoc Working Group Supporting the Portfolio Review Task Force
17	Lead:	Matlock, Gary: Chair, Research and Development Enterprise Committee, Research Council
18	Staff:	Arzayus, Felipe: Healthy Oceans Goal, National Marine Fisheries Service
19		Callender, Russell: National Ocean Service
20		Christerson, Neil: Climate Adaptation and Mitigation Goal
21		Davidson, Paula: Weather-Ready Nation Goal, National Weather Service
22		Dennery, Stacy: Office of the NOAA Chief Financial Officer
23		Erickson, Mary: Resilient Coastal Communities Goal
24		Guch, Ingrid: National Environmental Satellite, Data, and Information Service
25		Larkin, Emily: Office of the NOAA Chief Financial Officer
26		Powell, Alfred: National Environmental Satellite, Data, and Information Service
27		Shambaugh, James: Climate Adaptation and Mitigation Goal
28		Vincent, Mark: Office of Oceanic and Atmospheric Research